UNITED STATES SECURITIES AND EXCHANGE COMMISSION

Washington, D.C. 20549

AMENDMENT NO. 1
TO
FORM S-1
REGISTRATION STATEMENT
UNDER
THE SECURITIES ACT OF 1933

SABRE CORPORATION

(Exact name of Registrant as specified in its charter)

Delaware
(State or other jurisdiction of incorporation or organization)

7370 (Primary Standard Industrial Classification Code Number) 20-8647322 (I.R.S. Employer Identification No.)

3150 Sabre Drive Southlake, TX 76092 Telephone: (682) 605-1000

(Address including zip code, telephone number, including area code, of Registrant's Principal Executive Offices)

Rachel A. Gonzalez, Esq.
Executive Vice President and General Counsel
Sabre Corporation
3150 Sabre Drive
Southlake, TX 76092
Telephone: (682) 605-1000

Telecopy: (682) 605-7523 (Name, address including zip code, telephone number, including area code, of agent for service)

Copies To:

David Lopez, Esq.
Pamela L. Marcogliese, Esq.
Cleary Gottlieb Steen & Hamilton LLP
One Liberty Plaza
New York, NY 10006
(212) 225-2000

Craig E. Marcus, Esq. Ropes & Gray LLP Prudential Tower, 800 Boylston Street Boston, MA 02199 (617) 951-7000

Approximate date of commencement of proposed sale to the public: As soon as practicable after this Registration Statement becomes effective.

If any of the securities being registered on this form are to be offered on a delayed or continuous basis pursuant to Rule 415 under the Securities Act, check the following box. \Box

If this form is filed to register additional securities for an offering pursuant to Rule 462(b) under the Securities Act, check the following box and list the Securities Act

registration statement number of the earlier effective registration statement for the same offering.

If this form is a post-effective amendment filed pursuant to Rule 462(c) under the Securities Act, check the following box and list the Securities Act registration statement

number of the earlier effective registration statement for the same offering. \Box If this form is a post-effective amendment filed pursuant to Rule 462(d) under the Securities Act, check the following box and list the Securities Act registration statement

number of the earlier effective registration statement for the same offering. \Box Indicate by check mark whether the registrant is a large accelerated filer, an accelerated filer, a non-accelerated filer, or a smaller reporting company. See the definitions of

"large accelerated filer," "accelerated filer" and "smaller reporting company" in Rule 12b-2 of the Exchange Act (Check one):

 Non-accelerated filer ⊠

(Do not check if a smaller reporting company)

Smaller reporting company $\ \square$

CALCULATION OF REGISTRATION FEE

Title of Each Class of Securities to be Registered	Amount to be Registered(1)	Proposed Maximum Offering Price Per Share	Proposed Maximum Aggregate Offering Price(2)	Amount of Registration Fee(3)
Common Stock, \$0.01 par value per share	23,000,000	\$19.76	\$454,480,000	\$52,810.58

- (1) Includes 3,000,000 shares that the underwriters have an option to purchase from the Principal Stockholders.
- (2) These figures are estimated solely for the purposes of calculating the registration fee in accordance with Rule 457(c) under the Securities Act of 1933, based on the average of the high and low prices of the Registrant's common stock reported as of January 27, 2015, on The NASDAQ Stock Market.
- (3) The Registrant previously paid \$46,480 of the total registration fee in connection with the previous filing of this Registration Statement. In accordance with Rule 457(a), an additional registration fee of \$6,330.58 is being paid in connection with this amendment to the Registration Statement.

The Registrant hereby amends this Registration Statement on such date or dates as may be necessary to delay its effective date until the Registrant shall file a further amendment which specifically states that this Registration Statement shall thereafter become effective in accordance with Section 8(a) of the Securities Act of 1933 or until the Registration Statement shall become effective on such date as the Commission, acting pursuant to said Section 8(a), may determine.

The information in this preliminary prospectus is not complete and may be changed. These securities may not be sold until the registration statement filed with the Securities and Exchange Commission is effective. This preliminary prospectus is not an offer to sell these securities and it is not soliciting an offer to buy these securities in any jurisdiction where the offer or sale is not permitted.

Prospectus (Subject to Completion) Dated February 2, 2015

20,000,000 Shares



Common Stock

The selling stockholders (as identified in "Principal and Selling Stockholders," the "Selling Stockholders"), which include the beneficial owners of a majority of our shares of common stock, are offering 20,000,000 shares of our common stock. The Selling Stockholders will receive all of the net proceeds from the sale of such shares, and we will not receive any of the proceeds from the sale of such shares being sold by the Selling Stockholders.

Our common stock is listed on The NASDAQ Stock Market ("NASDAQ") under the symbol "SABR." The last reported closing sale price of our common stock on NASDAQ on January 30, 2015 was \$20.43 per share.

Investing in our common stock involves a high degree of risk. See "Risk Factors" beginning on page 27.

Price \$ A Share

	Per Share	Total
Public offering price	<u>\$</u>	\$
Underwriting discounts and commissions(1)	\$	\$
Proceeds, before expenses, to the Selling Stockholders	\$	\$

⁽¹⁾ See "Underwriting (Conflicts of Interest)" on page 272 for additional information regarding underwriter compensation.

The Principal Stockholders (as defined below) have granted the underwriters an option to purchase up to an additional 3,000,000 shares of common stock at the offering price less the underwriting discount. The underwriters can exercise this right at any time and from time to time, in whole or in part, within 30 days after the offering.

Delivery of the shares of common stock will be made on or about , 2015.

Neither the Securities and Exchange Commission nor any state securities commission has approved or disapproved these securities or determined if this prospectus is truthful or complete. Any representation to the contrary is a criminal offense.

GOLDMAN, SACHS & CO.

BofA MERRILL LYNCH

MORGAN STANLEY

DEUTSCHE BANK SECURITIES

Evercore ISI Cowen and Company Mizuho Securities Jefferies Foros Bernstein Natixis TPG Capital BD, LLC William Blair The Williams Capital Group, L.P.

The date of this prospectus is

, 2015.



TABLE OF CONTENTS

Prospectus	Page
<u>Summary</u>	1
<u>The Offering</u>	19
Summary Historical and Pro Forma Consolidated Financial and Other Data	21
Risk Factors	27
Cautionary Note Regarding Forward-Looking Statements	60
Method of Calculation	63
<u>Trademarks and Trade Names</u>	64
Non-GAAP Financial Measures	65
Market and Industry Data and Forecasts	67
<u>Use of Proceeds</u>	68
Market Price of our Common Stock	69
<u>Dividend Policy</u>	70
<u>Capitalization</u>	71
<u>Unaudited Pro Forma Financial Information</u>	73
Selected Historical Consolidated Financial Data	80
Management's Discussion and Analysis of Financial Condition and Results of Operations	89
<u>Industry</u>	147
<u>Business</u>	157
Management and Board of Directors	202
Compensation Discussion and Analysis	211
Principal and Selling Stockholders	247
Certain Relationships and Related Party Transactions	250
<u>Description of Capital Stock</u>	255
<u>Description of Certain Indebtedness</u>	260
Shares Eligible for Future Sale	266
Material U.S. Federal Income and Estate Tax Considerations to Non-U.S. Holders	269
<u>Underwriting</u> (Conflicts of Interest)	272
<u>Legal Matters</u>	281
<u>Experts</u>	282
Where You Can Find More Information	283
Index to Financial Statements	Г 1

We are responsible for the information contained in this prospectus and in any related free-writing prospectus we may prepare or authorize to be delivered to you. We have not authorized anyone to give you any other information, and we take no responsibility for any other information that others may give you. We are not, the Selling Stockholders are not, and the underwriters are not, making an offer of these securities in any jurisdiction where the offer is not permitted. You should not assume that the information contained in this prospectus is accurate as of any date other than the date on the front of this prospectus, regardless of the time of delivery of this prospectus or any sale of our common stock.

The information contained on our website or that can be accessed through our website will not be deemed to be incorporated into this prospectus or the registration statement of which this prospectus forms a part, and investors should not rely on any such information in deciding whether to purchase our common stock.

SUMMARY

This summary highlights information contained elsewhere in this prospectus. It may not contain all the information that may be important to you. You should read the entire prospectus carefully, including the section entitled "Risk Factors" and our financial statements and the related notes included elsewhere in this prospectus before making an investment decision to purchase shares of our common stock.

In this prospectus, unless we indicate otherwise or the context requires, references to the "company," "Sabre," "we," "our," "ours" and "us" refer to Sabre Corporation and its consolidated subsidiaries, references to "Sabre GLBL" refer to Sabre GLBL Inc., formerly known as Sabre Inc., references to "TPG" refer to TPG Global, LLC and its affiliates, references to the "TPG Funds" refer to one or more of TPG Partners IV, L.P. ("TPG Partners IV"), TPG Partners V, L.P. ("TPG FOF V-A, L.P. ("TPG FOF V-A") and TPG FOF V-B, L.P. ("TPG FOF V-B"), references to "Silver Lake" refer to Silver Lake Management Company, L.L.C. and its affiliates and references to "Silver Lake Funds" refer to either or both of Silver Lake Partners II, L.P. and Silver Lake Technology Investors II, L.P. In the context of our Travel Network business, references to "travel buyers" refer to buyers of travel, such as online and offline travel agencies, travel management companies ("TMCs") and corporate travel departments, and references to "travel suppliers" refer to suppliers of travel services such as airlines, hotels, car rental brands, rail carriers, cruise lines and tour operators. The following summary is qualified in its entirety by the more detailed information and consolidated financial statements and notes thereto included elsewhere in this prospectus.

Our Company

We are a leading technology solutions provider to the global travel and tourism industry. We span the breadth of a highly complex \$7 trillion global travel ecosystem, providing key software and services to a broad range of travel suppliers and travel buyers. Through our Travel Network business, we process hundreds of millions of transactions annually, connecting the world's leading travel suppliers, including airlines, hotels, car rental brands, rail carriers, cruise lines and tour operators, with travel buyers in a comprehensive travel marketplace. We offer efficient, global distribution of travel content from approximately 125,000 travel suppliers to approximately 400,000 online and offline travel agents. To those agents, we offer a platform to shop, price, book and ticket comprehensive travel content in a transparent and efficient workflow. We also offer value-added solutions that enable our customers to better manage and analyze their businesses. Through our airline solutions business ("Airline Solutions") and hospitality solutions business ("Hospitality Solutions" and, together with Airline Solutions, "Airline and Hospitality Solutions"), we offer travel suppliers an extensive suite of leading software solutions, ranging from airline and hotel reservations systems to high-value marketing and operations solutions. These solutions include planning airline crew schedules, re-accommodating passengers during irregular flight operations and managing day-to-day hotel operations. These solutions allow our customers to market, distribute and sell their products more efficiently, manage their core operations, and deliver an enhanced travel experience. Through our complementary Travel Network and Airline and Hospitality Solutions businesses, we believe we offer the broadest, end-to-end portfolio of technology solutions to the travel industry.

Our portfolio of technology solutions has enabled us to become the leading end-to-end technology provider in the travel industry. For example, we are one of the largest global distribution systems ("GDSs") providers in the world, with a 36% share of GDS-processed air bookings in 2013. More specifically, we are the #1 GDS provider in North America and also in higher growth markets such as Latin America and Asia Pacific ("APAC"), in each case based on GDS-processed air bookings in 2013. In those three markets, our GDS-processed air bookings share was approximately 50% on a combined basis in 2013. In our Airline and Hospitality Solutions business, we believe we have the most comprehensive portfolio of solutions. In 2013, we had the largest third-party hospitality Central Reservation System ("CRS") room share based on our approximately 27% share of

third-party hospitality CRS hotel rooms distributed through our GDS, and, according to Travel Technology Research ("T2RL")'s Market for Airline Passenger Services Systems ("T2RL PSS") 2013 data for 2013, we had the second largest airline reservations system globally. We also believe that we have the leading portfolio of airline marketing and operations products across the solutions that we provide.

Through our solutions, which span the breadth of the travel ecosystem, we have developed deep domain expertise. Our success is built on this expertise, combined with our significant technology investment and focus on innovation. This foundation has enabled us to develop highly scalable and technology-rich solutions that directly address the key opportunities and challenges facing our customers. For example, we have invested to scale our GDS platform to meet massive transaction processing requirements. In 2013, our systems processed over \$100 billion of estimated travel spending and more than 1.1 trillion system messages, with nearly 100,000 system messages per second at peak times. Our investment in innovation has enabled our Travel Network business to evolve into a dynamic marketplace providing a broad range of highly scalable solutions from distribution to workflow to business intelligence. Our investment in our Airline and Hospitality Solutions offerings has allowed us to create a broad portfolio of value-added products for our travel supplier customers, ranging from reservations platforms to operations solutions typically delivered via highly scalable and flexible software-as-a-service ("SaaS") and hosted platforms. We have a long history of engineering innovative travel technology solutions. For example, we believe we were the first GDS to enable airlines to sell ancillary products like premium seats through the GDS, the first third-party provider to automate passenger re-accommodation during large operational disruptions and the first GDS to launch a business-to-business ("B2B") app marketplace for our travel agency customers that allows them to customize and augment our Travel Network platform. Our innovation has been consistently recognized in the market, with awards including the Business Traveler Innovation Award from the Global Business Travel Association, an unaffiliated entity, in 2011 and 2012, for which we applied and were one of eight award winners chosen by popular vote. We were also recognized by the InformationWeek 500 in 2013 as one of the Most Innovative Users of Business Technology for the eleventh consecutive year. These 500 companies are invited to apply and are chosen by InformationWeek, an unaffiliated entity, based on their unconventional approaches and new ways of solving complex business problems with

Our SaaS and hosted technology platforms allow us to serve our customers primarily through a recurring, transaction-based revenue model based primarily on travel events such as air segments booked, passengers boarded ("PBs") or other relevant metrics. For the year ended December 31, 2013, 91% of our Travel Network and Airline and Hospitality Solutions revenue, on a weighted average basis, was Recurring Revenue. See "Method of Calculation" for a description of Recurring Revenue. This model has benefits for both our customers and for us. For our customers, our delivery model allows otherwise fixed technology investments to be variable, providing flexibility in their cost base and smoothing investment cycles as they grow, while enabling them to benefit from the continuous evolution of our platform. For us, this recurring, transaction-based revenue model allows us to expand with our customers in the travel industry, a segment of the economy that has grown significantly faster than global GDP over the last 40 years. Since our revenues are primarily linked to our customers' transaction volumes, rather than to airline budget cycles or cyclical end-customer pricing, which we believe are more volatile than transaction volumes, this model facilitates greater stability in our business, particularly during negative economic cycles. In addition, as a technology solutions and transaction processing company, we do not take airline, hotel or other inventory risk, nor are we directly exposed to fuel price volatility or labor unions.

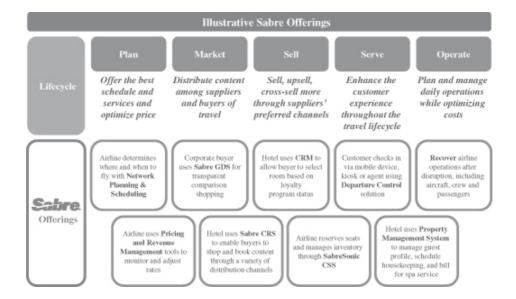
Our recurring, transaction-based revenue model, combined with our high-quality products, reinvestment in our technology, multi-year customer contracts and disciplined operational management, has contributed to our strong growth profile, as demonstrated by our Adjusted EBITDA having increased each year since 2008 despite the global economic downturn and resulting travel slowdown. From 2009 through 2013, we grew our revenue and Adjusted EBITDA at 7% and 11% compound annual growth rates ("CAGRs"), respectively, and increased Adjusted EBITDA margins by 394 basis points ("bps"), in each case, excluding Travelocity and intersegment

eliminations. During the same period, net loss attributable to Sabre Corporation decreased 37% and net loss margin decreased by 258 bps. See "Non-GAAP Financial Measures" and "Summary Historical and Pro Forma Consolidated Financial and Other Data" for additional information regarding Adjusted EBITDA, including a reconciliation of Adjusted EBITDA to the most directly comparable GAAP measure.

Our Business

We currently operate through two business segments: (i) Travel Network and (ii) Airline and Hospitality Solutions. On December 16, 2014, we announced that we had received a binding offer from Bravofly Rumbo Group to acquire lastminute.com, and on January 23, 2015, we announced the sale of Travelocity.com to Expedia, Inc., which included the termination of the Expedia SMA. See "Recent Developments." We will reclassify and report all of the businesses associated with our Travelocity segment as discontinued operations in our 2014 Annual Report on Form 10-K as the segment was considered held for sale as of December 31, 2014.

Our segments operate with shared infrastructure and technology capabilities, and provide key solutions to our customers. Collectively, our integrated business enables the entire travel lifecycle, from route planning to post-trip business intelligence and analysis. The graphic below provides illustrative examples of the points where Sabre enables the travel lifecycle:



Travel Network is our global B2B travel marketplace and consists primarily of our GDS and a broad set of capabilities that integrate with our GDS to add value for travel suppliers and travel buyers. Our GDS offers content from a broad array of travel suppliers, including approximately 400 airlines, 125,000 hotel properties, 30 car rental brands, 50 rail carriers, 16 cruise lines and 200 tour operators, to tens of thousands of travel buyers, including online and offline travel agencies, TMCs and corporate travel departments. Our Airline and Hospitality Solutions business offers a broad portfolio of software technology products and solutions, primarily through SaaS and hosted models, to approximately 225 airlines, 17,500 hotel properties and 700 other travel suppliers. Our flexible software and systems applications help automate and optimize our customers' business processes, including reservations systems, marketing tools, commercial planning solutions and enterprise operations tools. Travelocity was our family of online consumer travel e-commerce businesses through which we provided travel content and booking functionality primarily for leisure travelers. In August 2013, Travelocity entered into an

exclusive, long-term strategic marketing agreement with Expedia (as amended from time to time, the "Expedia SMA"). Under the Expedia SMA, Expedia powered the technology platforms of Travelocity's U.S. and Canadian websites, as well as provided access to Expedia's supply and customer service platforms. Additionally, in the first quarter of 2014, Travelocity sold its Travelocity Partner Network ("TPN") business, a B2B loyalty and private label website offering, to Orbitz. Furthermore, on December 16, 2014, we announced that we had received a binding offer from Bravofly Rumbo Group to acquire lastminute.com and on January 23, 2015, we announced the sale of Travelocity.com to Expedia, Inc., which included the termination of the Expedia SMA. See "Recent Developments."

For the nine months ended September 30, 2014 and 2013, we recorded revenue of \$2,229 million and \$2,303 million, respectively, net income attributable to Sabre Corporation of \$23 million and loss of \$127 million respectively, and Adjusted EBITDA of \$617 million and \$584 million, respectively, reflecting a 1% and (6)% net income (loss) margin and a 28% and 25% Adjusted EBITDA margin, respectively. For the nine months ended September 30, 2014, Travel Network contributed 63%, Airline and Hospitality Solutions contributed 25%, and Travelocity contributed 12% of our revenue (excluding intersegment eliminations). During this period, shares of Adjusted EBITDA for Travel Network, Airline and Hospitality Solutions, and Travelocity were approximately 77%, 25% and (2)%, respectively (excluding corporate overhead allocations such as finance, legal, human resources and certain information technology shared services). See "Recent Developments" regarding our Travelocity business segment moving to discontinued operations.

For the years ended December 31, 2013 and 2012, we recorded revenue of \$3,050 million and \$2,974 million, respectively, net loss attributable to Sabre Corporation of \$100 million and \$611 million respectively, and Adjusted EBITDA of \$791 million and \$787 million, respectively, reflecting a 3% and 21% net loss margin and a 26% and 26% Adjusted EBITDA margin, respectively. For the year ended December 31, 2013, Travel Network contributed 58%, Airline and Hospitality Solutions contributed 23%, and Travelocity contributed 19% of our revenue (excluding intersegment eliminations). During this period, shares of Adjusted EBITDA for Travel Network, Airline and Hospitality Solutions, and Travelocity were approximately 77%, 21% and 2%, respectively (excluding corporate overhead allocations such as finance, legal, human resources and certain information technology shared services). See "Recent Developments" regarding our Travelocity business segment moving to discontinued operations.

For additional information regarding Adjusted EBITDA, including a reconciliation of Adjusted EBITDA to the most directly comparable GAAP measure, see "Non-GAAP Financial Measures" and Summary Historical and Pro Forma Consolidated Financial and Other Data."

Recent Developments

Travelocity business segment moved to discontinued operations

Consistent with our strategy to focus on the growth opportunities in Airline and Hospitality Solutions and Travel Network, we made significant progress toward exiting the online travel agency business, including the completed sale of Travelocity.com on January 23, 2015 and the receipt of a binding offer from Bravofly Rumbo Group to acquire lastminute.com as announced on December 16, 2014. We will reclassify and report all of the businesses associated with the Travelocity segment as discontinued operations in our 2014 Annual Report on Form 10-K as the segment was considered held for sale as of December 31, 2014. As previously reported for the nine month period ended September 30, 2014, the Travelocity segment contributed \$269 million to total Adjusted Revenue and \$(18) million to Adjusted EBITDA. Unless otherwise indicated, the historical financial information included in this prospectus does not reflect this reclassification.

Sale of Travelocity.com and Binding offer for lastminute.com

On January 23, 2015, we announced the sale of Travelocity.com to Expedia, Inc. for \$280 million in cash consideration.

Additionally, on December 16, 2014, we announced that we had received a binding offer from Bravofly Rumbo Group to acquire lastminute.com for a total transaction value of approximately \$120 million resulting primarily from the transfer of commercial liabilities and an expanded long-term commercial agreement, in which Bravofly Rumbo Group's brands and lastminute.com would continue to use our GDS. The transaction is expected to be completed in the first quarter of 2015. We cannot provide any assurance that this transaction will occur on the terms described herein or at all.

Below is a summary of key pro forma financial metrics for the most recent three years and nine months ended September 30, 2014. The pro forma information reflects the impact of reclassifying the Travelocity business segment to discontinued operations. Travel Network and Airline and Hospitality Solutions historical segment revenue and Adjusted EBITDA results will not be impacted by the reclassification of the Travelocity business segment to discontinued operations. A more complete presentation, as well as reconciliations between GAAP and non-GAAP measures, is available in the sections entitled "Unaudited Pro Forma Financial Information" and "Summary Historical and Pro Forma Consolidated Financial and Other Data."

Summary Results		onths Ended . 30, 2014	FY 2013	FY 2012	FY 2011
	(In millions except per share information)				
Revenue (pro forma)	\$	1,985	\$2,524	\$2,382	\$2,252
Operating Income (pro forma)		318	381	(7)	331
Adjusted EBITDA (pro forma)		641	779	731	649
Adjusted Net Income from Continuing Operations (pro forma)		173	182	148	217
Net Income Attributable to Common Shareholders		11	(137)	(646)	(99)
Diluted Net Income Attributable to Common Shareholders per Share	\$	0.05	\$ (0.77)	\$ (3.65)	\$ (0.56)
Adjusted Net Income from Continuing Operations per Share (pro forma)	\$	0.73	\$ 0.98	\$ 0.81	\$ 1.20

Preliminary Fourth Quarter 2014 Results

Based on preliminary unaudited information, we expect to report fourth quarter results for continuing operations (excluding the Travelocity business segment) as follows:

- Total revenue is expected to be between \$639 million and \$654 million, an increase of between \$12 million and \$27 million, or 1.9% and 4.3%, for the three months ended December 31, 2014 compared to the same period for continuing operations in the prior year;
- Fourth quarter revenue in Airline and Hospitality Solutions is expected to be between \$213 million and \$218 million, an increase of between \$24 million and \$29 million, or 12.7% and 15.4%, for the three months ended December 31, 2014 compared to the same period in the prior year. Solid growth in the installed base resulted in passengers boarded through the SabreSonic CSS Airline reservation solution increasing 4.5% in the quarter. We also realized solid revenue growth in our broad portfolio of AirCentre and AirVision solutions, and continued strong growth in Sabre Hospitality Solutions;
- Fourth quarter revenue in Travel Network is expected to be between \$429 million and \$439 million, a decrease of between \$(11) million and \$(1) million, or (2.5)% and (0.2)%, for the three months ended December 31, 2014 compared to the same period in the prior year. The decline in fourth quarter Travel Network revenue is attributable to lower joint venture data processing revenues in the quarter. Stronger 2014 growth in the first three quarters of the year will result in lower revenue recognized in the fourth quarter of 2014 versus 2013 to meet the minimum annual terms of the contract. This decline in the quarter was partially offset by increased direct booking revenue. Direct Billable Bookings increased 1% in the quarter. Strong bookings growth in EMEA, reflecting continued share gains in the region, was offset by a modest decline in Latin America due in large part to the continued decline in travel volumes in Venezuela;

- Operating income is expected to be between \$99 million and \$109 million, an increase of between \$13 million and \$23 million, or 15.4% to 27.1%, for the three months ended December 31, 2014 compared to the same period for continuing operations in the prior year;
- Adjusted EBITDA is expected to be between \$194 million and \$204 million, flat to an increase of \$10 million, or 0.0% to 5.0%, for the three months ended December 31, 2014 compared to the same period for continuing operations in the prior year, driven by Airline and Hospitality Solutions Adjusted EBITDA growth of over 25%, partially offset by a high-single digit decrease in Travel Network Adjusted EBITDA;
- Net Income Attributable to Common Shareholders is expected to be between \$41 million and \$51 million, an increase of between \$24 million and \$34 million, or 139.6% to 197.5% for the three months ended December 31, 2014 compared to the same period for continuing operations in the prior year. Adjusted Net Income from Continuing Operations is expected to be between \$55 million and \$65 million, an increase of between \$26 million and \$36 million, or 90.6% to 125.3%. for the three months ended December 31, 2014 compared to the same period in the prior year; and
- Diluted Net Income Attributable to Common Shareholders per Share for the three months ended December 31, 2014 is expected to be between \$0.15 and \$0.19. Adjusted Net Income from Continuing Operations per Share (Adjusted EPS) is expected to be between \$0.20 and \$0.24.

Preliminary Full Year 2014 Results

Based on preliminary unaudited information, we expect to report full year 2014 results for continuing operations (excluding the Travelocity business segment) as follows:

- Total revenue is expected to be between \$2,624 million and \$2,639 million, an increase of between \$100 million and \$115 million, or 4.0% to 4.6%, for the twelve months ended December 31, 2014 compared to the prior year for continuing operations;
- Full year 2014 revenue in Travel Network is expected to be between \$1,850 million and \$1,860 million, an increase of between \$28 million and \$38 million, or 1.6% and 2.1%, compared to the prior year. Full year revenue growth was affected by the pricing impact of the merger of American Airlines and US Airways and the decline of travel in Venezuela, which, combined, reduced growth by approximately two percentage points. Full year direct bookings growth totaled 2.2%, reflecting growth in EMEA of over 9% driven by solid share gains, and modest growth in North America that was offset by a slight decline in Latin America driven primarily by the reduction in travel in Venezuela;
- Full year 2014 revenue in Airline and Hospitality Solutions is expected to be between \$784 million and \$789 million, an increase of between \$72 million and \$77 million, or 10.1% and 10.9%, compared to the prior year. Full year passengers boarded through the SabreSonic CSS airline reservations solution increased 6.8%, driven by solid growth across the installed base. Full year 2014 revenue growth was also fueled by continued strong growth of the broader AirCentre and AirVision portfolio of solutions, as well as by high-teens growth in Sabre Hospitality Solutions;
- Operating income is expected to be between \$416 million and \$426 million, an increase of between \$27 million and \$37 million, or 6.9% to 9.4%, for the twelve months ended December 31, 2014 compared to the prior year for continuing operations;
- Adjusted EBITDA is expected to be between \$835 million and \$845 million, an increase of between \$56 million and \$66 million, or 7.2% to 8.5%, for the twelve months ended December 31, 2014 compared to the same period for continuing operations in the prior year, driven by Airline and Hospitality Solutions Adjusted EBITDA growth of over 30% and low single-digit growth in Travel Network Adjusted EBITDA;

- Net Income Attributable to Common Shareholders is expected to be between \$53 million and \$63 million, an increase of between \$190 million and \$200 million compared to the prior year. Adjusted Net Income from Continuing Operations is expected to be between \$227 million and \$237 million, an increase of between \$45 million and \$55 million, or 24.9% to 30.3%, for the twelve months ended December 31, 2014 compared to the same period in the prior year; and
- Diluted Net Income Attributable to Common Shareholders per Share for the twelve months ended December 31, 2014 is expected to be between \$0.21 and \$0.25. Adjusted Net Income from Continuing Operations per Share is expected to be between \$0.92 and \$0.96.

The following tables reconcile Net Income/(Loss) Attributable to Common Shareholders to Adjusted Net Income from Continuing Operations and Adjusted EBITDA and presents Adjusted Net Income from Continuing Operations per Share for the ranges presented above:

	Financial for t Three Mon December is Expect Betw	the ths Ended 31, 2014 ed to be een	Financia for Twelve Mo December is Expect Betv	the nths Ended r 31, 2014 ted to be veen
Reconciliation of net income to Adjusted Net Income and to Adjusted EBITDA:	(In	millions except p	er share informatio	on)
Net income attributable to common shareholders	\$ 41	\$ 51	\$ 53	\$ 63
Preferred stock dividends	Ψ -	Ψ J ₁	ψ 33 11	11
(Income) loss from discontinued operations, net of tax	(6)	(6)	39	39
Net income (loss) attributable to noncontrolling interests ⁽¹⁾	1	1	3	3
Income from continuing operations	36	46	106	116
Adjustments:	50	40	100	110
Acquisition related amortization expense(2a)	23	23	99	99
Loss on extinguishment of debt	_		34	34
Other, net(4)	63	63	64	64
Restructuring and other costs(5)	2	2	10	10
Litigation and taxes, including penalties(6)	3	3	14	14
Stock–based compensation	6	6	20	20
Management fees(7)	_	_	24	24
Tax impact of net income adjustments(8)	(78)	(78)	(144)	(144)
Adjusted Net Income from continuing operations	\$ 55	\$ 65	\$ 227	\$ 237
Adjusted Net Income from continuing operations per share	\$ 0.20	\$ 0.24	\$ 0.92	\$ 0.96
Weighted-average shares outstanding adjusted for assumed inclusion of common stock	•	•	·	
equivalents	274	274	247	247
Adjusted Net Income from continuing operations	\$ 55	\$ 65	\$ 227	\$ 237
Adjustments:				
Depreciation and amortization of property and equipment(2b)	38	38	158	158
Amortization of capitalized implementation costs(2c)	9	9	36	36
Amortization of upfront incentive consideration(3)	12	12	45	45
Interest expense, net	52	52	219	219
Remaining provision (benefit) for income taxes	28	28	150	150
Adjusted EBITDA	\$ 194	\$ 204	\$ 835	\$ 845

- (1) Net income attributable to non-controlling interests represents an adjustment to include earnings allocated to non-controlling interest held in (i) Sabre Travel Network Middle East of 40% for all periods presented and (ii) Sabre Seyahat Dagitim Sistemleri A.S. of 40% beginning in April 2014.
- (2) Depreciation and amortization expenses:
 - a. Acquisition related amortization represents amortization of intangible assets from the take-private transaction in 2007 as well as intangibles associated with acquisitions since that date and amortization of the excess basis in our underlying equity in joint ventures.
 - b. Depreciation and amortization of property and equipment includes software developed for internal use.
 - c. Amortization of capitalized implementation costs represents amortization of upfront costs to implement new customer contracts under our SaaS and hosted revenue model.
- (3) Our Travel Network business at times provides upfront incentive consideration to travel agency subscribers at the inception or modification of a service contract, which are capitalized and amortized to cost of revenue over an average expected life of the service contract, generally over three to five years. Such consideration is made with the objective of increasing the number of clients or to ensure or improve customer loyalty. Such service contract terms are established such that the supplier and other fees generated over the life of the contract will exceed the cost of the incentive consideration provided upfront. Such service contracts with travel agency subscribers require that the customer commit to achieving certain economic objectives and generally have terms requiring repayment of the upfront incentive consideration if those objectives are not met.
- (4) Other, net primarily includes a fourth quarter charge of \$66 million as a result of an increase to our TRA liability. The increase in our TRA liability is due to a reduction in a valuation allowance maintained against our deferred tax assets. This charge is fully offset by a benefit recognized in the fourth quarter of 2014 from the reduction in the valuation allowance which is included in tax impacts of net income adjustments. Also includes foreign exchange gains and losses related to the remeasurement of foreign currency denominated balances included in our consolidated balance sheets into the relevant functional currency.
- (5) Restructuring and other costs represents charges associated with business restructuring and associated changes implemented which resulted in severance benefits related to employee terminations, integration and facility opening or closing costs and other business reorganization costs.
- (6) Litigation settlement and tax payments for certain items represent charges or settlements associated with airline antitrust litigation (see Note 13, Contingencies, to our unaudited consolidated financial statements and Note 20, Commitments and Contingencies, to our audited consolidated financial statements included elsewhere in this prospectus).
- (7) We paid an annual management fee to TPG and Silver Lake in an amount between (i) \$5 million and (ii) \$7 million, the actual amount of which was calculated based upon 1% of Adjusted EBITDA, as defined in the management services agreement (the "MSA"), earned by the company in such fiscal year up to a maximum of \$7 million. In addition, the MSA provided for the reimbursement of certain costs incurred by TPG and Silver Lake, which are included in this line item. In connection with our initial public offering, we paid to TPG and Silver Lake, in the aggregate, a \$21 million fee pursuant to the MSA. The MSA was terminated at the completion of our initial public offering.
- (8) Includes a \$66 million benefit recognized in the fourth quarter of 2014 from the reduction in a valuation allowance maintained against our deferred tax assets.

We have provided a range for the preliminary results for the fourth quarter and fiscal year ended December 31, 2014 because our financial closing procedures for the month and fiscal quarter ended December 31, 2014 are not yet complete. The ranges provided for certain financial measurements are based on estimates derived from the amount of work completed to date on the quarterly closing process, revenue and expense forecasts that have been made by management during the month of December and from monitoring key operating performance metrics throughout the month of December. As a result, there is a possibility that final results will vary from these preliminary estimates. We currently expect that our final results will be within the

ranges described above. It is possible, however, that the final results will not be within the ranges we currently estimate. We expect to complete our closing procedures for the fiscal quarter ended December 31, 2014 in February 2015.

As a result of the foregoing considerations and the other limitations on non-GAAP measures described herein, investors are cautioned not to place undue reliance on this preliminary financial information. See "Risk Factors—Risks Related to Our Business and Industry—There are material limitations with making estimates of our results for current or prior periods prior to the completion of our normal review procedures for such periods," "Cautionary Note Regarding Forward-Looking Statements," "Selected Consolidated Financial and Other Data," "Management's Discussion and Analysis of Financial Condition and Results of Operations" and our consolidated financial statements and the related notes thereto included elsewhere in this prospectus.

These preliminary financial data have been prepared by, and are the responsibility of, management. Ernst & Young LLP has not audited, reviewed, compiled or performed any procedures with respect to the accompanying preliminary financial data. Accordingly, Ernst & Young LLP does not express an opinion or any other form of assurance on these preliminary financial data.

Possible acquisition

As of the date of the Registration Statement of which this prospectus forms part, it is possible that we will enter into an agreement in the first quarter of 2015, for a proposed acquisition within the Travel Network business segment. If consummated, we anticipate that the acquisition would close in the second quarter of 2015 and require approximately \$500 million in funds, including advisory and financing costs. We expect to meet these funding needs through some combination of cash on hand, revolver draw and debt financing. With respect to our consolidated income statement for the year ended December 31, 2014, on a pro forma basis, we expect the acquisition would have resulted in a revenue increase of approximately \$0.25 billion and would have resulted in an increase in Adjusted EBITDA. In 2015, we expect the transaction to be approximately neutral to Adjusted EPS, which excludes customary costs such as transaction and restructuring costs and the amortization of intangibles, and to have a positive impact on Adjusted EPS thereafter. We cannot assure you that this acquisition will occur on the terms described herein or at all or that it will have the expected impact on our financial results as described above.

Our Industry

The travel and tourism industry is one of the world's largest industry segments, contributing \$7 trillion to global GDP in 2013, according to the World Travel & Tourism Council's Economic Impact of Travel & Tourism 2014 ("WTTC"). The industry encompasses travel suppliers, including airlines, hotels, car rental brands, rail carriers, cruise lines and tour operators around the world, as well as travel buyers, including online and offline travel agencies, TMCs and corporate travel departments.

The travel and tourism industry has been a growing area of the broader economy. For example, based on 40 years of data from the IATA Monthly Traffic Analysis Archives ("IATA Traffic"), air traffic has historically grown at an average rate of approximately 1.5x the rate of global GDP growth. Going forward, Euromonitor International Passport Travel and Tourism Database ("Euromonitor Database") expects a 4.5% CAGR in air travel and hotel spending combined between 2014 and 2018. According to Airbus Global Market Forecast 2013-2032 ("Airbus"), air traffic in developing markets such as APAC, Latin America and the Middle East is expected to grow at even faster rates of 6%, 6% and 7%, respectively, from 2012 to 2032. In addition to growth in emerging geographies, hybrid carriers and low-cost carriers ("LCCs", and collectively, "LCC/hybrids") have continued to grow, with LCCs' share of global air travel volume expected to increase from 17% of revenue passenger kilometers in 2012 to 21% of revenue passenger kilometers by 2032, according to Airbus.

Technology is integral to that growth, enabling the operation of the modern travel ecosystem by powering the industry lifecycle from distribution to operations. With the increasing complexity created by the large, fragmented and global nature of the travel industry, reliance on technology will only increase. That reliance drove technology spending by the air transportation and hospitality industries to \$60 billion in 2013, with expenditures expected to exceed \$70 billion in 2017, according to Gartner Enterprise IT Spending by Vertical Industry Market, Worldwide, 2011-2017 ("Gartner Enterprise"). Some recent trends in the travel industry which we expect to further technology innovation and spending include:

Outsourcing: Historically, technology solutions were built in-house by travel suppliers and travel buyers. As complexity and the pace of innovation have increased, third-party providers have emerged to offer more cost-effective and advanced solutions. Additionally, the travel technology industry has shifted to a more flexible and scalable technology delivery model including SaaS and hosted implementations that allow for shared development, reduced deployment costs, increased scalability and a "pay-as-you-go" cost model.

Airline Ancillary Revenue: The sale of ancillary products is now a major source of revenue for many airlines worldwide, and has grown to comprise as much as 30% of total revenues for some carriers and more than \$31.5 billion in the aggregate across the travel industry in 2013, according to CarTrawler Worldwide Estimate of Ancillary Revenue ("IdeaWorks"). Enabling the sale of ancillary products is technologically complex and requires coordinated changes to multiple interdependent systems including reservations platforms, inventory systems, point of sale locations, revenue accounting, merchandising, shopping, analytics and other systems. Technology providers such as Sabre have already significantly enhanced their systems to provide these capabilities and we expect these providers to take further advantage of this significant opportunity going forward.

Mobile: Mobile platforms have created new ways for customers to research, book and experience travel, and are expected to account for over 35% of online travel value sales by 2018, according to Euromonitor International World Travel Market Global Trends Report 2014 ("Euromonitor Report"). Accordingly, travel suppliers, including airlines and hospitality providers, are upgrading their systems to allow for delivery of services via mobile platforms from booking to check-in to travel management. According to SITA's 2013 Air Transport Industry Insights: The Airline IT Trends Survey ("SITA Survey"), 97% of airlines are investing in mobile channels with the intention of increasing mobile access across the entire travel experience. This mobile trend also extends to the use of tablets and wireless connectivity by the airline workforce, such as automating cabin crew services and providing flight crews with electronic flight bags. Travel technology companies like Sabre are enabling and benefitting from this trend as travel suppliers upgrade their systems and travel buyers look for new sources of client connectivity.

Personalization: Concurrently with the rise of ancillary products and mobile devices as a customer service tool, travel suppliers have an opportunity to provide increased personalization across the customer travel experience, from seat selection and on-board entertainment to loyalty program management and mobile concierge services. Data-driven business intelligence products can help travel companies use available customer data to identify the types of products, add-ons and upgrades customers are more likely to purchase and market these products effectively to various customer segments according to their needs and preferences. In addition to providing the technology platform to facilitate these services, we believe technology providers like Sabre can leverage their data-rich platforms and travel technology domain expertise to offer analytics and business intelligence to support travel suppliers in delivering more personalized service offerings.

Increasing Use of Data and Analytics: The use of data has always been an asset in the travel industry. Airlines were pioneers in the use of data to optimize seat pricing, crew scheduling and flight routing. Similarly, hotels employed data to manage room inventory and optimize pricing. The travel industry was also one of the first to capitalize on the value of customer data by developing products such as customer loyalty programs.

Historically, this data has largely been transaction-based, such as booking reservations, recording account balances, and tracking points in loyalty programs. Today, analytics-driven business intelligence products are evolving to further and better utilize available data to help travel companies make decisions, serve customers, optimize their operations and analyze their competitive landscape. Technology providers like Sabre have developed and continue to develop large-scale, data-rich platforms that include these business intelligence and data analytics tools that can identify new business opportunities and global, integrated and high-value solutions for travel suppliers.

Our Competitive Strengths

We believe the following attributes differentiate us from our competitors and have enabled us to become a leading technology solutions provider to the global travel industry.

Broadest Portfolio of Leading Technology Solutions in the Travel Industry

We offer the broadest, most comprehensive technology solutions portfolio available to the travel industry from a single provider, and our solutions are key to the operations of many of our travel supplier and travel agency customers. Travel Network, for example, provides a key technology platform that enables efficient shopping, booking and management of travel itineraries for online and offline travel agencies, TMCs and corporate travel departments. In addition to offering these and other advanced functionalities, it is a valuable distribution and merchandising channel for travel suppliers to market to a broad array of customers, particularly outside their home countries and regions. Additionally, we provide SaaS and hosted solutions that run many of the most important operations systems for our travel supplier customers, such as airline and hotel reservations systems, revenue management, crew scheduling and flight operations. We believe that our Travel Network and Airline and Hospitality Solutions offerings address customer needs across the entire travel lifecycle, and that we are the only company that provides such a broad portfolio of technology solutions to the travel industry. This breadth affords us significant competitive advantages including the ability to leverage shared infrastructure, a common technology organization and product development. Beyond scale and efficiency, our position spanning the breadth of the travel ecosystem helps us to develop deep domain expertise and to anticipate the needs of our customers. Taken together, the value, quality, and breadth of our technology, software and related customer services contribute to our strong competitive position.

Global Leadership Across Growing End Markets

We operate in areas of the global travel industry that have large and growing addressable customer bases. Each of our businesses is a leader in its respective area. Sabre is the leading GDS provider in North America, Latin America, and APAC, with 55%, 57%, and 39% share of GDS-processed air bookings, respectively, in 2013. Additionally, Airline Solutions is the second largest provider of reservations systems, with an 18% global share of 2012 PBs, according to T2RL PSS. We believe that we have the leading portfolio of airline marketing and operations products across the solutions that we provide. We also believe our Hospitality Solutions business is the leader in hotel reservations, handling 27% of third-party hospitality CRS hotel rooms through our GDS in 2013. See "Method of Calculation" for an explanation of the methodology underlying our GDS-processed air bookings share and third-party hospitality CRS hotel room share calculations.

Looking forward, we expect to benefit from attractive growth in our end markets. Euromonitor expects a 4.5% CAGR in air travel and hotel spending combined between 2014 and 2018. Gartner, Inc. ("Gartner") expects technology spending by the air transportation and hospitality sectors to grow significantly from \$60 billion in 2013 to over \$70 billion in 2017. Within our Travel Network business, we also expect our presence in economies with strong GDP growth and regions with faster air traffic growth, such as APAC, Latin America and the Middle East and Africa ("MEA"), will further contribute to the growth of our businesses. Similarly, our

Airline Solutions reservations products customers are weighted toward faster growing LCC/hybrids, which represented approximately 29% of our 2013 PBs based on T2RL data. In 2012, LCC/hybrids represented approximately 45% of our 2012 PBs. T2RL's LCC/hybrid group included JetBlue and Lion Air in 2012, which we consider LCC/hybrid carriers. T2RL's 2013 calculation excludes these carriers from the LCC/hybrid group. If these two carriers were included as LCC/hybrids in the 2013 calculation, LCC/hybrids would have represented approximately 41% of our 2013 PBs.

Innovative and Scalable Technology

Two pillars underpin our technology strategy: innovation and scalability. To drive innovation in our travel marketplace business, we make significant investments in technology to develop new products and add incremental features and functionality, including advanced algorithms, decision support, data analysis and other valuable intellectual property. This investment is supported by our global technology teams comprising approximately 4,000 employees and contractors. This scale and cross-business technology organization creates efficiency and a flexible environment that allows us to apply knowledge and resources across our broad product portfolio, which in turn fuels innovation. In addition, our investments in technology have created a highly scalable set of solutions across our businesses. For example, we believe our GDS is one of the most heavily utilized Service Oriented Architecture ("SOA") environments in the world, processing more than 1.1 trillion system messages in 2013, with nearly 100,000 system messages per second at peak times. Our Airline and Hospitality Solutions business employs highly reliable software technology products and SaaS and hosted infrastructure. Compared to traditional in-house software installations, SaaS and hosted technology offers our customers advantages in terms of cost savings, more robust functionality, increased flexibility and scale, and faster upgrades. As an example of the SaaS and hosted scalability benefit, our delivery model has facilitated an increase in the number of PBs in our Airline Solutions business from 288 million to 478 million from 2009 to 2013. Our investments in technology maintain and extend our technology platform which has supported our industry-leading product innovation. On the scale at which we operate, we believe that the combination of an expanding network and technology investments continues to create a significant competitive advantage for us.

Stable, Resilient, and Diversified Business Models

Travel Network and much of Airline and Hospitality Solutions operate with a transaction-based business model that ties our revenue to a travel supplier's transaction volumes rather than to its unit pricing for an airplane ticket, hotel room or other travel product. Travel-related businesses with volume-based revenue models have generally shown strong visibility, predictability and resilience across economic cycles because travel suppliers have historically sought to maintain traveler volumes by reducing prices in an economic downturn.

Our resilience is also partially attributable to our non-exclusive, multi-year contracts in our Travel Network business. For example, although most of our contracts have terms of one to three years, contracts with our major travel buyer and travel supplier customers, which represent the majority of Travel Network revenue, have five to ten year terms and three to five year terms, respectively. Similarly, our Airline Solutions business has contracts that typically range from three to seven years in length, and our Hospitality Solutions business has contracts that typically range from one to five years in length. Our Travel Network and Airline and Hospitality Solutions businesses also deliver solutions that are integral components of our customers' businesses and have historically remained in place once implemented. In our Travel Network business and our Airline and Hospitality Solutions business, 94% and 84% of our revenue was Recurring Revenue, respectively, in 2013.

In addition to being stable, our businesses are also diversified. Travel Network and Airline and Hospitality Solutions generate a broad geographic revenue mix, with a combined 43% of revenue generated outside the United States in 2013. None of our travel buyers or travel suppliers accounted for more than 10% of our revenue for the years ended December 31, 2013 or 2012.

Strong, Long-Standing Customer Relationships

We have strong, long-standing customer relationships with both travel suppliers and travel buyers. These relationships have allowed us to gain a deep understanding of our customers' needs, which positions us well to continue introducing new products and services that add value by helping our customers improve their business performance. In our Travel Network business, for example, by providing efficient and quality services, we have developed and maintained strong customer relationships with TMCs, major corporate travel departments and travel suppliers, with some of these relationships dating back over 20 years.

We believe that our strong value proposition is demonstrated by our ability to retain customers in a highly competitive marketplace. For each of the years ended December 31, 2013, 2012 and 2011, our Customer Retention rate for Travel Network was 99%. For our Airline Solutions business, our Customer Retention rate was 98%, 96% and 96% for the years ended December 31, 2013, 2012 and 2011 respectively, and our Customer Retention rate for our Hospitality Solutions business was 96%, 96% and 98% for the same periods, respectively. See "Method of Calculation" for a description of Customer Retention.

Deep and Experienced Leadership Team with Informed Insight into the Travel Industry

Our management team is highly experienced, with comprehensive expertise in the travel and technology industries. Many of our leaders have more than 20 years of experience in multiple segments of the travel industry and have held positions in more than one of our businesses, which provides them with a holistic and interdisciplinary perspective on our company and the travel industry.

By investing in training, skills development and rotation programs, we seek to develop leaders with broad knowledge of our company, the industry, technology, and specific customer needs. We also hire externally as needed to bring in new expertise. Our blend of experience and new hires across our team provides a solid foundation on which we develop new capabilities, new business models and new solutions to complex industry problems.

Our Growth Strategy

We believe we are well-positioned for future growth. First, we expect the continued macroeconomic recovery to generate travel growth, compounded by the continuing trend towards the outsourcing of travel technology. In addition, we are well-positioned in market segments which are growing faster than the overall travel industry, with leading market positions in our Travel Network business in Latin America and APAC. In our Airline Solutions reservations systems, LCC/hybrids, which are growing traffic faster than traditional airlines, accounted for approximately 29% of our PBs in 2013 based on T2RL data. In 2012, LCC/hybrids represented approximately 45% of our 2012 PBs. T2RL's LCC/hybrid group included JetBlue and Lion Air in 2012, which we consider LCC/hybrid carriers. T2RL's 2013 calculation excludes these carriers from the LCC/hybrid group. If these two carriers were included as LCC/hybrids in the 2013 calculation, LCC/hybrids would have represented approximately 41% of our 2013 PBs. Supported by these industry trends, we believe both our Travel Network and our Airline and Hospitality Solutions businesses have significant opportunities to expand their customer bases, further penetrate existing customers, extend their geographic footprint and develop new products. By executing on the following strategies and, when appropriate, selective strategically aligned acquisitions, we intend to capitalize on these positive trends:

Leverage our Industry-Leading Technology Platforms

We have made significant investments in our technology platforms and infrastructure to develop robust, scalable software as well as SaaS and hosted solutions. We plan to continue leveraging these investments across our organization, particularly in our Travel Network and Airline and Hospitality Solutions businesses, to catalyze product innovation and speed-to-market. We will also continue to shift toward SaaS and hosted infrastructure and solutions as we further develop our product portfolio.

Expand our Global Travel Marketplace Leadership

Travel Network intends to remain the global B2B travel marketplace of choice for travel suppliers and travel buyers by executing on the following initiatives:

- <u>Targeting Geographic Expansion</u>: From 2009 to 2013, we increased our GDS-processed air bookings share in the Middle East, Russia and Colombia by 744 bps, 327 bps and 990 bps, respectively. We currently have initiatives in place across Europe, APAC and Latin America to further expand in those regions.
- Attracting and Enabling New Marketplace Content: We are actively adding new travel supplier content which generates revenue directly through incremental booking volumes associated with the new content and reinforces the virtuous cycle of our Travel Network business: as we add more supplier content to our marketplace, we experience increased participation from travel buyers, which, in turn, encourages travel suppliers to contribute additional content to our marketplace. We have been successful in converting notable carriers that previously only used direct distribution, such as JetBlue and Norwegian, to join our GDS, and we believe there is a similar opportunity to increase the participation of less-penetrated content types like hotel properties, where we estimate that only approximately one-third participate in a GDS. In addition to attracting new supplier content, we aim to expand the content available for sale from existing travel suppliers, including ancillary revenue—a category of airline revenue worth more than \$31.5 billion in the aggregate across the travel industry in 2013, according to IdeaWorks. We seek additional opportunities to capitalize on this trend, such as by supporting our airline customers' branded fare initiatives.
- <u>Continuing to Invest in Innovative Products and Capabilities</u>: The development of cutting-edge products and capabilities has been critical to our success. We plan to continue to invest significant resources in solutions that address key customer needs, including mobility (e.g., TripCase), data analytics and business intelligence (e.g., Sabre Dev Studio, Hotel Heatmaps, Contract Optimization Services), and workflow optimization (e.g., Sabre Red App Centre, TruTrip).

Drive Continued Airline and Hospitality Solutions Growth and Innovation

Our Airline and Hospitality Solutions business has been a key growth engine for us with a CAGR of 14% for revenue and 15% for Adjusted EBITDA from 2009 to 2013. We believe Airline and Hospitality Solutions will continue to drive company growth through a combination of underlying customer and market growth, as well as through the following strategic growth initiatives:

- <u>Invest in Innovative Airline Products and Capabilities</u>: We have a long history of investment in innovation. For example, we believe we were the first technology solutions provider to provide real-time revenue integrity and the first third-party provider to automate passenger reaccommodation during large operational disruptions. We see a continued opportunity to innovate in areas such as retailing solutions, mobile capabilities, data analytics and business intelligence offerings.
- Continue to Add New Airline Reservations Customers: Over the last five years, we have added airline customers representing over 110 million annual PBs from many innovative, fast-growing airlines such as Etihad Airways, Virgin Australia, JetBlue and LAN. Although the number of new reservations opportunities varies materially by year, in 2013 and 2014, T2RL estimated that contracts representing over 1 billion PBs will come up for renewal between 2014 to 2017, of which approximately 0.7 billion PBs are from airlines who do not pay us PB fees today. As of this filing, airlines won but not yet implemented by Sabre boarded over 250 million PBs in 2012, according to T2RL data. This includes a long-term agreement announced in January 2014 with American Airlines for Sabre to be its reservations system provider following its merger with US Airways and other more recent agreements, including Air Berlin announced in May 2014 and Alitalia and Copa Airlines announced in January 2015.

- <u>Further Penetrate Existing Airline Solutions Customers</u>: We believe there is an opportunity to sell more of our extensive solution set to our existing customers. Of our 2013 customers in T2RL's top 100 passenger airlines, 35% had one or two non-reservations solution sets, 36% had three to five and 29% had more than five. Historically, the average revenue would have approximately tripled if a customer moved from the first category to the second, and nearly tripled again if a customer moved to the third category. Leveraging our brand, we intend to continue to promote the adoption of our products within and across our existing customers.
- Invest Behind Rapidly Growing Hospitality Solutions Business: Our Hospitality Solutions business has grown rapidly, with 19% revenue CAGR from 2009 to 2013, and we are focused on continuing that growth going forward. We currently have initiatives to grow in our existing footprint and expand our presence in APAC and in Europe, the Middle East and Africa ("EMEA"), which collectively accounted for only 32% of our Hospitality Solutions business revenue in 2013. We plan to accomplish this organically and through select acquisitions to enhance our product offering, grow our customer base and cross sell additional products to our existing customers. For example, our recently announced acquisition of Genares will build on the foundation of their products and services while introducing Genares customers to a broader suite of products and services to help accelerate their growth.

Continue to Focus on Operational Efficiency Supported by Leading Technology

We have a track record of improving operational efficiency and capitalizing on our scalable technology platform and operating leverage in our business model. We have expanded Adjusted EBITDA margins in our Travel Network business by over 550 bps since 2009 while growing the business and introducing new products. We intend to continue to increase our operational efficiency by following a shared capabilities, technology and insights approach across our businesses. Through a comprehensive labor strategy, we are driving operating efficiencies and cost savings through a proactive approach that focuses on adding and retaining talent and achieving the optimal personnel mix across our global development centers. We expect the outcome of this program to better scale development costs over time.

Summary of Risks

Significant risks that could materially and adversely affect our business, financial condition and results of operations include:

- factors affecting transaction volumes in the global travel industry, particularly air travel transaction volumes, including global and regional
 economic and political conditions, financial instability or fundamental corporate changes to travel suppliers, natural or man-made disasters,
 safety concerns or changes to regulations governing the travel industry;
- our ability to renew existing contracts or to enter into new contracts with travel supplier and buyer customers, third-party distributor partners and joint ventures on economically favorable terms or at all;
- our Travel Network business' exposure to pricing pressures from travel suppliers and its dependence on relationships with several large travel buyers;
- the fact that travel supplier customers may experience financial instability, consolidate with one another, pursue cost reductions, change their distribution model or experience other changes adverse to us;
- travel suppliers' use of alternative distribution models, such as direct distribution channels, technological incompatibilities between suppliers' travel content and our GDS, and the diversion of consumer traffic to other channels;
- our reliance on third-party distributors and joint ventures to extend GDS services to certain regions, which exposes us to risks associated with lack of direct management control and potential conflicts of interest;

- competition in the travel distribution market from other GDS providers, direct distribution by travel suppliers and new entrants or technologies that could challenge the existing GDS business model; maintaining and growing our Airline and Hospitality Solutions business could be negatively impacted by competition from other third-party solutions providers and from new participants entering the solutions market;
- availability and performance of information technology services provided by third parties, such as HP, which manages a significant portion of our systems;
- systems and infrastructure failures or other unscheduled shutdowns or disruptions, including those due to natural disasters or cybersecurity attacks:
- the fact that we qualify and, upon completion of this offering, will continue to qualify as a "controlled company" within the meaning of NASDAQ rules and, therefore we also qualify and, upon completion of this offering, will continue to qualify to be exempt from certain corporate governance requirements, which means that our stockholders may not have the same protections afforded to stockholders of companies that are subject to such requirements;
- the fact that our Principal Stockholders (as defined below) retain and, following completion of this offering, will retain significant influence over us and key decisions about our business, with approximately 80.3% of our voting power held by our affiliates as of January 15, 2015 and with approximately 72.9% of our voting power held by our affiliates after completion of this offering (assuming no exercise of the underwriters' option to purchase additional shares from the Principal Stockholders), which may prevent new investors from influencing significant corporate decisions and result in conflicts of interest; and
- · our significant amount of long-term indebtedness and the related restrictive covenants in the agreements governing our indebtedness.

See "Risk Factors" beginning on page 27 for additional risks that could impact our business.

Corporate and Other Information

Sabre Holdings Corporation is a Delaware corporation formed in 1996. It was operated as a division of AMR Corporation, its parent company, until it was spun off completely in 2000. Sabre Corporation is a Delaware corporation formed in December 2006 and is the parent company of Sabre Holdings Corporation and Sabre GLBL. Prior to our acquisition in 2007 by the Principal Stockholders (as defined below), we were previously a publicly-held travel technology company. Our initial public offering occurred on April 17, 2014 and our shares are listed on NASDAQ. We are headquartered in Southlake, Texas, and employ approximately 8,000 people in approximately 60 countries around the world. We serve our customers through cutting-edge technology developed in six facilities located across four continents.

Our principal executive offices are located at 3150 Sabre Drive, Southlake, TX 76092, and our telephone number is (682) 605-1000. Our corporate website address is www.sabre.com. The information contained on our website or that can be accessed through our website will not be deemed to be incorporated into this prospectus or the registration statement of which this prospectus forms a part, and investors should not rely on any such information in deciding whether to purchase our common stock.

Principal Stockholders

Our Relationship with the TPG Funds and Silver Lake Funds

In 2007, we were acquired by the TPG Funds and the Silver Lake Funds. On March 30, 2007, we entered into a Stockholders' Agreement by and among the TPG Funds, the Silver Lake Funds, Sovereign Co-Invest, LLC

("Sovereign Co-Invest," an entity co-managed by TPG and Silver Lake, and together with the TPG Funds and the Silver Lake Funds, the "Principal Stockholders"), and Sabre Corporation (formerly known as Sovereign Holdings, Inc.), which was amended and restated in connection with our initial public offering (as amended and restated, the "Stockholders' Agreement"). See "Certain Relationships and Related Party Transactions—Stockholders' Agreement."

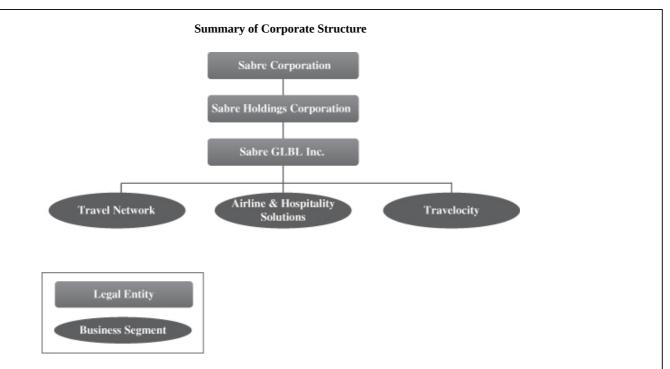
As of January 15, 2015, the Principal Stockholders owned approximately 79.4% of our common stock. As of January 15, 2015, the TPG Funds, the Silver Lake Funds and Sovereign Co-Invest owned approximately 37.2%, 22.9% and 19.2%, respectively, of our common stock. Following the completion of this offering, the Principal Stockholders will own approximately 71.9% of our common stock or approximately 70.8% if the underwriters' option to purchase additional shares from the Principal Stockholders is fully exercised. The TPG Funds, the Silver Lake Funds and Sovereign Co-Invest will own approximately 33.7%, 20.8% and 17.4%, respectively, of our common stock or approximately 33.2%, 20.4% or 17.2%, if the underwriters' option to purchase additional shares from the Principal Stockholders is fully exercised. As a result, we are and, upon completion of this offering, will continue to be a "controlled company" within the meaning of the corporate governance requirements of the NASDAQ. See "Risk Factors—Risks Related to the Offering and our Common Stock—We are and, upon completion of this offering, will continue to be a "controlled company" within the meaning of the NASDAQ rules and, as a result, we qualify for exemptions from certain corporate governance requirements. You may not have the same protections afforded to stockholders of companies that are subject to such requirements."

TPG

TPG is a leading global private investment firm founded in 1992 with over \$65 billion of assets under management as of September 30, 2014 and offices in San Francisco, Fort Worth, Austin, Beijing, Dallas, Hong Kong, Houston, London, Luxembourg, Melbourne, Moscow, Mumbai, New York, São Paulo, Shanghai, Singapore, Tokyo and Toronto. TPG has extensive experience with global public and private investments executed through leveraged buyouts, recapitalizations, spinouts, growth investments, joint ventures and restructurings. The firm's investments span a variety of industries, including financial services, travel and entertainment, technology, energy, industrials, retail, consumer, real estate, media and communications, and healthcare.

Silver Lake

Silver Lake is a global investment firm focused on the technology, technology-enabled and related growth industries with offices in Silicon Valley, New York, London, Hong Kong, Shanghai and Tokyo. Silver Lake was founded in 1999 and has over \$20 billion in combined assets under management and committed capital across its large-cap private equity, middle-market private equity, growth equity and credit investment strategies.



Going forward, the Travelocity business segment will not be a part of our corporate structure as a result of the divestiture of the businesses in the segment. See "Recent Developments."

THE OFFERING

Common stock offered by the Selling Stockholders

20,000,000 shares of common stock.

Common stock to be outstanding after this offering

267,865,537.

Selling Stockholders

See "Principal and Selling Stockholders."

Underwriters' option to purchase additional shares

The Principal Stockholders may sell up to additional 3,000,000 shares of common stock if the underwriters exercise their option to purchase additional shares.

Use of proceeds

The Selling Stockholders will receive all of the net proceeds from the sale of shares of our common stock offered by them pursuant to this prospectus. We will not receive any proceeds from the sale of these shares of common stock, including from any exercise by the underwriters of their option to purchase additional shares. We will bear the costs, other than underwriting discounts and commissions and transfer taxes, associated with this offering in accordance with the Management Stockholders' Agreement and the Registration Rights Agreement (as defined below), as applicable. See "Principal and Selling Stockholders" and "Underwriting (Conflicts of Interest)."

Dividend policy

Our board of directors has declared cash dividends of \$0.09 per share of our common stock, which were paid on September 16, 2014 to shareholders of record as of September 1, 2014, and on December 30, 2014 to shareholders of record as of December 15, 2014. We intend to continue to pay quarterly cash dividends on our common stock. We intend to fund any future dividends from distributions made by our operating subsidiaries from their available cash generated from operations.

The ability of our subsidiaries to pay cash dividends, which could then be further distributed to holders of our common stock, is currently restricted in certain circumstances by the covenants in our Credit Facility (as defined in "Description of Certain Indebtedness") and the indenture governing the 2019 Notes and may be further restricted by the terms of future debt or preferred

securities.

Risk factors

Investing in our common stock involves a high degree of risk. See "Risk Factors" beginning on page 27 for a discussion of factors you should carefully consider before deciding to invest

in our common stock.

NASDAQ symbol

"SABR"

Conflicts of Interest

Affiliates of TPG Capital BD, LLC, an underwriter of this offering, will own in excess of 10% of our issued and outstanding common stock following this offering. In addition, the TPG Funds are affiliates of TPG Capital BD, LLC and, as selling stockholders, will receive more than 5% of the net proceeds of this offering. As a result of the foregoing relationships, TPG Capital BD, LLC is deemed to have a "conflict of interest" within the meaning of FINRA Rule 5121. Accordingly, this offering will be made in compliance with the applicable provisions of FINRA Rule 5121. Pursuant to that rule, the appointment of a qualified independent underwriter is not necessary in connection with this offering. In accordance with FINRA Rule 5121(c), no sales of the shares will be made to any discretionary account over which TPG Capital BD, LLC exercises discretion without the prior specific written approval of the account holder. See "Use of Proceeds" and "Underwriting (Conflicts of Interest)."

The number of shares of common stock to be outstanding after this offering assumes no issuance of shares of common stock reserved for issuance under our equity incentive plans. As of January 15, 2015, an aggregate of 11,847,105 shares of common stock were reserved for future issuance under the Sabre Corporation 2014 Omnibus Incentive Compensation Plan (the "2014 Omnibus Plan") which includes 2,844,254 shares of common stock that were available for future issuance under our prior equity plans. Additionally, the number of shares of common stock to be outstanding after this offering assumes:

- no exercise of performance-based stock options outstanding under our Sovereign MEIP plan. As of January 15, 2015 there were 724,337 performance-based stock options outstanding under this plan with a weighted average exercise price of \$5.00;
- no exercise of time based stock options outstanding under our Sovereign MEIP plan. As of January 15, 2015 there were 11,995,012 time based stock options outstanding under this plan with a weighted average exercise price of \$4.81;
- no exercise of time based stock options outstanding under our Sovereign 2012 MEIP plan. As of January 15, 2015 there were 4,059,659 time based stock options outstanding under this plan with a weighted average exercise price of \$11.34;
- no exercise of time-based stock options outstanding under our 2014 Omnibus plan. As of January 15, 2015 there were 2,089,949 time-based stock options outstanding under this plan with a weighted average exercise price of \$16.86;
- no vesting and settlement of the 923,900 performance-based restricted stock units unvested and outstanding as of January 15, 2015 under our Sovereign 2012 MEIP plan;
- no vesting and settlement of the 110,000 restricted stock unit award, unvested and outstanding as of January 15, 2015 under our Sovereign 2012 MEIP plan;
- no vesting and settlement of the 770,569 performance-based restricted stock units unvested and outstanding as of January 15, 2015 under our 2014 Omnibus plan; and
- no vesting and settlement of the 1,622,226 restricted stock unit awards, unvested and outstanding as of January 15, 2015 under our 2014 Omnibus plan.

In addition, except as otherwise noted, all information in this prospectus assumes the underwriters do not exercise their option to purchase additional shares from the Principal Stockholders.

SUMMARY HISTORICAL AND PRO FORMA CONSOLIDATED FINANCIAL AND OTHER DATA

The following tables present summary consolidated historical and pro forma financial data for our business. You should read these tables along with "Risk Factors," "Use of Proceeds," "Capitalization," "Management's Discussion and Analysis of Financial Condition and Results of Operations," "Business," "Unaudited Pro Forma Financial Information," and our consolidated financial statements and the notes thereto included elsewhere in this prospectus.

The historical consolidated statements of operations data, historical consolidated statements of cash flows data and historical consolidated balance sheet data as of and for the nine months ended September 30, 2014 and 2013 are derived from our unaudited consolidated financial statements and the notes thereto included elsewhere in this prospectus. The unaudited consolidated financial statements have been prepared on the same basis as our audited consolidated financial statements and, in the opinion of our management, reflect all adjustments, consisting of normal recurring adjustments, necessary for a fair presentation of this data. The historical consolidated statements of operations data and historical consolidated statements of cash flow data for the years ended December 31, 2013, 2012 and 2011 and the historical consolidated balance sheet data as of December 31, 2013 and 2012 are derived from our audited consolidated financial statements and the notes thereto included elsewhere in this prospectus. The historical consolidated balance sheet data as of December 31, 2011 are derived from our unaudited consolidated financial statements and the notes thereto not included in this prospectus. The summary historical financial data include the results of our Travelocity business, which, as of September 30, 2014, was included in continuing operations. The summary consolidated financial data presented below are not necessarily indicative of the results to be expected for any future period, and results for any interim period presented below are not necessarily indicative of the results to be expected for the full year.

The summary pro forma consolidated statement of operations data for the nine months ended September 30, 2014 and the years ended December 31, 2013, 2012 and 2011 are derived from our unaudited pro forma financial statements included elsewhere in this prospectus and gives effect to our divestiture of the Travelocity business as if it occurred on January 1, 2011. The summary pro forma consolidated balance sheet data as of September 30, 2014 are derived from our unaudited pro forma financial information included elsewhere in this prospectus and gives effect to our divestiture of the Travelocity business as if it occurred on September 30, 2014. The unaudited pro forma financial information is for informational purposes only and is not necessarily indicative of what our financial performance would have been had the transactions been completed on the dates assumed nor is such unaudited pro forma financial information necessarily indicative of the results to be expected in any future period.

	Pr	o Forma	Histo	rical
		Ionths Ended	Nine Mont	
	Sep	tember 30,	Septeml	
		2014	2014	2013
		(Amou	ınts in thousands)	
Consolidated Statements of Operations Data(1):				
Revenue	\$	1,985,275	\$2,229,286	2,303,399
Cost of revenue		1,315,669	1,399,919	1,423,242
Selling, general and administrative		352,574	575,413	620,226
Impairment		_	_	138,435
Restructuring (adjustments) charges		(604)	2,325	15,889
Operating income		317,636	251,629	105,607
Income (loss) from continuing operations		69,643	33,008	(104,224)
Loss from discontinued operations, net of tax		(44,652)	(8,017)	(20,895)
Net income (loss) attributable to Sabre Corporation		22,823	22,823	(127,254)
Net income (loss) attributable to common shareholders		11,442	11,442	(154,473)
Basic and diluted earnings (loss) per share attributable to common shareholders	\$	0.05	\$ 0.05	\$ (0.87)
Basic weighted average common shares outstanding		229,405	229,405	178,051
Diluted weighted average common shares outstanding		237,994	237,994	178,051
Other Financial Data:				
Adjusted EBITDA	\$	641,354	\$ 617,350	\$ 583,963
Adjusted Net Income from continuing operations	\$	172,556	\$ 158,829	\$ 147,697
Adjusted Net Income from continuing operations per share	\$	0.73	\$ 0.67	\$ 0.80

			_		Pro Forma			Historical	
				Year l	Ended Decemb	er 31,	Year	Ended Decemb	er 31,
			_	2013	2012	2011	2013	2012	2011
						(Amounts in	ı thousands)		
Consolidated Statements of Operations Data(1):									
Revenue				2,523,546	\$ 2,382,148	\$ 2,252,446	\$3,049,525	\$ 2,974,364	\$ 2,855,96
Cost of revenue			1	,705,163	1,575,186	1,529,026	1,904,850	1,819,235	1,736,04
Selling, general and administrative				429,290	793,294	392,308	792,929	1,188,248	806,43
Impairment				_	20,254	_	138,435	573,180	185,24
Restructuring charges				8,163	_	_	36,551	_	_
Operating income (loss)				380,930	(6,586)	331,112	176,760	(606,299)	128,24
Income (loss) from continuing operations				52,066	(215,427)	113,478	(90,455)	(621,726)	(79,29
Loss from discontinued operations, net of tax				(149,696)	(394,410)	(193,873)	(7,176)	(48,947)	(23,46
Net loss attributable to Sabre Corporation				(100,494)	(611,356)	(66,074)	(100,494)	(611,356)	(66,07
Net loss attributable to common shareholders				(137,198)	(645,939)	(98,653)	(137,198)	(645,939)	(98,65
Basic and diluted loss per share attributable to common shareholde	ers		\$	(0.77)			\$ (0.77)		
Basic weighted average common shares outstanding				178,125	177,206	176,703	178,125	177,206	176,70
Diluted weighted average common shares outstanding				184,978	177,206	181,889	178,125	177,206	176,70
Other Financial Data:									
Adjusted EBITDA			\$	778,754	\$ 731,412	\$ 649,285	\$ 791,323	\$ 786,629	\$ 720,16
Adjusted Net Income from continuing operations				182,186	147,734	217,482	217,151	150,886	236,16
Adjusted Net Income from continuing operations per share			\$	0.98	\$ 0.81	\$ 1.20	\$ 1.17	\$ 0.83	\$ 1.3
		eptember 30, 2014	As	of Septem 2014	ber 30 <u>,</u>	2013		cember 31, 2012	2011
		2014		2014	(Amounts in			012	2011
Consolidated Balance Sheet Data:					(/ Infounts in	uiousuiius)			
Cash and cash equivalents	\$	437,747			C 7 7 4 7			20.005	A 50.00
			S		15/./4/	\$ 308,236	\$ 1	26.695	\$ 58.35
		4,778,396	\$		157,747 572,394	\$ 308,236 4,755,708		26,695 711,245	
Total assets		4,778,396 3.065,440	\$	4,0	572,394	4,755,708	4,7	711,245	5,252,78
Total assets Long-term debt		3,065,440	\$	4,0 3,0	572,394 065,440	4,755,708 3,643,548	4,7 3,4	711,245 120,927	5,252,78 3,307,90
Total assets Long-term debt Working capital deficit		3,065,440 99,252 —	\$	4,0 3,0	572,394	4,755,708	4,7 3,4) (4	711,245	5,252,78
Total assets Long-term debt Working capital deficit Redeemable preferred stock		3,065,440	\$	4,0 3,0	572,394 065,440	4,755,708 3,643,548 (273,591)	4,7 3,4) (4	711,245 120,927 128,569)	5,252,78 3,307,90 (411,48
Total assets Long-term debt Working capital deficit Redeemable preferred stock Noncontrolling interest Total stockholders' equity (deficit)		3,065,440 99,252 —	\$	4,0 3,0	572,394 065,440 246,557)	4,755,708 3,643,548 (273,591) 634,843	4,7 3,4) (4	711,245 120,927 128,569) 598,139	5,252,78 3,307,90 (411,48 563,55
Total assets Long-term debt Working capital deficit Redeemable preferred stock Noncontrolling interest		3,065,440 99,252 — 57	\$	4,0 3,0	572,394 065,440 246,557) — 57	4,755,708 3,643,548 (273,591) 634,843 508	4,7 3,4 (4 5	711,245 120,927 128,569) 198,139 88 1376,875)	5,252,78 3,307,90 (411,48 563,55 (18,69
Total assets Long-term debt Working capital deficit Redeemable preferred stock Noncontrolling interest		3,065,440 99,252 — 57	\$	4,0 3,0	572,394 065,440 246,557) — 57 69,048	4,755,708 3,643,548 (273,591) 634,843 508 (952,536)	4,7 3,4 (4 5) (8 Historica	711,245 120,927 128,569) 198,139 88 1376,875)	5,252,78 3,307,90 (411,48 563,55 (18,69
Total assets Long-term debt Working capital deficit Redeemable preferred stock Noncontrolling interest		3,065,440 99,252 — 57	\$	4,0 3,0	572,394 165,440 246,557) 57 69,048	4,755,708 3,643,548 (273,591] 634,843 508 (952,536]	4,7 3,4 (4 5) (8 Historica	711,245 120,927 128,569) 598,139 88 876,875)	5,252,78 3,307,90 (411,48 563,55 (18,69 (196,91
Total assets Long-term debt Working capital deficit Redeemable preferred stock Noncontrolling interest		3,065,440 99,252 — 57	\$	4,0 3,0	572,394 1055,440 246,557) 57 69,048 Nine Se	4,755,708 3,643,548 (273,591) 634,843 508 (952,536) Months Endec ptember 30,	4,7 3,4 (4 5) (8 Historica I	711,245 120,927 128,569) 598,139 88 376,875)	5,252,78 3,307,90 (411,48 563,55 (18,69 (196,91
Total assets Long-term debt Working capital deficit Redeemable preferred stock Noncontrolling interest		3,065,440 99,252 — 57	\$	4,0 3,0	572,394 165,440 246,557) 57 69,048	4,755,708 3,643,548 (273,591) 634,843 508 (952,536) Months Endec ptember 30,	4,7 3,4 (4 5) (8 Historica 1 Ye 3 2013	711,245 120,927 128,569) 198,139 88 376,875) al ear Ended Dece	5,252,78 3,307,90 (411,48 563,55 (18,69 (196,91
Total assets Long-term debt Working capital deficit Redeemable preferred stock Noncontrolling interest Total stockholders' equity (deficit)		3,065,440 99,252 — 57	\$	4,0 3,0	572,394 1055,440 246,557) 57 69,048 Nine Se	4,755,708 3,643,548 (273,591) 634,843 508 (952,536) Months Endec ptember 30,	4,7 3,4 (4 5) (8 Historica I	711,245 120,927 128,569) 198,139 88 376,875) al ear Ended Dece	5,252,78 3,307,90 (411,48 563,55 (18,69 (196,91
Total assets Long-term debt Working capital deficit Redeemable preferred stock Noncontrolling interest Total stockholders' equity (deficit) Key Metrics:		3,065,440 99,252 — 57	\$	4,0 3,0	572,394 1055,440 246,557) 57 69,048 Nine Se	4,755,708 3,643,548 (273,591) 634,843 508 (952,536) Months Endec ptember 30,	4,7 3,4 (4 5) (8 Historica 1 Ye 3 2013	711,245 120,927 128,569) 198,139 88 376,875) al ear Ended Dece	5,252,78 3,307,90 (411,48 563,55 (18,69 (196,91
Total assets Long-term debt Working capital deficit Redeemable preferred stock Noncontrolling interest Total stockholders' equity (deficit) Key Metrics: Travel Network		3,065,440 99,252 — 57	\$	4,0 3,0	572,394 165,440 246,557) 57 69,048 Nine Se 2014	4,755,708 3,643,548 (273,591) 634,843 508 (952,536) Months Endec ptember 30, 2013	4,7 3,4 (4 5) (8 Historica 1 Ye 3 2013	711,245 120,927 128,569) 198,139 88 876,875) al ear Ended Dece 2012 pusands)	5,252,78 3,307,94 (411,48 563,55 (18,69 (196,91
Total assets Long-term debt Working capital deficit Redeemable preferred stock Noncontrolling interest Total stockholders' equity (deficit) Key Metrics: Travel Network Direct Billable Bookings—Air		3,065,440 99,252 — 57	\$	4,0 3,0	572,394 165,440 246,557) 57 69,048 Nine Se 2014	4,755,708 3,643,548 (273,591) 634,843 508 (952,536) Months Endec ptember 30, 2013 (A	4,7 3,4 (4 5) (8 Historica 1 Ye 3 2013 Amounts in the	711,245 120,927 128,569) 198,139 88 876,875) al ear Ended Dece 2012 busands)	5,252,78 3,307,99 (411,48 563,55 (18,65 (196,91) ember 31, 2011
Total assets Long-term debt Working capital deficit Redeemable preferred stock Noncontrolling interest Total stockholders' equity (deficit) Key Metrics: Travel Network		3,065,440 99,252 — 57	\$	4,0 3,0	572,394 165,440 246,557) 57 69,048 Nine Se 2014	4,755,708 3,643,548 (273,591) 634,843 508 (952,536) Months Endec ptember 30, 2013 (A	4,7 3,4 (4 5) (8 Historica L 2013 Amounts in the	711,245 120,927 128,569) 198,139 88 876,875) 31 Par Ended Dece 2012 Dusands) 75 326,175 33 53,669	5,252,78 3,307,90 (411,48 563,55 (18,69 (196,91) ember 31, 2011

Certain historical amounts previously reported in our December 31, 2012 and 2011 financial statements have been reclassified to conform to the December 31, 2013 presentation of Holidays Auto as a discontinued operation. See Note 2, Summary of Significant Accounting Policies—Reclassifications, to our audited consolidated financial statements included elsewhere in this prospectus. In June 2013, we sold certain assets of our Holiday Autos operations to a third party and in November 2013, we completed the closing of the remainder of the Holiday Autos operations such that it represented a discontinued operation. See Note 4, Discontinued Operations and Dispositions, to our audited consolidated financial statements included elsewhere in this prospectus. The impact on our revenue was a reduction of \$65 million and \$76 million for the years ended December 31, 2012 and 2011, respectively. The impact on our operating income was an increase of \$12 million for the year ended December 31, 2012 and a reduction of less than \$1 million for the year ended December 31, 2011. Pro forma results include the impacts of Holidays Auto as a discontinued operation as well as adjustments described in "Unaudited Pro Forma Financial Information."

Non-GAAP Measures

The following tables set forth the reconciliation of net income (loss) attributable to common shareholders, the most directly comparable GAAP measure, to Adjusted Net Income and Adjusted EBITDA.

For Adjusted EBITDA by segment, see "Selected Historical Consolidated Financial Data—Non-GAAP Measures."

	Nine N	ro Forma Months Ended tember 30,	Histo Nine Mon Septem	ths Ended ber 30,
		2014	2014	2013
Reconciliation of net income (loss) to Adjusted Net Income and to Adjusted EBITDA:		(Amo	unts in thousands)	
Net income (loss) attributable to common shareholders	\$	11,442	\$ 11,442	\$(154,473)
Preferred stock dividends	Ψ	11,381	11,381	27,219
Loss from discontinued operations, net of tax		44,652	8,017	20,895
Net income attributable to noncontrolling interests(1)		2,168	2,168	2,135
Income (loss) from continuing operations	_	69,643	33,008	(104,224)
Adjustments:		00,010	22,222	(== :,== :)
Impairment(2)		_	_	138,435
Acquisition related amortization expense(3a)		76,741	83,344	107,955
Loss on extinguishment of debt		33,538	33,538	12,181
Other, net(5)		840	(760)	1,099
Restructuring and other costs(6)		8,834	24,056	26,296
Litigation and taxes, including penalties(7)		11,370	12,497	31,543
Stock-based compensation		13,848	22,434	5,446
Management fees(8)		23,701	23,701	7,347
Amortization of Expedia SMA incentive payments		_	7,625	
Tax impact of net income adjustments		(65,959)	(80,614)	(78,131)
Adjusted Net Income from continuing operations	\$	172,556	\$158,829	\$ 147,697
Adjusted Net Income from continuing operations per share	\$	0.73	\$ 0.67	\$ 0.80
Weighted-average shares outstanding adjusted for assumed inclusion of common stock				
equivalents		237,994	237,944	184,893
Adjusted Net Income from continuing operations Adjustments:	\$	172,556	\$158,829	\$ 147,697
Depreciation and amortization of property and equipment(3b)		119,609	122,409	97,687
Amortization of capitalized implementation costs(3c)		27,070	27,111	27,038
Amortization of upfront incentive consideration ⁽⁴⁾		33,177	33,177	28,736
Interest expense, net		167,332	167,332	209,653
Remaining provision (benefit) for income taxes		121,610	108,492	73,152
Adjusted EBITDA	\$	641,354	\$617,350	\$ 583,963

		Pro Forma			Historical	
	Year	Ended December	31,	Year	Ended December	31,
	2013	2012	2011	2013	2012	2011
Reconciliation of net loss to Adjusted Net Income and to						
Adjusted EBITDA:						
Net loss attributable to common shareholders	\$(137,198)	\$(645,939)	\$ (98,653)	\$(137,198)	\$ (645,939)	\$ (98,653)
Preferred stock dividends	36,704	34,583	32,579	36,704	34,583	32,579
Loss from discontinued operations, net of tax	149,696	394,410	193,873	7,176	48,947	23,461
Net income (loss) attributable to noncontrolling interests(1)	2,863	1,519	(14,322)	2,863	(59,317)	(36,681)
Income (loss) from continuing operations	52,065	(215,427)	113,477	(90,455)	(621,726)	(79,294)
Adjustments:						
Impairment(2)	_	44,054	_	138,435	596,980	185,240
Acquisition related amortization expense(3a)	132,685	129,869	129,235	143,765	162,517	162,312
Gain on sale of business and assets	_	(25,850)	_	_	(25,850)	_
Loss on extinguishment of debt	12,181	_	_	12,181	_	_
Other, net ⁽⁵⁾	305	6,635	(65)	6,724	1,385	(1,156)
Restructuring and other costs(6)	27,921	5,408	4,578	59,052	6,776	12,986
Litigation and taxes, including penalties(7)	18,514	396,412	21,601	39,431	418,622	21,601
Stock-based compensation	3,387	4,365	4,088	9,086	9,834	7,334
Management fees(8)	8,761	7,769	7,191	8,761	7,769	7,191
Tax impact of net income adjustments	(73,633)	(205,501)	(62,623)	(109,829)	(405,421)	(80,048)
Adjusted Net Income from continuing operations	\$ 182,186	\$ 147,734	\$217,482	\$ 217,151	\$ 150,886	\$ 236,166
Adjusted Net Income from continuing operations per share	\$ 0.98	\$ 0.81	\$ 1.20	\$ 1.17	\$ 0.83	\$ 1.30
Weighted-average shares outstanding adjusted for assumed						
inclusion of common stock equivalents	184,978	182,830	181,889	184,978	182,830	181,889
Adjusted Net Income from continuing operations	\$ 182,186	\$ 147,734	\$217,482	\$ 217,151	\$ 150,886	\$ 236,166
Adjustments:						
Depreciation and amortization of property and						
equipment(3b)	123,414	96,668	78,867	131,483	135,561	122,640
Amortization of capitalized implementation costs(3c)	34,144	19,439	11,365	35,551	20,855	11,365
Amortization of upfront incentive consideration ⁽⁴⁾	36,649	36,527	37,748	36,649	36,527	37,748
Interest expense, net	274,689	232,450	174,390	274,689	232,450	174,390
Remaining provision (benefit) for income taxes	127,672	198,594	129,433	95,800	210,350	137,854
Adjusted EBITDA	\$ 778,754	\$ 731,412	\$649,285	\$ 791,323	\$ 786,629	\$ 720,163

The following table sets forth the reconciliation of GAAP basic weighted-average common shares outstanding to the adjusted weighted-average shares outstanding for the assumed inclusion of common stock equivalents (in thousands):

	Nine Months Ended September 30,		Year Ended Decembe		er 31,	
	2014	2013	2013	2012	2011	
		(Am	ounts in thousa	ınds)		
GAAP basic weighted-average common shares outstanding	229,405	178,051	178,125	177,206	176,703	
Dilutive effect of stock options and restricted stock awards	8,589	6,842	6,853	5,624	5,186	
Weighted-average common shares outstanding adjusted for assumed inclusion of common						
stock equivalents	237,994	184,893	184,978	182,830	181,889	

- (1) Net income (loss) attributable to non-controlling interests represents an adjustment to include earnings allocated to non-controlling interest held in (i) Sabre Travel Network Middle East of 40% for all periods presented, (ii) Sabre Australia Technologies I Pty Ltd ("Sabre Pacific") of 49% through February 24, 2012, the date we sold this business, (iii) Travelocity.com LLC of approximately 9.5% through December 31, 2012, the date we merged this minority interest back into our capital structure and (iv) Sabre Seyahat Dagitim Sistemleri A.S. of 40% beginning in April 2014. See Note 2, Summary of Significant Accounting Policies, to our audited consolidated financial statements included elsewhere in this prospectus.
- (2) Represents impairment charges to assets (see Note 7, Goodwill and Intangible Assets, to our audited consolidated financial statements included elsewhere in this prospectus) as well as \$24 million in 2012, representing our share of impairment charges recorded by one of our equity method investments, Abacus.
- (3) Depreciation and amortization expenses (see Note 2, Summary of Significant Accounting Policies, to our audited consolidated financial statements included elsewhere in this prospectus for associated asset lives):
 - a. Acquisition related amortization represents amortization of intangible assets from the take-private transaction in 2007 as well as intangibles associated with acquisitions since that date and amortization of the excess basis in our underlying equity in joint ventures.
 - b. Depreciation and amortization of property and equipment includes software developed for internal use.
 - c. Amortization of capitalized implementation costs represents amortization of upfront costs to implement new customer contracts under our SaaS and hosted revenue model.
- (4) Our Travel Network business at times provides upfront incentive consideration to travel agency subscribers at the inception or modification of a service contract, which are capitalized and amortized to cost of revenue over an average expected life of the service contract, generally over three to five years. Such consideration is made with the objective of increasing the number of clients or to ensure or improve customer loyalty. Such service contract terms are established such that the supplier and other fees generated over the life of the contract will exceed the cost of the incentive consideration provided upfront. Such service contracts with travel agency subscribers require that the customer commit to achieving certain economic objectives and generally have terms requiring repayment of the upfront incentive consideration if those objectives are not met.
- (5) Other, net primarily represents foreign exchange gains and losses related to the remeasurement of foreign currency denominated balances included in our consolidated balance sheets into the relevant functional currency.
- (6) Restructuring and other costs represents charges associated with business restructuring and associated changes implemented which resulted in severance benefits related to employee terminations, integration and facility opening or closing costs and other business reorganization costs.

- (7) Litigation settlement and tax payments for certain items represent charges or settlements associated with airline antitrust litigation as well as payments or reserves taken in relation to certain retroactive hotel occupancy and excise tax disputes (see Note 13, Contingencies, to our unaudited consolidated financial statements and Note 20, Commitments and Contingencies, to our audited consolidated financial statements included elsewhere in this prospectus).
- (8) We paid an annual management fee to TPG and Silver Lake in an amount between (i) \$5 million and (ii) \$7 million, the actual amount of which was calculated based upon 1% of Adjusted EBITDA, as defined in the management services agreement (the "MSA"), earned by the company in such fiscal year up to a maximum of \$7 million. In addition, the MSA provided for the reimbursement of certain costs incurred by TPG and Silver Lake, which are included in this line item. In connection with our initial public offering, we paid to TPG and Silver Lake, in the aggregate, a \$21 million fee pursuant to the MSA. The MSA was terminated at the completion of our initial public offering.

RISK FACTORS

Investing in our common stock involves a high degree of risk. We have disclosed all known, material risks associated with an investment in our common stock in the risk factors described below. If any of the risks described below actually occur, our business, financial condition and results of operations could be materially and adversely affected. In such case, the trading price of our common stock could decline and you may lose all or part of your investment. You should carefully consider all the information in this prospectus, including the risks and uncertainties described below, before making an investment decision.

Risks Related to Our Business and Industry

Our revenue is highly dependent on transaction volumes in the global travel industry, particularly air travel transaction volumes.

Although for the year ended December 31, 2013, 94% and 84% of our Travel Network and Airline and Hospitality Solutions revenue, respectively, was Recurring Revenue in that it is largely tied to travel suppliers' transaction volumes rather than to their unit pricing for an airplane ticket, hotel room or other travel product (see "Method of Calculation"), this revenue is generally not contractually committed to recur annually under our agreements with our travel suppliers. As a result, our revenue is highly dependent on the global travel industry, particularly air travel from which we derive a substantial amount of our revenue, and directly correlates with global travel, tourism and transportation transaction volumes. For example, the terrorist attacks of September 11, 2001, the most recent global economic downturn and the U.S. government sequestration that began in 2013 significantly affected and may continue to affect travel volumes worldwide and had a significant impact on our business during the relevant reporting periods. Our revenue is therefore highly susceptible to declines in or disruptions to leisure and business travel that may be caused by factors entirely out of our control, and therefore may not recur if these declines or disruptions occur.

Various factors may cause temporary or sustained disruption to leisure and business travel. The impact such disruptions would have on our business depends on the magnitude and duration of such disruption. These factors include, among others:

- financial instability of travel suppliers and the impact of any fundamental corporate changes to such travel suppliers, such as airline bankruptcies or consolidations, on the cost and availability of travel content;
- factors that affect demand for travel such as outbreaks of contagious diseases, including Ebola, increases in fuel prices, changing attitudes towards the environmental costs of travel and safety concerns;
- inclement weather, natural or man-made disasters or political events like acts or threats of terrorism, hostilities and war;
- factors that affect supply of travel such as changes to regulations governing airlines and the travel industry, like government sanctions that do or would prohibit doing business with certain state-owned travel suppliers, work stoppages or labor unrest at any of the major airlines, hotels or airports; and
- · general economic conditions.

Our Travel Network business and our Airline and Hospitality Solutions business depend on maintaining and renewing contracts with their customers and other counterparties.

In our Travel Network business, we enter into participating carrier distribution and services agreements with airlines. Our contracts with major carriers typically last for three to five year terms and are generally subject to automatic renewal at the end of the term, unless terminated by either party with the required advance notice. Our contracts with smaller airlines generally last for one year and are also subject to automatic renewal at the end of the term, unless terminated by either party with the required advance notice. Airlines are not contractually obligated to distribute exclusively through our GDS during the contract term and may terminate their agreements

with us upon providing the required advance notice after the expiration of the initial term. We renewed 24 out of 24 planned renewals in 2013 (representing approximately 25% of our Travel Network revenue for the twelve months ended December 31, 2013). We renewed 28 out of 28 planned renewals in 2014 (representing approximately 22% of our Travel Network revenue for the twelve months ended December 31, 2014). We have 38 planned renewals in 2015 (representing approximately 20% of our Travel Network revenue for the twelve months ended December 31, 2014). Although we renewed 28 out of 28 planned renewals in 2014 (representing approximately 22% of Travel Network revenue for the year ended December 31, 2014), we cannot guarantee that we will be able to renew our airline contracts in the future on favorable economic terms or at all.

We also enter into contracts with travel buyers. Although most of our travel buyer contracts have terms of one to three years, we typically have non-exclusive, five to ten year contracts with our major travel agency customers. We also typically have three to five year contracts with corporate travel departments, which generally renew automatically unless terminated with the required advance notice. A meaningful portion of our travel buyer agreements, typically representing approximately 15% to 20% of our bookings, are up for renewal in any given year. We cannot guarantee that we will be able to renew our travel buyer agreements in the future on favorable economic terms or at all.

Similarly, our Airline and Hospitality Solutions business is based on contracts with travel suppliers for a typical duration of three to seven years for airlines and one to five years for hotels. As of December 31, 2013, we had contracts with approximately 225 airlines for the provision of one or more of our airline solutions. Airline reservations contracts representing less than 5% of Airline Solutions' expected 2014 revenue are scheduled for renewal in 2015 and airline reservation contracts representing approximately 2% of Airline Solutions expected 2014 revenue are scheduled for renewal in 2016. Airline reservations contracts representing approximately 9% of Airline Solutions' expected 2014 revenue are scheduled for renewal in 2017. Hospitality Solutions contract renewals are relatively evenly spaced, with approximately one-third of contracts representing approximately one-third of Hospitality Solutions' 2013 revenue coming up for renewal in any given year. We cannot guarantee that we will be able to renew our solutions contracts in the future on favorable economic terms or at all.

Additionally, we use several third-party distributor partners and joint ventures to extend our GDS services in APAC and EMEA. The termination of our contractual arrangements with any such third-party distributor partners and joint ventures could adversely impact our Travel Network business in the relevant markets. See "Business—Our Businesses—Travel Network—Geographic Scope" and "—We rely on third-party distributor partners and joint ventures to extend our GDS services to certain regions, which exposes us to risks associated with lack of direct management control and potential conflicts of interest" for more information on our relationships with our third-party distributor partners and joint ventures.

Our failure to renew some or all of these agreements on economically favorable terms or at all, or the early termination of these existing contracts, would adversely affect the value of our Travel Network business as a marketplace due to our limited content and distribution reach, which could cause some of our subscribers to move to a competing GDS or use other travel technology providers for the solutions we provide and would materially harm our business, reputation and brand. Our business therefore relies on our ability to renew our agreements with our travel buyers, travel suppliers, third-party distributor partners and joint ventures or developing relationships with new travel buyers and travel suppliers to offset any customer losses.

We are subject to a certain degree of revenue concentration among a portion of our customer base. The five largest travel buyers of Travel Network were responsible for bookings that represented approximately 32% of our Travel Network revenue for the nine months ended September 30, 2014, and 32% and 36% of our Travel Network revenue for the years ended December 31, 2013 and 2012, respectively. Our top five Airline and Hospitality Solutions customers represented 24% of our Airline and Hospitality Solutions revenue for the nine months ended September 30, 2014, and 22% and 20% of our Airline and Hospitality Solutions revenue for the years ended December 31, 2013 and 2012, respectively. Because of this concentration among a small number of customers, if an event were to adversely affect one of these customers, it would have a material impact on our business.

Our Travel Network business is exposed to pricing pressure from travel suppliers.

Travel suppliers continue to look for ways to decrease their costs and to increase their control over distribution. For example, the consolidation in the airline industry and the recent economic downturn, among other factors, have driven some airlines to negotiate for lower fees during contract renegotiations, thereby exerting increased pricing pressure on our Travel Network business, which, in turn, negatively affects our revenues and margins. In addition, travel suppliers' use of alternative distribution channels, such as direct distribution through supplier-operated websites, may also adversely affect our contract renegotiations with these suppliers and negatively impact our transaction fee revenue. For example, as we attempt to renegotiate new agreements with our travel suppliers, they may withhold some or all of their content (fares and associated economic terms) for distribution exclusively through their direct distribution channels (for example, the relevant airline's website) or offer travelers more attractive terms for content available through those direct channels after their contracts expire. As a result of these sources of negotiating pressure, we may have to decrease our prices to retain their business. If we are unable to renew our contracts with these travel suppliers on similar economic terms or at all, or if our ability to provide such content is similarly impeded, this would also adversely affect the value of our Travel Network business as a marketplace due to our more limited content. See "—Travel suppliers' use of alternative distribution models, such as direct distribution models, could adversely affect our Travel Network and Travelocity businesses."

Our Travel Network business depends on relationships with travel buyers.

Our Travel Network business relies on relationships with several large travel buyers, including TMCs and online travel agencies ("OTAs"), to generate a large portion of its revenue through bookings made by these travel companies. Although no individual travel buyer accounts for more than 10% of our Travel Network revenue, the five largest travel buyers of Travel Network were responsible for bookings that represented approximately 32% of our Travel Network revenue for the nine months ended September 30, 2014, and 32% and 36% of our Travel Network revenue for the years ended December 31, 2013 and 2012, respectively. Such revenue concentration in a relatively small number of travel buyers makes us particularly dependent on factors affecting those companies. For example, if demand for their services decreases, or if a key supplier pulls its content from us, travel buyers may stop utilizing our services or move all or some of their business to competitors or competing channels. Furthermore, one of our major TMC customers, American Express, closed an agreement at the end of the second quarter of 2014 with an investor group to create a joint venture relating to its global travel division. In 2013, we derived less than 10% of our Travel Network revenue from bookings made by American Express. Our contracts with American Express remain in effect, and we continue to evaluate what effects, if any, this transaction may have on our future relationship with American Express and this new joint venture.

Although our contracts with larger travel agencies often increase the incentive consideration when the travel agency processes a certain volume or percentage of its bookings through our GDS, travel buyers are not contractually required to book exclusively through our GDS during the contract term. Travel buyers may shift bookings to other distribution intermediaries for many reasons, including to avoid becoming overly dependent on a single source of travel content or to increase their bargaining power with GDS providers. For example, Expedia shifted a significant portion of its business from Travel Network to a competitor GDS in late 2012, resulting in a year-over-year decline in our transaction volumes and revenue in 2013. Additionally, some regulations allow travel buyers to terminate their contracts earlier. For example, according to European GDS regulations, small travel buyers may terminate a contract with a GDS vendor on three months' notice after the first year of the contract.

These risks are exacerbated by increased consolidation among travel agencies and TMCs, which may ultimately reduce the pool of travel agencies that subscribe to GDSs. We must compete with other GDSs and other competitors for their business by offering competitive upfront incentive consideration, which, due to the strong bargaining power of these large travel buyers, tend to increase in each round of contract renewals. See "Management's Discussion and Analysis of Financial Condition and Results of Operations—Factors Affecting

our Results and Comparability—Increasing travel agency incentive consideration" for more information about our incentive consideration. However, any reduction in transaction fees from travel suppliers due to supplier consolidation or other market forces could limit our ability to increase incentive consideration to travel agencies in a cost-effective manner or otherwise affect our margins.

Our travel supplier customers may experience financial instability or consolidation, pursue cost reductions, change their distribution model or undergo other changes.

We generate the majority of our revenue and accounts receivable from airlines, with approximately 66% and 65%, respectively, of our revenue for the years ended December 31, 2013 and 2012, and 58% of our trade accounts receivable attributable to these customers as of both December 31, 2013 and December 31, 2012. We also derive revenue from hotels, car rental brands, rail carriers, cruise lines, tour operators and other suppliers in the travel and tourism industries. Adverse changes in any of these relationships or the inability to enter into new relationships could negatively impact the demand for and competitiveness of our travel products and services. For example, a lack of liquidity in the capital markets or weak economic performance may cause our travel suppliers to increase the time they take to pay or to default on their payment obligations, which could lead to a higher level of bad debt expense and negatively affect our results. We regularly monitor the financial condition of the air transportation industry and have noted the financial difficulties faced by several air carriers. Any large-scale bankruptcy or other insolvency proceeding of an airline or hospitality supplier could subject our agreements with that customer to rejection or early termination. Because we generally do not require security or collateral from our customers as a condition of sale, our revenues may be subject to credit risk more generally.

Furthermore, supplier consolidation, particularly in the airline industry, could harm our business. Our Travel Network business depends on a relatively small number of U.S.-based airlines for a substantial portion of its revenue, and all of our businesses are highly dependent on airline ticket volumes. Consolidation among airlines, including the recent consolidation of Southwest Airlines with AirTran Airways and American Airlines with US Airways, could result in the loss of an existing customer and the related fee revenue, decreased airline ticket volumes due to capacity restrictions implemented concurrently with the consolidation, and increased airline concentration and bargaining power to negotiate lower transaction fees. For example, the consolidation of American Airlines with US Airways could adversely affect our business if future contract negotiations with the merged entity result in adverse changes compared to our existing relationships with these two airlines. These adverse changes may include, but are not limited to, renegotiated distribution or solutions contracts that contain less favorable terms to us or the loss of such contracts entirely. In addition, consolidation among travel suppliers may result in one or more suppliers refusing to provide certain content to Sabre but rather making it exclusively available on the suppliers' proprietary websites, hurting the competitive position of our GDS relative to those websites. See "—Travel suppliers' use of alternative distribution models, such as direct distribution models, could adversely affect our Travel Network and Travelocity businesses."

Our business could be harmed by adverse global and regional economic and political conditions.

Travel expenditures are sensitive to personal and business discretionary spending levels and grow more slowly or decline during economic downturns. We derive the majority of our revenue from the United States and Europe, approximately 58% and 16%, respectively, for the year ended December 31, 2013, and 62% and 16%, respectively, for the year ended December 31, 2012. Our geographic concentration in the United States and Europe makes our business particularly vulnerable to economic and political conditions that adversely affect business and leisure travel originating in or traveling to these countries.

For example, beginning in December 2007, there was a rapid deterioration of the U.S. economy and several countries in Europe began experiencing worsening credit and economic conditions. The U.S. and certain European governments are still operating at large financial deficits, which has contributed to the challenging macroeconomic conditions and the struggling economic recovery. This resulted in a significant decline in travel to the extent that these challenging macroeconomic conditions affect personal and business discretionary

spending on travel. More recently, the shutdown of the U.S. government and the continued U.S. government sequestration affected government and government-related travel throughout the United States. Because a large number of our travel buyer subscribers book travel on behalf of the U.S. government, our Travel Network business has been more negatively impacted than that of our competitors.

Despite signs of gradual recovery, there is still weakness in parts of the global economy, including increased unemployment, reduced financial capacity of both business and leisure travelers, diminished liquidity and credit availability, declines in consumer confidence and discretionary income and general uncertainty about economic stability. We cannot predict the magnitude, length or recurrence of recessionary economic patterns, which have impacted, and may continue to impact, demand for travel and lead to reduced spending on the services we provide.

We derive the remainder of our revenues primarily from APAC, Latin America and MEA, where political instability and regulatory uncertainty is significantly higher than in Europe and the United States. Any unfavorable economic, political or regulatory developments in those regions could negatively affect our business, such as delays in payment or non-payment of contracts, delays in contract implementation or signing, carrier control issues and increased costs from regulatory changes particularly as parts of our growth strategy involve expanding our presence in these emerging markets. For example, the Russian economy has recently been negatively impacted by economic sanctions and the declining price of oil. These adverse economic conditions may negatively impact our business results in that region.

As an additional example, Venezuela has imposed currency controls, including volume restrictions on the conversion of bolivars to U.S. dollars, which impact the ability of certain of our airline customers operating in the country to obtain U.S. dollars to make timely payments to us. Consequently, the collection of accounts receivable due to us can be, and has been, delayed. Due to the nature of this delay, we have recorded specific reserves against all outstanding balances due to us and are deferring the recognition of any future revenues effective January 1, 2014 until cash is collected in accordance with our policies. Accordingly, our accounts receivable are subject to a general collection risk, as there can be no assurance that we will be paid from such customers in a timely manner, if at all. We collected approximately \$14 million of accounts receivable due to us during the nine months ended September 30, 2014, and had \$9 million of accounts receivable outstanding as of September 30, 2014, which will be recognized as revenue when cash is received. We collected an additional \$7 million of accounts receivable due to us from October to December 2014. In January 2014, Venezuela announced a dual-foreign exchange rate system, which has effectively devalued the local currency and subjected airlines to an exchange rate for U.S. dollars available at auctions that has been significantly higher than the official exchange rate. In conjunction with the political and economic uncertainty in Venezuela, demand for travel by local consumers has declined. Certain airlines have scaled back operations in response to the reduced demand as well as the currency controls which has impacted our airline customers in Venezuela. As a result, our revenues derived from our Venezuelan operations in 2014 were reduced as compared to our revenues for 2013. During the year ended December 31, 2013, we derived 1% of our total revenue from our airline customers operating in Venezuela.

Travel suppliers' use of alternative distribution models, such as direct distribution models, could adversely affect our Travel Network and Travelocity businesses.

Some travel suppliers that provide content to Travel Network and Travelocity, including some of Travel Network's largest airline customers, have sought to increase usage of direct distribution channels. For example, these travel suppliers are trying to move more consumer traffic to their proprietary websites, and some travel suppliers have explored direct connect initiatives linking their internal reservations systems directly with travel agencies or TMCs, thereby bypassing the GDSs. This direct distribution trend enables them to apply pricing pressure on intermediaries and negotiate travel distribution arrangements that are less favorable to intermediaries.

With travel suppliers' adoption of certain technology solutions over the last decade, including those offered by our Airline and Hospitality Solutions business, air travel suppliers have increased the proportion of direct bookings relative to indirect bookings. Although we believe the rate at which bookings are shifting from indirect to direct distribution channels in the United States has stabilized at very low levels in 2012 and 2013, we cannot predict whether this low rate of shift will continue. In the future, airlines may increase their use of direct distribution, which may cause a material decrease in their use of our GDS. Travel suppliers may also offer travelers advantages through their websites such as special fares and bonus miles, which could make their offerings more attractive than those available through our GDS platform. For example, in 2010 American Airlines announced its "Boarding and Flexibility" package which, according to American Airlines, provided additional benefits to travelers who book their airline tickets directly through their website.

In addition, with respect to ancillary products, travel suppliers may choose not to comply with the technical standards that would allow ancillary products to be immediately distributed via intermediaries, thus resulting in a delay before these products become available through our GDS relative to availability through direct distribution. For example, airlines have been "unbundling" from base airfares various ancillary products such as food and beverage, checked baggage and pre-reserved seats, and the recent SITA Survey shows that the vast majority of ancillary revenues are earned through direct sales channels, such as the airline website. In addition, if enough travel suppliers choose not to develop ancillary products in a standardized way with respect to technical standards our investment in adapting our various systems to enable the sale of ancillary products may not be successful. Similarly, some airlines have also further limited the type of fare content information that is distributed through OTAs, including Travelocity.

Companies with close relationships with end consumers, like Facebook, as well as new entrants introducing new paradigms into the travel industry, such as metasearch engines, may promote alternative distribution channels to our GDS by diverting consumer traffic away from intermediaries. For example, Google acquired ITA Software, a flight information software company that provides air shopping capabilities, and launched Google Flights and Google Hotel Finder in 2011. If Google Hotel Finder changes its model to bypass GDS and OTA intermediaries by referring consumers to direct hotel distribution channels or if Google Flights, which already refers customers directly to airline websites, becomes a more popular way to shop and book travel, our GDS and OTA businesses may be adversely affected.

Additionally, technological advancements may allow airlines and hotels to facilitate broader connectivity to and integration with large travel buyers, such that certain airline and hotel offerings could be made available directly to such travel buyers without the involvement of intermediaries such as Travel Network and its competitors.

We rely on third-party distributor partners and joint ventures to extend our GDS services to certain regions, which exposes us to risks associated with lack of direct management control and potential conflicts of interest.

Our Travel Network business utilizes third-party distributor partners and joint ventures to extend our GDS services in APAC and EMEA. We work with these partners to establish and maintain commercial and customer service relationships with both travel suppliers and travel buyers. Since we do not exercise management control over their day-to-day operations, the success of their marketing efforts and the quality of the services they provide are beyond our control. If these partners do not meet our standards for distribution, our reputation may suffer materially, and sales in those regions could decline significantly. Any interruption in these third-party services, deterioration in their performance or termination of our contractual arrangements with them could negatively impact our ability to extend our GDS services in the relevant markets.

In addition, our business may be harmed due to potential conflicts of interest with our joint venture partners. Large regional airlines collectively control a majority of the outstanding equity interests in our Abacus joint venture, a Singapore-based distribution provider that serves the APAC region. As travel suppliers, these airlines'

interests differ from our Travel Network business' interests as a distribution intermediary. For example, the airline owners may not agree to provide incentive consideration to travel agencies at the same rate as our GDS competitors. Subject to some exceptions, we are also prohibited from competing with Abacus by directly or indirectly engaging in the GDS business in Asia, Australia, New Zealand and certain Pacific islands.

The travel distribution market is highly competitive, and we are subject to competition from other GDS providers, direct distribution by travel suppliers and new entrants or technologies that may challenge the GDS business model.

The evolution of the global travel and tourism industry, the introduction of new technologies and standards and the expansion of existing technologies in key markets, among other factors, could contribute to an intensification of competition in the business areas and regions in which we operate. Increased competition could require us to increase spending on marketing activities or product development, to decrease our booking or transaction fees and other charges (or defer planned increases in such fees and charges), to increase incentive consideration or take other actions that could harm our business. A GDS has two broad categories of customers: (i) travel suppliers, such as airlines, hotels, car rental brands, rail carriers, cruise lines and tour operators, and (ii) travel buyers, such as online and offline travel agencies, TMCs and corporate travel departments. The competitive positioning of a GDS depends on the success it achieves with both customer categories. Other factors that may affect the competitive success of a GDS include the comprehensiveness, timeliness and accuracy of the travel content offered, the reliability, ease of use and innovativeness of the technology, the incentive consideration provided to travel agencies, the transaction fees charged to travel suppliers and the range of products and services available to travel suppliers and travel buyers. Our GDS competitors could seek to capture market share by offering more differentiated content, products or services, increasing the incentive consideration to travel agencies, or decreasing the transaction fees charged to travel suppliers, which would harm our business to the extent they gain market share from us or force us to respond by lowering our prices or increasing the incentive consideration we provide.

Our Travel Network business principally faces competition from:

- other GDSs, principally Amadeus, which operates the Amadeus GDS, and Travelport, which owns the Galileo, Apollo and Worldspan GDS platforms;
- local distribution systems and travel marketplace providers that are primarily owned by airlines or government entities and operate primarily in their home countries, including TravelSky in China and Sirena in Russia and the Commonwealth of Independent States;
- direct distribution and other alternative forms of distribution by travel suppliers (see "—Travel suppliers' use of alternative distribution models, such as direct distribution models, could adversely affect our Travel Network and Travelocity businesses");
- third-party providers of corporate travel booking tools; and
- new entrants or technologies such as third-party aggregators or metasearch sites.

We cannot guarantee that we will be able to compete successfully against our current and future competitors in the travel distribution market, some of which may achieve greater brand recognition than us, have greater financial, marketing, personnel and other resources or be able to secure services and products from travel suppliers on more favorable terms. If we fail to overcome these competitive pressures, we may lose market share and our business may otherwise be negatively affected.

Our ability to maintain and grow our Airline and Hospitality Solutions business may be negatively affected by competition from other third-party solutions providers and new participants that seek to enter the solutions market.

Our Airline and Hospitality Solutions business principally faces competition from existing third-party solutions providers. For our Airline Solutions business, these competitors include (i) Amadeus, our closest

competitor in terms of size and breadth, (ii) traditional technology companies, such as Hewlett-Packard ("HP"), Unisys and Navitaire (a division of Accenture), and (iii) airline industry participants, such as Jeppesen (a division of Boeing), Lufthansa Systems, and SITA. We also compete with various point solutions providers, such as PROS, ITA Software, Datalex and Travelport, on a more limited basis in several discrete functional areas. For our Hospitality Solutions business, we face competition across many aspects of our business but our primary competitors are in the hospitality CRS and Property Management Systems ("PMSs") fields, including MICROS, TravelClick, Pegasus and Trust, among others. Although new entrants specializing in a particular type of software occasionally enter the solutions market, they typically focus on emerging or evolving business problems, niche solutions or small regional customers.

Factors that may affect the competitive success of our Airline and Hospitality Solutions business include our pricing structure, our ability to keep pace with technological developments, the effectiveness and reliability of our implementation and system migration processes, our ability to meet a variety of customer specifications, the effectiveness and reliability of our systems, the cost and efficiency of our system upgrades and our customer support services. Our failure to compete effectively on these and other factors could decrease our market share and negatively affect our Airline and Hospitality Solutions business.

Our success depends on maintaining the integrity of our systems and infrastructure, which may suffer from failures, capacity constraints, business interruptions and forces outside of our control.

We may be unable to maintain and improve the efficiency, reliability and integrity of our systems. Unexpected increases in the volume of our business could exceed system capacity, resulting in service interruptions, outages and delays. Such constraints can also lead to the deterioration of our services or impair our ability to process transactions. We occasionally experience system interruptions that make certain of our systems unavailable including, but not limited to, our GDS and the services that our Airline and Hospitality Solutions business provides to airlines and hotels. For example, in August 2013, we experienced a significant outage of the Sabre platform due to a failure on the part of one of our service providers. This outage lasted a number of hours and caused significant problems for our customers. System interruptions may prevent us from efficiently providing services to customers or other third parties, which could cause damage to our reputation and result in our losing customers and revenues or cause us to incur litigation and liabilities. Although we have contractually limited our liability for damages caused by outages of our GDS (other than damages caused by our gross negligence or willful misconduct), we cannot guarantee that we will not be subject to lawsuits or other claims for compensation from our customers in connection with such outages for which we may not be indemnified or compensated.

Our systems may also be susceptible to external damage or disruption. Much of the computer and communications hardware upon which we depend is located across multiple data center facilities in a single geographic region. Our systems could be damaged or disrupted by power, hardware, software or telecommunication failures, human errors, natural events including floods, hurricanes, fires, winter storms, earthquakes and tornadoes, terrorism, break-ins, hostilities, war or similar events. Computer viruses, denial of service attacks, physical or electronic break-ins and similar disruptions affecting the Internet, telecommunication services or our systems could cause service interruptions or the loss of critical data, and could prevent us from providing timely services. Failure to efficiently provide services to customers or other third parties could cause damage to our reputation and result in the loss of customers and revenues, significant recovery costs or litigation and liabilities. Moreover, such risks are likely to increase as we expand our business and as the tools and techniques involved become more sophisticated.

Although we have implemented measures intended to protect certain systems and critical data and provide comprehensive disaster recovery and contingency plans for certain customers that purchase this additional protection, these protections and plans are not in place for all systems. Furthermore, several of our existing critical backup systems are located in the same metropolitan area as our primary systems and we may not have sufficient disaster recovery tools or resources available, depending on the type or size of the disruption. Disasters affecting our facilities, systems or personnel might be expensive to remedy and could significantly diminish our reputation and our brands, and we may not have adequate insurance to cover such costs.

Customers and other end-users who rely on our software products and services, including our SaaS and hosted offerings, for applications that are integral to their businesses may have a greater sensitivity to product errors and security vulnerabilities than customers for software products generally. Additionally, security breaches that affect third parties upon which we rely, such as travel suppliers, may further expose us to negative publicity, possible liability or regulatory penalties. Events outside our control could cause interruptions in our IT systems, which could have a material adverse effect on our business operations and harm our reputation.

Security breaches could expose us to liability and damage our reputation and our business.

We process, store, and transmit large amounts of data, including personal information of our customers, and it is critical to our business strategy that our facilities and infrastructure, including those provided by HP or other vendors, remain secure and are perceived by the marketplace to be secure. Our infrastructure may be vulnerable to physical break-ins, computer viruses, attacks by hackers or nefarious actors or similar disruptive problems. Any physical or electronic break-in or other security breach or compromise of the information handled by us or our service providers may jeopardize the security or integrity of information in our computer systems and networks or those of our customers and cause significant interruptions in our and our customers' operations.

Any systems and processes that we have developed that are designed to protect customer information and prevent data loss and other security breaches cannot provide absolute security. In addition, we may not successfully implement remediation plans to address all potential exposures. It is possible that we may have to expend additional financial and other resources to address such problems. Failure to prevent or mitigate data loss or other security breaches could expose us or our customers to a risk of loss or misuse of such information, cause customers to lose confidence in our data protection measures, damage our reputation, adversely affect our operating results or result in litigation or potential liability for us. While we maintain insurance coverage that may, subject to policy terms and conditions, cover certain aspects of cyber risks, such insurance coverage may be insufficient to cover all our losses.

Implementation of software solutions often involves a significant commitment of resources, and any failure to deliver as promised on a significant implementation could adversely affect our business.

In our Travel Network business and our Airline and Hospitality Solutions business, the implementation of software solutions often involves a significant commitment of resources and is subject to a number of significant risks over which we may or may not have control. These risks include:

- the features of the implemented software may not meet the expectations or fit the business model of the customer;
- our limited pool of trained experts for implementations cannot quickly and easily be augmented for complex implementation projects, such that resources issues, if not planned and managed effectively, could lead to costly project delays;
- customer-specific factors, such as the stability, functionality, interconnection and scalability of the customer's pre-existing information technology infrastructure, as well as financial or other circumstances could destabilize, delay or prevent the completion of the implementation process, which, for airline reservations systems, typically takes 12 to 18 months; and
- customers and their partners may not fully or timely perform the actions required to be performed by them to ensure successful implementation, including measures we recommend to safeguard against technical and business risks.

As a result of these and other risks, some of our customers may incur large, unplanned costs in connection with the purchase and installation of our software products. Also, implementation projects could take longer than planned or fail. We may not be able to reduce or eliminate protracted installation or significant additional costs. Significant delays or unsuccessful customer implementation projects could result in claims from customers, harm our reputation and negatively impact our operating results.

We rely on the availability and performance of information technology services provided by third parties, including HP, which manages a significant portion of our systems.

Our businesses are largely dependent on the computer data centers and network systems operated for us by HP. We also rely on other developers and service providers to maintain and support our global telecommunications infrastructure, including to connect our computer data center and call centers to end-users.

Our success is dependent on our ability to maintain effective relationships with these third-party technology and service providers. Some of our agreements with third-party technology and service providers are terminable for cause on short notice and often provide limited recourse for service interruptions. For example, our agreement with HP provides us with limited indemnification rights. We could face significant additional cost or business disruption if:

- Any such providers fail to enable us to provide our customers and suppliers with reliable, real-time access to our systems. For example, in
 August 2013, we experienced a significant outage of the Sabre platform due to a failure on the part of one of our service providers. This outage,
 which affected both our Travel Network business and our Airline Solutions business, lasted several hours and caused significant problems for our
 customers. Any such future outages could cause damage to our reputation, customer loss and require us to pay compensation to affected
 customers for which we may not be indemnified or compensated.
- Our arrangements with such providers are terminated or impaired and we cannot find alternative sources of technology or systems support on commercially reasonable terms or on a timely basis. For example, our substantial dependence on HP for many of our systems makes it difficult for us to switch vendors and makes us more sensitive to changes in HP's pricing for its services.

Any inability or failure to adapt to technological developments or the evolving competitive landscape could harm our business operations and competitiveness.

We depend upon the use of sophisticated information technology and systems. See "Business—Research, Development and Technology." Our competitiveness and future results depend on our ability to maintain and make timely and cost-effective enhancements, upgrades and additions to our products, services, technologies and systems in response to new technological developments, industry standards and trends and customer demands. For example, we currently utilize mainframe infrastructure technology for certain of our enterprise applications and platforms due to its ability to provide the reliability and scalability we require for our complex technological operations. Although we believe that IBM, currently the only provider of this technology, is committed to investing in mainframes, the number of users and programmers able to service this technology is decreasing. We may eventually have to migrate to another business environment, which could cause us to incur substantial costs, result in instability and business interruptions and materially harm our business.

Adapting to new technological and marketplace developments, such as IATA's proposed new distribution capability ("NDC"), may require substantial expenditures and lead time and we cannot guarantee that projected future increases in business volume will actually materialize. We may experience difficulties that could delay or prevent the successful development, marketing and implementation of enhancements, upgrades and additions. Moreover, we may fail to maintain, upgrade or introduce new products, services, technologies and systems as quickly as our competitors or in a cost-effective manner. For example, we must constantly update our GDS with new capabilities to adapt to the changing technological environment and customer needs. However, this process can be costly and time-consuming, and our efforts may not be successful as compared to our competitors in the travel distribution market. Those that we do develop may not achieve acceptance in the marketplace sufficient to generate material revenue or may be rendered obsolete or non-competitive by our competitors' offerings. For example, Microsoft is currently developing Travel 2015, a trip-planning tool that uses predictive modeling to anticipate travelers' preferred flight options, which may become a significant competitor to our TripCase mobile app. Also, Concur Technologies' TripLink, which captures travel reservations information regardless of the channel on which bookings were made, has the potential to evolve and pose a significant risk to our Travel Network business.

In addition, our competitors are constantly increasing their product and service offerings through organic research and development or through strategic acquisitions. For example, Amadeus recently acquired Hitit Computer Services, an airline customer relationship management ("CRM") and loyalty solutions provider. This allows Amadeus to maintain a relationship with Etihad Airways and Virgin Australia, customers that have recently migrated to our Sabre reservations platform. More recently, Amadeus also acquired Newmarket International, a hotel IT solutions provider, which will allow Amadeus to broaden its portfolio of supplier solutions. In September 2014, SAP announced an agreement to acquire Concur Technologies, a travel and expense management software provider. As a result, we must continue to invest significant resources in research and development in order to continually improve the speed, accuracy and comprehensiveness of our services and we may be required to make changes to our technology platforms or increase our investment in technology, increase marketing, adjust prices or business models and take other actions, which could affect our financial performance and liquidity.

We use open source software in our solutions that may subject our software solutions to general release or require us to re-engineer our solutions.

We use open source software in our solutions and may use more open source software in the future. From time to time, there have been claims by companies claiming ownership of software that was previously thought to be open source and that was incorporated by other companies into their products. As a result, we could be subject to suits by parties claiming ownership of what we believe to be open source software. Some open source licenses contain requirements that we make available source code for modifications or derivative works we create based upon the open source software and that we license such modifications or derivative works under the terms of a particular open source license or other license granting third parties certain rights of further use. If we combine or, in some cases, link our proprietary software solutions with or to open source software in a certain manner, we could, under certain of the open source licenses, be required to release the source code of our proprietary software solutions or license such proprietary solutions under the terms of a particular open source license or other license granting third parties certain rights of further use. In addition to risks related to license requirements, usage of open source software can lead to greater risks than use of third-party commercial software, as open source licensors generally do not provide warranties or controls on origin of the software. In addition, open source license terms may be ambiguous and many of the risks associated with usage of open source cannot be eliminated, and could, if not properly addressed, negatively affect our business. If we were found to have inappropriately used open source software, we may be required to seek licenses from third parties in order to continue offering our software, to re-engineer our solutions, to discontinue the sale of our solutions in the event re-engineering cannot be accomplished on a timely basis or take other remedial action that may divert resources away from our development efforts, any of

Our ability to recruit, train and retain technical employees is critical to our results of operations and future growth.

Our continued ability to compete effectively depends on our ability to recruit new employees and retain and motivate existing employees, particularly professionals with experience in our industry, information technology and systems. The specialized skills we require can be difficult and time-consuming to acquire and are often in short supply. There is high demand and competition for well-qualified employees, such as software engineers, developers and other technology professionals with specialized knowledge in software development, especially expertise in certain programming languages. This competition affects both our ability to retain key employees and to hire new ones. Any of our employees may choose to terminate their employment with us at any time, and a lengthy period of time is required to hire and train replacement employees when such skilled individuals leave the company. If we fail to attract well-qualified employees or to retain or motivate existing employees, our business could be materially hindered by, for example, a delay in our ability to deliver products and services under contract, bring new products and services to market or respond swiftly to customer demands or new offerings from competitors. Even if we are able to maintain our employee base, the resources needed to recruit and retain such employees may adversely affect our business, financial condition and results of operations.

We operate a global business that exposes us to risks associated with international activities.

Our international operations involve risks that are not generally encountered when doing business in the United States. These risks include, but are not limited to:

- changes in foreign currency exchange rates and financial risk arising from transactions in multiple currencies;
- difficulty in developing, managing and staffing international operations because of distance, language and cultural differences;
- disruptions to or delays in the development of communication and transportation services and infrastructure;
- business, political and economic instability in foreign locations, including actual or threatened terrorist activities, and military action;
- adverse laws and regulatory requirements, including more comprehensive regulation in the European Union ("EU");
- consumer attitudes, including the preference of customers for local providers;
- increasing labor costs due to high wage inflation in foreign locations, differences in general employment conditions and the degree of employee unionization and activism;
- export or trade restrictions or currency controls;
- more restrictive data privacy requirements;
- governmental policies or actions, such as consumer, labor and trade protection measures;
- taxes, restrictions on foreign investment and limits on the repatriation of funds;
- diminished ability to legally enforce our contractual rights; and
- · decreased protection for intellectual property.

Any of the foregoing risks may adversely affect our ability to conduct and grow our business internationally.

We are exposed to risks associated with acquiring or divesting businesses or business operations.

We have acquired, and, as part of our growth strategy, may in the future acquire, businesses or business operations. Since 2010, we have acquired FlightLine Data Services, Inc., Calidris ehf, f:wz, PRISM Group Inc. and PRISM Technologies LLC (collectively "PRISM"), SoftHotel, Zenon N.D.C., Limited and Genares. We may not be able to identify suitable candidates for additional business combinations and strategic investments, obtain financing on acceptable terms for such transactions, obtain necessary regulatory approvals or otherwise consummate such transactions on acceptable terms, or at all. Any acquisitions that we are able to identify and complete may also involve a number of risks, including our inability to successfully or profitably integrate, operate, maintain and manage our newly acquired operations or employees; the diversion of our management's attention from our existing business to integrate operations and personnel; possible material adverse effects on our results of operations during the integration process; becoming subject to contingent or other liabilities, including liabilities arising from events or conduct predating the acquisition that were not known to us at the time of the acquisition; and our possible inability to achieve the intended objectives of the transaction, including the inability to achieve cost savings and synergies. Acquisitions may also have unanticipated tax, regulatory and accounting ramifications, including recording goodwill and nonamortizable intangible assets that are subject to impairment testing on a regular basis and potential periodic impairment charges and incurring amortization expenses related to certain intangible assets. To consummate any such transactions, we may need to raise external funds through the sale of equity or debt in the capital markets or through private placements, which may affect our liquidity and may dilute the value of our common stock.

We have also divested, and may in the future divest, businesses or business operations. In December 2014, we announced that Bravofly Rumbo Group made a binding offer to acquire lastminute.com. Furthermore, on January 23, 2015, we announced the sale of Travelocity.com to Expedia, Inc. See "Summary—Recent Developments." Since 2012, we have divested D.V. Travels Guru Pvt. Ltd. and Desiya Online Distribution Pvt. Ltd. (collectively "TravelGuru"), Zuji Properties A.V.V. and Zuji Pte Ltd along with its operating subsidiaries, Travelocity Business ("TBiz"), Travelocity Nordics, Holiday Autos, Sabre Pacific, TPN and other businesses. Any divestitures may involve a number of risks, including the diversion of management's attention, significant costs and expenses, the loss of customer relationships and cash flow, and the disruption of the affected business or business operations. Failure to timely complete or to consummate a divestiture may negatively affect the valuation of the affected business or business operations or result in restructuring charges.

We rely on the value of our brands, which may be damaged by a number of factors, some of which are out of our control.

We believe that maintaining and expanding our portfolio of product and service brands are important aspects of our efforts to attract and expand our customer base. Our brands may be negatively impacted by, among other things, unreliable service levels from third-party providers, customers' inability to properly interface their applications with our technology, the loss or unauthorized disclosure of personal data or other bad publicity due to litigation, regulatory concerns or otherwise relating to our business. Any inability to maintain or enhance awareness of our brands among our existing and target customers could negatively affect our current and future business prospects.

There are material limitations with making estimates of our results for current or prior periods prior to the completion of our normal review procedures for such periods.

The preliminary financial data contained in "Summary—Recent Developments" is not a comprehensive statement of our financial data for the quarter ended and as of December 31, 2014 and has not been reviewed or audited by our independent registered public accounting firm or any other independent auditors. The actual data for the quarter ended December 31, 2014 may vary from our expectations and may be materially different from the preliminary financial estimates we have provided due to completion of quarterly close procedures, final adjustments and other developments that may arise between now and the time the financial data for this period are finalized. Accordingly, investors should not place undue reliance on such preliminary financial information.

Risk Factor Related to Travelocity

Our Travelocity business segment has historically been subject to the risk factor that is listed below. On December 16, 2014, we announced that we had received a binding offer from Bravofly Rumbo Group to acquire lastminute.com and on January 23, 2015, we announced the sale of Travelocity.com to Expedia, Inc. Following the sale of Travelocity.com to Expedia, Inc. the Expedia SMA was terminated. See "Summary—Recent Developments." As a result, our Travelocity business segment will in the future only remain subject to this risk factor until the sale of lasminute.com has closed.

Our OTAs are subject to a number of risks specific to their activities.

Our OTAs are subject to certain risks inherent in the consumer-facing OTA industry. These risks include, but are not limited to, the following:

Competition. The OTA industry is an increasingly competitive global environment with a number of established and emerging online and
traditional sellers of travel-related services, including other OTAs, offline travel agents, travel suppliers, large online portal and search companies,
travel metasearch engines and increasingly, mobile platform travel apps and social apps. Recently, we have seen increasing consolidation among
our competitors, including Priceline's acquisition of Kayak in November 2012 and Expedia's acquisition of trivago in March 2013. These players
compete on price,

travel inventory availability and breadth, technological sophistication, ability to meet rapidly evolving consumer trends and demands, brand recognition, search engine rankings, ease of use and accessibility, customer service and reliability. If we cannot adequately address these trends and provide travelers with the content they seek at acceptable prices, our OTAs may not be able to compete successfully against current and future competitors.

- Content. OTAs use their website content and ability to comparison shop to attract and convert visitors into booking customers and repeat users. The success of our OTAs in attracting users depends, in part, upon our continued ability to collect, create and distribute high-quality, commercially valuable content that meets customers' specific needs in a cost-effective manner. Failing to meet the specific needs of consumers could make our OTAs less competitive. Changes in the cost structure by which our OTAs currently obtain their content, or changes in travelers' relative appreciation of that content, could negatively impact our OTAs' business and financial performance.
- Relationships with travel suppliers and travel distribution partners. OTAs depend on travel suppliers and distribution partners for access to inventory and derive a substantial portion of their revenue from these suppliers and distribution partners in the form of compensation for bookings. Many travel suppliers have reduced or eliminated and may continue to reduce or eliminate, commissions and fees paid to travel agencies, and our OTA business could be harmed if this trend continues. Also, if travel suppliers or GDSs attempt to implement multiple costly direct connections or charge travel agencies for or otherwise restrict access to content, our OTAs' ability to offer competitive inventory and pricing may be adversely affected, leading to decreased revenues and margins.
- Changes in search engine algorithms and other traffic sources. We increasingly utilize internet search engines to generate traffic to our OTAs, principally through the purchase of travel-related keywords. Search engines, including Google, frequently update and change the algorithm that determines the placement and display of search results such that our links could be placed lower on the page or displayed less prominently. We also depend on pay-per-click and display advertising campaigns on search and shopping providers like Google, Kayak, and TripAdvisor to direct a significant amount of traffic to our OTAs. Our business may be harmed if we cannot keep pace with the rapidly changing pricing and operating dynamics for these traffic sources.
- *Media*. Our OTAs receive fees from companies and organizations, such as those in the travel industry, for display and referral advertising products. If a significant portion of our advertisers feel that our OTAs are no longer attracting or referring relevant customers, and accordingly reduce their advertising with our OTAs, our revenues could decline.
- *License requirements*. In some of the jurisdictions where we provide travel services through our OTAs, we are required to obtain certain licenses and approvals from the relevant regulatory authorities. These regulatory authorities generally have broad discretion to grant, renew and revoke such licenses and approvals. Any of these regulatory authorities could permanently or temporarily suspend the necessary licenses and approvals in respect of some or all of our travel agency and related activities in such jurisdictions, which would adversely impact the activities of the affected OTA.

Regulatory and Other Legal Risks

We are involved in various legal proceedings which may cause us to incur significant fees, costs and expenses and may result in unfavorable outcomes.

We are involved in various legal proceedings that involve claims for substantial amounts of money or which involve how we conduct our business. See "Business—Legal Proceedings." For example, a number of state and local governments have filed lawsuits against us pertaining to sales or occupancy taxes they claim are due on some or all of our fees relating to hotel content distributed and sold via the merchant revenue model. In the merchant revenue model, the customer pays us an amount at the time of booking that includes (i) service fees,

which we retain, and (ii) the price of the hotel room and amounts for occupancy or other local taxes, which we pass along to the hotel supplier. The complaints generally allege, among other things, that we have failed to pay to the relevant taxing authority hotel accommodations taxes on the service fees. Even if we are successful in defending these types of lawsuits, state and local governments could adopt new ordinances directly taxing hotel booking fees and we may not be able to successfully challenge such ordinances.

Additionally, we are involved in antitrust litigation with US Airways. If we cannot resolve this matter favorably, we could be subject to (i) monetary damages, including treble damages under the antitrust laws and, depending on the amount of any such judgment, if we do not have sufficient cash on hand, we may be required to seek financing through the issuance of additional equity or from private or public financing or (ii) injunctive relief. Other airlines might likewise seek to benefit from any unfavorable outcome by bringing their own claims against us on the same or similar grounds. We are also subject to a U.S. Department of Justice ("DOJ") antitrust investigation relating to the pricing and conduct of the airline distribution industry. We received a civil investigative demand ("CID") from the DOJ and we are fully cooperating. The DOJ has also sent CIDs to other companies in the travel industry. Based on its findings in the investigation, the DOJ may (i) close the file, (ii) seek a consent decree to remedy issues it believes violate the antitrust laws, or (iii) file suit against us for violating the antitrust laws, seeking injunctive relief. With respect to both the US Airways and DOJ proceedings, if injunctive relief were to be granted, depending on its scope, it could affect the manner in which our airline distribution business is operated and potentially force changes to the existing airline distribution business model.

The defense of these actions, as well as any of the other actions described under "Business—Legal Proceedings" and any other actions brought against us in the future, is time consuming and diverts management's attention. Even if we are ultimately successful in defending ourselves in such matters, we are likely to incur significant fees, costs and expenses as long as they are ongoing. Any of these consequences could have a material adverse effect on our business, financial condition and results of operations.

Intellectual property infringement actions against us could be costly and time consuming to defend and may result in business harm if we are unsuccessful in our defense.

Third parties may assert, including by means of counterclaims against us as a result of the assertion of our intellectual property rights, that our products, services or technology, or the operation of our business, violate their intellectual property rights. We are currently subject to such assertions, including patent infringement claims, and may be subject to such assertions in the future. Such assertions may also be made against our customers who may seek indemnification from us. In the ordinary course of business, we enter into agreements that contain indemnity obligations whereby we are required to indemnify our customers against such assertions arising from our customers' usage of our products, services or technology. As the competition in our industry increases and the functionality of technology offerings further overlaps, such claims and counterclaims could become more common. We cannot be certain that we do not or will not infringe third parties' intellectual property rights.

Legal proceedings involving intellectual property rights are highly uncertain, and can involve complex legal and scientific questions. Any intellectual property claim against us, regardless of its merit, could result in significant liabilities to our business, and can be expensive and time consuming to defend. Depending on the nature of such claims, our businesses may be disrupted, our management's attention and other company resources may be diverted and we may be required to redesign, reengineer or rebrand our products and services, if feasible, to stop offering certain products and services or to enter into royalty or licensing agreements in order to obtain the rights to use necessary technologies, which may not be available on terms acceptable to us, if at all, and may result in a decrease of our competitive advantage. Our failure to prevail in such matters could result in loss of intellectual property rights, judgments awarding substantial damages, including possible treble damages and attorneys' fees, and injunctive or other equitable relief against us. If we are held liable, we may be unable to exploit some or all of our intellectual property rights or technology. Even if we are not held liable, we may choose to settle claims by making a monetary payment or by granting a license to intellectual property rights that we otherwise would not license. Further, judgments may result in loss of reputation, may force us to take costly

remediation actions, delay selling our products and offering our services, reduce features or functionality in our services or products, or cease such activities altogether. Insurance may not cover or be insufficient for any such claim.

We may not have sufficient insurance to cover our liability in pending litigation claims and future claims either due to coverage limits or as a result of insurance carriers seeking to deny coverage of such claims, which in either case could expose us to significant liabilities.

We maintain third-party insurance coverage against various liability risks, including securities, shareholder derivative, ERISA, and product liability claims, as well as other claims that form the basis of litigation matters pending against us. We believe these insurance programs are an effective way to protect our assets against liability risks. However, the potential liabilities associated with litigation matters pending against us, or that could arise in the future, could exceed the coverage provided by such programs. In addition, our insurance carriers have sought or may seek to rescind or deny coverage with respect to pending claims or lawsuits, completed investigations or pending or future investigations and other legal actions against us. See "Business—Legal Proceedings—Insurance Carriers" for more information on our current litigation with our insurance carriers. If we do not have sufficient coverage under our policies, or if the insurance companies are successful in rescinding or denying coverage, we may be required to make material payments in connection with third-party claims.

We may not be able to protect our intellectual property effectively, which may allow competitors to duplicate our products and services.

Our success and competitiveness depend, in part, upon our technologies and other intellectual property, including our brands. Among our significant assets are our proprietary and licensed software and other proprietary information and intellectual property rights. We rely on a combination of copyright, trademark and patent laws, laws protecting trade secrets, confidentiality procedures and contractual provisions to protect these assets both in the United States and in foreign countries. The laws of some jurisdictions may provide less protection for our technologies and other intellectual property assets than the laws of the United States.

There is no certainty that our intellectual property rights will provide us with substantial protection or commercial benefit. Despite our efforts to protect our intellectual property, some of our innovations may not be protectable, and our intellectual property rights may offer insufficient protection from competition or unauthorized use, lapse or expire, be challenged, narrowed, invalidated, or misappropriated by third parties, or be deemed unenforceable or abandoned, which could have a material adverse effect on our business, financial condition and results of operations and the legal remedies available to us may not adequately compensate us. We cannot be certain that others will not independently develop, design around, or otherwise acquire equivalent or superior technology or intellectual property rights.

- While we take reasonable steps to protect our brands and trademarks, we may not be successful in maintaining or defending our brands or
 preventing third parties from adopting similar brands. If our competitors infringe our principal trademarks, our brands may become diluted or if
 our competitors introduce brands or products that cause confusion with our brands or products in the marketplace, the value that our consumers
 associate with our brands may become diminished, which could negatively impact revenue.
- Our patent applications may not be granted, and the patents we own could be challenged, invalidated, narrowed or circumvented by others and may not be of sufficient scope or strength to provide us with any meaningful protection or commercial advantage. Once our patents expire, or if they are invalidated, narrowed or circumvented, our competitors may be able to utilize the technology protected by our patents which may adversely affect our business.

- Although we rely on copyright laws to protect the works of authorship created by us, we do not generally register the copyrights in our copyrightable works where such registration is permitted. Copyrights of U.S. origin must be registered before the copyright owner may bring an infringement suit in the United States. Accordingly, if one of our unregistered copyrights of U.S. origin is infringed by a third party, we will need to register the copyright before we can file an infringement suit in the United States, and our remedies in any such infringement suit may be limited.
- We use reasonable efforts to protect our trade secrets. However, protecting trade secrets can be difficult and our efforts may provide inadequate protection to prevent unauthorized use, misappropriation, or disclosure of our trade secrets, know how, or other proprietary information.
- We also rely on our domain names to conduct our online businesses. While we use reasonable efforts to protect and maintain our domain names, if we fail to do so the domain names may become available to others. Further, the regulatory bodies that oversee domain name registration may change their regulations in a way that adversely affects our ability to register and use certain domain names.

We license software and other intellectual property from third parties. Such licensors may breach or otherwise fail to perform their obligations, or claim that we have breached or otherwise attempt to terminate their license agreements with us. We also rely on license agreements to allow third parties to use our intellectual property rights, including our software, but there is no guarantee that our licensees will abide by the terms of our license agreements or that the terms of our agreements will always be enforceable.

In addition, policing unauthorized use of and enforcing intellectual property can be difficult and expensive. The fact that we have intellectual property rights, including registered intellectual property rights, may not guarantee success in our attempts to enforce these rights against third parties. Besides general litigation risks, changes in, or interpretations of, intellectual property laws may compromise our ability to enforce our rights. We may not be aware of infringement or misappropriation, or elect not to seek to prevent it. Our decisions may be based on a variety of factors, such as costs and benefits of taking action, and contextual business, legal, and other issues. Any inability to adequately protect our intellectual property on a cost-effective basis could harm our business.

Defects in our products may subject us to significant warranty liabilities or product liability claims and we may have insufficient product liability insurance to pay material uninsured claims.

Our Airline and Hospitality Solutions business exposes us to the risk of product liability claims that are inherent in software development. We may inadvertently create defective software, or supply our customers with defective software or software components that we acquire from third parties, which could result in personal injury or property damage, and may result in warranty or product liability claims brought against us, our travel supplier customers or third parties.

Under our Airline and Hospitality Solutions business' agreements, we generally must indemnify our customers for liability arising from intellectual property infringement claims with respect to our software. These indemnification obligations could be significant and we may not have adequate insurance coverage to protect us against all claims. We currently rely on a combination of self-insurance and third-party insurance to cover potential product liability exposure. The combination of our insurance coverage, cash flows and reserves may not be adequate to satisfy product liabilities we may incur in the future. Even meritless claims could subject us to adverse publicity, hinder us from securing insurance coverage in the future, require us to incur significant legal fees, decrease demand for any products that we successfully develop, divert management's attention, and force us to limit or forgo further development and commercialization of these products. The cost of any product liability litigation or other proceedings, even if resolved in our favor, could be substantial.

Any failure to comply with regulations or any changes in such regulations governing our businesses could adversely affect us.

Parts of our business operate in regulated industries and could be adversely affected by unfavorable changes in or the enactment of new laws, rules or regulations applicable to us, which could decrease demand for our products and services, increase costs or subject us to additional liabilities. Moreover, regulatory authorities have relatively broad discretion to grant, renew and revoke licenses and approvals and to implement or interpret regulations. Accordingly, such regulatory authorities could prevent or temporarily suspend us from carrying on some or all of our activities or otherwise penalize us if our practices were found not to comply with the applicable regulatory or licensing requirements or any interpretation of such requirements by the regulatory authority. Our failure to comply with any of these requirements or interpretations could have a material adverse effect on our operations. In particular, after a voluntary disclosure, we received a warning letter from the Bureau of Industry and Security regarding our failure to comply fully with the Export Administration Regulations as to software updates for a few travel agency customers located outside the United States. Although the Bureau of Industry and Security declined to prosecute or sanction us, if we were to violate the Export Administration Regulations again, the matter could be reopened or taken into consideration when investigating future matters and we may be subject to criminal prosecution or administrative sanctions.

Further, the United States has imposed economic sanctions that affect transactions with designated foreign countries, including Cuba, Iran, Sudan and Syria, and nationals and others of those countries, and certain specifically targeted individuals and entities engaged in conduct detrimental to U.S. national security interests. These sanctions are administered by the U.S. Department of the Treasury's Office of Foreign Assets Control ("OFAC") and are typically known as the OFAC regulations. For a description of OFAC regulations and additional information on economic sanctions, see "Business—Government Regulation—Office of Foreign Asset Control Regulation." Failure to comply with such regulations could subject us to legal and reputational consequences, including civil and criminal penalties.

We have GDS contracts with carriers that fly to Cuba, Iran, Sudan and Syria but are based outside of those countries and are not owned by those governments or nationals of those governments. With respect to Iran, Sudan and Syria we believe that our activities comply with certain travel-related exemptions. With respect to Cuba, for customers outside the United States we display on the Sabre GDS flight information for, and support booking and ticketing of, services of non-Cuban airlines that offer service to Cuba. Based on advice of counsel, we believe these activities to fall under an exemption from OFAC regulations applicable to the transmission of information and informational materials and transactions related thereto.

We believe that our activities with respect to these countries are known to OFAC. We note, however, that OFAC regulations and related interpretive guidance are complex and subject to varying interpretations. Due to this complexity, OFAC's interpretation of its own regulations and guidance vary on a case to case basis. As a result, we cannot provide any guarantees that OFAC will not challenge any of our activities in the future, which could have a material adverse effect on our results of operations.

In Europe, GDS regulations or interpretations thereof may increase our cost of doing business or lower our revenues, limit our ability to sell marketing data, impact relationships with travel buyers, airlines, rail carriers or others, impair the enforceability of existing agreements with travel buyers and other users of our system, prohibit or limit us from offering services or products, or limit our ability to establish or change fees. Although regulations specifically governing GDSs have been lifted in the United States, they remain subject to general regulation regarding unfair trade practices by the U.S. Department of Transportation ("DOT"). In addition, continued regulation of GDSs in the EU and elsewhere could also create the operational challenge of supporting different products, services and business practices to conform to the different regulatory regimes. See "Business—Government Regulation—Computer Reservations System Industry Regulation" for additional information. We do not currently maintain a central database of all regulatory requirements affecting our worldwide operations and, as a result, the risk of non-compliance with the laws and regulations described above

is heightened. Our failure to comply with these laws and regulations may subject us to fines, penalties and potential criminal violations. Any changes to these laws or regulations or any new laws or regulations may make it more difficult for us to operate our business.

Our collection, processing, storage, use and transmission of personal data could give rise to liabilities as a result of governmental regulation, conflicting legal requirements, differing views on data privacy or security breaches.

In our processing of travel transactions, we collect, process, store, use and transmit large amounts of sensitive personal data. This information is increasingly subject to legal restrictions around the world, which may result in conflicting legal requirements in the United States and other jurisdictions. For example, the U.S. Congress and federal agencies, including the Federal Trade Commission, have started to take a more aggressive stance in drafting and enforcing privacy and data protection laws. The EU is also in the process of proposing reforms to its existing data protection legal framework. These legal restrictions are generally intended to protect the privacy and security of personal information, including credit card information that is collected, processed and transmitted in or from the governing jurisdiction. Companies that handle this type of data have also been subject to investigations, lawsuits and adverse publicity due to allegedly improper disclosure or use of sensitive personal information. As privacy and data protection becomes an increasingly politicized issue, we may also become exposed to potential liabilities as a result of conflicting legal requirements, differing views on the privacy of travel data or failure to comply with applicable requirements. Our business could be materially adversely affected if we are unable or unwilling to comply with legal restrictions on the use of sensitive personal information or if such restrictions are expanded to require changes in our current business practices or are interpreted in ways that conflict with or negatively impact our present or future business practices. Additionally, we are required to indemnify some of our customers for liability arising from data breaches under the terms of our agreements with such customers. These indemnification obligations could be significant and we may not have adequate insurance coverage to protect us against all claims.

We may have higher than anticipated tax liabilities.

We are subject to a variety of taxes in many jurisdictions globally, including income taxes in the United States at the federal, state and local levels, and in many other countries. Significant judgment is required in determining our worldwide provision for income taxes. In the ordinary course of our business, there are many transactions and calculations where the ultimate tax determination is uncertain. We operate in numerous countries where our income tax returns are subject to audit and adjustment by local tax authorities. Because we operate globally, the nature of the uncertain tax positions is often very complex and subject to change, and the amounts at issue can be substantial. It is inherently difficult and subjective to estimate such amounts, as we have to determine the probability of various possible outcomes. We re-evaluate uncertain tax positions on a quarterly basis. This evaluation is based on factors including, but not limited to, changes in facts or circumstances, changes in tax law, effectively settled issues under audit and new audit activity. Although we believe our tax estimates are reasonable, the final determination of tax audits could be materially different from our historical income tax provisions and accruals. Our effective tax rate may change from year to year based on changes in the mix of activities and income allocated or earned among various jurisdictions, tax laws in these jurisdictions, tax treaties between countries, our eligibility for benefits under those tax treaties, and the estimated values of deferred tax assets and liabilities. Such changes could result in an increase in the effective tax rate applicable to all or a portion of our income which would reduce our profitability.

We establish reserves for our potential liability for U.S. and non-U.S. taxes, including sales, occupancy and value-added taxes ("VAT"), consistent with applicable accounting principles and in light of all current facts and circumstances. We have also established reserves relating to the collection of refunds related to value-added taxes, which are subject to audit and collection risks in various regions of Europe. Recently our right to recover certain value-added tax receivables associated with our European businesses has been questioned by tax

authorities. These reserves represent our best estimate of our contingent liability for taxes. The interpretation of tax laws and the determination of any potential liability under those laws are complex, and the amount of our liability may exceed our established reserves.

We consider the undistributed earnings of our foreign subsidiaries as of December 31, 2013 to be indefinitely reinvested and, accordingly, no U.S. income taxes have been provided thereon. As of December 31, 2013, the amount of indefinitely reinvested foreign earnings was approximately \$157 million. As of December 31, 2013, \$70.8 million of cash, cash equivalents, and marketable securities were held by our foreign subsidiaries. If such cash, cash equivalents and marketable securities are needed for our operations in the United States, we would be required to accrue and pay taxes on up to \$44 million of these funds to repatriate all such cash, cash equivalents and marketable securities. We have not, nor do we anticipate the need to, repatriate funds to the United States to satisfy domestic liquidity needs arising in the ordinary course of business, including liquidity needs associated with our domestic debt service requirements.

New tax laws, statutes, rules, regulations or ordinances could be enacted at any time and existing tax laws, statutes, rules, regulations and ordinances could be interpreted, changed, modified or applied adversely to us. These events could require us to pay additional tax amounts on a prospective or retroactive basis, as well as require us to pay fees, penalties or interest for past amounts deemed to be due. For example, there have been proposals to amend U.S. tax laws that would significantly impact how U.S. companies are taxed on foreign earnings. New, changed, modified or newly interpreted or applied laws could also increase our compliance, operating and other costs, as well as the costs of our products and services.

We are required to pay to stockholders and equity award holders that were stockholders or equity award holders immediately prior to the closing of our initial public offering 85% of certain tax benefits, and could be required to make substantial cash payments in which the stockholders purchasing shares in this offering will not participate.

Immediately prior to the completion of our initial public offering, we entered into a tax receivable agreement ("TRA") that provides the right to receive future payments by us to stockholders and equity award holders that were our stockholders and equity award holders, respectively, immediately prior to the closing of our initial public offering (collectively, the "Pre-IPO Existing Stockholders") of 85% of the amount of cash savings, if any, in U.S. federal income tax that we and our subsidiaries realize as a result of the utilization of certain tax assets attributable to periods prior to our initial public offering, including federal net operating losses ("NOLs"), capital losses and the ability to realize tax amortization of certain intangible assets (collectively, the "Pre-IPO Tax Assets"). Consequently, stockholders purchasing shares in this offering will only be entitled to the economic benefit of the Pre-IPO Tax Assets to the extent of our continuing 15% interest in those assets. See "Certain Relationships and Related Party Transactions—Tax Receivable Agreement."

These payment obligations are our obligations and not obligations of any of our subsidiaries. The actual utilization of the Pre-IPO Tax Assets, as well as the timing of any payments under the TRA, will vary depending upon a number of factors, including the amount, character and timing of our and our subsidiaries' taxable income in the future.

We expect that the payments we make under this TRA will be material. Based on current tax laws and assuming that we and our subsidiaries earn sufficient taxable income to realize the full tax benefits subject to the TRA, we expect that future payments under the TRA relating to the Pre-IPO Tax Assets could aggregate to between \$330 million and \$380 million over the next six years (assuming no changes to current limitations on our ability to utilize our NOLs under Section 382 of the Internal Revenue Code (the "Code"), which we estimate will represent approximately 85% to 95% of total payments we will be required to make under the TRA.

We recognized a liability of \$321 million after considering the valuation allowance of \$66 million recorded against the Pre-IPO Tax Assets for the payments to be made under the TRA. The TRA liability was recorded as a

reduction to additional paid-in capital and an increase to other noncurrent liabilities. No payments have been made under the TRA during the nine months ended September 30, 2014 and we do not expect material payments to occur prior to 2016. Any payments made under the TRA will be classified as a financing activity in our statement of cash flows. Changes in the utility of the Pre-IPO Tax Assets will impact the amount of the liability that will be paid to our Pre-IPO Existing Stockholders. Changes in the utility of these Pre-IPO Tax Assets are recorded in income tax expense (benefit) and any changes in the obligation under the TRA is recorded in other income (expense).

In addition, the TRA provides that upon certain mergers, stock and asset sales, other forms of business combinations or other changes of control, the TRA will terminate and we will be required to make a payment intended to equal to the present value of future payments under the TRA, which payment would be based on certain assumptions, including those relating to our and our subsidiaries' future taxable income. In these situations, our obligations under the TRA could have a substantial negative impact on our liquidity and could have the effect of delaying, deferring or preventing certain mergers, asset sales, other forms of business combinations or other changes of control.

Different timing rules will apply to payments under the TRA to be made to holders that, prior to the completion of the initial public offering, held stock options and restricted stock units (collectively, the "Pre-IPO Award Holders"). Such payments will generally be deemed invested in a notional account rather than made on the scheduled payment dates, and the account will be distributed on the fifth anniversary of the initial public offering, together with an amount equal to the net present value of such Award Holder's future expected payments, if any, under the TRA. Moreover, payments to holders of stock options that were unvested prior to the completion of the initial public offering are subject to vesting on the same schedule as such holder's unvested stock options.

The TRA contains a Change of Control definition that includes, among other things, a change of a majority of the Board of Directors without approval of a majority of the then existing Board members (the "Continuing Directors Provision"). Recent Delaware case law has stressed that such Continuing Directors Provisions could have a potential adverse impact on shareholders' right to elect a company's directors. In this regard, decisions of the Delaware Chancery Court (not involving us or our securities) have considered change of control provisions and noted that a board of directors may "approve" a dissident shareholders' nominees solely to avoid triggering the change of control provisions, without supporting their election, if the board determines in good faith that the election of the dissident nominees would not be materially adverse to the interests of the corporation or its stockholders. Further, according to these decisions, the directors' duty of loyalty to shareholders under Delaware law may, in certain circumstances, require them to give such approval.

Our counterparties under the TRA will not reimburse us for any payments previously made under the TRA if such benefits are subsequently disallowed (although future payments would be adjusted to the extent possible to reflect the result of such disallowance). As a result, in certain circumstances, payments could be made under the TRA in excess of our cash tax savings.

Certain transactions by the company could cause it to recognize taxable income (possibly material amounts of income) without a current receipt of cash. Payments under the TRA with respect to such taxable income would cause a net reduction in our available cash. For example, transactions giving rise to cancellation of debt income, the accrual of income from original issue discount or deferred payments, a "triggering event" requiring the recapture of dual consolidated losses, or "Subpart F" income would each produce income with no corresponding increase in cash. In these cases, we may use some of the Pre-IPO Tax Assets to offset income from these transactions and, under the TRA, would be required to make a payment to our Pre-IPO Existing Stockholders even though we receive no cash from such income.

Because we are a holding company with no operations of our own, our ability to make payments under the TRA is dependent on the ability of our subsidiaries to make distributions to us. To the extent that we are unable to make payments under the TRA for specified reasons, such payments will be deferred and will accrue interest at a rate of the London Interbank Offered Rate ("LIBOR") plus 1.00% per annum until paid.

The TRA is designed with the objective of causing our annual cash costs attributable to federal income taxes (without regard to our continuing 15% interest in the Pre-IPO Tax Assets) to be the same as we would have paid had we not had the Pre-IPO Tax Assets available to offset our federal taxable income. As a result, stockholders purchasing shares in this offering will not be entitled to the economic benefit of the Pre-IPO Tax Assets that would have been available if the TRA were not in effect (except to the extent of our continuing 15% interest in the Pre-IPO Tax Assets).

We may recognize impairments on long-lived assets, including goodwill and other intangible assets, or recognize impairments on our equity method investments.

Our consolidated balance sheet at December 31, 2013 contained intangible assets, net, including goodwill, of approximately \$2,773 million. Our investments in joint ventures on the consolidated balance sheet as of December 31, 2013 includes \$93 million of excess basis over our underlying equity in joint ventures. This differential represents goodwill in addition to identifiable intangible assets which are being amortized to joint venture intangible amortization over their estimated lives. Future acquisitions that result in the recognition of additional goodwill and intangible assets would cause an increase in these types of assets. We do not amortize goodwill and intangible assets that are determined to have indefinite useful lives, but we amortize definite-lived intangible assets on a straight-line basis over their useful economic lives, which range from four to thirty years, depending on classification.

We evaluate goodwill for impairment on an annual basis or earlier if impairment indicators exist and we evaluate definite-lived intangible assets for impairment whenever events or changes in circumstances indicate that the carrying amount of definite-lived intangible assets used in combination to generate cash flows largely independent of other assets may not be recoverable. We record an impairment charge whenever the estimated fair value of our reporting units or of such intangible assets is less than its carrying value. We have also recognized a share of impairment charges recorded by one of our equity method investments, Abacus. As of June 30, 2013, our Travelocity reporting unit had no remaining goodwill.

The fair values used in our impairment evaluation are estimated using a combined approach based upon discounted future cash flow projections and observed market multiples for comparable businesses. Changes in estimates based on changes in risk-adjusted discount rates, future booking and transaction volume levels, future price levels, rates of growth in our consumer and corporate direct booking businesses, rates of increase in operating expenses, cost of revenue and taxes could result in material impairment charges.

Our pension plan obligations are currently unfunded, and we may have to make significant cash contributions to our plans, which could reduce the cash available for our business.

Our pension plans in the aggregate are estimated to be unfunded by \$90.1 million as of December 31, 2014. With approximately 5,300 participants in our pension plans, we incur substantial costs relating to pension benefits, which can vary substantially as a result of changes in healthcare laws and costs, volatility in investment returns on pension plan assets and changes in discount rates used to calculate related liabilities. Our estimates of liabilities and expenses for pensions and other post-retirement healthcare benefits require the use of assumptions, including assumptions relating to the rate used to discount the future estimated liability, the rate of return on plan assets, inflation and several assumptions relating to the employee workforce (medical costs, retirement age and mortality). Actual results may differ, which may have a material adverse effect on our business, prospects, financial condition or results of operations. Future volatility and disruption in the stock markets could cause a decline in the asset values of our pension plans. In addition, a decrease in the discount rate used to determine minimum funding requirements could result in increased future contributions. If either occurs, we may need to make additional pension contributions above what is currently estimated, which could reduce the cash available for our businesses.

We are exposed to risks associated with payment card industry ("PCI") compliance.

The PCI Data Security Standard ("PCI DSS") is a set of comprehensive requirements endorsed by credit card issuers for enhancing payment account data security that includes requirements for security management, policies, procedures, network architecture, software design and other critical protective measures. PCI DSS compliance is required in order to maintain credit card processing facilities. The cost of compliance with the PCI DSS is significant and may increase as the requirements change. We are tested periodically for compliance with the current version and our last assessment completed in June 2014. We were found to be compliant in that assessment and our 2015 assessment is scheduled to be completed in June 2015. Compliance does not guarantee a completely secure environment. Moreover, compliance is an ongoing activity and the formal requirements likely will evolve as new threats and protective measures are identified. In the event that we were to lose PCI DSS compliance (or fail to achieve compliance with a future version of the PCI DSS), we could be exposed to increased operating costs, fines and penalties and, in extreme circumstances, may have our credit card processing privileges revoked, which would have a material adverse effect on our business.

Risks Related to Our Indebtedness and Liquidity

We may require more cash than we generate in our operating activities, and additional funding on reasonable terms or at all may not be available.

We cannot guarantee that our business will generate sufficient cash flow from operations to fund our capital investment requirements or other liquidity needs. Moreover, because we are a holding company with no material direct operations, we depend on loans, dividends and other payments from our subsidiaries to generate the funds necessary to meet our financial obligations. Our subsidiaries are legally distinct from us and may be prohibited or restricted from paying dividends or otherwise making funds available to us under certain conditions.

As a result, we may be required to finance our cash needs through public or private equity offerings, bank loans, additional debt financing or otherwise. Our ability to arrange financing and the cost of such financing are dependent on numerous factors, including but not limited to:

- general economic and capital market conditions;
- the availability of credit from banks or other lenders;
- investor confidence in us; and
- our results of operations.

There can be no assurance that financing will be available on terms favorable to us or at all, which could force us to delay, reduce or abandon our growth strategy, increase our financing costs, or both. Additional funding from debt financings may make it more difficult for us to operate our business because a portion of our cash generated from internal operations would be used to make principal and interest payments on the indebtedness and we may be obligated to abide by restrictive covenants contained in the debt financing agreements, which may, among other things, limit our ability to make business decisions and further limit our ability to pay dividends.

In addition, any downgrade of our debt ratings by Standard & Poor's, Moody's Investor Service or similar ratings agencies, increases in general interest rate levels and credit spreads or overall weakening in the credit markets could increase our cost of capital. Furthermore, raising capital through public or private sales of equity to finance acquisitions or expansion could cause earnings or ownership dilution to your shareholding interests in our company.

We have a significant amount of indebtedness, which could adversely affect our cash flow and our ability to operate our business and to fulfill our obligations under our indebtedness.

We have a significant amount of indebtedness. As of September 30, 2014, we had \$3,102 million of indebtedness outstanding in addition to \$345 million of availability under the revolving portion of our Credit

Facility (as defined in "Description of Certain Indebtedness"), after taking into account the availability reduction of \$60 million for letters of credit issued under the revolving portion. Of this indebtedness, none will be due on or before the end of 2015. See "Description of Certain Indebtedness—Senior Secured Credit Facilities" for a description of the amendments to the Credit Facility after December 31, 2013. Our substantial level of indebtedness will increase the possibility that we may not generate enough cash flow from operations to pay, when due, the principal of, interest on or other amounts due in respect of, these obligations. Other risks relating to our long-term indebtedness include:

- increased vulnerability to general adverse economic and industry conditions;
- higher interest expense if interest rates increase on our floating rate borrowings and our hedging strategies do not effectively mitigate the effects
 of these increases;
- need to divert a significant portion of our cash flow from operations to payments on our indebtedness, thereby reducing the availability of cash to fund working capital, capital expenditures, acquisitions, investments and other general corporate purposes;
- limited ability to obtain additional financing, on terms we find acceptable, if needed, for working capital, capital expenditures, expansion plans and other investments, which may adversely affect our ability to implement our business strategy;
- limited flexibility in planning for, or reacting to, changes in our businesses and the markets in which we operate or to take advantage of market opportunities; and
- a competitive disadvantage compared to our competitors that have less debt.

In addition, it is possible that we may need to incur additional indebtedness in the future in the ordinary course of business. The terms of our Credit Facility, the indentures governing the 2016 Notes and the 2019 Notes (each as defined in "Description of Certain Indebtedness") allow us to incur additional debt subject to certain limitations. If new debt is added to current debt levels, the risks described above could intensify. In addition, our inability to maintain certain leverage ratios could result in acceleration of a portion of our debt obligations and could cause us to be in default if we are unable to repay the accelerated obligations.

We are exposed to interest rate fluctuations.

Our floating rate indebtedness exposes us to fluctuations in prevailing interest rates. To reduce the impact of large fluctuations in interest rates, we typically hedge a portion of our interest rate risk by entering into derivative agreements with financial institutions. Our exposure to interest rates relates primarily to our borrowings under the Credit Facility. See "Description of Certain Indebtedness."

The derivative agreements that we use to manage the risk associated with fluctuations in interest rates may not be able to eliminate the exposure to these changes. Interest rates are sensitive to numerous factors outside of our control, such as government and central bank monetary policy in the jurisdictions in which we operate. Depending on the size of the exposures and the relative movements of interest rates, if we choose not to hedge or fail to effectively hedge our exposure, we could experience a material adverse effect on our results of operations and financial condition. As of December 31, 2014, we have entered into forward starting interest rate swaps with a 1% floor that effectively convert \$750 million of floating interest rate senior secured debt into a fixed rate obligation for a three year period starting December 31, 2015. See "Management's Discussion and Analysis of Financial Condition and Results of Operations—Quantitative and Qualitative Disclosures about Market Risk—Interest Rate Risk."

We are exposed to exchange rate fluctuations.

We conduct various operations outside the United States, primarily in Canada, South America, Europe, Australia and Asia. For the years ended December 31, 2013 and 2012, we incurred \$682 million and \$708 million in foreign currency operating expenses, representing approximately 25% and 23% of our total

operating expenses, respectively. Our most significant foreign currency operating expenses are in the Euro, representing approximately 9% and 7% of our operating expenses for the years ended December 31, 2013 and December 31, 2012, respectively. As a result, we face exposure to movements in currency exchange rates. These exposures include but are not limited to:

- · re-measurement gains and losses from changes in the value of foreign denominated assets and liabilities;
- translation gains and losses on foreign subsidiary financial results that are translated into U.S. dollars, our functional currency, upon consolidation;
- planning risk related to changes in exchange rates between the time we prepare our annual and quarterly forecasts and when actual results occur;
 and
- the impact of relative exchange rate movements on cross-border travel, principally travel between Europe and the United States.

Depending on the size of the exposures and the relative movements of exchange rates, if we choose not to hedge or fail to hedge effectively our exposure, we could experience a material adverse effect on our results of operations and financial condition. As we have seen in some recent periods, in the event of severe volatility in exchange rates, these exposures can increase, and the impact on our results of operations and financial condition can be more pronounced. In addition, the current environment and the increasingly global nature of our business have made hedging these exposures more complex and costly.

To reduce the impact of this earnings volatility, we hedge our foreign currency exposure by entering into foreign currency forward contracts on several of our largest foreign currency exposures, including the Euro, the British Pound Sterling, the Polish Zloty and the Indian Rupee. In 2013, we hedged approximately 43% of our foreign currency exposure. The notional amounts of these forward contracts, totaling \$151 million at September 30, 2014, represent obligations to purchase foreign currencies at a predetermined exchange rate to fund a portion of our expenses that are denominated in foreign currencies. Such derivative instruments are short-term in nature and not designed to hedge against currency fluctuation that could impact our foreign currency denominated revenue or cost of revenue. See "Management's Discussion and Analysis of Financial Condition and Results of Operations—Quantitative and Qualitative Disclosures about Market Risk—Foreign Currency Risk" and Note 12, Derivatives, to our unaudited consolidated financial statements included elsewhere in this prospectus. Although we have increased and may continue to increase the scope, complexity and duration of our foreign exchange risk management strategy, our current or future hedging activities may not sufficiently protect us from the adverse effects of currency exchange rate movements. Moreover, we make a number of estimates in conducting hedging activities, including in some cases the level of future bookings, cancellations, refunds, customer stay patterns and payments in foreign currencies. In the event those estimates differ significantly from actual results, we could experience greater volatility as a result of our hedging activities.

The terms of our debt covenants could limit our discretion in operating our business and any failure to comply with such covenants could result in the default of all of our debt.

The agreements governing our indebtedness contain and the agreements governing our future indebtedness will likely contain various covenants, including those that restrict our or our subsidiaries' ability to, among other things:

- incur liens on our property, assets and revenue;
- borrow money, and guarantee or provide other support for the indebtedness of third parties;
- pay dividends or make other distributions on, redeem or repurchase our capital stock;
- prepay, redeem or repurchase certain of our indebtedness;

- enter into certain change of control transactions;
- · make investments in entities that we do not control, including joint ventures;
- enter into certain asset sale transactions, including divestiture of certain company assets and divestiture of capital stock of wholly-owned subsidiaries;
- enter into certain transactions with affiliates;
- enter into secured financing arrangements;
- enter into sale and leaseback transactions;
- · change our fiscal year; and
- enter into substantially different lines of business.

These covenants may limit our ability to effectively operate our businesses or maximize stockholder value. In addition, our Credit Facility requires that we meet certain financial tests, including the maintenance of a leverage ratio and a minimum net worth. Our ability to satisfy these tests may be affected by factors and events beyond our control, and we may be unable to meet such tests in the future.

Any failure to comply with the restrictions of our Credit Facility, the indentures governing the 2016 Notes and the 2019 Notes or any agreement governing our other indebtedness may result in an event of default under those agreements. Such default may allow the creditors to accelerate the related debt, which may trigger cross-acceleration or cross-default provisions in other debt. In addition, lenders may be able to terminate any commitments they had made to supply us with further funds.

Risks Related to the Offering and our Common Stock

The market price and trading volume of our common stock may be volatile, which could result in rapid and substantial losses for our stockholders.

Since our initial public offering on April 17, 2014 through January 30, 2015, the price of our common stock has ranged from a low of \$14.86 on October 14, 2014 to a high of \$20.91 on June 19, 2014. In the future, the market price of our common stock may be highly volatile and could be subject to wide fluctuations. In addition, the trading volume in our common stock may fluctuate and cause significant price variations to occur. If the market price of our common stock declines significantly, you may be unable to resell your shares at or above the price at which you purchased them, if at all. The market price of our common stock may fluctuate or decline significantly in the future. Factors that could negatively affect our share price or result in fluctuations in the price or trading volume of our common stock include, but are not limited to, those listed elsewhere in this "Risk Factors" section and the following, some of which are beyond our control regardless of our actual operating performance:

- actual or anticipated quarterly variations in operational results and reactions to earning releases or other presentations by company executives;
- failure to meet the expectations of securities analysts and investors;
- · rating agency credit rating actions;
- the contents of published research reports about us or our industry or the failure of securities analysts to cover our common stock;
- any increased indebtedness we may incur in the future;
- actions by institutional stockholders;
- speculation or reports by the press or the investment community with respect to us or our industry in general;

- increases in market interest rates that may lead purchasers of our shares to demand a higher yield;
- · changes in our capital structure;
- announcements of dividends;
- additional future sales of our common stock by us, the Principal Stockholders or members of our management;
- announcements of technological innovations or new services by us or our competitors or new entrants into the industry;
- announcements by us, our competitors or vendors of significant contracts, acquisitions, joint marketing relationships, joint ventures or capital commitments:
- loss of a major travel supplier or global travel agency subscriber;
- changes in the status of intellectual property rights;
- third-party claims or proceedings against us or adverse developments in pending proceedings;
- additions or departures of key personnel;
- · changes in applicable laws and regulations;
- negative publicity for us, our business or our industry;
- · changes in expectations or estimates as to our future financial performance or market valuations of competitors, customers or travel suppliers;
- results of operations of our competitors; and
- general market, political and economic conditions, including any such conditions and local conditions in the markets in which our customers are located.

Volatility in our stock price could also make us less attractive to certain investors, and/or invite speculative trading in our common stock or debt instruments.

In addition, securities exchanges, and in particular the NASDAQ, have experienced extreme price and volume fluctuations that have affected and continue to affect the market prices of equity securities of many technology companies. In the past, stockholders have instituted securities class action litigation following periods of market volatility. If we were involved in securities litigation, we could incur substantial costs and our resources and the attention of management could be diverted from our business.

Maintaining and improving our financial controls and the requirements of being a public company may strain our resources, divert management's attention and affect our ability to attract and retain qualified board members.

As a public company, we are subject to the reporting requirements of the Securities Exchange Act of 1934 (the "Exchange Act"), the Sarbanes-Oxley Act of 2002 (the "Sarbanes-Oxley Act"), the Dodd-Frank Wall Street Reform and Consumer Protection Act of 2010 (the "Dodd-Frank Act") and the NASDAQ rules. Following our initial public offering, the requirements of these rules and regulations have increased and will continue to significantly increase our legal and financial compliance costs, including costs associated with the hiring of additional personnel, making some activities more difficult, time-consuming or costly, and may also place undue strain on our personnel, systems and resources. The Exchange Act requires, among other things, that we file annual, quarterly and current reports with respect to our business and financial condition.

The Sarbanes-Oxley Act requires, among other things, that we maintain disclosure controls and procedures and internal control over financial reporting. Ensuring that we have adequate internal financial and accounting

controls and procedures in place is a costly and time-consuming effort that needs to be re-evaluated frequently. We have documented our internal controls and are in the process of testing these controls in order to comply with the requirements of Section 404 of the Sarbanes-Oxley Act ("Section 404"). Section 404 will require that we evaluate our internal control over financial reporting to enable management to report on, and our independent auditors to audit as of the end of our fiscal year ended December 31, 2015, the effectiveness of those controls. Both we and our independent registered public accounting firm will be testing our internal controls in connection with the Section 404 requirements and could, as part of that documentation and testing, identify material weaknesses, significant deficiencies or other areas for further attention or improvement.

Implementing any appropriate changes to our internal controls may require specific compliance training for our directors, officers and employees, require the hiring of additional finance, accounting and other personnel, entail substantial costs to modify our existing accounting systems, and take a significant period of time to complete. Such changes may not, however, be effective in maintaining the adequacy of our internal controls, and any failure to maintain that adequacy, or consequent inability to produce accurate financial statements on a timely basis, could increase our operating costs and could materially impair our ability to operate our business. Moreover, adequate internal controls are necessary for us to produce reliable financial reports and are important to help prevent fraud. As a result, our failure to satisfy the requirements of Section 404 on a timely basis could result in the loss of investor confidence in the reliability of our financial statements, which in turn could cause the market value of our common stock to decline.

Various rules and regulations applicable to public companies make it more difficult and more expensive for us to maintain directors' and officers' liability insurance, and we may be required to accept reduced coverage or incur substantially higher costs to maintain coverage. If we are unable to maintain adequate directors' and officers' liability insurance, our ability to recruit and retain qualified officers and directors, especially those directors who may be deemed independent for purposes of the NASDAQ rules, will be significantly curtailed.

Concentration of ownership among our Principal Stockholders may prevent new investors from influencing significant corporate decisions and may result in conflicts of interest.

As of January 15, 2015, our Principal Stockholders own, in the aggregate, approximately 79.4% of our outstanding common stock and, upon completion of this offering, the Principal Stockholders will own, in the aggregate, approximately 71.9% of our outstanding common stock, assuming no exercise of the underwriters' option to purchase additional shares from the Principal Stockholders. Pursuant to the Stockholders' Agreement the Silver Lake Funds and the TPG Funds have the right to designate for nomination two directors and three directors, respectively, which collectively will represent a majority of the members of our board of directors. In addition, the Silver Lake Funds and the TPG Funds also jointly have the right to designate for nomination in the future, in connection with the expansion of our board of directors by one member, one additional director, defined herein as the Joint Designee, who must qualify as independent under the NASDAO rules and must meet the independence requirements of Rule 10A-3 of the Exchange Act so long as they collectively own at least 10% of their collective Closing Date Shares (as defined in "Certain Relationships and Related Party Transactions-Stockholders' Agreement"). As a result, the Principal Stockholders are and, following completion of this offering, will continue to be, able to exercise significant influence over all matters requiring stockholder approval, including: the election of directors; approval of mergers or a sale of all or substantially all of our assets and other significant corporate transactions; and the amendment of our Certificate of Incorporation and our Bylaws (each as defined in "Description of Capital Stock"). This concentration of influence may delay, deter or prevent acts that would be favored by our other stockholders, who may have interests different from those of our Principal Stockholders. For example, our Principal Stockholders could delay or prevent an acquisition or merger deemed beneficial to other stockholders, or seek to cause us to take courses of action that, in their judgment, could enhance their investment in us, but which might involve risks to our other stockholders or adversely affect us or our other stockholders, including investors in this offering. Our Principal Stockholders may be able to cause or prevent a change in control of us or a change in the composition of our board of directors and could preclude any unsolicited acquisition of us. This may have the effect of delaying, preventing or deterring a change in control. In addition, this significant

concentration of share ownership may adversely affect the trading price of our common stock because investors often perceive disadvantages in owning common stock in companies with Principal Stockholders.

We are and, upon completion of this offering, will continue to be a "controlled company" within the meaning of the NASDAQ rules and, as a result, we qualify for exemptions from certain corporate governance requirements. You may not have the same protections afforded to stockholders of companies that are subject to such requirements.

Because the Principal Stockholders own a majority of our outstanding common stock, we are and, upon completion of this offering, will continue to be a "controlled company" as that term is set forth in the NASDAQ rules. Under these rules, a company of which more than 50% of the voting power is held by another person or group of persons acting together is a "controlled company" and may elect not to comply with certain NASDAQ rules regarding corporate governance, including:

- the requirement that a majority of our board of directors consist of independent directors;
- the requirement that our governance and nominating committee be composed entirely of independent directors; and
- the requirement that our compensation committee be composed entirely of independent directors with a written charter addressing the committee's purpose and responsibilities.

As a result, we may not have a majority of independent directors and our governance and nominating committee and compensation committee may not consist entirely of independent directors. See "Management and Board of Directors—Board Composition" and "Management and Board of Directors—Committees of the Board of Directors" for a description of the current composition of our board of directors and each of our committees. As a result, you may not have the same protections afforded to stockholders of companies that are subject to all of the NASDAQ rules regarding corporate governance. Our status as a controlled company could make our common stock less attractive to some investors or otherwise harm our stock price.

Future issuances of debt or equity securities by us may adversely affect the market price of our common stock.

As of January 15, 2015, we have an aggregate of 697,554,321 shares of common stock authorized but unissued and not reserved for issuance under our incentive plans. We may issue all of these shares of common stock without any action or approval by our stockholders, subject to certain exceptions.

In the future, we may attempt to obtain financing or to increase further our capital resources by issuing additional shares of our common stock or offering debt or other equity securities, including commercial paper, medium-term notes, senior or subordinated notes, debt securities convertible into equity or shares of preferred stock. Future acquisitions could require substantial additional capital in excess of cash from operations. We would expect to finance the capital required for acquisitions through a combination of additional issuances of equity, corporate indebtedness, asset-backed acquisition financing and/or cash from operations. In addition, we also expect to issue additional shares in connection with exercise of our stock options under our incentive plans.

Issuing additional shares of our common stock or other equity securities or securities convertible into equity for financing or in connection with our incentive plans, acquisitions or otherwise may dilute the economic and voting rights of our existing stockholders or reduce the market price of our common stock or both. Upon liquidation, holders of our debt securities and preferred shares, if issued, and lenders with respect to other borrowings would receive a distribution of our available assets prior to the holders of our common stock. Debt securities convertible into equity could be subject to adjustments in the conversion ratio pursuant to which certain events may increase the number of equity securities issuable upon conversion. Preferred shares, if issued, could have a preference with respect to liquidating distributions or a preference with respect to dividend payments that

could limit our ability to pay dividends to the holders of our common stock. Our decision to issue securities in any future offering will depend on market conditions and other factors beyond our control, which may adversely affect the amount, timing or nature of our future offerings. Thus, holders of our common stock bear the risk that our future offerings may reduce the market price of our common stock and dilute their stockholdings in us. See "Description of Capital Stock."

The market price of our common stock could decline due to the large number of outstanding shares of our common stock eligible for future sale.

Sales of substantial amounts of our common stock in the public market in future offerings, or the perception that these sales could occur, could cause the market price of our common stock to decline. These sales could also make it more difficult for us to sell equity or equity-related securities in the future, at a time and price that we deem appropriate. In addition, the additional sale of our common stock by our officers, directors and Principal Stockholders in the public market, or the perception that such sales may occur, could cause the market price of our common stock to decline. All of the shares of common stock sold by the Selling Stockholders in this offering will be freely tradable without restriction or further registration under the Securities Act. See "Shares Eligible for Future Sale" for a more detailed description of the restrictions on selling shares of our common stock after this offering.

We may issue shares of our common stock or other securities from time to time as consideration for, or to finance, future acquisitions and investments or for other capital needs. We cannot predict the size of future issuances of our shares or the effect, if any, that future sales and issuances of shares would have on the market price of our common stock. If any such acquisition or investment is significant, the number of shares of common stock or the number or aggregate principal amount, as the case may be, of other securities that we may issue may in turn be substantial and may result in additional dilution to our shareholders. We may also grant registration rights covering shares of our common stock or other securities that we may issue in connection with any such acquisitions and investments.

We, each of our executive officers, directors and the Selling Stockholders have agreed with the underwriters not to transfer or dispose of, directly or indirectly, any shares of common stock or any securities convertible into or exercisable or exchangeable for shares of common stock, for a period of 90 days after the date of this prospectus, except for certain limited exceptions. See "Underwriting (Conflicts of Interest)." Approximately 72.2% of outstanding shares of our common stock or 71.1% of outstanding shares of our common stock if the underwriters' option to purchase additional shares from the Principal Stockholders is fully exercised, are subject to these lock-up agreements.

After the expiration of the 90-day lock-up period under the lock-up agreement these shares may be sold in the public market, subject to prior registration or qualification for an exemption from registration, including, in the case of shares held by affiliates, compliance with the volume restrictions and other securities laws. See "Shares Eligible for Future Sale" for a more detailed description of the restrictions on selling shares of our common stock after this offering. To the extent that any of these stockholders sell, or indicate an intent to sell, substantial amounts of our common stock in the public market after the contractual lock-ups and other legal restrictions on resale discussed in this prospectus lapse, the trading price of our common stock could decline significantly.

Goldman, Sachs & Co., on behalf of the underwriters, may, in its sole discretion, release all or some portion of the shares subject to the 90-day lock-up agreements prior to expiration of such period. However, any such release by Goldman, Sachs & Co. would not impact the transfer restrictions in the Management Stockholders' Agreement as described below, to the extent they have not been waived.

Pursuant to the Management Stockholders' Agreement (as defined in "Certain Relationships and Related Party Transactions—Management Stockholders' Agreement"), certain stockholders, which group of stockholders

excludes our Principal Stockholders, have agreed not to transfer, sell, assign, pledge, hypothecate or encumber any of the shares of common stock then-currently owned by such stockholder (which can be waived by us at our option at any time), subject to certain limited exceptions, at any time prior to the termination of such Management Stockholders' Agreement. The restrictions on transfer have been waived with effect from October 14, 2014 for certain of our former employees who are party to the Management Stockholders' Agreement holding approximately 3 million shares of common stock and 2 million stock options and with effect from November 21, 2014 for certain of our current and former employees who are party to the Management Stockholders' Agreement holding approximately 1.3 million shares of common stock and 4.2 million stock options. In addition, the Management Stockholders' Agreement provides these stockholders with piggyback registration rights to participate on a pro rata basis in any registered offering in which the TPG Funds or the Silver Lake Funds are registering shares of common stock. Except with respect to the piggyback registration rights described immediately prior, the Management Stockholders' Agreement terminates if our common stock is registered and if at least 20% of our total outstanding common stock trades regularly in, on or through the facilities of a securities exchange and/or inter-dealer quotation system or any designated offshore securities market, which conditions are expected to be met in connection with the completion of this offering, assuming the Selling Stockholders sell at least 5,415,142 shares. If the Management Stockholders' Agreement does not terminate, the transfer restrictions contained therein would continue to be applicable except to the extent they are waived.

To the extent that any of these stockholders sell, or indicate an intent to sell, substantial amounts of our common stock in the public market the trading price of our common stock could decline significantly.

Certain provisions of our Stockholders' Agreement, our Certificate of Incorporation, our Bylaws and Delaware law could hinder, delay or prevent a change in control of us that you might consider favorable, which could also adversely affect the price of our common stock.

Certain provisions under our Stockholders' Agreement, our Certificate of Incorporation, our Bylaws and Delaware law could discourage, delay or prevent a transaction involving a change in control of our company, even if doing so would benefit our stockholders. These provisions include:

- a classified board of directors with three classes so that not all members of our board of directors are elected at one time;
- the sole ability of the then-current member of the board of directors to fill a vacancy created by the expansion of the board of directors;
- a provision permitting stockholders to act by written consent only until such time as the Principal Stockholders cease to beneficially own, collectively, more than 40% of our outstanding shares entitled to vote generally in the election of directors;
- a provision prohibiting stockholders from calling a special meeting, provided, however, at any time when the Principal Stockholders beneficially own, collectively, at least 40% of our outstanding shares entitled to vote generally in the election of directors, special meetings of our stockholders may be called by the board of directors or the chairman of the board of directors at the request of either the Silver Lake Funds or the TPG Funds;
- a provision requiring approval of 75% of all outstanding shares entitled to vote generally in the election of directors in order to amend or repeal certain provisions in the Certificate of Incorporation and the Bylaws;
- the requirement that our directors may be removed only for cause by the affirmative vote of at least 75% of our outstanding shares entitled to vote generally in the election of directors; provided, however, at any time when the Principal Stockholders beneficially own, collectively, at least 40% of our outstanding shares entitled to vote generally in the election of directors may be removed with or without cause by a vote of a majority of all outstanding shares entitled to vote generally in the election of directors;

- advance notice requirements for nominations for elections to our board of directors or for proposing matters that can be acted upon by stockholders at our stockholder meetings;
- the ability of our board of directors to issue new series of, and designate the terms of, preferred stock, without stockholder approval, which could be used to, among other things, institute a rights plan that would have the effect of significantly diluting the stock ownership of a potential hostile acquirer, likely preventing acquisitions that have not been approved by our board of directors;
- our opting to have the provisions of Section 203 of the DGCL (as defined in "Description of Capital Stock"), which regulates business combinations with "interested stockholders," apply to us after the first date on which each of the Principal Stockholders and their affiliates no longer meets the requirements to be an "interested stockholder" as defined by Section 203 of the DGCL, but excluding for purposes thereof, clause (ii) of such definition of "interested stockholder";
- certain rights of our Principal Stockholders with respect to the designation of directors for nomination and election to our board of directors, including the ability to appoint members to each board committee; and
- provisions prohibiting cumulative voting.

Anti-takeover provisions could substantially impede the ability of public stockholders to benefit from a change in control or change of our management and board of directors and, as a result, may adversely affect the market price of our common stock and your ability to realize any potential change of control premium. These provisions could also discourage proxy contests and make it more difficult for you and other stockholders to elect directors of your choosing and to cause us to take other corporate actions you desire. Because our board of directors is responsible for appointing the members of our management team, these provisions could in turn affect any attempt to replace current members of our management team. As a result, efforts by stockholders to change the direction or management of the company may be unsuccessful. See "Description of Capital Stock" for additional information regarding the provisions included in our Certificate of Incorporation and our Bylaws.

Our ability to pay regular dividends to our stockholders is subject to the discretion of our board of directors and may be limited by our holding company structure and applicable provisions of Delaware law.

We intend to continue to pay quarterly cash dividends on our common stock. However, our board of directors may, in its sole discretion, change the amount or frequency of dividends or discontinue the payment of dividends entirely. In addition, because we are a holding company with no material direct operations, we are dependent on loans, dividends and other payments from our operating subsidiaries to generate the funds necessary to pay dividends on our common stock. We expect to cause our subsidiaries to make distributions to us in an amount sufficient for us to pay dividends. However, their ability to make such distributions will be subject to their operating results, cash requirements and financial condition, the applicable provisions of Delaware law that may limit the amount of funds available for distribution and our ability to pay cash dividends, compliance with covenants and financial ratios related to existing or future indebtedness, including under our Credit Facility and the 2019 Notes, and other agreements with third parties. In addition, each of the companies in our corporate chain must manage its assets, liabilities and working capital in order to meet all of its cash obligations, including the payment of dividends or distributions. As a consequence of these various limitations and restrictions, we may not be able to make, or may have to reduce or eliminate, the payment of dividends on our common stock. Any change in the level of our dividends or the suspension of the payment thereof could adversely affect the market price of our common stock.

Certain of our stockholders have the right to engage or invest in the same or similar businesses as us.

Our Principal Stockholders have other investments and business activities in addition to their ownership of us. Under our Certificate of Incorporation, the Principal Stockholders have the right, and have no duty to abstain

from exercising such right, to engage or invest in the same or similar businesses as us or which we propose to engage, including those lines of business deemed to be competing with us, do business with any of our clients, customers or suppliers or employ or otherwise engage any of our officers, directors or employees. If the Principal Stockholders or any of their officers, directors or employees acquire knowledge of a potential transaction that could be a corporate opportunity, they have, to the fullest extent permitted by applicable law, no duty to offer or communicate such corporate opportunity to us, our stockholders or our affiliates even if it is a corporate opportunity that we might reasonably have pursued. This may cause the strategic interests of our Principal Stockholders to differ from, and conflict with, the interests of our company and of our other shareholders in material respects.

Conflicts of interest may exist with respect to certain underwriters of this offering.

Affiliates of Goldman, Sachs & Co., Merrill Lynch, Pierce, Fenner & Smith Incorporated, Deutsche Bank Securities Inc., Morgan Stanley & Co. LLC, Mizuho Securities USA Inc. and Natixis Securities Americas LLC, each an underwriter of this offering, are lenders under our \$405 million Revolver (as defined in "Description of Certain Indebtedness"). Furthermore, affiliates of Goldman, Sachs & Co., Merrill Lynch, Pierce, Fenner and Smith Incorporated, Deutsche Bank Securities Inc. and Jefferies LLC, each an underwriter of this offering, are lenders under our \$1,775 million Term Loan B (as defined in "Description of Certain Indebtedness"). In addition, affiliates of Goldman, Sachs & Co., Merrill Lynch, Pierce, Fenner & Smith Incorporated, are lenders under our \$425 million Term Loan C (as defined in "Description of Certain Indebtedness"). Lastly, affiliates of Goldman, Sachs & Co., Merrill Lynch, Pierce, Fenner & Smith Incorporated and Deutsche Bank Securities Inc., each an underwriter of this offering, are lenders under our \$350 Incremental Term Loan Facility (as defined in "Description of Certain Indebtedness").

In addition, the TPG Funds are affiliates of TPG Capital BD, LLC, an underwriter in its offering, and they will receive more than 5% of the net proceeds of this offering, based upon an assumed public offering price of \$20.43 per share, the last reported closing price of our common stock on NASDAQ on January 30, 2015. As a result, conflicts of interest could exist because affiliates of TPG Capital BD, LLC could receive proceeds in this offering in addition to the underwriting discounts and commission described in this prospectus. See "Underwriting (Conflict of Interest)."

CAUTIONARY NOTE REGARDING FORWARD-LOOKING STATEMENTS

Some of the statements contained in this prospectus constitute forward-looking statements. Forward-looking statements relate to expectations, beliefs, projections, future plans and strategies, anticipated events or trends and similar expressions concerning matters that are not historical facts, such as statements regarding our future financial condition or results of operations, our prospects and strategies for future growth, the development and introduction of new products, and the implementation of our marketing and branding strategies. In many cases, you can identify forward-looking statements by terms such as "may," "will," "should," "expects," "plans," "anticipates," "believes," "estimates," "predicts," "potential" or the negative of these terms or other comparable terminology.

The forward-looking statements contained in this prospectus are based on our current expectations and assumptions regarding our business, the economy and other future conditions and are subject to risks, uncertainties and changes in circumstances that may cause events or our actual activities or results to differ significantly from those expressed in any forward-looking statement. Although we believe that the expectations reflected in the forward-looking statements are reasonable, we cannot guarantee future events, results, actions, levels of activity, performance or achievements. Readers are cautioned not to place undue reliance on these forward-looking statements. A number of important factors could cause actual results to differ materially from those indicated by the forward-looking statements, including, but not limited to, those factors described in "Risk Factors" and "Management's Discussion and Analysis of Financial Condition and Results of Operations." These factors include, without limitation, economic, business, competitive, market and regulatory conditions and the following:

- factors affecting transaction volumes in the global travel industry, particularly air travel transaction volumes, including global and regional
 economic and political conditions, financial instability or fundamental corporate changes to travel suppliers, natural or man-made disasters, safety
 concerns or changes to regulations governing the travel industry;
- our ability to renew existing contracts or to enter into new contracts with travel supplier and buyer customers, third-party distributor partners and joint ventures on economically favorable terms or at all;
- our Travel Network business' exposure to pricing pressures from travel suppliers and its dependence on relationships with several large travel buyers;
- the fact that travel supplier customers may experience financial instability, consolidate with one another, pursue cost reductions, change their distribution model or experience other changes adverse to us;
- travel suppliers' use of alternative distribution models, such as direct distribution channels, technological incompatibilities between suppliers' travel content and our GDS, and the diversion of consumer traffic to other channels;
- our reliance on third-party distributors and joint ventures to extend our GDS services to certain regions, which exposes us to risks associated with lack of direct management control and potential conflicts of interest;
- competition in the travel distribution market from other GDS providers, direct distribution by travel suppliers and new entrants or technologies that could challenge the existing GDS business model;
- potential negative impact of competition from other third-party solutions providers and from new participants entering the solutions market on our ability to maintain and grow our Airline and Hospitality Solutions business;
- systems and infrastructure failures or other unscheduled shutdowns or disruptions, including those due to natural disasters or cybersecurity attacks:
- security breaches occurring at our facilities or with respect to our infrastructure, resulting from physical break-ins; computer viruses, attacks by hackers or similar distributive problems;

- potential failure to successfully implement software solutions, which could result in damage to our reputation;
- availability and performance of information technology services provided by third parties, such as HP, which manages a significant portion of our systems;
- our ability to adapt to technological developments or the evolving competitive landscape by introducing relevant new technologies, products and services:
- risks associated with our use of open source software, including the possible future need to acquire licenses from third parties or re-engineer our solutions;
- the potential failure to recruit, train and retain key technical employees and senior management;
- risks associated with operating as a global business in multiple countries and in multiple currencies;
- our business being harmed by adverse global and regional economic and political conditions, particularly, given our geographic concentration, those that may adversely affect business and leisure travel originating in, or travel to, the United States and Europe;
- risks associated with acquisitions, divestitures, investments and strategic alliances;
- risks associated with the value of our brand, which may be damaged by a number of factors, some of which are out of our control;
- adverse outcomes in our legal proceedings, including our litigation with US Airways or the antitrust investigation by the U.S. Department of Justice, whether in the form of money damages or injunctive relief that could force changes to the way we operate our GDS;
- our ability to protect and maintain our information technology and intellectual property rights, as well as defend against potential infringement claims against us, and the associated costs;
- the possibility that we may have insufficient insurance to cover our liability for pending litigation claims or future claims, which could expose us to significant liabilities;
- defects in our products resulting in significant warranty liabilities or product liability claims, for which we may have insufficient product liability insurance to pay material uninsured claims;
- our failure to comply with regulations that are applicable to us or any unfavorable changes in, or the enactment of, laws, rules or regulations applicable to us;
- liabilities arising from our collection, processing, storage, use and transmission of personal data resulting from conflicting legal requirements, governmental regulation or security breaches, including compliance with payment card industry regulations;
- the fact that we may have higher than anticipated tax liabilities, our use of federal net operating losses may be subject to limitations on their use in the future and payments under our tax receivable agreement;
- the fact that our pension plan is currently underfunded and we may need to make significant cash contributions to our pension plan in the future, which could reduce the cash available for our business;
- our significant amount of long-term indebtedness and the related restrictive covenants in the agreements governing our indebtedness;
- risks associated with maintaining and improving our financial controls and the requirements of being a public company may strain our resources, divert management's attention and affect our ability to attract and retain qualified board members;
- the fact that our Principal Stockholders have and, upon completion of this offering, will continue to have significant influence over us and key
 decisions about our business, which may prevent new investors from influencing significant corporate decisions and result in conflicts of interest;

- the fact that we qualify and, upon completion of this offering, will continue to qualify as a "controlled company" within the meaning of the NASDAQ rules and, therefore we also qualify and, upon completion of this offering, will continue to qualify to be exempt from certain corporate governance requirements; and
- other risks and uncertainties, including those listed in the "Risk Factors" section.

These statements are based on current plans, estimates and projections, and therefore you should not place undue reliance on them. Forward-looking statements speak only as of the date they are made, and we undertake no obligation to update them publicly in light of new information or future events.

You should carefully consider the risks specified in the "Risk Factors" section of this prospectus and subsequent public statements or reports filed with or furnished to the Securities and Exchange Commission (the "SEC"), before making any investment decision with respect to our common stock. If any of these trends, risks or uncertainties actually occurs or continues, our business, financial condition or results of operations could be materially adversely affected, the trading prices of our common stock could decline and you could lose all or part of your investment. All forward-looking statements attributable to us or persons acting on our behalf are expressly qualified in their entirety by this cautionary statement.

METHOD OF CALCULATION

The "GDS-processed air bookings" share figures in this prospectus are calculated based on the total number of air bookings processed through the three GDSs, specifically Sabre, Amadeus, and Travelport (including the Worldspan, Galileo and Apollo systems). Measurements of such GDS-processed air bookings are based primarily on Marketing Information Data Tapes and are supplemented with other transaction data and estimates that we believe provide a more accurate measure of GDS-processed air bookings. Because GDSs generally process air bookings for their joint venture partners and/or share in the economics of their joint venture partners' travel transactions, we include the GDS-processed air booking volumes of each GDS's joint venture partners in the GDS-processed air bookings share calculations. For example, GDS-processed air bookings from Abacus and INFINI Travel Information, Inc. ("Infini") are included in our GDS-processed air bookings volume and our estimate of GDS-processed air bookings from Topas, Amadeus' Korean joint venture partner, is included in the Amadeus GDS-processed air bookings volume.

Based on our internal estimates, we believe GDS-processed air bookings comprise approximately 75% of total air bookings processed through third-party distribution systems in 2013, with the remaining 25% comprised of air bookings processed through regional distribution systems that are not joint venture partners of one of the three GDSs. Due to the lack of available industry information on the number of air bookings processed by such regional distribution systems and through direct distribution channels we use the number of GDS-processed air bookings as a proxy for the number of overall industry air bookings. Similarly, we believe industry air bookings share is a good proxy for overall GDS share in our Travel Network business because air bookings comprise the vast majority of the total bookings of the three GDSs.

The GDS-processed air bookings used for GDS-processed air bookings share calculations do not necessarily correspond to the number of bookings billed by each GDS provider because not all processed bookings are billed due to the fact that each GDS provider has a different policy (often varying by region and supplier) as to which transactions processed through its GDS platform are billed.

The regional air bookings share figures in this prospectus are calculated based on the total number of GDS-processed air bookings in each of the following four regions, with key countries or sub-regions identified:

- North America: United States and Canada;
- Latin America: Mexico, South America, Central America and the Caribbean;
- · APAC: India, Australia, South Korea, Japan, Taiwan, Hong Kong, Singapore, Thailand, Malaysia, Pakistan, Philippines, and New Zealand; and
- EMEA: Germany, United Kingdom, France, Italy, Spain, Saudi Arabia, Russian Federation, Sweden, Norway, United Arab Emirates, Netherlands, Greece, Switzerland, South Africa, Denmark, Israel, Finland, Ukraine, and Belgium (a subgroup of which is defined as MEA: Saudi Arabia, United Arab Emirates, South Africa and Israel).

The hospitality CRS hotel room share figures in this prospectus are calculated based on data for hotel rooms serviced by third-party CRS providers and processed through our GDS. We estimate that approximately a quarter of global hotel properties are available through our GDS and believe this data to be the best available representation of the hotel market due to the lack of comprehensive industry data. Using this data, we compute CRS hotel room share based on total hotel room capacity hosted by the various third-party hospitality CRS providers. We believe this to be the most reliable measure of market share available to us. However, this metric is one we have only recently begun to measure and represents a snapshot in time, which prevents it from being able to convey a trend in market share over time. Therefore, we also include information in this prospectus regarding third-party hospitality CRS bookings share of our GDS because that data is more consistently available for historical periods. Using our GDS data, we compute third-party hospitality CRS bookings share based on total bookings by the various third-party hospitality CRS providers over time. Though we believe third-party

hospitality CRS room share to be a more accurate representation of market share, we believe third-party hospitality CRS bookings share is a reasonable proxy to convey changes in third-party hospitality CRS market share over time.

The "Customer Retention" rate figures in this prospectus are calculated as the aggregate of prior year revenue associated with customers that did not terminate their contract in the given year, as a percentage of the prior year revenue. Customer Retention for Travel Network is calculated based on travel agency contracts, and is measured based on revenue we earn from bookings made by those travel agencies. Customer Retention for Airline Solutions is calculated based on PBs fee-based revenue for our reservation contracts, our principal Airline Solutions offering. Customer Retention for Hospitality Solutions is based on CRS, digital marketing services and call center revenues, which represent over 90% of revenues of our Hospitality Solutions business in each period from 2011 through December 31, 2013. Customer Retention does not measure whether the revenue from any travel agency or reservations customer has increased in the given year compared to the prior year. For example, if ten travel agencies terminated their Travel Network contracts in 2013, and those travel agencies represented a combined 5% of Travel Network revenue in 2012, the Customer Retention for Travel Network in 2013 would be 95%.

The "Recurring Revenue" figures for our:

- (i) Travel Network business is comprised of transaction, subscription and other revenue that is of a recurring nature from travel suppliers and travel buyers, and excludes revenue of a non-recurring nature, such as set-up fees and shortfall payments;
- (ii) Airline Solutions business is comprised of volume-based and subscription fees and other revenue that is of a recurring nature associated with various solutions, and excludes revenue of a non-recurring nature, such as license fees and consulting fees; and
- (iii) Hospitality Solutions business is comprised of volume-based and subscription fees and other revenue that is of a recurring nature associated with various solutions, and excludes revenue of a non-recurring nature, such as set-up fees and website development fees.

Revenues in each of (i), (ii) and (iii) are tied to a travel supplier's transaction volumes rather than to its unit pricing for an airplane ticket, hotel room or other travel product. However, this revenue is not generally contractually committed to recur annually under our agreements with our travel suppliers. As a result, our Recurring Revenue is highly dependent on the global travel industry and directly correlates with global travel, tourism and transportation transaction volumes. See "Risk Factors—Risks Related to Our Business and Industry—Our revenue is highly dependent on transaction volumes in the global travel industry, particularly air travel transaction volumes."

TRADEMARKS AND TRADE NAMES

We own or have rights to various trademarks, service marks and trade names that we use in connection with the operation of our business. This prospectus may also contain trademarks, service marks and trade names of third parties, which are the property of their respective owners. Our use or display of third parties' trademarks, service marks, trade names or products in this prospectus is not intended to, and does not, imply a relationship with, or endorsement or sponsorship by, us. Solely for convenience, the trademarks, service marks and trade names referred to in this prospectus may appear without the [®], TM or SM symbols, but such references are not intended to indicate, in any way, that we will not assert, to the fullest extent under applicable law, our rights or the right of the applicable licensor to these trademarks, service marks and trade names.

ClientBase, GetThere, lastminute.com, Sabre, Sabre Holdings, the Sabre logo, Sabre AirCentre, Sabre Airline Solutions, Sabre AirVision, Sabre Hospitality Solutions, Sabre Red, Sabre Travel Network, SabreSonic, TripCase, TruTrip and our other registered or common law trademarks, service marks or trade names appearing in this prospectus are the property of Sabre.

NON-GAAP FINANCIAL MEASURES

We have included financial measures compiled in accordance with GAAP and certain non-GAAP financial measures in this registration statement, of which this prospectus forms a part, including Adjusted Revenue, Adjusted Gross Margin, Adjusted Net Income, Adjusted EBITDA, Adjusted Capital Expenditures, Free Cash Flow, Adjusted Free Cash Flow and ratios based on these financial measures.

We define Adjusted Revenue as revenue adjusted for the amortization of Expedia SMA incentive payments, which are recorded as a reduction to revenue and are being amortized over the non-cancellable term of the Expedia SMA contract (see Note 3, Restructuring Charges, to our unaudited consolidated financial statements included elsewhere in this prospectus).

We define Adjusted Gross Margin as operating income (loss) adjusted for selling, general and administrative expenses, impairments, depreciation and amortization, amortization of upfront incentive consideration, restructuring and other costs, litigation and taxes, including penalties, stock-based compensation and amortization of Expedia SMA incentive payments. The definition of Adjusted Gross Margin was revised in the first quarter of 2014 to adjust for restructuring and other costs, litigation and taxes, including penalties and stock-based compensation included in cost of revenue which differs from Adjusted Gross Margin presented in our prospectus filed with the SEC pursuant to Rule 424(b) under the Securities Act on April 17, 2014. Adjusted Gross Margin for the prior year periods has been recast to conform to our revised definition.

We define Adjusted Net Income as income (loss) from continuing operations adjusted for impairment, acquisition related amortization expense, loss (gain) on sale of business and assets, loss on extinguishment of debt, other expense (income), net, restructuring and other costs, litigation and taxes, including penalties, stock-based compensation, management fees, amortization of Expedia SMA incentive payments and tax impact of net income adjustments.

We define Adjusted EBITDA as Adjusted Net Income adjusted for depreciation and amortization of property and equipment, amortization of capitalized implementation costs, amortization of upfront incentive consideration, interest expense, net, and remaining (benefit) provision for income taxes. This Adjusted EBITDA metric differs from (i) the EBITDA metric referenced in the section entitled "Management's Discussion and Analysis of Financial Condition and Results of Operations—Liquidity and Capital Resources—Senior Secured Credit Facilities", which is calculated for the purposes of compliance with our debt covenants, and (ii) the Pre-VCP/EIP EBITDA and EBITDA metrics referenced in the section entitled "Compensation Discussion and Analysis", which are calculated for the purposes of our annual incentive compensation program and performance-based awards, respectively.

We define Adjusted Capital Expenditures as additions to property and equipment and capitalized implementation costs during the period presented.

We define Free Cash Flow as cash provided by operating activities less cash used in additions to property and equipment. We define Adjusted Free Cash Flow as Free Cash Flow plus the cash flow effect of restructuring and other costs, litigation settlement and tax payments for certain items, other litigation costs, management fees and the Travelocity working capital impact from the Expedia SMA and the sale of TPN (see "Management's Discussion and Analysis of Financial Condition and Results of Operations—Factors Affecting our Results and Comparability—Travelocity").

These non-GAAP financial measures are key metrics used by management and our board of directors to monitor our ongoing core operations because historical results have been significantly impacted by events that are unrelated to our core operations as a result of changes to our business and the regulatory environment. We believe that these non-GAAP financial measures are used by investors, analysts and other interested parties as measures of financial performance and to evaluate our ability to service debt obligations, fund capital

expenditures and meet working capital requirements. Adjusted Capital Expenditures includes cash flows used in investing activities, for property and equipment, and cash flows used in operating activities, for capitalized implementation costs. Our management uses this combined metric in making product investment decisions and determining development resource requirements. We also believe that Adjusted Gross Margin, Adjusted Net Income, Adjusted EBITDA and Adjusted Capital Expenditures assist investors in company-to-company and period-to-period comparisons by excluding differences caused by variations in capital structures (affecting interest expense), tax positions and the impact of depreciation and amortization expense. In addition, amounts derived from Adjusted EBITDA are a primary component of certain covenants under our senior secured credit facilities.

Adjusted Revenue, Adjusted Gross Margin, Adjusted Net Income, Adjusted EBITDA, Adjusted Capital Expenditures, Free Cash Flow, Adjusted Net Income, Adjusted EBITDA, Adjusted Gross Margin, Adjusted Net Income, Adjusted EBITDA, Adjusted Capital Expenditures, Free Cash Flow, Adjusted Free Cash Flow and ratios based on these financial measures have important limitations as analytical tools, and should not be viewed in isolation and do not purport to be alternatives to net income as indicators of operating performance or cash flows from operating activities as measures of liquidity. Adjusted Revenue, Adjusted Gross Margin, Adjusted Net Income, Adjusted EBITDA, Adjusted Capital Expenditures, Free Cash Flow, Adjusted Free Cash Flow and ratios based on these financial measures exclude some, but not all, items that affect net income or cash flows from operating activities and these measures may vary among companies. Our use of Adjusted Revenue, Adjusted Gross Margin, Adjusted Net Income, Adjusted EBITDA, Adjusted Capital Expenditures, Free Cash Flow, Adjusted Free Cash Flow has limitations as an analytical tool, and you should not consider them in isolation or as substitutes for analysis of our results as reported under GAAP. Some of these limitations are:

- although depreciation and amortization are non-cash charges, the assets being depreciated and amortized may have to be replaced in the future, and Adjusted Gross Margin and Adjusted EBITDA do not reflect cash requirements for such replacements;
- · Adjusted Net Income and Adjusted EBITDA do not reflect changes in, or cash requirements for, our working capital needs;
- Adjusted EBITDA does not reflect the interest expense or the cash requirements necessary to service interest or principal payments on our indebtedness;
- Adjusted EBITDA does not reflect tax payments that may represent a reduction in cash available to us;
- Free Cash Flow and Adjusted Free Cash Flow do not reflect the cash requirements necessary to service the principal payments on our indebtedness;
- Free Cash Flow and Adjusted Free Cash Flow do not reflect payments related to restructuring, litigation, management fees and Travelocity
 working capital which reduced the cash available to us;
- Free Cash Flow and Adjusted Free Cash Flow remove the impact of accrual-basis accounting on asset accounts and non-debt liability accounts; and
- other companies, including companies in our industry, may calculate Adjusted Revenue, Adjusted Gross Margin, Adjusted Net Income, Adjusted EBITDA, Adjusted Capital Expenditures, Free Cash Flow or Adjusted Free Cash Flow differently, which reduces their usefulness as comparative measures.

See "Summary Historical and Pro Forma Consolidated Financial and Other Data," "Selected Historical Consolidated Financial Data" and "Management's Discussion and Analysis of Financial Condition and Results of Operations" for definitions of non-GAAP financial measures used in this prospectus and reconciliations thereof to the most directly comparable GAAP measures.

MARKET AND INDUSTRY DATA AND FORECASTS

This prospectus includes industry data and forecasts that we obtained from industry publications and surveys, public filings and internal company sources. Statements as to our ranking, market position and market estimates are based on independent industry publications, government publications, third-party forecasts and management's estimates and assumptions about our markets and our internal research. We have included explanations of certain internal estimates and related methods provided in this prospectus along with these estimates. See "Business" and "Management's Discussion and Analysis of Financial Condition and Results of Operations." While we are not aware of any misstatements regarding our market, industry or similar data presented herein, such data involve risks and uncertainties and are subject to change based on various factors, including those discussed in "Cautionary Note Regarding Forward-Looking Statements" and "Risk Factors" in this prospectus.

The T2RL information quoted or cited herein is the property of T2RL and is sourced from www.t2rl.net, copyright all rights reserved.

The Gartner material quoted or cited herein, (the "Gartner Material") represent(s) data, research opinion or viewpoints published, as part of a syndicated subscription service, by Gartner, Inc., and are not representations of fact. The Gartner Material speaks as of its original publication date (and not as of the date of this filing) and the opinions expressed in the Gartner Material are subject to change without notice.

The Euromonitor material quoted or cited herein, (the "Euromonitor Material") represent(s) data, research opinion or viewpoints published by Euromonitor International, LTD., and are not representations of fact. The Euromonitor Material speaks as of its original publication date (and not as of the date of this filing) and the opinions expressed in the Euromonitor Material are subject to change without notice.

USE OF PROCEEDS

The Selling Stockholders will receive all of the net proceeds from the sale of shares of our common stock offered by them pursuant to this prospectus. The aggregate proceeds to the Selling Stockholders from the sale of shares of common stock will be the purchase price of the shares of common stock less discounts and commissions, if any. We will not receive any proceeds from the sale of these shares of common stock, including from any exercise by the underwriters of their option to purchase additional shares. We will bear the costs, other than underwriting discounts and commissions and transfer taxes, associated with this offering in accordance with the Management Stockholders' Agreement and the Registration Rights Agreement (as defined below), as applicable. See "Principal and Selling Stockholders" and "Underwriting (Conflicts of Interest)."

Certain affiliates of TPG Capital BD, LLC, an underwriter in this offering, will own in excess of 10% of our issued and outstanding common stock following this offering. In addition, the TPG Funds are affiliates of TPG Capital BD, LLC and, as selling stockholders, will receive more than 5% of the net proceeds of this offering, based upon an assumed public offering price of \$20.43 per share, the last reported closing price of our common stock on NASDAQ on January 30, 2015. See Underwriting (Conflicts of Interest)."

MARKET PRICE OF OUR COMMON STOCK

Our common stock has been listed on The NASDAQ Stock Market under the symbol "SABR" since it was listed on April 17, 2014 in connection with our initial public offering. Before then, there was no public market for our common stock. The following table sets forth, for the periods indicated, the high and low sales prices of our shares of common stock as reported by The NASDAQ Stock Market:

	High	Low
Quarter ended June 30, 2014(1)	\$20.91	\$15.00
Quarter ended September 30, 2014	\$20.26	\$17.65
Quarter ended December 31, 2014	\$20.57	\$14.86

⁽¹⁾ Represents the period from April 17, 2014, the date on which our common stock first began trading on The NASDAQ Stock Market after the pricing of our initial public offering, through June 30, 2014, the end of our second fiscal quarter.

On January 30, 2015, the last reported sale price on The NASDAQ Stock Market of our common stock was \$20.43 per share. As of January 15, 2015, we had approximately 291 holders of record of our shares of common stock. A substantially greater number of shareholders are beneficial holders of our shares of common stock in "street name" through banks, brokers and other financial institutions that are record holders.

DIVIDEND POLICY

Our board of directors declared cash dividends of \$0.09 per share of our common stock, which were paid on September 16, 2014 to shareholders of record as of September 1, 2014, and on December 30, 2014 to shareholders of record as of December 15, 2014. We expect to continue to pay quarterly cash dividends on our common stock, subject to the sole discretion of our board of directors and the considerations discussed below. We intend to fund any future dividends from distributions made by our operating subsidiaries from their available cash generated from operations.

Future cash dividends, if any, will be at the discretion of our board of directors and the amount of cash dividends per share will depend upon, among other things, our future operations and earnings, capital requirements and surplus, general financial condition, contractual restrictions, number of shares of common stock outstanding and other factors the board of directors may deem relevant. The timing and amount of future dividend payments will be at the discretion of our board of directors. See "Risk Factors—Risks Related to the Offering and our Common Stock—Our ability to pay regular dividends to our stockholders is subject to the discretion of our board of directors and may be limited by our holding company structure and applicable provisions of Delaware law."

Because we are a holding company with no material direct operations, we are dependent on loans, dividends and other payments from our operating subsidiaries to generate the funds necessary to pay dividends on our common stock. Our subsidiaries are currently restricted from paying cash dividends on our common stock in certain circumstances by the covenants in our Credit Facility and in the indenture governing the 2019 Notes and may be further restricted by the terms of future debt or preferred securities.

Our dividend policy has certain risks and limitations, particularly with respect to liquidity. Although we expect to pay dividends according to our dividend policy, we may not pay dividends according to our policy, or at all, if, among other things, we do not have the cash necessary to pay our intended dividends. By paying cash dividends rather than saving or investing that cash, we risk, among other things, slowing the pace of our growth and having insufficient cash to fund our operations or unanticipated capital expenditures.

For a discussion of the application of withholding taxes on dividends, see "Material U.S. Federal Income and Estate Tax Considerations to Non-U.S. Holders."

CAPITALIZATION

The following table sets forth our cash and cash equivalents and our capitalization as of September 30, 2014 on a historical basis.

You should read the following table in conjunction with the sections titled "Summary Historical and Pro Forma Consolidated Financial and Other Data," "Selected Historical Consolidated Financial Data," "Management's Discussion and Analysis of Financial Condition and Results of Operations," "Description of Certain Indebtedness" and our financial statements and related notes included elsewhere in this prospectus.

		eptember 30, 2014 n thousands)
Cash and cash equivalents	\$	157,747
Long-term debt, including current portion:		
2019 Notes	\$	480,779
2016 Notes		392,767
Credit Facility ⁽¹⁾		2,131,681
Mortgage Facility		82,631
Total Long-term debt		3,087,858
Stockholders' equity:		
Common Stock: \$0.01 par value; 450,000,000 authorized shares; 265,224,958 and 178,633,409 shares issued,		
264,787,572 outstanding		2,652
Additional paid in capital		1,911,172
Treasury Stock, at cost, 437,386 shares		(5,297)
Retained deficit		(1,797,944)
Accumulated other comprehensive loss		(41,592)
Non-controlling interest		57
Total stockholders' equity(2)		69,048
Total capitalization	\$	3,156,906

- (1) As of September 30, 2014, we had approximately \$1,744 million, \$49 million and \$347 million outstanding under the Term Loan B, Term Loan C and Incremental Term Loan Facility, respectively. As of September 30, 2014, we had no drawn amounts outstanding under the Revolver and \$60 million outstanding under the letter of credit sub-facility, which reduces the amount available to be drawn under the Revolver.
- The outstanding share information set forth above assumes no issuance of shares of common stock reserved for issuance under our equity incentive plans. As of January 15, 2015, an aggregate of 11,847,105 shares of common stock were reserved for future issuance under the Sabre Corporation 2014 Omnibus Incentive Compensation Plan (the "2014 Omnibus Plan") which includes 2,844,254 shares of common stock that were available for future issuance under our prior equity plans. Additionally, the number of shares of common stock to be outstanding after this offering assumes:
 - no exercise of performance-based stock options outstanding under our Sovereign MEIP plan. As of January 15, 2015 there were 724,337 performance-based stock options outstanding under this plan with a weighted average exercise price of \$5.00;
 - no exercise of time based stock options outstanding under our Sovereign MEIP plan. As of January 15, 2015 there were 11,995,012 time based stock options outstanding under this plan with a weighted average exercise price of \$4.81;
 - no exercise of time based stock options outstanding under our Sovereign 2012 MEIP plan. As of January 15, 2015 there were 4,059,659 time based stock options outstanding under this plan with a weighted average exercise price of \$11.34;

- no exercise of time-based stock options outstanding under our 2014 Omnibus plan. As of January 15, 2015 there were 2,089,949 time-based stock options outstanding under this plan with a weighted average exercise price of \$16.86;
- no vesting and settlement of the 923,900 performance-based restricted stock units unvested and outstanding as of January 15, 2015 under our Sovereign 2012 MEIP plan;
- no vesting and settlement of the 110,000 restricted stock unit award, unvested and outstanding as of January 15, 2015 under our Sovereign 2012 MEIP plan;
- no vesting and settlement of the 770,569 performance-based restricted stock units unvested and outstanding as of January 15, 2015 under our 2014 Omnibus plan; and
- no vesting and settlement of the 1,622,226 restricted stock unit awards, unvested and outstanding as of January 15, 2015 under our 2014 Omnibus plan.

UNAUDITED PRO FORMA FINANCIAL INFORMATION

In the fourth quarter of 2014, we committed to a plan to divest of our Travelocity business. On January 23, 2015, we completed the sale of our Travelocity business in the United States and Canada. In addition, on December 16, 2014, we announced that we received a binding offer to acquire lastminute.com, the European portion of our Travelocity business, which is expected to be completed in the first quarter of 2015. Our Travelocity segment will have no remaining operations once the lastminute.com transaction is completed.

The following unaudited pro forma financial information is based on our historical consolidated financial statements after giving effect to the divestiture of our Travelocity business.

The unaudited pro forma consolidated balance sheet as of September 30, 2014, has been prepared to give effect to the divestiture of the assets of the Travelocity business as if it occurred on September 30, 2014. The unaudited pro forma consolidated statement of operations for the nine months ended September 30, 2014 and the years ended December 31, 2013, 2012 and 2011 have been prepared to give effect to the divestiture of the Travelocity business as if it occurred on January 1, 2011.

The unaudited pro forma financial information was prepared utilizing our historical financial data derived from our unaudited consolidated financial statements and the notes thereto and from the audited consolidated financial statements and the notes thereto included elsewhere in this prospectus. The proforma adjustments are described in the notes to the unaudited pro forma information and are based upon available information and assumptions that we believe are reasonable.

The unaudited pro forma financial information is for informational purposes only and is not necessarily indicative of what our financial performance and financial position would have been had the transactions been completed on the dates assumed nor is such unaudited pro forma financial information necessarily indicative of the results to be expected in any future period.

SABRE CORPORATION UNAUDITED PRO FORMA CONSOLIDATED BALANCE SHEET AS OF SEPTEMBER 30, 2014

	As Reported	(a) Divestiture in Travelocity Business	Pro Forma
Assets			
Current assets			
Cash and cash equivalents	\$ 157,747	\$ 280,000	\$ 437,747
Restricted cash	755	_	755
Accounts receivable, net	466,753	(45,784)	420,969
Prepaid expenses and other current assets	56,315	(17,966)	38,349
Current deferred income taxes	39,184	_	39,184
Other receivables, net	28,902	_	28,902
Assets of discontinued operations	9,364		9,364
Total current assets	759,020	216,250	975,270
Property and equipment, net	526,722	(8,226)	518,496
Investments in joint ventures	142,639	_	142,639
Goodwill	2,152,590	_	2,152,590
Trademarks and brandnames, net	307,445	(66,200)	241,245
Other intangible assets, net	261,581	_	261,581
Other assets, net	522,397	(35,822)	486,575
Total assets	\$ 4,672,394	\$ 106,002	\$ 4,778,396
Liabilities and stockholders' equity			
Current liabilities			
Accounts payable	\$ 129,555	\$ (1,939)	\$ 127,616
Travel supplier liabilities and related deferred revenue	107,409	(82,833)	24,576
Accrued compensation and related benefits	91,700	(4,862)	86,838
Accrued subscriber incentives	168,019	_	168,019
Deferred revenues	176,990	(2,357)	174,633
Litigation settlement liability and related deferred revenue	75,409	_	75,409
Other accrued liabilities	210,196	(37,568)	172,628
Current portion of debt	22,418	_	22,418
Liabilities of discontinued operations	23,881		23,881
Total current liabilities	1,005,577	(129,559)	876,018
Deferred income taxes	8,601	63,298	71,899
Other noncurrent liabilities	523,728	(712)	523,016
Long-term debt	3,065,440	_	3,065,440
Stockholders' equity			
Common Stock: \$0.01 par value; 450,000,000 authorized shares; 265,224,958 shares issued and			
264,787,572 outstanding	2,652	_	2,652
Additional paid-in capital	1,911,172	_	1,911,172
Treasury Stock, at cost, 437,386 shares	(5,297)	_	(5,297)
Retained deficit	(1,797,944)	172,975	(1,624,969)
Accumulated other comprehensive loss	(41,592)	_	(41,592)
Noncontrolling interest	57	_	57
Total stockholders' equity	69,048	172,975	242,023
Total liabilities and stockholders' equity	\$ 4,672,394	\$ 106,002	\$ 4,778,396

SABRE CORPORATION UNAUDITED PRO FORMA CONSOLIDATED STATEMENT OF OPERATIONS FOR THE NINE MONTHS ENDED SEPTEMBER 30, 2014

	Nine Months Ended September 30, 2014						
	As Reported	Divestit	(b) ture in Travelocity Business	Pı	o Forma		
Revenue	\$2,229,286	\$	(244,011)	\$1	,985,275		
Cost of revenue	1,399,919		(84,250)	1	,315,669		
Selling, general and administrative	575,413		(222,839)		352,574		
Restructuring charges (adjustments)	2,325		(2,929)		(604)		
Operating income	251,629		66,007		317,636		
Other income (expense):							
Interest expense, net	(167,332)		_	((167,332)		
Loss on extinguishment of debt	(33,538)		_		(33,538)		
Joint venture equity income	9,367		_		9,367		
Other, net	760	(1,599)			(839)		
Total other expense, net	(190,743)		(1,599)	((192,342)		
Income from continuing operations before income taxes	60,886		64,408		125,294		
Provision for income taxes	27,878		27,773		55,651		
Income from continuing operations	33,008		36,635		69,643		
Net income attributable to noncontrolling interests	2,168		_		2,168		
Preferred stock dividends	11,381		<u> </u>		11,381		
Net income from continuing operations available to common shareholders	\$ 19,459	\$	36,635	\$	56,094		
Net income from continuing operations per share available to common shareholders:							
Basic	\$ 0.08	\$	0.16	\$	0.24		
Diluted	\$ 0.08	\$	0.15	\$	0.24		
Weighted-average common shares outstanding:							
Basic	229,405				229,405		
Diluted	237,994				237,994		

SABRE CORPORATION UNAUDITED PRO FORMA CONSOLIDATED STATEMENT OF OPERATIONS FOR THE YEAR ENDED DECEMBER 31, 2013

	Year Ended December 31, 2013						
	4 B 1	(b) Divestiture in Travelocity					
Revenue	<u>As Reported</u> \$3,049,525	\$	Business (525,979)		o Forma 523,546		
Cost of revenue	1,904,850	Ψ	(199,687)		705,163		
Selling, general and administrative	792,929		(363,639)		429,290		
Impairment	138,435		(138,435)				
Restructuring charges	36,551		(28,388)		8,163		
Operating income	176,760	-	204,170		380,930		
Other income (expense):			,				
Interest expense, net	(274,689)		_	((274,689)		
Loss on extinguishment of debt	(12,181)		_		(12,181)		
Joint venture equity income	12,350		_		12,350		
Other, net	(6,724)		6,419		(305)		
Total other expense, net	(281,244)		6,419	((274,825)		
(Loss) income from continuing operations before income taxes	(104,484)		210,589		106,105		
(Benefit) provision for income taxes	(14,029)		68,068		54,039		
(Loss) income from continuing operations	(90,455)		142,521		52,066		
Net income attributable to noncontrolling interests	2,863		_		2,863		
Preferred stock dividends	36,704		<u> </u>		36,704		
Net (loss) income from continuing operations available to common shareholders	\$ (130,022)	\$	142,521	\$	12,499		
Net (loss) income from continuing operations per share available to common shareholders:							
Basic	\$ (0.73)	\$	0.80	\$	0.07		
Diluted	\$ (0.73)	\$	0.80	\$	0.07		
Weighted-average common shares outstanding:							
Basic	178,125				178,125		
Diluted	178,125				184,978		

SABRE CORPORATION UNAUDITED PRO FORMA CONSOLIDATED STATEMENT OF OPERATIONS FOR THE YEAR ENDED DECEMBER 31, 2012

	Year Ended December 31, 2012						
	As Reported	Divesti	ture in Travelocity Business	Pro Forma			
Revenue	\$2,974,364	\$	(592,216)	\$2,382,148			
Cost of revenue	1,819,235		(244,049)	1,575,186			
Selling, general and administrative	1,188,248		(394,954)	793,294			
Impairment	573,180		(552,926)	20,254			
Operating loss	(606,299)		599,713	(6,586)			
Other income (expense):							
Interest expense, net	(232,450)		_	(232,450)			
Gain on sale of business	25,850		_	25,850			
Joint venture equity income	(2,513)		_	(2,513)			
Other, net	(1,385)		(5,250)	(6,635)			
Total other expense, net	(210,498)		(5,250)	(215,748)			
Loss from continuing operations before income taxes	(816,797)		594,463	(222,334)			
Benefit for income taxes	(195,071)		188,164	(6,907)			
Loss from continuing operations	(621,726)	<u> </u>	406,299	(215,427)			
Net (loss) income attributable to noncontrolling interests	(59,317)		60,836	1,519			
Preferred stock dividends	34,583		_	34,583			
Net loss from continuing operations available to common shareholders	\$ (596,992)	\$	345,463	\$ (251,529)			
Net loss from continuing operations per share available to common shareholders:							
Basic	\$ (3.37)	\$	1.95	\$ (1.42)			
Diluted	\$ (3.37)	\$	1.95	\$ (1.42)			
Weighted-average common shares outstanding:							
Basic	177,206			177,206			
Diluted	177,206			177,206			

SABRE CORPORATION UNAUDITED PRO FORMA CONSOLIDATED STATEMENT OF OPERATIONS FOR THE YEAR ENDED DECEMBER 31, 2011

	Year Ended December 31, 2011						
	As Reported	Divesti	(b) ture in Travelocity Business	Pı	ro Forma		
Revenue	\$2,855,961	\$	(603,515)	\$2	,252,446		
Cost of revenue	1,736,041		(207,015)	1	,529,026		
Selling, general and administrative	806,435		(414,127)		392,308		
Impairment	185,240		(185,240)				
Operating income	128,245		202,867		331,112		
Other income (expense):							
Interest expense, net	(174,390)		_		(174,390)		
Joint venture equity income	23,501		_		23,501		
Other, net	1,156		(1,091)		65		
Total other expense, net	(149,733)	(149,733)			(150,824)		
(Loss) income from continuing operations before income taxes	(21,488)		201,776		180,288		
Provision for income taxes	57,806	9,004			66,810		
(Loss) income from continuing operations	(79,294)		192,772		113,478		
Net loss attributable to noncontrolling interests	(36,681)	22,35		22,359			
Preferred stock dividends	32,579		<u> </u>		32,579		
Net (loss) income from continuing operations available to common shareholders	\$ (75,192)	\$	170,413	\$	95,221		
Net (loss) income from continuing operations per share available to common shareholders:				_			
Basic	\$ (0.43)	\$	0.96	\$	0.54		
Diluted	\$ (0.43)	\$	0.95	\$	0.52		
Weighted-average common shares outstanding:							
Basic	176,703				176,703		
Diluted	176,703				181,889		

SABRE CORPORATION NOTES TO UNAUDITED PRO FORMA FINANCIAL INFORMATION

Sale of Travelocity.com

On January 23, 2015, we announced the sale of our global online travel business operated under the Travelocity brand ("Travelocity.com") to Expedia, Inc., pursuant to the terms of an asset purchase agreement (the "Purchase Agreement"), dated January 23, 2015, by and among Sabre GLBL Inc. and Travelocity.com LP, and Expedia. The signing and closing of the Purchase Agreement occurred contemporaneously. Expedia purchased Travelocity.com pursuant to the Purchase Agreement for cash consideration of \$280 million. The Purchase Agreement contains customary representations and warranties, covenants and indemnities for a transaction of this nature. We expect to utilize the cash proceeds for general corporate purposes.

As a result of the sale of Travelocity.com pursuant to the Purchase Agreement, the previously disclosed strategic marketing agreement, pursuant to which Expedia powered the technology platforms of Travelocity's existing U.S. and Canadian websites, and the related put/call arrangement, pursuant to which Expedia could have acquired, or we could have sold to Expedia, assets relating to Travelocity.com, have been terminated.

Binding offer for lastminute.com

On December 16, 2014, we announced that we had received a binding offer from Bravofly Rumbo Group to acquire lastminute.com, the European portion of our Travelocity business. The transaction will be completed through the transfer of net liabilities and is expected to close during first quarter of 2015. We will not receive any cash proceeds or any other significant consideration in the transaction. We cannot provide any assurance that this transaction will occur on the terms described herein or at all.

Continuing Cash Flows

Our Travel Network business earns revenue from airlines for bookings transacted through our GDS. Historically, Travel Network recognized intersegment incentive consideration expense for bookings generated by our Travelocity business. Such costs are representative of costs incurred on a consolidated basis relating to Travel Network's revenue from airlines for bookings transacted through our GDS. The acquirer of Travelocity.com has signed, and the acquirer of lastminute.com has committed to sign as part of its binding offer, a long term agreement with our Travel Network business to continue to utilize our GDS for bookings which will generate incentive consideration to be paid by us to the acquirers.

Pro Forma Adjustments

- (a) Represents adjustments to reflect the disposition of the assets and liabilities of the Travelocity segment associated with the transactions described above for \$280 million in cash. We expect to use the cash proceeds for general corporate purposes. The net assets of Travelocity.com expected to be disposed of primarily include a tradename asset with a book value of \$57 million. The net liabilities of lastminute.com expected to be disposed of primarily consist of negative working capital. The net decrease to retained deficit of \$173 million represents the estimated after-tax gains of \$143 million and \$30 million, respectively, on the disposition of Travelocity.com and lastminute.com as if they occurred on September 30, 2014.
- (b) Represents adjustments to eliminate the direct operating results of the Travelocity segment as if the dispositions occurred on January 1, 2011. Selling, general and administrative expense adjustments include amounts historically reported in corporate costs that are directly related to the Travelocity segment and that will be eliminated post-closing of the transactions. Cost of revenue and selling, general and administrative adjustments exclude overhead costs that were previously allocated to the Travelocity segment but that will not be eliminated upon sale of the Travelocity segment. See also above "—Continuing Cash Flows."

SELECTED HISTORICAL CONSOLIDATED FINANCIAL DATA

The following tables present selected historical consolidated financial data for our business. You should read these tables along with "Risk Factors," "Use of Proceeds," "Capitalization," "Management's Discussion and Analysis of Financial Condition and Results of Operations," "Business" and our consolidated financial statements and the notes thereto included elsewhere in this prospectus.

The consolidated statements of operations data, consolidated statements of cash flows data and consolidated balance sheet data as of and for the nine months ended September 30, 2014 and 2013 are derived from our unaudited consolidated financial statements and the notes thereto included elsewhere in this prospectus. The unaudited consolidated financial statements have been prepared on the same basis as our audited consolidated financial statements and, in the opinion of our management, reflect all adjustments, consisting of normal recurring adjustments, necessary for a fair presentation of this data. The consolidated statements of operations data and consolidated statements of cash flows data for the years ended December 31, 2013, 2012 and 2011 and the consolidated balance sheet data as of December 31, 2013 and 2012 are derived from our audited consolidated financial statements and the notes thereto included elsewhere in this prospectus. The consolidated statements of operations data and consolidated statements of cash flows data for the years ended December 31, 2010 and 2009 and the consolidated balance sheet data as of December 31, 2011, 2010 and 2009 are derived from our unaudited consolidated financial statements and the notes thereto not included in this prospectus. The historical financial data include the results of our Travelocity business, which, as of September 30, 2014, was included in continuing operations.

The historical consolidated results presented below are not necessarily indicative of the results to be expected for any future period, and results for any interim period presented below are not necessarily indicative of the results to be expected for the full year.

		ths Ended				-	
		ıber 30,	Year Ended December 31,				
	2014	2013	2013	2012	2011	2010	2009
			(Am	ounts in thous	ands)		
Consolidated Statements of Operations Data(1):							
Revenue	\$ 2,229,286	\$ 2,303,399	\$ 3,049,525	\$ 2,974,364	\$ 2,855,961	\$ 2,758,847	\$ 2,577,391
Cost of revenue	1,399,919	1,423,242	1,904,850	1,819,235	1,736,041	1,636,132	1,503,323
Selling, general and administrative	575,413	620,226	792,929	1,188,248	806,435	789,177	805,961
Impairment	_	138,435	138,435	573,180	185,240	401,400	211,612
Restructuring charges	2,325	15,889	36,551	_	_	_	_
Operating income (loss)	251,629	105,607	176,760	(606,299)	128,245	(67,862)	56,495
Net income (loss) attributable to Sabre Corporation	22,823	(127,254)	(100,494)	(611,356)	(66,074)	(268,852)	(158,734)
Net income (loss) attributable to common shareholders	11,442	(154,473)	(137,198)	(645,939)	(98,653)	(299,649)	(102,441)
Basic and diluted income (loss) per share attributable to common shareholders	\$ 0.05	\$ (0.87)	\$ (0.77)	\$ (3.65)	\$ (0.56)	\$ (1.71)	\$ (0.59)
Basic weighted average common shares outstanding	229,405	178,051	178,125	177,206	176,703	175,655	174,535
Diluted weighted average common shares outstanding	237,994	178,051	178,125	177,206	176,703	175,655	174,535
Consolidated Statements of Cash Flows Data:							
Cash provided by operating activities	\$ 121,679	\$ 252,062	\$ 157,188	\$ 312,336	\$ 356,444	\$ 380,928	\$ 284,159
Cash used in investing activities	(191,949)	(189,220)	(246,502)	(236,034)	(176,260)	(184,787)	(108,053)
Cash (used in) provided by financing activities	(59,289)	274,717	262,172	(25,120)	(271,540)	(48,500)	(335,702)
Additions to property and equipment	(160,385)	(168,744)	(226,026)	(193,262)	(164,638)	(130,028)	(106,554)
Cash payments for interest	(157,412)	(181,970)	(255,620)	(264,990)	(184,449)	(195,550)	(251,812)
Other Financial Data:							
Adjusted Gross Margin	\$ 1,044,076	\$ 1,084,535	\$ 1,419,047	\$ 1,418,289	\$ 1,333,754	\$ 1,310,280	\$ 1,243,403
Adjusted Net Income from continuing operations	158,829	147,697	217,151	150,886	236,166	205,955	195,320
Adjusted EBITDA	617,350	583,963	791,323	786,629	720,163	691,016	627,179
Adjusted Capital Expenditures	187,987	217,430	284,840	271,805	223,747	163,694	126,955
Adjusted Free Cash Flow	204,101	160,487	160,923	285,221	233,586	276,512	208,657

		As of						
	Sep	tember 30,		As of December 31,				
		2014	2013	2012	2011	2010	2009	
				(Amounts in	thousands)		<u> </u>	
Consolidated Balance Sheet Data:				`	ĺ			
Cash and cash equivalents	\$	157,747	\$ 308,236	\$ 126,695	\$ 58,350	\$ 176,521	\$ 61,206	
Total assets		4,672,394	4,755,708	4,711,245	5,252,780	5,524,279	5,878,388	
Long-term debt		3,065,440	3,643,548	3,420,927	3,307,905	3,350,860	3,696,378	
Working capital deficit		(246,557)	(273,591)	(428,569)	(411,482)	(491,864)	(331,197)	
Redeemable preferred stock		` — ´	634,843	598,139	563,557	530,975	500,178	
Noncontrolling interest		57	508	88	(18,693)	19,831	88,429	
Total stockholders' equity (deficit)		69,048	(952,536)	(876,875)	(196,919)	(34,738)	298,251	

	Nine Mont	hs Ended							
	Septeml	September 30,		Year Ended Decen					
	2014	2013	2013	2012	2011	2010	2009		
	(Amounts in thousands)								
Key Metrics:									
Travel Network									
Direct Billable Bookings—Air	251,145	244,267	314,275	326,175	328,200	325,370	301,686		
Direct Billable Bookings—Non-Air	41,274	40,734	53,503	53,669	53,683	49,229	43,084		
Total Direct Billable Bookings	292,419	285,001	367,778	379,844	381,883	374,599	344,770		
Airline Solutions Passengers Boarded	385,611	358,428	478,088	405,420	364,420	313,959	287,591		

⁽¹⁾ Certain amounts previously reported in our December 31, 2012, 2011, 2010 and 2009 financial statements have been reclassified to conform to the December 31, 2013 presentation of Holiday Autos as a discontinued operations. See Note 2, Summary of Significant Accounting Policies—Reclassifications, to our audited consolidated financial statements included elsewhere in this prospectus. In June 2013, we sold certain assets of our Holiday Autos operations to a third party and in November 2013, we completed the closing of the remainder of the Holiday Autos operations such that it represented a discontinued operation. See Note 4, Discontinued Operations and Dispositions, to our audited consolidated financial statements included elsewhere in this prospectus. The impact on our revenue was a reduction of \$65 million, \$76 million, \$74 million and \$78 million for the years ended December 31, 2012, 2011, 2010 and 2009, respectively. The impact on our operating income was an increase of \$12 million for the year ended December 31, 2012, a reduction of less than \$1 million and \$5 million for the years ended December 31, 2011 and 2010, respectively, and an increase of \$44 million for the year ended December 31, 2009.

Non-GAAP Measures

The following table sets forth the reconciliation of net income (loss) attributable to Sabre Corporation, the most directly comparable GAAP measure, to Adjusted Net Income and Adjusted EBITDA:

	Nine Mor	ths Ended					
	Septen	ıber 30,		Year I	Ended Decemb	er 31,	
	2014	2013	2013	2012	2011	2010	2009
			(Am	ounts in thousa	nds)		
Reconciliation of net income (loss) to Adjusted Net Income and to Adjusted EBITDA:							
Net income (loss) attributable to Sabre Corporation	\$ 22,823	\$(127,254)	\$(100,494)	\$ (611,356)	\$ (66,074)	\$(268,851)	\$(158,734)
Loss from discontinued operations, net of tax	8,017	20,895	7,176	48,947	23,461	16,949	56,021
Net income (loss) attributable to noncontrolling interests(1)	2,168	2,135	2,863	(59,317)	(36,681)	(64,382)	(7,476)
Income (loss) from continuing operations	33,008	(104,224)	(90,455)	(621,726)	(79,294)	(316,284)	(110,189)
Adjustments:	·	, , ,	, , ,	, , ,	, , ,		
Impairment(2)	_	138,435	138,435	596,980	185,240	401,400	211,612
Acquisition related amortization expense(3a)	83,344	107,955	143,765	162,517	162,312	163,213	183,850
Gain on sale of business and assets	_	_	_	(25,850)	_	_	_
Loss (gain) on extinguishment of debt	33,538	12,181	12,181	` — ′	_	_	(31,565)
Other (income) expense, net(5)	(760)	1,099	6,724	1,385	(1,156)	(5,871)	(18,070)
Restructuring and other costs(6)	24,056	26,296	59,052	6,776	12,986	17,282	22,387
Litigation and taxes, including penalties(7)	12,497	31,543	39,431	418,622	21,601	1,600	1,405
Stock-based compensation	22,434	5,446	9,086	9,834	7,334	5,300	4,108
Management fees(8)	23,701	7,347	8,761	7,769	7,191	6,730	7,260
Amortization of Expedia SMA incentive payments	7,625	_	_	_	_	_	_
Tax impact of net income adjustments	(80,614)	(78,381)	(109,829)	(405,421)	(80,048)	(67,415)	(75,478)
Adjusted Net Income from continuing operations	158,829	147,697	217,151	150,886	236,166	205,955	195,320
Adjustments:							
Depreciation and amortization of property and equipment(3b)	122,409	97,687	131,483	135,561	122,640	110,748	99,326
Amortization of capitalized implementation costs(3c)	27,111	27,038	35,551	20,855	11,365	8,162	3,035
Amortization of upfront incentive consideration(4)	33,177	28,736	36,649	36,527	37,748	26,572	29,554
Interest expense, net	167,332	209,653	274,689	232,450	174,390	200,945	234,758
Remaining provision for income taxes	108,492	73,152	95,800	210,350	137,854	138,634	65,186
Adjusted EBITDA	\$617,350	\$ 583,963	\$ 791,323	\$ 786,629	\$720,163	\$ 691,016	\$ 627,179

The following tables set forth the reconciliation of operating income (loss), the most directly comparable GAAP measure, to Adjusted Gross Margin and Adjusted EBITDA by business segment:

		Nine Months Ended September 30, 2014 Airline and						
	Travel Network	Hospitality Solutions	Travelocity	Eliminations	Corporate	Total		
			(Amounts in	ı thousands)				
Operating income (loss)	\$515,093	\$ 117,957	\$ (29,326)	\$ —	\$ (352,095)	\$ 251,629		
Add back:								
Selling, general and administrative	76,810	38,555	202,240	(7,498)	265,306	575,413		
Restructuring charges	_	_	_	_	2,325	2,325		
Cost of revenue adjustments:								
Depreciation and amortization(3)	44,943	79,034	3,585	_	29,584	157,146		
Amortization of upfront incentive consideration(4)	33,177	_	_	_	_	33,177		
Restructuring and other costs(6)	_	_	_	_	10,016	10,016		
Litigation and taxes, including penalties(7)	_	_	_	_	1,127	1,127		
Stock-based compensation	_	_	_	_	5,618	5,618		
Amortization of Expedia SMA incentive payments			7,625			7,625		
Adjusted Gross Margin	670,023	235,546	184,124	(7,498)	(38,119)	1,044,076		
Selling, general and administrative	(76,810)	(38,555)	(202,240)	7,498	(265,306)	(575,413)		
Joint venture equity income	9,367	_	_	_	_	9,367		
Joint venture intangible amortization(3a)	2,403	_	_	_	_	2,403		
Selling, general and administrative adjustments:								
Depreciation and amortization(3)	1,654	695	_	_	70,966	73,315		
Restructuring and other costs(6)	_	_	_	_	11,715	11,715		
Litigation and taxes, including penalties(7)	_	_	_	_	11,370	11,370		
Stock-based compensation	_	_	_	_	16,816	16,816		
Management fees(8)					23,701	23,701		
Adjusted EBITDA	\$606,637	\$ 197,686	\$ (18,116)	<u> </u>	\$ (168,857)	\$ 617,350		

	Nine Months Ended September 30, 2013								
	Travel Network	Airline and Hospitality Solutions	Travelocity	Eliminations	Corporate	Total			
			(Amounts in	ı thousands)					
Operating income (loss) Add back:	\$505,446	\$ 88,260	\$ (1,298)	\$ —	\$ (486,801)	\$ 105,607			
Selling, general and administrative	82,204	39,784	271,839	(514)	226,913	620,226			
Impairment	_	_	_	`— `	138,435	138,435			
Restructuring charges	_	_	_	_	15,889	15,889			
Cost of revenue adjustments:									
Depreciation and amortization(2)	36,182	55,193	7,354	_	51,712	150,441			
Amortization of upfront incentive consideration(3)	28,736	_	_	_	_	28,736			
Restructuring and other costs (5)	_	_	_	_	4,521	4,521			
Litigation and taxes, including penalties(6)	_	_	_	_	19,864	19,864			
Stock-based compensation			<u></u> _		816	816			
Adjusted Gross Margin	652,568	183,237	277,895	(514)	(28,651)	1,084,535			
Selling, general and administrative	(82,204)	(39,784)	(271,839)	514	(226,913)	(620,226)			
Joint venture equity income	7,873	`-	` _ ′	_	` _ ′	7,873			
Joint venture intangible amortization(2a)	2,403	_	_	_	_	2,403			
Selling, general and administrative adjustments:									
Depreciation and amortization(2)	1,628	2,032	1,472	_	74,704	79,836			
Restructuring and other costs (5)	_	_	_	_	5,886	5,886			
Litigation and taxes, including penalties(6)	_	_	_	_	11,679	11,679			
Stock-based compensation	_	_	_	_	4,630	4,630			
Management fees(7)					7,347	7,347			
Adjusted EBITDA	\$582,268	\$ 145,485	\$ 7,528	\$ —	\$ (151,318)	\$ 583,963			

	Fiscal Year Ended December 31, 2013								
	Travel Network	Airline and Hospitality Solutions	Travelocity	Eliminations	Corporate	Total			
			(Amounts in	ı thousands)	•				
Operating income (loss)	\$ 667,498	\$ 135,755	\$ 14,140	\$	\$ (640,633)	\$ 176,760			
Add back:									
Selling, general and administrative	106,392	51,538	331,334	(717)	304,382	792,929			
Impairment(2)	_	_	_	_	138,435	138,435			
Restructuring charges(6)	_	_	_	_	36,551	36,551			
Cost of revenue adjustments:									
Depreciation and amortization(3)	50,254	75,093	8,015	_	69,123	202,485			
Amortization of upfront incentive consideration(4)	36,649	_	_	_	_	36,649			
Restructuring and other costs(6)	_	_	_	_	12,615	12,615			
Litigation and taxes, including penalties(7)	_	_	_	_	20,921	20,921			
Stock-based compensation					1,702	1,702			
Adjusted Gross Margin	860,793	262,386	353,489	(717)	(56,904)	1,419,047			
Selling, general and administrative	(106,392)	(51,538)	(331,334)	717	(304,382)	(792,929)			
Joint venture equity income	12,350	_	_	_	_	12,350			
Joint venture intangible amortization(3a)	3,204	_	_	_	_	3,204			
Selling, general and administrative adjustments:									
Depreciation and amortization(3)	2,253	2,227	697	_	99,933	105,110			
Restructuring and other costs(6)	_	_	_	_	9,886	9,886			
Litigation and taxes, including penalties(7)	_	_	_	_	18,510	18,510			
Stock-based compensation	_	_	_	_	7,384	7,384			
Management fees(8)					8,761	8,761			
Adjusted EBITDA	\$ 772,208	\$ 213,075	\$ 22,852	<u> </u>	\$ (216,812)	\$ 791,323			

	Fiscal Year Ended December 31, 2012 Airline and									
	Travel Network	Hospitality Solutions	Travelocity	Eliminations	Corporate	Total				
				in thousands)						
Operating income (loss)	\$ 670,778	\$ 114,272	\$ 21,227	\$ —	\$(1,412,576)	\$ (606,299)				
Add back:										
Selling, general and administrative	101,934	52,754	355,875	(1,010)	678,695	1,188,248				
Impairment(2)	_	_	_	_	573,180	573,180				
Cost of revenue adjustments:										
Depreciation and amortization(3)	34,624	51,395	36,700	_	75,487	198,206				
Amortization of upfront incentive consideration(4)	36,527	_	_	_	_	36,527				
Restructuring and other costs(6)	_	_	_	_	4,525	4,525				
Litigation and taxes, including penalties(7)	_	_	_	_	22,187	22,187				
Stock-based compensation					1,715	1,715				
Adjusted Gross Margin	843,863	218,421	413,802	(1,010)	(56,787)	1,418,289				
Selling, general and administrative	(101,934)	(52,754)	(355,875)	1,010	(678,695)	(1,188,248)				
Joint venture equity income	21,287		_	_	_	21,287				
Joint venture intangible amortization(3a)	3,200	_	_	_	_	3,200				
Selling, general and administrative adjustments:										
Depreciation and amortization(3)	2,036	615	3,192		111,684	117,527				
Restructuring and other costs(6)	_	_	_	_	2,251	2,251				
Litigation and taxes, including penalties(7)	_	_	_	_	396,435	396,435				
Stock-based compensation	_	_	_	_	8,119	8,119				
Management fees(8)					7,769	7,769				
Adjusted EBITDA	\$ 768,452	\$ 166,282	\$ 61,119	\$ —	\$ (209,224)	\$ 786,629				

	Fiscal Year Ended December 31, 2011										
	Travel Network	Airline and Hospitality Solutions	Travelocity	Eliminations	Corporate	Total					
	·		(Amounts in	n thousands)							
Operating income (loss)	\$ 594,418	\$ 103,254	\$ 32,971	\$ —	\$ (602,398)	\$ 128,245					
Add back:											
Selling, general and administrative	111,003	50,306	374,801	(1,083)	271,408	806,435					
Impairment(2)	_	_	_	_	185,240	185,240					
Cost of revenue adjustments:											
Depreciation and amortization(3)	29,584	31,587	40,018	_	71,657	172,846					
Amortization of upfront incentive consideration(4)	37,748	_	_	_	_	37,748					
Restructuring and other costs(6)	_	_	_	_	1,786	1,786					
Litigation and taxes, including penalties(7)	_	_	_	_	_	_					
Stock-based compensation					1,454	1,454					
Adjusted Gross Margin	772,753	185,147	447,790	(1,083)	(70,853)	1,333,754					
Selling, general and administrative	(111,003)	(50,306)	(374,801)	1,083	(271,408)	(806,435)					
Joint venture equity income	23,501	· — ·	· — ·	_	· — ·	23,501					
Joint venture intangible amortization(3a)	3,200		_	_	_	3,200					
Selling, general and administrative adjustments:											
Depreciation and amortization(3)	4,120	343	3,480	_	112,328	120,271					
Restructuring and other costs(6)	_	_	_	_	11,201	11,201					
Litigation and taxes, including penalties(7)	_	_	_	_	21,600	21,600					
Stock-based compensation	_	_	_	_	5,880	5,880					
Management fees(8)					7,191	7,191					
Adjusted EBITDA	\$ 692,571	\$ 135,184	\$ 76,469	\$	\$ (184,061)	\$ 720,163					

	Fiscal Year Ended December 31, 2010								
	Travel Network	Airline and Hospitality Solutions	Travelocity	Eliminations	Corporate	Total			
	-		(Amounts i	n thousands)	•	_			
Operating income (loss)	\$545,762	\$ 127,103	\$ 50,157	\$ _	\$ (790,884)	\$ (67,862)			
Add back:					` '	, , ,			
Selling, general and administrative	71,495	39,417	406,443	(591)	272,413	789,177			
Impairment	_	_	_	_	401,400	401,400			
Cost of revenue adjustments:									
Depreciation and amortization(3)	32,349	19,663	31,995	_	69,411	153,418			
Amortization of upfront incentive consideration(4)	26,572	_	_	_	_	26,572			
Restructuring and other costs(6)	_	_	_	_	4,863	4,863			
Litigation and taxes, including penalties(7)	_	_	_	_	1,600	1,600			
Stock-based compensation					1,112	1,112			
Adjusted Gross Margin	676,178	186,183	488,595	(591)	(40,085)	1,310,280			
Selling, general and administrative	(71,495)	(39,417)	(406,443)	591	(272,413)	(789,177)			
Joint venture equity income	17,871	<u> </u>	_	_	_	17,871			
Joint venture intangible amortization(3a)	3,200	_	_	_	_	3,200			
Selling, general and administrative adjustments:									
Depreciation and amortization(3)	4,172	450	8,207	_	112,676	125,505			
Restructuring and other costs(6)	_	_	_	_	12,419	12,419			
Stock-based compensation	_	_	_	_	4,188	4,188			
Management fees(8)					6,730	6,730			
Adjusted EBITDA	\$629,926	\$ 147,216	\$ 90,359	<u>\$</u>	\$ (176,485)	\$ 691,016			

	Fiscal Year Ended December 31, 2009									
	Travel Network	Airline and Hospitality Solutions	Travelocity	Eliminations	Corporate	Total				
	<u></u>		(Amounts i	n thousands)						
Operating income (loss)	\$484,105	\$ 112,048	\$ 81,012	\$ _	\$ (620,670)	\$ 56,495				
Add back:										
Selling, general and administrative	85,870	41,970	399,005	(527)	279,643	805,961				
Impairment	_	_	_	_	211,612	211,612				
Cost of revenue adjustments:										
Depreciation and amortization(3)	29,968	11,038	27,054	_	56,720	124,780				
Amortization of upfront incentive consideration(4)	29,554	_	_	_	_	29,554				
Restructuring and other costs(6)	_	_	_	_	12,730	12,730				
Litigation and taxes, including penalties(7)	_	_	_	_	1,405	1,405				
Stock-based compensation					866	866				
Adjusted Gross Margin	629,497	165,056	507,071	(527)	(57,694)	1,243,403				
Selling, general and administrative	(85,870)	(41,970)	(399,005)	527	(279,643)	(805,961)				
Joint venture equity income	8,156	` — ′	` - '	_	` -	8,156				
Joint venture intangible amortization(3a)	3,200	_	_	_	_	3,200				
Selling, general and administrative adjustments:										
Depreciation and amortization(3)	1,588	729	11,820	_	144,085	158,222				
Restructuring and other costs(6)	_	_	_	_	9,657	9,657				
Stock-based compensation	_	_	_	_	3,242	3,242				
Management fees(8)					7,260	7,260				
Adjusted EBITDA	\$556,571	\$ 123,815	\$ 119,886	\$	\$ (173,093)	\$ 627,179				

The components of Adjusted Capital Expenditures are presented below:

		ths Ended ber 30,		ber 31,			
	2014 2013		2013	2012	2011	2010	2009
			(Amou	ınts in thous	ands)		
Additions to property and equipment	\$ 160,385	\$ 168,744	\$226,026	\$193,262	\$164,638	\$130,028	\$106,554
Capitalized implementation costs	27,602	48,686	58,814	78,543	59,109	33,666	20,401
Adjusted capital expenditures	\$ 187,987	\$ 217,430	\$284,840	\$271,805	\$223,747	\$163,694	\$126,955

The following tables present historical information from our statements of cash flows and set forth the reconciliation of cash provided by operating activities, the most directly comparable GAAP measure, to Adjusted Free Cash Flow:

	Nine Mon	ths Ended					
	Septem	September 30,		Year l	Ended Decemb	er 31,	
	2014	2013	2013	2012	2011	2010	2009
	•		(Am	ounts in thousa	nds)		
Cash provided by operating activities	\$ 121,679	\$ 252,062	\$ 157,188	\$ 312,336	\$ 356,444	\$ 380,928	\$ 284,159
Cash used in investing activities	(191,949)	(189,220)	(246,502)	(236,034)	(176,260)	(184,787)	(108,053)
Cash (used in) provided by financing activities	(59,289)	274,717	262,172	(25,120)	(271,540)	(48,500)	(335,702)

	Nine Mon	ths Ended					
	Septem	ber 30,		Year l	Year Ended December 31,		
	2014	2013	2013	2012	2011	2010	2009
	·		(Ame	ounts in thousa	nds)		
Cash provided by operating activities	\$ 121,679	\$ 252,062	\$ 157,188	\$ 312,336	\$ 356,444	\$ 380,928	\$ 284,159
Additions to property and equipment	(160,385)	(168,744)	(226,026)	(193,262)	(164,638)	(130,028)	(106,554)
Free Cash Flow	(38,706)	83,318	(68,838)	119,074	191,806	250,900	177,605
Adjustments:							
Restructuring and other costs(6)(10)	38,527	12,933	29,069	6,776	12,988	17,282	22,387
Litigation settlement and tax payments for certain items(7)(11)	69,286	46,221	150,584	100,000			_
Other litigation costs(7)(10)	11,148	10,668	17,419	51,602	21,601	1,600	1,405
Management fees(8)(10)	23,701	7,347	8,761	7,769	7,191	6,730	7,260
Travelocity working capital as impacted by the Expedia SMA and the sale of							
TPN(9)	100,145		23,928				
Adjusted Free Cash Flow	\$ 204,101	\$ 160,487	\$ 160,923	\$ 285,221	\$ 233,586	\$ 276,512	\$ 208,657

- Net income (loss) attributable to non-controlling interests represents an adjustment to include earnings allocated to non-controlling interest held in (i) Sabre Travel Network Middle East of 40% for all periods presented, (ii) Sabre Australia Technologies I Pty Ltd ("Sabre Pacific") of 49% through February 24, 2012, the date we sold this business, (iii) Travelocity.com LLC of approximately 9.5% through December 31, 2012, the date we merged this minority interest back into our capital structure and (iv) Sabre Seyahat Dagitim Sistemleri A.S. of 40% beginning in April 2014. See Note 2, Summary of Significant Accounting Policies, to our audited consolidated financial statements included elsewhere in this prospectus.

 Represents impairment charges to assets (see Note 7, Goodwill and Intangible Assets, to our audited consolidated financial statements included elsewhere in this prospectus) as well as \$24
- million in 2012, representing our share of impairment charges recorded by one of our equity method investments, Abacus.

 Depreciation and amortization expenses (see Note 2, Summary of Significant Accounting Policies, to our audited consolidated financial statements included elsewhere in this prospectus for
- (3) associated asset lives):
 - Acquisition related amortization represents amortization of intangible assets from the take-private transaction in 2007 as well as intangibles associated with acquisitions since that date and amortization of the excess basis in our underlying equity in joint ventures.

 Depreciation and amortization of property and equipment includes software developed for internal use.
- c. Amortization of capitalized implementation costs represents amortization of upfront costs to implement new customer contracts under our SaaS and hosted revenue model.

 Our Travel Network business at times provides upfront incentive consideration to travel agency subscribers at the inception or modification of a service contract, which are capitalized and amortized to cost of revenue over an average expected life of the service contract, generally over three to five years. Such consideration is made with the objective of increasing the number of clients or to ensure or improve customer loyalty. Such service contract terms are established such that the supplier and other fees generated over the life of the contract will exceed the cost of the incentive consideration provided upfront. Such service contracts with travel agency subscribers require that the customer commit to achieving certain economic objectives and generally have terms requiring repayment of the upfront incentive consideration if those objectives are not met.
- Other, net primarily represents foreign exchange gains and losses related to the remeasurement of foreign currency denominated balances included in our consolidated balance sheets into the relevant functional currency.
- Restructuring and other costs represents charges associated with business restructuring and associated changes implemented which resulted in severance benefits related to employee
- terminations, integration and facility opening or closing costs and other business reorganization costs.

 Litigation settlement and tax payments for certain items represent charges or settlements associated with airline antitrust litigation as well as payments or reserves taken in relation to certain retroactive hotel occupancy and excise tax disputes (see Note 13, Contingencies, to our unaudited consolidated financial statements and Note 20, Commitments and Contingencies, to our
- audited consolidated financial statements included elsewhere in this prospectus). We paid an annual management fee to TPG and Silver Lake in an amount between (i) \$5 million and (ii) \$7 million, the actual amount of which was calculated based upon 1% of Adjusted EBİTDA, as defined in the management services agreement (the "MSA"), earned by the company in such fiscal year up to a maximum of \$7 million. In addition, the MSA provided for the reimbursement of certain costs incurred by TPG and Silver Lake, which are included in this line item. In connection with our initial public offering, we paid to TPG and Silver Lake, in the
- aggregate, a \$21 million fee pursuant to the MSA. The MSA was terminated at the completion of our initial public offering.

 Represents the impact of the Expedia SMA and the sale of TPN on working capital for the nine months ended September 30, 2014, which is primarily attributable to the migration of bookings from our technology platform to Expedia's platform and wind down activities associated with TPN. For the year ended December 31, 2013, represents the impact by the Expedia SMA on travel supplier liabilities of \$19 million and accounts payable of \$5 million for the period November 1, 2013 through December 31, 2013 compared to the period November 1, 2012 through December 31, 2012, which is primarily attributable to the migration of bookings from our technology platform to Expedia's platform during this period in 2013 (see "Management's Discussion and Analysis of Financial Condition and Results of Operations—Factors Affecting our Results and Comparability—Travelocity").

- (10) The adjustments to reconcile cash provided by operating activities to Adjusted Free Cash Flow reflect the amounts expensed in our statements of operations in the respective periods adjusted
- The adjustments to reconcile cash provided by operating activities to Adjusted Free Cash Flow reflect the amounts expensed in our statements of operations in the respective periods adjusted for cash and non-cash portions in instances where material.

 Includes payment credits used by American Airlines to pay for purchases of our technology services during the nine months ended September 30, 2014 and the year ended December 31, 2013. The payment credits were provided by us as part of our litigation settlement with American Airlines (see Note 20, Commitments and Contingencies, to our audited consolidated financial statements included elsewhere in this prospectus). Also includes a \$50 million payment to American Airlines made in the third quarter of 2014 in conjunction with the new Airline Solution contract, which will be amortized as a reduction to revenue over the contract term. This payment reduces payment credits originally offered to American Airlines as a part of the litigation settlement in 2012, contingent upon the signature of a new reservation agreement, which were extended to include the combined American Airlines and US Airways reservation contract. The payment credits would have been utilized for future billings under the new agreement.

MANAGEMENT'S DISCUSSION AND ANALYSIS OF FINANCIAL CONDITION AND RESULTS OF OPERATIONS

The following discussion and analysis contains forward-looking statements about trends, uncertainties and our plans and expectations of what may happen in the future. Forward-looking statements are based on a number of assumptions and estimates that are inherently subject to significant risks and uncertainties and our results could differ materially from the results anticipated by our forward-looking statements as a result of many known or unknown factors, including, but not limited to, those factors discussed in the sections entitled "Risk Factors" and "Cautionary Note Regarding Forward-Looking Statements" and elsewhere in this prospectus.

The following discussion and analysis should be read in conjunction with our consolidated financial statements and related notes and the information contained elsewhere in this prospectus under the captions "Risk Factors," "Selected Historical Consolidated Financial Data" and "Business."

Overview

We are a leading technology solutions provider to the global travel and tourism industry. We span the breadth of a highly complex \$7 trillion global travel ecosystem currently through two business segments: (i) Travel Network, our global B2B travel marketplace for travel suppliers and travel buyers, and (ii) Airline and Hospitality Solutions, an extensive suite of leading software solutions primarily for airlines and hotel properties. Collectively, these offerings enable travel suppliers to better serve their customers across the entire travel lifecycle, from route planning to post-trip business intelligence and analysis. Items that are not allocated to our business segments are identified as corporate and include primarily certain shared technology costs as well as stock-based compensation expense, litigation costs related to occupancy or other taxes and other items that are not identifiable with one of our segments. On December 16, 2014, we announced that we had received a binding offer from Bravofly Rumbo Group to acquire lastminute.com and on January 23, 2015, we announced the sale of Travelocity.com to Expedia, Inc. See "Summary–Recent Developments." We will reclassify and report the Travelocity segment, which was comprised of a portfolio of online consumer travel e-commerce businesses through which we provided travel content and booking functionality primarily for leisure travelers, as discontinued operations in our 2014 Annual Report on Form 10-K as the segment was considered held for sale as of December 31, 2014.

Through our Travel Network business, we process hundreds of millions of transactions annually, connecting the world's leading travel suppliers, including airlines, hotels, car rental brands, rail carriers, cruise lines and tour operators, with travel buyers in a comprehensive travel marketplace. We offer efficient, global distribution of travel content from approximately 125,000 travel suppliers to approximately 400,000 online and offline travel agents. To those agents, we offer a platform to shop, price, book and ticket comprehensive travel content in a transparent and efficient workflow. We also offer value-added solutions that enable our customers to better manage and analyze their businesses. Through our Airline and Hospitality Solutions business, we offer travel suppliers an extensive suite of leading software solutions, ranging from airline and hotel reservations systems to high-value marketing and operations solutions. These solutions include re-accommodating passengers during irregular flight operations and managing day-to-day hotel operations. These solutions allow our customers to market, distribute and sell their products more efficiently, manage their core operations, and deliver an enhanced travel experience. Through our complementary Travel Network and Airline and Hospitality Solutions businesses, we believe we offer the broadest, end-to-end portfolio of technology solutions to the travel industry.

Our portfolio of technology solutions has enabled us to become the leading end-to-end technology provider in the travel industry. For example, we are one of the largest GDS providers in the world, with a 36% share of GDS-processed air bookings in 2013. More specifically, we are the #1 GDS provider in North America and also in higher growth markets such as Latin America and APAC, in each case based on GDS-processed air bookings in 2013. In those three markets, our GDS-processed air bookings share was approximately 50% on a combined basis in 2013. In Airline and Hospitality Solutions, we believe we have the most comprehensive portfolio of solutions. In 2013, we had the largest third-party hospitality CRS room share based on our approximately 27%

share of third-party hospitality CRS hotel rooms distributed through our GDS, and, according to T2RL PSS data for 2012, we had the second largest airline reservations system globally. We also believe that we have the leading portfolio of airline marketing and operations products across the solutions that we provide

A significant portion of our revenue is generated through transaction based fees that we charge to our customers. For Travel Network, this fee is in the form of a transaction fee for bookings on our GDS; for Airline and Hospitality Solutions, this fee is a recurring usage-based fee for the use of our SaaS and hosted systems, as well as implementation fees and consulting fees.

For the nine months ended September 30, 2014 and 2013, we recorded revenue of \$2,229 million and \$2,303 million, respectively, net income attributable to Sabre Corporation of \$23 million and loss of \$127 million respectively, and Adjusted EBITDA of \$617 million and \$584 million, respectively, reflecting a 1% and (6)% net income (loss) margin and a 28% and 25% Adjusted EBITDA margin, respectively. For the nine months ended September 30, 2014, Travel Network contributed 63%, Airline and Hospitality Solutions contributed 25%, and Travelocity contributed 12% of our revenue (excluding intersegment eliminations). During this period, shares of Adjusted EBITDA for Travel Network, Airline and Hospitality Solutions, and Travelocity were approximately 77%, 25% and (2)%, respectively (excluding corporate overhead allocations such as finance, legal, human resources and certain information technology shared services). See "Summary-Recent Developments" regarding our Travelocity business segment moving to discontinued operations.

We recorded revenue of \$3,050 million and \$2,974 million, net loss attributable to Sabre Corporation of \$100 million and \$611 million and Adjusted EBITDA of \$791 million and \$787 million, reflecting a 3% and 21% net loss margin and a 26% and 26% Adjusted EBITDA margin, for the years ended December 31, 2013 and 2012, respectively. For the year ended December 31, 2013, Travel Network contributed 58%, Airline and Hospitality Solutions contributed 23%, and Travelocity contributed 19% of our revenue (excluding intersegment eliminations). During this period, shares of Adjusted EBITDA were approximately 77%, 21% and 2% for Travel Network, Airline and Hospitality Solutions and Travelocity, respectively (excluding corporate overhead allocations such as finance, legal, human resources and certain information technology shared services). For the year ended December 31, 2012, Travel Network contributed 59% and 77%, Airline and Hospitality Solutions contributed 20% and 17%, and Travelocity contributed 21% and 6% of our revenue (excluding intersegment eliminations) and Adjusted EBITDA (excluding corporate overhead allocations), respectively. See "Summary—Recent Developments" regarding our Travelocity business segment moving to discontinued operations.

For additional information regarding Adjusted EBITDA, including a reconciliation of Adjusted EBITDA to the most directly comparable GAAP measure, see "Non-GAAP Financial Measures" and "Summary Historical and Pro Forma Consolidated Financial and Other Data."

Factors Affecting our Results and Comparability

The following is a discussion of trends that we believe are the most significant opportunities and challenges currently impacting our business and industry. The discussion also includes management's assessment of the effects these trends have had and are expected to have on our results of continuing operations. This information is not an exhaustive list of all of the factors that could affect our results and should be read in conjunction with the factors referred to in the sections entitled "Risk Factors" and "Cautionary Note Regarding Forward-Looking Statements" included elsewhere in this prospectus.

Travel volumes and the travel industry

Our business and results of operations are dependent upon travel volumes and the overall health of the travel industry, particularly in North America. The travel industry has shown strong and resilient expansion with growth rates typically outperforming general macroeconomic performance. For example, based on 40 years of IATA Traffic data, air traffic has historically grown at an average rate of approximately 1.5x the rate of global GDP growth. Although the global economic downturn significantly impacted the travel industry, conditions have

generally improved in the last several years. For example, although hotel sales are still hampered by an economic environment characterized by austerity and consumer caution, other less expensive suppliers, including LCC/hybrids, are benefiting. Tourism flows and travel spending have returned to growth as developed markets, particularly in the United States, Japan and Europe, recover from the global economic downturn. According to the Euromonitor Report, business-related travel by U.S. residents has increased since the global economic downturn, reaching 229 million trips in 2013 compared to 223 million trips in 2010. According to IATA Traffic, global airline passenger volume has grown at a 6% CAGR from 2009 to 2013. However, in recent years, several airlines, especially in the United States, have implemented capacity reductions in response to slowing customer demand following the global economic downturn and in order to improve pricing power. These capacity reductions have resulted in lower inventory and higher ticket prices, amid increased airline industry consolidation.

Geographic mix

We have a leading share of GDS-processed air bookings in the largest travel market, North America (55%), as well as in two large growth markets, Latin America (57%) and APAC (39%) in 2013. See "Method of Calculation" for an explanation of the methodology underlying our GDS-processed air bookings share calculation. For the year ended December 31, 2013, we derived approximately 58% of our revenue from the United States, 16% from Europe and 26% from the rest of the world. For the year ended December 31, 2012, we derived approximately 62% of our revenue from the United States, 16% from Europe and 22% from the rest of the world.

There are structural differences between the geographies in which we operate. Due to our geographic concentration, our results of operations are particularly sensitive to factors affecting North America. For example, booking fees per transaction in North America have traditionally been lower than those in Europe. By growing internationally with our TMC and OTA customers and expanding the travel content available on our GDS to target regional traveler preferences, we anticipate that we will maintain share in North America and grow share in Europe, APAC and Latin America.

Continued focus by travel suppliers on cost-cutting and exerting influence over distribution

Travel suppliers continue to look for ways to decrease their costs and to increase their control over distribution. Airline consolidations, pricing pressure during contract renegotiations and the use of direct distribution may continue to subject our business to challenges.

The shift from indirect distribution channels, such as our GDS and Travelocity, to direct distribution channels, may result from increased content availability on supplier-operated websites or from increased participation of meta-search engines, such as Kayak and Google, which direct consumers to supplier-operated websites. This trend may adversely affect our Travel Network contract renegotiations with suppliers that use alternative distribution channels. For example, airlines may withhold part of their content for distribution exclusively through their own direct distribution channels or offer more attractive terms for content available through those direct channels. Similarly, some airlines have also limited the fare content information they distribute through OTAs, including Travelocity.

However, since 2010, we believe the rate at which bookings are shifting from indirect to direct distribution channels has slowed for a number of reasons, including the increased participation of LCC/hybrids in indirect channels. Over the last several years, notable carriers that previously only distributed directly, including JetBlue and Norwegian, have adopted our GDS. Other carriers such as EVA Airways and Virgin Australia have further increased their participation in a GDS. In 2012 and 2013, we believe the rate of shift away from GDSs in the United States stabilized at very low levels, although we cannot predict whether this low rate of shift will continue.

These trends have impacted the revenue of Travel Network, which recognizes revenue for airline ticket sales based on transaction volumes, the revenue of Airline and Hospitality Solutions, which recognizes a portion of its revenue based on the number of PBs, and the results of Travelocity, the profitability of which is based on both the volume of sales and the amount spent by the traveler, depending upon the applicable revenue model. Simultaneously, this focus on cost-cutting and direct distribution has also presented opportunities for Airline and Hospitality Solutions. Many airlines have turned to outside providers for key systems, process and industry expertise and other products that assist in their cost cutting initiatives in order to focus on their primary revenue-generating activities.

We renewed 24 out of 24 planned renewals in 2013 (representing approximately 25% of our Travel Network revenue for the twelve months ended December 31, 2013). We renewed 28 out of 28 planned renewals in 2014 (representing approximately 22% of our Travel Network revenue for the twelve months ended December 31, 2014). We have 38 planned renewals in 2015 (representing approximately 20% of our Travel Network revenue for the twelve months ended December 31, 2014). Although we renewed 28 out of 28 planned renewals in 2014 (representing approximately 22% of Travel Network revenue for the year ended December 31, 2014), we cannot guarantee that we will be able to renew our airline contracts in the future on favorable economic terms or at all.

Shift to SaaS and hosted solutions by airlines and hotels to manage their daily operations

Initially, large travel suppliers built custom in-house software and applications for their business process needs. In response to a desire for more flexible systems given increasingly complex and constantly changing technological requirements, reduced IT budgets and increased focus on cost efficiency, many travel suppliers turned to third-party solutions providers for many of their key technologies and began to license software from software providers. We believe that significant revenue opportunity remains in this outsourcing trend, as legacy in-house systems continue to migrate and upgrade to third-party systems. By moving away from one-time license fees to recurring monthly fees associated with our SaaS and hosted solutions, our revenue stream has become more predictable and sustainable. The SaaS and hosted models' centralized deployment also allows us to save time and money by reducing maintenance and implementation tasks and lowering operating costs.

Increasing importance of LCC/hybrids in Travel Network and Airline and Hospitality Solutions

Hybrid and LCCs have become a significant segment of the air travel market, stimulating demand for air travel through low fares. LCC/hybrids have traditionally relied on direct distribution for the majority of their bookings. However, as these LCC/hybrids are evolving, many are increasing their distribution through indirect channels to expand their offering into higher-yield markets and to higher-yield customers, such as business and international travelers. Other LCC/hybrids, especially start-up carriers, may choose not to distribute through the GDS until wider distribution is desired.

Over the last five years, we have added airline customers representing over 110 million PBs, including many innovative, fast-growing LCC/hybrids. According to Airbus, LCCs' share of global air travel volume is expected to increase from 17% of revenue passenger kilometers in 2012 to 21% of revenue passenger kilometers by 2032. In our airline reservations products, our travel supplier customer base is weighted towards faster-growing LCC/hybrids, which represented approximately 29% of our 2013 PBs based on T2RL data, and we expect to continue to take advantage of this growth opportunity. In 2012, LCC/hybrids represented approximately 45% of our 2012 PBs. T2RL's LCC/hybrid group included JetBlue and Lion Air in 2012, which we consider LCC/hybrid carriers. T2RL's 2013 calculation excludes these carriers from the LCC/hybrid group. If these two carriers were included as LCC/hybrids in the 2013 calculation, LCC/hybrids would have represented approximately 41% of our 2013 PBs. Furthermore, because of the breadth of our solution set and our proportion of LCC/hybrid customers, we expect to be able to sell more of our solutions to our existing customers as they grow. As our growing LCC/hybrid customers demand additional solutions and capabilities, we expect Airline and Hospitality Solutions revenue to continue benefiting from the higher growth in these types of airlines.

Travel buyers can shift their bookings to or from our Travel Network business

Our Travel Network business relies on relationships with several large travel buyers, including TMCs and OTAs, to drive a large portion of its revenue. Although no individual travel buyer accounts for more than 10% of our Travel Network revenue, the five largest travel buyers of Travel Network were responsible for bookings that represented approximately 32% of our Travel Network revenue for the nine months ended September 30, 2014, and 32% and 36% of our Travel Network revenue for the years ended December 31, 2013 and 2012, respectively. Although our contracts with larger travel agencies often increase the amount of the incentive consideration when the travel agency processes a certain volume or percentage of its bookings through our GDS, travel buyers are not contractually required to book exclusively through our GDS during the contract term. Travel buyers may shift bookings to other distribution intermediaries for many reasons, including to avoid becoming overly dependent on a single source of travel content and increase their bargaining power with the GDS providers. For example, in late 2012, Expedia adopted a dual GDS provider strategy and shifted a sizeable portion of its business from our GDS to a competitor GDS, resulting in a year-over-year decline in our transaction volumes in 2013. Conversely, certain European OTAs including Unister, eTravel and Bravofly that did not previously use our GDS shifted a portion of their business to our GDS.

Increasing travel agency incentive consideration

Travel agency incentive consideration is a large portion of Travel Network expenses. The vast majority of incentive consideration is tied to absolute booking volumes based on transactions such as flight segments booked. Incentive consideration, which often increases once a certain volume or percentage of bookings is met, is provided in two ways, according to the terms of the agreement: (i) on a periodic basis over the term of the contract and (ii) in some instances, up front at the inception or modification of contracts, which is capitalized and amortized over the expected life of the contract. Although this consideration has been increasing in real terms, it has been relatively stable as a percentage of Travel Network revenue over the last four years, partially due to our focus on managing incentive consideration. We believe we have been effective in mitigating the trend towards increasing incentive consideration by offering value-added products and content, such as Sabre Red Workspace, a SaaS product available to our travel buyers that provides an easy to use interface along with many travel agency workflow and productivity tools.

Growing demand for continued technology improvements in the fragmented hotel market

Most of the hotel market is highly fragmented. Independent hotels and small- to medium-sized chains (groups of less than 300 properties) comprise a majority of hotel properties and available hotel rooms, with global and regional chains comprising the balance. Hotels use a number of different technology systems to distribute and market their products and operate efficiently. We offer technology solutions to all segments of the hospitality market, particularly independent hotels and small- to medium-sized chains. As these markets continue to grow, we believe independent hotel owners and operators will continue to seek increased connectivity and integrated solutions to ensure access to global travelers. Gartner estimates that technology spending by the hospitality industry is expected to reach \$32 billion in 2017 (Gartner Enterprise), and we believe we will be well-positioned to meet this increased demand by continuing to provide affordable, web-based distribution technology. For example, we believe our innovative PMS, which is used by more than 4,500 properties globally, is one of the leading third-party web-based PMSs. Our PMS platform complements our industry-leading CRS platform and we expect to launch an integrated hospitality management suite that will centralize all distribution, operations and marketing aspects to facilitate increased accuracy, elimination of redundancies, and increased revenue and cost savings. We anticipate that this will contribute to the continued growth of Airline and Hospitality Solutions, which is ultimately dependent upon these hoteliers accepting and utilizing our products and services.

Travelocity

Travelocity's results were adversely impacted by several factors in recent years, including margin pressure from suppliers and reduced bookings on our websites. For the three years ended December 31, 2013, Travelocity

experienced an approximately 9% compound annual revenue decline due to intense competition within the travel industry, including from supplier direct websites, online agencies and other suppliers of travel products and services. The increased level of competition led to declines in fees paid to us pursuant to new long-term supplier agreements with several large North American airlines in 2011 as well as lower transaction volumes. In 2012, transaction revenues were impacted by the loss of a key TPN customer late in the third quarter as a result of this customer's contract ending without renewal. This loss was partially offset by the addition of a new TPN customer, which signed a multi-year agreement.

Lower transaction volumes on our websites also impacted our media revenue. Due to the reduction in site traffic associated with lower hotel transaction volumes and the change in customer demographics associated with the loss of a key TPN customer in 2012, Travelocity's relevance as an advertising platform and the media revenues we derived from advertising were negatively affected. In 2012, these challenges contributed to a significant decline year over year. For the year ended December 31, 2013, we experienced a \$5 million decline in media revenue compared to 2012.

Intense competition in the travel industry has historically led OTAs and travel suppliers to spend aggressively on online marketing. The amount we spent on online marketing declined in 2011 and was less effective at driving transaction revenue than it was in 2010. In response, we modified our customer acquisition strategy in 2012, refocusing on more efficient marketing channels and refreshing the approach to the brand, while reducing the amount spent on marketing.

As a result of these and other factors, we initiated plans in the third quarter of 2013 to shift our Travelocity business in the United States and Canada away from a high fixed-cost model to a lower-cost, performance-based revenue structure. On August 22, 2013, Travelocity entered into an exclusive, long-term strategic marketing agreement with Expedia. Under the Expedia SMA, Expedia powered the technology platforms for Travelocity's existing U.S. and Canadian websites as well as provided Travelocity with access to Expedia's supply and customer service platforms. In connection with the Expedia SMA we also entered into the Put/Call Agreement. The Expedia SMA represented a strategic decision to reduce direct costs associated with Travelocity and to provide our customers with the benefit of Expedia's long-term investment in its technology platform as well as its supply and customer service platforms, which we expected to increase conversion and operational efficiency and allows us to shift our focus to Travelocity's marketing strengths. See "Business—Our Businesses—Travelocity."

Under the terms of the Expedia SMA and through the date of the sale of Travelocity.com to Expedia, Inc. on January 23, 2015, Expedia paid us a performance-based marketing fee that varied based on the amount of travel booked through Travelocity-branded websites powered by Expedia. The marketing fee we received was recorded as marketing fee revenue and the cost we incurred to promote the Travelocity brand and for marketing was recorded as selling, general and administrative expense in our results of operations. As a result of transactions being processed through Expedia's platform instead of the Travelocity platform, the revenue we derived from the merchant, agency and media revenue models declined. In connection with this migration, we no longer were considered the merchant of record for merchant transactions, and therefore we no longer collected cash from consumers, received transaction fees and commissions directly from travel suppliers, received service fees or insurance related revenue directly from customers or directly market or received media revenue from advertisers on our websites. We instead collected the marketing fee revenue from Expedia, which was net of costs incurred by Expedia in connection with these activities. Additionally, Travelocity no longer received incentive consideration from Travel Network as intersegment revenue, and Expedia was not required to use Travel Network for shopping and booking of non-air travel for Travelocity.com and Travelocity.ca.

In the fourth quarter of 2013, we continued our restructuring of Travelocity by implementing a plan to restructure lastminute.com, the European portion of the Travelocity business, in order to allow lastminute.com to operate independently. During the year ended December 31, 2013, we recorded \$6 million in restructuring charges associated with employee termination benefits related to this restructuring plan. We did not record material charges during the nine months ended September 30, 2014 associated with this restructuring plan.

In February 2014, as a further step in our restructuring plans for Travelocity, we completed a sale of assets associated with Travelocity Partner Network ("TPN"), a business-to-business private white label website offering. In connection with the sale, Travelocity entered into a Transition Services Agreement ("TSA") with the acquirer to provide services to maintain the websites and certain technical and administrative functions for the acquirer until a complete transition occurs or the TSA terminates. The proceeds to be received under the sale agreement and the TSA were allocated across these multiple agreements based on a relative fair value allocation. During the nine months ended September 30, 2014, we recorded a loss on disposition of \$3 million which is included in restructuring charges in our consolidated statements of operations.

On August 27, 2014, we announced that we were reviewing strategic options for lastminute.com as part of our strategy to focus on our core business as the world's leading technology provider to the global travel and tourism industry. On December 16, 2014, we announced that Bravofly Rumbo Group made a binding offer to acquire lastminute.com. The transaction is expected to be completed in the first quarter of 2015. We cannot provide any assurance that this transaction will occur on the terms described herein or at all. See "Summary—Recent Developments."

On January 23, 2015, we announced the sale of Travelocity.com to Expedia, Inc. Following the sale of Travelocity.com to Expedia, Inc., the Expedia SMA was terminated. See "Summary—Recent Developments." The acquirer of Travelocity.com has signed, and the acquirer of lastminute.com has committed to sign as part of its binding offer, a long term agreement with our Travel Network business to continue to utilize our GDS for bookings which will generate incentive consideration to be paid by us to the acquirers.

As a result of the change in Travelocity's business model under the Expedia SMA, prior to the sale of Travelocity.com, and the sale of our TPN business, the revenue contribution from the Travelocity segment was in the range of 55% to 65% of 2013 levels after the Expedia SMA was implemented. Due to the elimination of the intersegment revenue between Travelocity and Travel Network, intersegment eliminations substantially decreased in connection with the Expedia SMA. See "—Components of Revenues and Expenses—Intersegment Transactions." Correspondingly, we ceased certain internal processes, including back office functions, associated with our Travelocity-branded technology platforms and TPN business. Through the date of the sale of Travelocity.com to Expedia, Inc. on January 23, 2015, our costs from the Travelocity segment have significantly decreased and are in the range of 45% to 55% of 2013 levels. Ongoing costs in our Travelocity business in the United States and Canada primarily consisted of marketing the Travelocity website, marketing staff and support staff.

As a result, our plan resulted in improved margins and profitability for our Travelocity segment.

The implementation of the Expedia SMA resulted in various restructuring costs, including asset impairments, exit charges including employee termination benefits and contract termination fees, and other related costs such as consulting and legal fees. As a result of this restructuring plan, we recorded \$22 million in restructuring charges in our results of operations during the year ended December 31, 2013, which included \$4 million of asset impairments, \$12 million of employee termination benefits, and \$6 million of other related costs. We did not record any material restructuring charges in our results of operations during the nine months ended September 30, 2014 or twelve months ended December 31, 2014 in connection with these transactions. Contract termination costs represent an estimate of costs we may incur as we negotiate with our vendors to terminate contracts and costs for contracts we are unable to renegotiate and receive no future benefit. The actual amount incurred may differ significantly from this estimate.

Travelocity's working capital was impacted by the Expedia SMA and the sale of TPN. As of September 30, 2014 and December 31, 2013, we had approximately \$107 million and \$214 million, respectively, in total travel supplier liabilities of which \$23 million and \$129 million, respectively, represents the liability to travel suppliers in connection with Travelocity.com and TPN. This liability is being extinguished as a result of the Expedia SMA and the sale of TPN as we continue to pay travel suppliers for travel consumed that originated on our technology

platforms. We no longer receive cash directly from consumers and do not incur a payable to travel suppliers for new bookings on our balance sheets. Subsequent to the Expedia SMA and the sale of TPN, our Travelocity-related working capital primarily consisted of amounts attributable to lastminute.com balances as well as amounts due from Expedia offset by payables for marketing and labor related costs. As described in "Description of Certain Indebtedness—Senior Secured Credit Facilities," we have used a portion of the proceeds from our Incremental Term Loan Facility for such working capital purposes.

See "Business—Our Businesses—Travelocity."

Litigation and related costs

We are involved in various claims, legal proceedings and governmental inquiries related to contract disputes, business practices, intellectual property and other commercial, employment and tax matters. We believe we have adequately accrued for such matters, and for the costs of defending against such matters, which have been and may continue to be expensive. However, litigation is inherently unpredictable and although we believe that our accruals are adequate and we have valid defenses in these matters, unfavorable resolutions could occur, which could have a material adverse effect on our results of operations or cash flows in a particular reporting period. See "Business—Legal Proceedings."

On October 30, 2012, we entered into a settlement agreement to resolve the outstanding state and federal lawsuits with American Airlines filed in 2011 and, as a result of the terms of the settlement, among other things renewed our distribution agreement with American Airlines. The settlement and distribution agreement was approved by the court presiding over the restructuring proceedings for AMR Corporation, American Airlines' parent company, pursuant to an order made final on December 20, 2012. We expensed \$347 million in 2012 related to this settlement agreement. On April 21, 2011, US Airways sued us in federal court in the Southern District of New York alleging federal antitrust claims. We are also involved in an antitrust investigation by the DOJ relating to pricing and the conduct of our GDS business and in antitrust litigation involving hotel room prices. See Note 20, Commitments and Contingencies—Legal Proceedings—US Airways Antitrust Litigation, Department of Justice Investigation and Hotel Related Antitrust Proceedings, to our audited consolidated financial statements included elsewhere in this prospectus. See also Note 13, Contingencies—Legal Proceedings—US Airways Antitrust Litigation and DOJ Investigation, to our unaudited consolidated financial statements included elsewhere in this prospectus.

Customer Mix

We believe we have a broadly diversified customer mix which supports our stable revenue base. We serve two principal types of customers: travel suppliers, which we serve in both our Travel Network business and Airline and Hospitality Solutions business; and travel buyers, which we serve in our Travel Network business and who purchase a wide variety of travel content in our marketplace. Today, our Travel Network marketplace includes a diversified group of travel suppliers, including approximately 400 airlines, 125,000 hotel properties, 30 car rental brands, 50 rail carriers, 16 cruise lines and 200 tour operators. We connect these travel suppliers via our GDS platform to approximately 400,000 travel agents, spread globally across 145 countries. Importantly, none of our travel buyers or travel suppliers represented more than 10% of our total Travel Network revenue for the years ended December 31, 2013 and 2012. Additionally, our Airline and Hospitality Solutions segment represented approximately 225 airlines, 17,500 hotel properties, and more than 700 other customers, including airports, corporate aviation fleets, governments and tourism boards. Within our Airline and Hospitality Solutions business, no single customer represented more than 10% of total Airline and Hospitality Solutions revenues for the years ended December 31, 2013 and 2012.

Due to the quality of our products and services, we have experienced a high level of historical Customer Retention in both our Travel Network and Airline and Hospitality Solutions businesses. In general, our business is characterized by non-exclusive multi-year agency and supplier contracts, with durations that typically range

from three to five years for our major airline suppliers and five to ten years for our major travel agency customers in our Travel Network business, and in our Airline and Hospitality Solutions business, three to seven years among our airline customers and one to five years among our hospitality customers. Furthermore, our Travel Network airline supplier contracts expire at different times, with 38 planned renewals for fiscal year 2015. We renewed 24 out of 24 planned renewals in 2013 and 28 out of 28 planned renewals in 2014. A meaningful portion of our travel buyer agreements, typically representing approximately 15% to 20% of our bookings, are up for renewal in any given year. With respect to our Airline and Hospitality Solutions business, airline reservations contracts representing approximately 2% of Airline Solutions' expected 2014 revenue are scheduled for renewal in 2015 and airline reservation contracts representing approximately 9% of Airline Solutions' expected 2014 revenue are scheduled for renewal in 2016. Airline reservations contracts representing approximately 9% of Airline Solutions' expected 2014 revenue are scheduled for renewal in 2017. Hospitality Solutions contract renewals are relatively evenly spaced, with approximately one-third of contracts representing approximately one-third of Hospitality Solutions' 2013 revenue coming up for renewal in any given year. For the year 2013, our Customer Retention rate was approximately 99% for Travel Network, 98% for Airline Solutions and 96% for Hospitality Solutions. We cannot guarantee that we will be able to renew our travel supplier or travel buyer agreements in the future on favorable economic terms or at all.

Our revenue base is broadly diversified, with no single customer comprising more than 10% of our total revenues for the year ended December 31, 2013 or the year ended December 31, 2012. We are subject to a certain degree of revenue concentration among a portion of our customer base. The five largest travel buyers of Travel Network were responsible for bookings that represented approximately 32% of our Travel Network revenue for the nine months ended September 30, 2014, and 32% and 36% of our Travel Network revenue for the years ended December 31, 2013 and 2012, respectively. Our top five Airline and Hospitality Solutions customers represented 24% of our Airlines and Hospitality Solutions revenue for the nine months ended September 30, 2014, and 22% and 20% of our Airline and Hospitality Solutions revenues, for the years ended December 31, 2013 and 2012, respectively. Historical consolidation in the global airline industry, including the mergers of American Airlines and US Airways, Delta and Northwest Airlines, United Airlines and Continental Airlines, as well as Southwest Airlines and AirTran, have generally increased our revenue concentration. If additional consolidation in the airline industry were to occur in the future, our levels of revenue concentration may further increase.

Revenue Models

We employ several revenue models across our businesses with some revenue models employed in multiple businesses. Travel Network primarily employs the transaction revenue model. Airline and Hospitality Solutions primarily employs the SaaS and hosted and consulting revenue models, as well as the software licensing fee model to a lesser extent. Travelocity primarily employed two revenue models: (i) the merchant revenue model or our "Net Rate Program" (applicable to a majority of our hotel net rate revenues) and (ii) the agency revenue model (applicable to most of our airline, car and cruise commission revenues and a small portion of hotel commission revenues). In connection with the Expedia SMA, Travelocity employed the marketing fee revenue model (applicable to revenue generated through Travelocity-branded websites operated by Expedia). Travel Network and, historically, Travelocity also, employed the media revenue model (applicable to advertising revenues). We report revenue net of any revenue-based taxes assessed by governmental authorities that are imposed on and concurrent with specific revenue-producing transactions.

Transaction Revenue Model—This model accounts for substantially all of Travel Network's revenue. We define a "Direct Billable Booking" as any booking that generates a fee directly to Travel Network. These include bookings made through our GDS (e.g., air, car and hotel bookings) and through our joint venture partners in cases where we are paid directly by the travel supplier. Under this model, a transaction occurs when a travel agency or corporate travel department books, or reserves, a travel supplier's product on our GDS, for which we receive a fee. Transaction fees include, but are not limited to, transaction fees paid by travel suppliers for selling their inventory through our GDS and transaction fees paid by travel agency subscribers related to their use of our GDS. We receive revenue from the travel supplier and the travel agency according to the commercial arrangement with each.

Transaction revenue for airline travel reservations is recognized at the time of the booking of the reservation, net of transaction fee reserves for estimated future cancellations. Our transaction fee cancellation reserve was \$8 million at December 31, 2013 and December 31, 2012. Transaction revenue for car rental, hotel bookings and other travel services is recognized at the time the reservation is used by the customer.

SaaS and Hosted Revenue Model—The SaaS and hosted revenue model is the primary revenue model employed by Airline and Hospitality Solutions. This revenue model applies to situations where we host software solutions on our own secure platforms or deploy it through our SaaS solutions, and we maintain the software as well as the infrastructure it employs. Our customers pay us an implementation fee and a recurring usage-based fee for the use of such software pursuant to contracts with terms that typically range between three and ten years and generally include minimum annual volume requirements. This usage-based fee arrangement allows our customers to pay for software normally on a monthly basis to the extent that it is used. Similar contracts with the same customer which are entered into at or around the same period are analyzed for revenue recognition purposes on a combined basis. Revenue from implementation fees is generally recognized over the term of the agreement. The amount of periodic usage fees is typically based on a metric relevant to the software purchased. We recognize revenue from recurring usage-based fees in the period earned. Over the last several years, our customers have shifted toward the SaaS and hosted revenue model as license fee contracts expire, and we expect to continue to facilitate the shift from license fee contracts to the SaaS and hosted revenue model going forward.

Consulting Revenue Model—Airline and Hospitality Solutions offerings that utilize the SaaS and hosted revenue model are sometimes sold as part of multiple-element agreements for which we also provide professional services. Our professional services consist primarily of consulting services focused on helping customers achieve better utilization of and return on their software investment. Often, we provide consulting services during the implementation phase of our SaaS solutions. We account for consulting service revenue separately from implementation and recurring usage-based fees, with value assigned to each element based on its relative selling price to the total selling price. We perform a market analysis on a periodic basis to determine the range of selling prices for each product and service. The revenue for consulting services is generally recognized over the period the consulting services are performed.

Software Licensing Fee Revenue Model—The software licensing fee revenue model is also utilized by Airline and Hospitality Solutions. Under this model, we generate revenue by charging customers for the installation and use of our software products. Some contracts under this model generate additional revenue for the maintenance of the software product. When software is sold without associated customization or implementation services, revenue from software licensing fees is recognized when all of the following are met: (i) the software is delivered, (ii) fees are fixed or determinable, (iii) no undelivered elements are essential to the functionality of delivered software, and (iv) collection is probable. When software is sold with customization or implementation services, revenue from software licensing fees is recognized based on the percentage of completion of the customization and implementation services. Fees for software maintenance are recognized ratably over the life of the contract. We are unable to determine vendor-specific objective evidence of fair value for software maintenance fees. Therefore, when fees for software maintenance are included in software license agreements, revenue from the software license, customization, implementation and the maintenance are recognized ratably over the related contract term.

Travelocity Revenue Models

The Marketing Fee, Merchant, Agency and Media Revenue Models are primarily utilized by the Travelocity segment and effective with the dispositions of Travelocity.com and lastminute.com in 2015 will no longer be utilized.

Marketing Fee Revenue Model—With the implementation of Expedia's technology for our U.S. and Canadian websites beginning late in 2013, Expedia paid us a performance-based marketing fee that varied based on the amount of travel booked through Travelocity-branded websites powered by Expedia. The marketing fee we received was recorded as revenue and the costs we incurred for marketing and to promote the Travelocity brand were recorded as selling, general and administrative expense in our results of operations. See "—Factors Affecting our Results and Comparability—Travelocity."

Merchant Revenue Model—The merchant revenue model or the "Net Rate Program" has been used by Travelocity, except to the extent the marketing fee revenue model applies. We primarily use this model for revenue from hotel reservations and dynamically packaged combinations of travel components. Pursuant to this model, we are the merchant of record for credit card processing for travel accommodations. Even though we are the merchant of record for these transactions, we do not purchase and resell travel accommodations, and we do not have any obligations with respect to the travel accommodations we offer online that we do not sell. Instead, we act as an intermediary by entering into agreements with travel suppliers for the right to market their products, services and other offerings at pre-determined net rates. We market net rate offerings to travelers at prices that include an amount sufficient to pay the travel supplier for providing the travel accommodations and any occupancy and other local taxes, as well as additional amounts representing our service fees, which is how we generate revenue under this model. Under this revenue model, we require prepayment by the traveler at the time of booking.

Travelocity has recognized net rate revenue for stand-alone air travel at the time the travel is booked with a reserve for estimated future canceled bookings. Revenues from vacation packages and car rentals as well as hotel net rate revenues are recognized at the time the reservation is used by the consumer.

For net rate and dynamically packaged combinations sold through Travelocity, we record net rate revenues based on the total amount paid by the customer for products and services, net of our payment to the travel supplier. At the time a customer makes and prepays a reservation, we accrue a supplier liability based on the amount we expect to be billed by our travel suppliers. In some cases, a portion of Travelocity's prepaid net rate and travel package transactions goes unused by the traveler. In these circumstances, Travelocity may not be billed the full amount of the accrued supplier liability. Therefore, we reduce the accrued supplier liability for amounts aged more than six months after the reservation goes unused and record the aged amount as revenue if certain conditions are met. Our process for determining when aged amounts may be recognized as revenue includes consideration of key factors such as the age of the supplier liability, historical billing and payment information, among others.

See "—Factors Affecting our Results and Comparability—Travelocity."

Agency Revenue Model—This model has been employed by Travelocity, except to the extent the marketing fee revenue model applies, and applies to revenues generated via commissions from travel suppliers for reservations made by travelers through our websites. Under this model, we act as an agent in the transaction by passing reservations booked by travelers to the relevant airline, hotel, car rental company, cruise line or other travel supplier, while the travel supplier serves as merchant of record and processes the payment from the traveler.

Under the agency revenue model, Travelocity has recognized commission revenue for stand-alone air travel at the time the travel is booked with a reserve for estimated future canceled bookings. Commissions from car and hotel travel suppliers are recognized upon the scheduled date of travel consumption. We record car and hotel commission revenue net of an estimated reserve for cancellations, no-shows and uncollectable commissions. As of December 31, 2013 and 2012, our reserve was approximately \$2 million and \$3 million, respectively.

See "—Factors Affecting our Results and Comparability—Travelocity."

Media Revenue Model—The media revenue model has been used to record advertising revenue from entities that advertise products on Travelocity's websites, except to the extent the marketing fee revenue model applies, and, to a lesser extent, on our GDS. Advertisers use two types of advertising metrics: (i) display advertising and (ii) action advertising. In display advertising, advertisers usually pay based on the number of customers who view the advertisement, and are charged based on cost per thousand impressions. In action advertising, advertisers usually pay based on the number of customers who perform a specific action, such as click on the advertisement, and are charged based on the cost per action. Advertising revenues are recognized in the period that the advertising impressions are delivered or the click-through or other specific action occurs.

See "—Factors Affecting our Results and Comparability—Travelocity."

Components of Revenues and Expenses

Revenues

Travel Network

Travel Network primarily generates revenues from the transaction revenue model, as well as revenue from certain services we provide our joint ventures and the sale of aggregated bookings data to carriers. See "—Revenue Models."

Airline and Hospitality Solutions

Airline and Hospitality Solutions primarily generates revenue from the SaaS and hosted revenue model, the consulting revenue model, as well as the software licensing fee model to a lesser extent. Over the last several years, our customers have shifted toward the SaaS and hosted revenue model as license fee contracts expire, and we expect to continue to facilitate the shift from license fee contracts to the SaaS and hosted revenue model going forward. See "—Revenue Models."

Travelocity

Travelocity generated transaction revenue through the merchant revenue model and the agency revenue model, and non-transaction revenue, in each case, except to the extent the marketing fee model applied. See "—Factors Affecting our Results and Comparability—Travelocity." Transaction revenue comprised of (i) stand-alone air transaction revenue (i.e., revenue from the sale of air travel without any other products) and (ii) other transaction revenue (i.e., revenue from hotel suppliers, packages which include multiple travel products, lifestyle products such as theatre tickets and services).

Except to the extent the marketing fee model applied, Travelocity also generated revenues from fees from offline (e.g., call center agent transacted) bookings for air and packages and insurance revenues from third-party insurance providers whose air, total trip and cruise insurance we offer on our websites.

Additionally, Travelocity generated intersegment transaction revenue from Travel Network, consisting of incentive consideration earned for Travelocity transactions processed through our GDS and fees paid by Travel Network and Airline and Hospitality Solutions for corporate trips booked through the Travelocity online booking technology. For the nine months ended September 30, 2014, intersegment revenue substantially decreased in connection with the Expedia SMA. Intersegment transaction revenue is eliminated in consolidation.

Non-transaction revenue consisted of advertising revenue from the media revenue model, paper ticket fees and services, and change and reissue fees.

Cost of Revenue

Travel Network

Travel Network cost of revenues consists primarily of:

- Incentive Consideration—payments or other consideration to travel agencies for reservations made on our GDS which have accrued on a monthly basis. Incentive consideration provided on a periodic basis over the term of the contract, is recorded to cost of revenue. Travel Network provides incentive consideration to Travelocity for Travelocity transactions processed through our GDS. Intersegment revenue substantially decreased in connection with the Expedia SMA. Intersegment expense is eliminated in consolidation. See "—Components of Revenues and Expenses—Intersegment Transactions."
- *Technology Expenses*—data processing, data center management, application hosting, applications development and maintenance and related charges.

- Labor Expenses—salaries and benefits paid to employees supporting the operations of the business.
- Other Expenses—includes services purchased, facilities and corporate overhead.

Airline and Hospitality Solutions

Airline and Hospitality Solutions cost of revenues consists primarily of:

- Labor Expenses—salaries and benefits paid to employees for the development, delivery and implementation of software.
- Technology Expenses—data processing, data center management, application hosting, applications development and maintenance and related charges resulting from the hosting of our solutions.
- Other Expenses—includes services purchased, facilities and other costs.

Travelocity

Except as described below, Travelocity cost of revenue has consisted primarily of:

- Volume Related Expenses—customer service costs; credit card fees and technology fees; charges related to fraudulent bookings and compensation to customers, i.e., for service related issues.
- Technology Expenses—data processing, data center management, applications development, maintenance and related charges.
- Labor Expenses—salaries and benefits paid to employees supporting the operations of the business.
- *Other Expenses*—includes services purchased, facilities and other costs.

Following the Expedia SMA, Travelocity did not incur significant cost of revenues with respect to Travelocity's existing websites in the United States and Canada.

Corporate

Corporate cost of revenue includes certain shared technology costs as well as stock-based compensation expense, litigation expenses associated with occupancy or other taxes and other items that are not identifiable with one of our segments.

Depreciation and amortization

Cost of revenue includes depreciation and amortization associated with property and equipment; software developed for internal use that supports our revenue, businesses and systems; amortization of contract implementation costs which relates to Airlines and Hospitality Solutions; and intangible assets for technology purchased through acquisitions or established with our take-private transaction.

Amortization of upfront incentive consideration

We provide upfront payments or other consideration to travel agencies for reservations made on our GDS which are capitalized and amortized over the expected life of the contract.

Selling, General and Administrative Expenses

Selling, general and administrative expenses consist of personnel-related expenses for employees that sell our services to new customers and administratively support the business, commission payments made to travel agency and distribution partners of Travelocity, advertising and promotional costs primarily for Travelocity, certain settlement costs and costs to defend legal disputes, bad debt expense, depreciation and amortization and

other costs. In connection with the Expedia SMA, Travelocity no longer incurred significant non-marketing related expenses; instead, the marketing fee we received under the Expedia SMA is net of costs incurred by Expedia in connection with these activities. The marketing costs we incurred to promote the Travelocity brand are recorded as selling, general and administrative expenses.

Intersegment Transactions

We account for significant intersegment transactions as if the transactions were with third parties, that is, at estimated current market prices. The majority of the intersegment revenues and cost of revenues are between Travelocity and Travel Network, consisting mainly of accruals for incentive consideration, net of data processing fees incurred, by Travel Network to Travelocity for transactions processed through our GDS, transaction fees paid by Travelocity to Travel Network for transactions facilitated through our GDS in which the travel supplier pays Travelocity directly, and fees paid by Travel Network to Travelocity for corporate trips booked through the Travelocity online booking technology. During the second quarter of 2014, Travel Network charged Travelocity a fee of approximately \$7 million for not meeting certain minimum booking level requirements. This fee was recorded as revenue on Travel Network and expensed on Travelocity in our segment results and is eliminated in consolidation. In addition, Airline and Hospitality Solutions pays fees to Travel Network for airline and hotel segments booked through our GDS. Due to the elimination of the intersegment revenue between Travelocity and Travel Network with the Expedia SMA, intersegment eliminations have substantially decreased for the nine months ended September 30, 2014 compared to the prior year. See Note 14, Segment Information, to our unaudited consolidated financial statements included elsewhere in this prospectus.

Matters Affecting Comparability

Mergers and Acquisitions

Our results of operations have been affected by mergers and acquisitions as summarized below.

Mergers and Acquisitions in 2014

On September 11, 2014, we acquired the assets of Genares, a global, privately-held hospitality technology company, to further strengthen Sabre's position as a leading technology partner to hoteliers worldwide. The acquisition added more than 2,300 independent and chain hotel properties to Sabre's existing Hospitality Solutions portfolio.

Mergers and Acquisitions in 2013

We had no acquisitions in the year ended December 31, 2013.

Mergers and Acquisitions in 2012

In the third quarter of 2012, we acquired all of the outstanding stock and ownership interests of PRISM, a leading provider of end-to-end airline contract business intelligence and decision support software. The acquisition, which adds to our portfolio of products within the Airline and Hospitality Solutions, allows for new relationships with airlines and adds to our existing business intelligence capabilities.

Mergers and Acquisitions in 2011

In the first quarter of 2011, we completed the acquisition of Zenon N.D.C., Limited, a provider of GDS services to travel agents in Cyprus. This acquisition further expands Travel Network within Europe.

In the second quarter of 2011, we completed the acquisition of SoftHotel, Inc., a provider of web-based property management solutions for the hospitality industry. This acquisition brings Airline and Hospitality Solutions closer to a fully integrated web-based solution that combines distribution, marketing and operations into a single platform for hotel customers.

Dispositions Impacting Results from Continuing Operations

Dispositions in 2014

In February 2014, as a further step in our restructuring plans for Travelocity, we completed a sale of assets associated with TPN. In connection with the sale, Travelocity entered into a TSA with the acquirer to provide services to maintain the websites and certain technical and administrative functions for the acquirer until a complete transition occurs. The proceeds to be received under the sale agreement and the TSA were allocated across these multiple agreements based on a relative fair value allocation which resulted in no gain or loss on the sale.

Dispositions in 2013

On June 18, 2013, we completed the sale of certain assets of TBiz operations to a third-party, which resulted in reduced revenue and expenses for Travelocity in 2013 compared to 2012. TBiz provides managed corporate travel services for corporate customers. We recorded a loss on the sale of \$3 million, net of tax, including the write-off of \$9 million of goodwill attributed to TBiz based on the relative fair value to the Travelocity North America reporting unit, in our consolidated statement of operations.

Dispositions in 2012

On February 24, 2012, we completed the sale of our 51% stake in Sabre Pacific, an entity jointly owned by a subsidiary of Sabre (51%) and Abacus (49%), to Abacus for \$46 million of proceeds, which resulted in reduced revenue and expense for Travel Network in 2013 compared to 2012, and to a greater extent, in 2012 compared to 2011. Of the proceeds received, \$9 million was for the sale of stock, \$18 million represented the repayment of an intercompany note receivable from Sabre Pacific, which was entered into when the joint venture was originally established, and the remaining \$19 million represented the settlement of operational intercompany receivable balances with Sabre Pacific and associated amounts we owed to Abacus. We recorded \$25 million as gain on sale of business in our consolidated statements of operations. We have also entered into a license and distribution agreement with Sabre Pacific, under which it will market, sub-license, distribute, provide access to and support for our GDS in Australia, New Zealand and surrounding territories. Sabre Pacific is required to pay us an ongoing transaction fee based on booking volumes under this agreement. As of December 31, 2011, the assets and liabilities of Sabre Pacific were classified as held for sale on our consolidated balance sheet. For the year ended December 31, 2012, joint venture equity income included a \$24 million impairment of goodwill recorded by Abacus associated with its acquisition of Sabre Pacific.

Dispositions in 2011

During 2011, we completed no significant dispositions impacting our results of continuing operations.

For a complete list of dispositions, including dispositions classified as discontinued operations, see Note 2, Discontinued Operations and Dispositions to our unaudited consolidated financial statements and Note 4, Discontinued Operations and Dispositions, to our audited consolidated financial statements included elsewhere in this prospectus.

Seasonality

The travel industry is seasonal in nature. Travel bookings for Travel Network, and the revenue we derive from those bookings, decrease significantly each year in the fourth quarter, primarily in December. We recognize air-related revenue at the date of booking and, because customers generally book their November and December holiday leisure-related travel earlier in the year, and business-related travel declines during the holiday season, revenue resulting from bookings is typically lower in the fourth quarter. Travelocity revenues were also impacted by the seasonality of travel bookings, but to a lesser extent since commissions from car and hotel travel

suppliers and net rate revenue for hotel stays and vacation packages are recognized at the date of travel. There is a slight increase in Travelocity revenues for the second and third quarters compared to the first and fourth quarters due to European travel patterns. Airline and Hospitality Solutions does not experience any significant seasonality patterns in revenue.

Other Items Impacting Comparability

Travelocity business segment moved to discontinued operations

On December 16, 2014, we announced that we had received a binding offer from Bravofly Rumbo Group to acquire lastminute.com and on January 23, 2015, we announced the sale of Travelocity.com to Expedia, Inc. See "Summary—Recent Developments." We will reclassify and report all of the businesses associated with the Travelocity segment as discontinued operations in our 2014 Annual Report on Form 10-K as the segment was considered held for sale as of December 31, 2014. Our historical results contained in this prospectus present the Travelocity segment as a continuing operation.

Reduction of insurance sales fees

On January 24, 2012, the U.S. Department of Transportation implemented new regulations that prohibit carriers and ticket agents from including additional optional services in connection with air transportation, a tour or tour component if the optional service is automatically added to the consumer's purchase if the consumer takes no other action (i.e., if the consumer does not "opt-out"). Prior to the effectiveness of this regulation, we pre-checked the "Yes" box on Travelocity's websites for certain optional services such as travel insurance, while at the same time providing clear and conspicuous disclosure of the inclusion of such services, itemized pricing thereof and the option to remove such services prior to payment and check-out. The implementation of this regulation resulted in significantly fewer customers electing to purchase such services. For the year ended December 31, 2012, we experienced an \$11 million, or 38%, decrease in revenue from insurance sales compared with the year ended December 31, 2011.

Results of Operations

The tables below set forth our consolidated statement of operations data for each of the periods presented. Certain amounts previously reported in our December 31, 2012 and 2011 financial statements have been reclassified to conform to the December 31, 2013 presentation as a result of discontinued operations. In June 2013, we sold certain assets of our Holiday Autos operations to a third party and in November 2013, we completed the closing of the remainder of the Holiday Autos operations such that it represented a discontinued operation. See Note 4, Discontinued Operations and Dispositions, to our audited consolidated financial statements included elsewhere in this prospectus. The impact on our revenue was a reduction of \$65 million and \$76 million for the years ended December 31, 2012 and 2011, respectively. The impact on our operating income was an increase of \$12 million for the year ended December 31, 2012 and a reduction of less than \$1 million for the year ended December 31, 2011.

		Nine Mon	ths En	ıded				
	September 30,				Year	er 31,		
		2014		2013	2013	2012	2011	
		(Amounts in the				s in thousands)		
Revenue	\$	2,229,286	\$	2,303,399	\$ 3,049,525	\$ 2,974,364	\$ 2,855,961	
Cost of revenue		1,399,919		1,423,242	1,904,850	1,819,235	1,736,041	
Selling, general and administrative		575,413		620,226	792,929	1,188,248	806,435	
Impairment		_		138,435	138,435	573,180	185,240	
Restructuring charges		2,325		15,889	36,551			
Operating income (loss)		251,629		105,607	176,760	(606,299)	128,245	
Interest expense, net		(167,332)		(209,653)	(274,689)	(232,450)	(174,390)	
Loss on extinguishment of debt		(33,538)		(12,181)	(12,181)	_		
Gain on sale of business		_		_	_	25,850	_	
Joint venture equity income (loss)		9,367		7,873	12,350	(2,513)	23,501	
Other, net		760		(1,099)	(6,724)	(1,385)	1,156	
Income (loss) from continuing operations before income taxes		60,886		(109,453)	(104,484)	(816,797)	(21,488)	
Provision (benefit) for income taxes		27,878		(5,229)	(14,029)	(195,071)	57,806	
Income (loss) from continuing operations	\$	33,008	\$	(104,224)	\$ (90,455)	\$ (621,726)	\$ (79,294)	

Nine months ended September 30, 2014 and 2013

Revenue

	Nine Mon Septem			
	2014	2013	Change	
	(Amounts in	thousands)		
Revenue by Segment				
Travel Network	\$1,420,341	\$1,381,105	\$ 39,236	3%
Airline and Hospitality Solutions	571,975	522,794	49,181	9%
Travelocity	268,848	457,518	(188,670)	(41)%
Eliminations	(24,253)	(58,018)	33,765	58%
Total Adjusted Revenue	2,236,911	2,303,399	(66,488)	(3)%
Amortization of Expedia SMA incentive payments	(7,625)	_	(7,625)	**%
Total revenue	\$2,229,286	\$2,303,399	\$ (74,113)	(3)%

^{**} not meaningful

Revenue decreased \$74 million, or 3%, for the nine months ended September 30, 2014 compared to the same period in the prior year.

Travel Network—Revenue increased \$39 million, or 3%, for the nine months ended September 30, 2014 compared to the same period in the prior year.

The \$39 million increase in revenue primarily resulted from:

- a \$20 million increase in transaction-based revenue to \$1,242 million as a result of a 7 million increase in Direct Billable Bookings, or 3%, to 292 million for the nine months ended September 30, 2014. This increase was offset by a 1% decrease in the average booking fee primarily due to the resolution of a billing dispute with US Airways, the impact on our average booking fee from US Airways merger with American Airlines and the unfavorable political and economic environment in Venezuela. See "Liquidity and Capital Resources—Political and Economic Environment in Venezuela" for a description of the impact of the environment in Venezuela to our business;
- a \$12 million increase in other revenue primarily related to media and marketing services and also certain services we provide to our joint ventures; and
- a \$7 million increase due to an intersegment fee charged by Travel Network to Travelocity in the second quarter of 2014 for not meeting certain minimum booking levels, which is a customary fee charged to travel agencies that process bookings through our GDS as a result of not meeting contractual minimum booking levels. This fee, which we do not expect to reoccur in subsequent periods, was recorded as revenue on Travel Network and expensed on Travelocity in our segment results and is eliminated in consolidation.

Airline and Hospitality Solutions—Revenue increased \$49 million, or 9%, for the nine months ended September 30, 2014 compared to the same period in the prior year.

The \$49 million increase in revenue primarily resulted from:

• a \$22 million increase in Airline Solutions' SabreSonic CSS revenue for the nine months ended September 30, 2014 compared to the same period in the prior year. PBs increased 27 million, or 8%, to 386 million for the nine months ended September 30, 2014 which resulted in an increase in revenue of \$13 million. The increase in PBs was driven by growth from existing customers. In addition, we recognized \$9 million in revenue during the three months ended September 30, 2014 associated with

the extension of a services contract with a significant customer. This contract was extended in conjunction with a litigation settlement agreement with that customer in 2012. These increases were partially offset by a decrease in revenue from professional services;

- a \$15 million increase in Airline Solutions' commercial and operations solutions revenue, primarily the result of higher revenue from professional services combined with growth in operations solutions; and
- a \$12 million increase in Hospitality Solutions revenue for the nine months ended September 30, 2014 compared to the same period in the prior year driven by an increase in CRS transactions.

Travelocity—Revenue decreased \$189 million, or 41%, for the nine months ended September 30, 2014 compared to the same period in the prior year. The decrease in revenue was primarily due to a \$105 million decrease as a result of the restructuring of our Travelocity business discussed above, as well as a decrease of \$83 million due to the sale of both Travelocity's TPN business in February of 2014 and TBiz in June of 2013.

Eliminations—Intersegment eliminations decreased \$34 million, or 58%, for the nine months ended September 30, 2014 compared to the prior year due to a reduction in the amount of incentive consideration payable to Travelocity from Travel Network as a result of the change in Travelocity's business model. Air travel booked through our Travelocity-branded websites powered by Expedia is contractually required to be processed by Travel Network through the beginning of 2019. The reduction in incentive consideration payable was partially offset by the \$7 million fee Travel Network charged to Travelocity discussed above.

Cost of revenue

	Nine Mont Septem			
	2014 2013		Change	
Coat of management	(Amounts in	thousands)		
Cost of revenue				
Travel Network	\$ 750,318	\$ 728,496	\$ 21,822	3%
Airline and Hospitality Solutions	336,429	339,554	(3,125)	(1)%
Travelocity	84,722	179,623	(94,901)	(53)%
Eliminations	(16,754)	(57,505)	40,751	71%
Total segment cost of revenue	1,154,715	1,190,168	(35,453)	(3)%
Corporate	54,881	53,897	984	2%
Depreciation and amortization	157,146	150,441	6,705	4%
Amortization of upfront incentive consideration	33,177	28,736	4,441	15%
Total cost of revenue	\$1,399,919	\$1,423,242	\$(23,323)	(2)%

Cost of revenue decreased by \$23 million, or 2%, for the nine months ended September 30, 2014 compared to the same period in the prior year.

Travel Network—Cost of revenue increased \$22 million, or 3%, for the nine months ended September 30, 2014 compared to the same period in the prior year. The increase primarily resulted from a \$27 million increase in incentive consideration, partially offset by a decrease in labor and other costs.

Airline and Hospitality Solutions—Cost of revenue decreased \$3 million, or 1%, for the nine months ended September 30, 2014 compared to the same period in the prior year. The decrease is the result of a \$11 million decrease in labor costs, partially offset by a \$7 million increase in technology and transaction-related expenses driven by higher transaction volumes.

Travelocity—Cost of revenue decreased \$95 million, or 53%, for the nine months ended September 30, 2014 compared to the same period in the prior year primarily due to the impact of the Expedia SMA and the sale of our TPN and TBiz businesses. The decrease in cost of revenue is primarily driven by reduced labor and call center costs, lower transaction-related expenses including credit card fees and lower data processing costs.

Eliminations—Intersegment eliminations decreased \$41 million, or 71%, for the nine months ended September 30, 2014 compared to the prior year due to a reduction in the amount of incentive consideration payable to Travelocity from Travel Network as a result of the change in Travelocity's business model. Air travel booked through our Travelocity-branded websites powered by Expedia is contractually required to be processed by Travel Network through the beginning of 2019.

Corporate—Cost of revenue associated with corporate unallocated costs increased \$1 million, or 2%, for the nine months ended September 30, 2014 compared to the same period in the prior year. The increase is primarily due to a \$13 million increase in unallocated labor and other costs and a \$7 million settlement received from a service provider in the same period of the prior year, partially offset by a \$19 million decrease in expenses associated with the general excise tax litigation with the State of Hawaii compared to the same period in the prior year.

Depreciation and amortization—Depreciation and amortization increased \$7 million, or 4%, for the nine months ended September 30, 2014 compared to the same period in the prior year. The increase is primarily due to the completion and amortization of software developed for internal use, partially offset by a decrease in amortization of intangible assets.

Amortization of upfront incentive consideration—Amortization of upfront incentive consideration increased \$4 million, or 15%, for the nine months ended September 30, 2014 compared to the same period in the prior year. The increase is primarily due to an increase in upfront consideration provided to travel agencies in the nine months ended September 30, 2014 compared to the prior year.

Selling, general and administrative expenses

	Nine Months Ended			
	Septem	ber 30,		
	2014	2013	Change	
	(Amounts in	(Amounts in thousands)		
Personnel	\$192,942	\$213,813	\$(20,871)	(10)%
Advertising and promotion	133,795	127,838	5,957	5%
Commission payments to affiliates	21,813	58,759	(36,946)	(63)%
Bad debt	6,372	7,129	(757)	(11)%
Management fees	23,701	5,221	18,480	354%
Other	130,715	127,630	3,085	2%
Depreciation and amortization	73,315	79,836	(6,521)	(8)%
Eliminations	(7,240)		(7,240)	**%
Total selling, general and administrative	\$575,413	\$620,226	\$(44,813)	(7)%

^{**} not meaningful

Selling, general and administrative expenses decreased by \$45 million, or 7%, for the nine months ended September 30, 2014 compared to the same period in the prior year. The decreases in commission payments to affiliates of \$37 million and personnel costs of \$21 million are primarily the result of our Travelocity restructuring activities including the sale of our TPN business in February 2014. The decrease in depreciation and amortization of \$7 million is driven by decreases in amortization of acquisition-related intangible assets. These decreases were partially offset by an \$18 million increase in management fees paid to TPG and Silver Lake related to our initial public offering and a \$6 million increase in advertising and promotion primarily in our Travelocity business in the U.S. and Canada in conjunction with the Expedia SMA.

Impairment

		onths Ended ember 30,		
	 2014 2013		Change	
	 Amounts	in thousands)	·	
Impairment	\$ _	\$ 138,435	\$(138,435)	**%

** not meaningful

In connection with the disposals of TBiz and Holiday Autos in the second quarter of 2013, we initiated an impairment analysis of goodwill and long lived assets in the Travelocity segment which resulted in impairment charges of \$96 million associated with Travelocity—North America and \$42 million associated with Travelocity—Europe. As a result of the impairment charges, the Travelocity segment had no remaining goodwill.

Interest expense, net

		nths Ended mber 30,		
	2014	2014 2013		
	(Amounts in thousands)			
Interest expense, net	\$167,332	\$209,653	\$(42,321)	(20)%

Interest expense, net, decreased \$42 million, or 20%, for the nine months ended September 30, 2014 compared to the same period in the prior year. The decrease is primarily due to the prepayments on our 2019 Notes and Term Loan C and a lower effective interest rate as a result of our repricing amendments completed in February 2014. In addition, interest expense decreased due to lower modification expenses and lower imputed interest expense related to payments made in the fourth quarter of 2013 for our litigation settlement payable to American Airlines.

Loss on extinguishment of debt

	Nine Mont	hs Ended		
	Septemb	oer 30,		
	2014 2013		Change	2
	(Amounts in	thousands)		
Loss on extinguishment of debt	\$ 33,538	\$ 12,181	\$21,357	**%

** not meaningful

During the nine months ended September 30, 2014, we recognized losses on extinguishment of debt of \$31 million in connection with the prepayments on our 2019 Notes and Term Loan C and \$3 million related to the repricing of our Term Loan B completed in February 2014. During the nine months ended September 30, 2013, we recognized a loss on extinguishment of debt of \$12 million as a result of our Amended and Restated Credit Agreement (see "Liquidity and Capital Resources—Senior Secured Credit Facilities").

Joint venture equity income

	Nine Mont Septeml				
	2014	2013	Change		
	(Amounts in	(Amounts in thousands)			
Joint venture equity income	\$ 9,367	\$ 7,873	\$1,494	19%	

Joint venture equity income increased by \$1 million for the nine months ended September 30, 2014 compared to the same period in the prior year.

Other (income) expenses, net

		nths Ended aber 30,		
	 2014	2013	Change	
	(Amounts in	n thousands)		
Other (income) expenses, net	\$ (760)	\$ 1,099	\$(1,859)	**%

^{**} not meaningful

Other income, net, increased \$2 million for the nine months ended September 30, 2014 compared to the prior year. The increase was driven primarily by realized and unrealized foreign currency exchange gains.

Provision (benefit) for income taxes

		nths Ended mber 30,		
	2014	2013	Chang	ge
	(Amounts	(Amounts in thousands)		
Provision (benefit) for income taxes	\$ 27,878	\$ (5,229)	\$33,107	**%

^{**} not meaningful

Our effective tax rates for the nine months ended September 30, 2014 and 2013 were 46% and 5%, respectively. The increase in the effective tax rate for the nine months ended September 30, 2014 as compared to the same period in 2013 was primarily due to the impairment of nondeductible goodwill in the prior year, the amount of current year losses for which no tax benefit can be recognized relative to the amount of pre-tax income and the impact of other discrete items, partially offset by the increase in forecasted earnings in lower tax jurisdictions.

The differences between our effective tax rates and the U.S. federal statutory income tax rate primarily result from our geographic mix of taxable income in various tax jurisdictions as well as the discrete tax items referenced above.

Years ended December 31, 2013, 2012 and 2011

Revenue

	Year Ended December 31,				Chan	ge	
	2013	2012	2011	2013 vs. 20	2013 vs. 2012)11
	(A)	mounts in thousan	ds)				
Revenue by Segment							
Travel Network	\$1,821,498	\$1,795,127	\$1,740,007	\$ 26,371	1%	\$ 55,120	3%
Airline and Hospitality Solutions	711,745	597,649	522,692	114,096	19%	74,957	14%
Travelocity	585,989	659,472	699,604	(73,483)	(11)%	(40,132)	(6)%
Total segment revenue	3,119,232	3,052,248	2,962,303	66,984	2%	89,945	3%
Eliminations	(69,707)	(77,884)	(106,342)	8,177	10%	28,458	27%
Total revenue	\$3,049,525	\$2,974,364	\$2,855,961	\$ 75,161	3%	\$118,403	4%

2013 compared to 2012

Revenue increased \$75 million, or 3%, for the year ended December 31, 2013 compared with the year ended December 31, 2012.

Travel Network—Revenue increased \$26 million, or 1%, for the year ended December 31, 2013 compared with the year ended December 31, 2012. The increase was driven by a \$25 million increase in other revenue primarily from payments in connection with certain services provided to our joint ventures. Transaction-based revenue was flat at \$1,590 million for the year ended December 31, 2013 compared to the prior year. We processed 368 million Direct Billable Bookings in 2013, representing a decrease of 12 million Direct Billable Bookings, or 3%, compared to 2012. This decrease was offset by a 3% increase in the average booking fee.

Airline and Hospitality Solutions—Revenue increased \$114 million, or 19%, for the year ended December 31, 2013 compared with the year ended December 31, 2012.

This \$114 million increase in revenue primarily resulted from:

- a \$48 million increase in Airline Solutions' SabreSonic Customer Sales and Service ("SabreSonic CSS") revenue for the year ended December 31, 2013 compared to the prior year. The increase in revenue was due to an increase of 73 million, or 18%, in processed reservations for PBs to 478 million in 2013. The increase in PBs was primarily due to new customers;
- a \$54 million increase in Airline Solutions' commercial and operations solutions revenue primarily the result of \$25 million generated from our 2012 acquisition of PRISM and a \$29 million increase in other airline software solutions, consulting and professional services; and
- a \$12 million increase in Hospitality Solutions revenue for the year ended December 31, 2013 compared to prior year due to an increase in CRS transactions in 2013.

Travelocity—Revenue decreased \$73 million, or 11%, for the year ended December 31, 2013 compared with the year ended December 31, 2012. This decrease in revenue primarily resulted from a \$59 million decrease resulting from a 5% decline in transaction volumes and a 6% decline in average transaction value, primarily driven by the loss of a large TPN customer in 2012, and an \$11 million decrease in revenue related to the disposition of TBiz during 2013. Media and advertising revenues also declined by \$5 million in the year ended December 31, 2013 compared to the prior year.

2012 compared to 2011

Revenue increased \$118 million, or 4%, for the year ended December 31, 2012 compared with the year ended December 31, 2011.

Travel Network—Revenue increased \$55 million, or 3%, for the year ended December 31, 2012 compared with the year ended December 31, 2011.

This \$55 million increase in revenue primarily resulted from:

- a \$41 million increase in revenue for certain services provided to our joint ventures; and
- an increase of \$12 million in transaction-based revenue due to a 1% increase in the average booking fee partially offset by a decrease of 2 million, or less than 1%, on Direct Billable Bookings to 380 million in 2012.

Airline and Hospitality Solutions—Revenue increased \$75 million, or 14%, for the year ended December 31, 2012 compared with the year ended December 31, 2011.

This \$75 million increase in revenue primarily resulted from:

- a \$36 million increase in Airline Solutions' SabreSonic CSS revenue for the year ended December 31, 2012 compared to the prior year due primarily to an increase of 41 million, or 11%, in PBs to 405 million in 2012. The increase in PB volume was from existing and new customers;
- a \$28 million increase in Airline Solutions' commercial and operations solutions revenue as a result of \$12 million of revenue growth generated from our 2012 acquisition of PRISM and a \$16 million increase in other airline software solutions, consulting and professional services; and
- an \$11 million increase in Hospitality Solutions revenue for the year ended December 31, 2012 compared to the prior year as a result of an increase in CRS transactions in 2012.

Travelocity—Revenue decreased \$40 million, or 6%, for the year ended December 31, 2012 compared with the year ended December 31, 2011.

This \$40 million decrease in revenue primarily resulted from:

- a decline of \$22 million in transaction revenue driven by a 2% decline in transaction volumes and a 13% decline in average transaction value in North America. The decline in transaction volumes was primarily driven by the loss of a large TPN customer in 2012 and the decline in average transaction value was primarily due to the reduction of air insurance revenue as a result of changing the purchase of trip insurance on our website from opt-out to opt-in in early 2012 and the loss of a large TPN customer in 2012. These declines in North America were partially offset by a 6% increase in transaction volumes and an 8% increase in average transaction value in Europe;
- a decline of \$11 million in media revenue in North America and Europe; and
- an \$8 million decline in intersegment revenue primarily associated with incentive consideration received from Travel Network due to a loss of a large TPN customer during 2012. Intersegment revenue is eliminated in consolidation.

Cost of revenue

Year Ended December 31,			Change			
2013	2012	2011	2013 vs. 20	12	2012 vs. 20	11
(A	mounts in thousan	ds)				
\$ 960,705	\$ 951,264	\$ 967,254	\$ 9,441	1%	\$(15,990)	(2)%
449,359	379,228	337,545	70,131	18%	41,683	12%
232,500	245,670	251,814	(13,170)	(5)%	(6,144)	(2)%
(68,990)	(76,874)	(105,259)	7,884	10%	28,385	27%
1,573,574	1,499,288	1,451,354	74,286	5%	47,934	3%
92,142	85,214	74,093	6,928	8%	11,121	15%
202,485	198,206	172,846	4,279	2%	25,360	15%
36,649	36,527	37,748	122	0%	(1,221)	(3)%
\$1,904,850	\$1,819,235	\$1,736,041	\$ 85,615	5%	\$ 83,194	5%
	2013 (A \$ 960,705 449,359 232,500 (68,990) 1,573,574 92,142 202,485 36,649	2013 2012 (Amounts in thousands) \$ 960,705 \$ 951,264 449,359 379,228 232,500 245,670 (68,990) (76,874) 1,573,574 1,499,288 92,142 85,214 202,485 198,206 36,649 36,527	2013 2012 2011 (Amounts in thousands) \$ 960,705 \$ 951,264 \$ 967,254 449,359 379,228 337,545 232,500 245,670 251,814 (68,990) (76,874) (105,259) 1,573,574 1,499,288 1,451,354 92,142 85,214 74,093 202,485 198,206 172,846 36,649 36,527 37,748	2013 2012 2011 2013 vs. 20 (Amounts in thousands) \$ 960,705 \$ 951,264 \$ 967,254 \$ 9,441 449,359 379,228 337,545 70,131 232,500 245,670 251,814 (13,170) (68,990) (76,874) (105,259) 7,884 1,573,574 1,499,288 1,451,354 74,286 92,142 85,214 74,093 6,928 202,485 198,206 172,846 4,279 36,649 36,527 37,748 122	2013 2012 2011 2013 vs. 2012 (Amounts in thousands) \$ 960,705 \$ 951,264 \$ 967,254 \$ 9,441 1% 449,359 379,228 337,545 70,131 18% 232,500 245,670 251,814 (13,170) (5)% (68,990) (76,874) (105,259) 7,884 10% 1,573,574 1,499,288 1,451,354 74,286 5% 92,142 85,214 74,093 6,928 8% 202,485 198,206 172,846 4,279 2% 36,649 36,527 37,748 122 0%	2013 2012 2011 2013 vs. 2012 2012 vs. 2012 (Amounts in thousands) \$ 960,705 \$ 951,264 \$ 967,254 \$ 9,441 1% \$ (15,990) 449,359 379,228 337,545 70,131 18% 41,683 232,500 245,670 251,814 (13,170) (5)% (6,144) (68,990) (76,874) (105,259) 7,884 10% 28,385 1,573,574 1,499,288 1,451,354 74,286 5% 47,934 92,142 85,214 74,093 6,928 8% 11,121 202,485 198,206 172,846 4,279 2% 25,360 36,649 36,527 37,748 122 0% (1,221)

2013 compared to 2012

The total cost of revenue increased by \$86 million, or 5%, for the year ended December 31, 2013 compared with the year ended December 31, 2012.

Travel Network—Cost of revenue increased \$9 million, or 1%, for the year ended December 31, 2013 compared with the year ended December 31, 2012, which primarily resulted from:

- a \$18 million increase in incentive consideration, in line with higher Direct Billable Bookings in regions with favorable booking fee rates;
 partially offset by
- a \$5 million decrease in other operating expenses primarily related to the disposition of Sabre Pacific in February of 2012; and
- a \$2 million decrease in labor costs to \$173 million for the year ended December 31, 2013 compared to \$175 million in the prior year.

Airline and Hospitality Solutions—Cost of revenue increased \$70 million, or 18%, for the year ended December 31, 2013 compared with the year ended December 31, 2012, which primarily resulted from:

- a \$48 million increase in labor costs to \$276 million for the year ended December 31, 2013 compared to \$228 million in the prior year. The increase was attributed to increased headcount to support 2013 implementations, increased customer support and maintenance, additional headcount associated with the acquisition of PRISM in August of 2012 and minor enhancements to our SaaS and hosted systems; and
- an increase of \$12 million in technology-related expenses, driven by higher transaction volumes.

Travelocity—Cost of revenue decreased \$13 million, or 5%, for the year ended December 31, 2013 compared with the year ended December 31, 2012, which primarily resulted from:

- a \$10 million decline in services purchased due to lower call center costs related to the loss of a large TPN customer;
- a decline of \$8 million in transaction-related fees as a result of lower transaction volumes; and
- a decline of \$8 million in labor costs due to reductions in headcount; partially offset by
- a \$12 million increase in other operating expenses primarily related to other fraud-related expenses and credit card chargebacks.

Corporate—Cost of revenue associated with corporate unallocated costs increased \$7 million, or 8% for the year ended December 31, 2013 compared with the year ended December 31, 2012, primarily related to labor costs, which increased by \$8 million to \$20 million in 2013.

Depreciation and amortization—Cost of revenue increased \$4 million, or 2%, for the year ended December 31, 2013 compared with the year ended December 31, 2012, which primarily resulted from:

- a \$40 million increase in depreciation and amortization associated with the completion and amortization of software developed for internal use as well as capitalized implementation costs; and
- a \$3 million increase in amortization of intangible assets related to the PRISM acquisition in August 2012; partially offset by
- a \$38 million decrease in depreciation and amortization as the result of the impairment of certain property and equipment and intangible assets related to Travelocity at the end of 2012.

Amortization of upfront incentive consideration—Amortization of upfront incentive consideration of \$37 million for the year ended December 31, 2013 was flat compared to the prior year.

2012 compared to 2011

The total cost of revenue increased by \$83 million, or 5%, for the year ended December 31, 2012 compared with the year ended December 31, 2011.

Travel Network—Cost of revenue decreased \$16 million, or 2%, for the year ended December 31, 2012 compared with the year ended December 31, 2011, which primarily resulted from:

- a \$27 million decrease in incentive consideration related to the sale of Sabre Pacific; and
- a decrease in labor costs of \$2 million to \$175 million for the year ended December 31, 2012 compared to \$177 million in the prior year; partially offset by
- an \$11 million increase in forward contract expenses.

Airline and Hospitality Solutions—Cost of revenue increased \$42 million, or 12%, for the year ended December 31, 2012 compared with the year ended December 31, 2011, which primarily resulted from:

- an increase in labor costs of \$34 million to \$228 million for the year ended December 31, 2012 compared to \$194 million in the prior year, attributable to increased headcount to support 2012 customer implementations, pending 2013 implementations, increased customer support, and labor costs for minor enhancement and maintenance to our SaaS and hosted systems;
- technology-related expenses increased \$4 million, driven by higher transaction volumes, which were partially offset by lower rates resulting from a renegotiation of our contract with our primary technology provider; and
- a \$3 million increase in other expenses driven by increased outside services purchased to support new customer implementations.

Travelocity—Cost of revenue decreased \$6 million, or 2%, for the year ended December 31, 2012 compared with the year ended December 31, 2011, which primarily resulted from:

- a decrease of \$11 million in labor costs to \$75 million for the year ended December 31, 2012 compared to \$87 million in the prior year, as a result of the completion of a customer implementation in the prior year; and
- \$15 million of reduced bank service charges, credit card fees, and service compensation expenses due to lower merchant volumes; partially offset by
- \$18 million in increased call center costs to provide overall customer support for new TPN customers added in 2011; and
- \$5 million in increased data processing charges during the period.

Corporate—Cost of revenue associated with corporate unallocated costs increased by \$11 million, or 15%, for the year ended December 31, 2012 compared with the year ended December 31, 2011. The increase in cost of revenue was primarily the result of \$25 million in back excise taxes, penalties and interest in 2012 mainly in connection with general excise tax litigation with the State of Hawaii (see Note 20, Commitment and Contingencies, to our audited consolidated financial statements included elsewhere in this prospectus) and a \$9 million increase in shared technology-related expenses. These increases were offset by a \$24 million decrease in labor costs to \$13 million compared to \$37 million in the prior year due to an increase of development labor charges to the segments.

Depreciation and amortization—Cost of revenue increased \$25 million, or 15%, for the year ended December 31, 2012 compared with the year ended December 31, 2011, which primarily resulted from:

- a \$22 million increase in depreciation and amortization primarily associated with the completion and amortization of software developed for internal use as well as capitalized implementation costs; and
- a \$4 million increase in amortization of acquisition-related intangible assets.

Amortization of upfront incentive consideration—Amortization of upfront incentive consideration decreased by \$1 million, or 3%, for the year ended December 31, 2013 compared to the prior year.

Selling, general and administrative expenses

	Year Ended December 31,			Change			
	2013	2012	2011	2013 vs. 20	12	2012 vs. 20)11
			(Amounts	in thousands)			
Personnel	\$278,019	\$ 261,560	\$239,267	\$ 16,459	6%	\$ 22,293	9%
Advertising and promotion	151,589	160,837	187,492	(9,248)	(6)%	(26,655)	(14)%
Commission payments to affiliates	72,002	85,143	97,141	(13,141)	(15)%	(11,998)	(12)%
Litigation charges	_	346,515	_	(346,515)	**%	346,515	**%
Bad debt	9,030	4,465	3,670	4,565	102%	795	22%
Other	177,179	212,201	158,595	(35,022)	(17)%	53,606	34%
Depreciation and amortization	105,110	117,527	120,270	(12,417)	(11)%	(2,743)	(2)%
Total selling, general and administrative	\$792,929	\$1,188,248	\$806,435	\$(395,319)	(33)%	\$381,813	47%

^{**} not meaningful

2013 compared to 2012

Selling, general and administrative expenses decreased \$395 million, or 33%, for the year ended December 31, 2013 compared with the year ended December 31, 2012. This decrease in selling, general and administrative expenses was primarily driven by a \$347 million litigation charge recorded during the year ended December 31, 2012 for the settlement of the state and federal cases with American Airlines, which did not reoccur in the year ended December 31, 2013. Additionally, legal fees within other expenses decreased \$33 million as a result of the settlement of our dispute with American Airlines in 2012. These reductions within other expenses are offset by \$7 million of costs incurred by Travelocity to enhance its offering and pursue a new TPN customer, which did not materialize.

During the year ended December 31, 2013, we also had a decline of \$13 million in commission payments to affiliates due to the loss of a large TPN partner in 2012. These declines are offset by increases in personnel-related expenses including \$16 million in higher salaries and benefits attributed to increased corporate headcount to support the growth of the business and an increase in compensation costs in Travel Network attributed to higher variable compensation awards for employees as a result of improved overall performance.

Depreciation and amortization decreased \$12 million, or 11%, for the year ended December 31, 2013 compared to the prior year. The decrease was the result of the impairment of intangible assets related to Travelocity in the fourth quarter of 2012.

2012 compared to 2011

Selling, general and administrative expenses increased \$382 million, or 47%, for the year ended December 31, 2012 compared with the year ended December 31, 2011. This increase was primarily driven by \$347 million of expenses related to the litigation settlement with American Airlines that occurred during the year ended December 31, 2012. Within other expenses is \$47 million of increased legal fees and other costs associated with various legal disputes throughout 2012 and \$3 million in increased services purchased to facilitate the move of a Travelocity call center to Poland. Personnel-related expenses increased \$22 million as a result of \$11 million in increased corporate headcount and variable compensation awards as well as \$11 million of higher labor costs to support Travelocity. Partially offsetting these increases was a decrease of \$12 million in commission payments to affiliates due to the loss of a large TPN partner in 2012 by Travelocity. Advertising and promotional costs declined due to reductions taken by Travelocity. Travelocity had a \$27 million reduction in advertising spend driven by fewer purchases of non-brand search engine key words and other promotions.

Impairment

	Year	r Ended Decembe	er 31,		inge		
	2013	2012	2011	12	2012 vs. 20	011	
			(Amount	s in thousands)			
Impairment	\$ 138,435	\$ 573,180	\$ 185,240	\$ (434,745)	(76)%	\$ 387,940	209%

2013 compared to 2012

Impairment expense was \$138 million for the year ended December 31, 2013. In the second quarter of 2013, we allocated \$9 million and \$36 million in goodwill to TBiz and Holiday Autos, which are assets within the Travelocity—North America and Travelocity—Europe reporting units, respectively. We therefore initiated an impairment analysis on the remainder of the goodwill associated with these reporting units. Further declines in our current projections of the discounted future cash flows of these reporting units and current market participant considerations led to a \$96 million impairment in Travelocity—North America and a \$40 million impairment in Travelocity—Europe which have been recorded in our results of operations. As of December 31, 2013, Travelocity had no remaining goodwill.

2012 compared to 2011

Impairment expense was \$573 million for the year ended December 31, 2012 compared with \$185 million for the year ended December 31, 2011. Travelocity goodwill was impaired by \$63 million as a result of one of its competitors announcing plans to move towards offering hotel customers a choice of payment options which could adversely affect hotel margins over time. We therefore initiated an impairment analysis of Travelocity as of September 30, 2012. The expected change in the competitive business environment and the resulting impact on our current projections of the discounted future cash flows led to a \$58 million impairment in Travelocity—North America and a \$5 million impairment in Travelocity—Europe. In the fourth quarter of 2012, we continued to see further weakness in Travelocity's business performance resulting in lower projected revenues and declining margins for Travelocity—North America and Travelocity—Europe thus requiring an impairment assessment of Travelocity as of December 31, 2012. As a result, we recorded impairments on long-lived assets of \$281 million for Travelocity—North America, of which \$30 million pertained to software developed for internal use, \$7 million pertained to computer equipment \$6 million related to capitalized implementation costs and the remainder related to definite-lived intangible assets. We also recorded impairments of \$154 million for Travelocity—Europe, of which \$11 million pertained to software developed for internal use, \$4 million pertained to computer equipment and the remainder related to definite lived intangible assets. We also recorded an additional goodwill impairment charge for Travelocity Europe for \$65 million as a result of our updated analysis. In 2012, we further recorded \$20 million of impairment related to leasehold improvements associated with a corporate building that is not occupied and for which we no longer anticipate being able to sublease to a third-party before the end of the lease term. During 2011, we recorded \$185 million of impairment as Travelocity was impacted by a continuing decline in margins due to pressure from competitive pricing, reduced bookings and the resulting impact on our projections of the discounted future cash flows, as well as a still weak economic environment.

Restructuring charges

Year Ei	ded Decem	ber 31,		Chan	ıge	
2013	2013 2012 2011			2013 vs. 2012 2		
	(Amounts in thousands)					
\$36,551	(Amounts		\$36,551	**%	\$ —	**%

^{**} not meaningful

In the third quarter of 2013, we initiated plans to restructure our Travelocity business in connection with which we recorded restructuring charges totaling \$28 million for the year ended December 31, 2013, which included \$18 million of employee termination benefits, \$4 million of asset impairments and \$6 million of other related costs. \$22 million of these restructuring charges was attributable to the restructuring of our Travelocity businesses in the United States and Canada in connection with the Expedia SMA and the remaining \$6 million was attributable to employee termination benefits in connection with the restructuring of lastminute.com, the European portion of our Travelocity business. See "—Factors Affecting Our Results and Comparability—Travelocity."

In the fourth quarter of 2013, we also initiated a restructuring plan to simplify our technology organization, better align costs with our current business, reduce our spend on third-party resources, and to increase focus on product development. The majority of this plan will be completed in 2014. As a part of this restructuring plan, we will reduce our employee base by approximately 350 employees. We recorded a charge of \$8 million associated with employee termination benefits in the fourth quarter of 2013 and do not expect to record material charges in 2014 related to this action. See Note 5, Restructuring Charges, to our audited consolidated financial statements included elsewhere in this prospectus.

Interest expense, net

	Year	Year Ended December 31,			Change		
	2013	2013 2012		2013 vs. 2	012 2012 vs. 2	2011	
	·		(Amounts in	thousands)			
Interest expense, net	\$274,689	\$232,450	\$174,390	\$42,239	18% \$58,060	33%	

2013 compared to 2012

Interest expense, net, increased \$42 million, or 18%, for year ended December 31, 2013 compared with the year ended December 31, 2012. We entered into multiple debt transactions during 2012 and 2013 that increased our overall effective interest rate and increased our debt levels which resulted in additional interest expense of \$40 million during the year ended December 31, 2013. See Note 11, Debt—Senior Secured Credit Facility, to our audited consolidated financial statements included elsewhere in this prospectus. Additionally, debt modification expenses and original issue discount amortization increased by \$8 million during the year ended December 31, 2013 compared to the prior year. We also incurred \$17 million of imputed interest related to a litigation settlement payable during the year ended December 31, 2013. Offsetting these increases was a \$16 million reduction associated with accelerating the amortization of our debt issuance cost in 2012 as well as a \$9 million increase in interest savings as a result of the maturity of certain of our interest rates swaps in 2012. See Note 12, Derivatives, to our audited consolidated financial statements included elsewhere in this prospectus.

2012 compared to 2011

Interest expense, net, increased \$58 million, or 33%, for the year ended December 31, 2012 compared with the year ended December 31, 2011. The change was due to an increase in the interest rate spread on \$2 billion of our term loan as a result of amendments to our credit agreements on February 28, 2012, May 9, 2012 and August 15, 2012, made in connection with the maturity dates of certain loans, as well as the issuance of \$800 million of 8.5% senior secured notes due in 2019. In the first half of 2012, we extended the maturity of \$284 million, or 57%, of our revolving credit facility to 2016 and also extended the maturity of \$1,854 million, or 65%, of our term loan outstanding to 2017, with an increase in interest rate spread from the LIBOR plus 2.00% to LIBOR plus 5.75%. In the second quarter we issued \$400 million of 8.5% senior secured notes due in 2019. In the third quarter of 2012, we paid down \$773 million of our non-extended term loans maturing 2014 through the issuance of \$375 million non-extended term loans maturing in 2017, which bears interest at a rate of LIBOR plus 6.00%, and \$400 million of 8.5% senior secured notes due in 2019.

The increase in interest rates reflected current market pricing for similarly rated debt offerings and resulted in a \$49 million increase in interest expense. Additionally, we incurred \$22 million of expense due to our issuance of senior secured notes in May and September 2012 at a rate of 8.5%. The increase was partially offset by a \$14 million decrease as a result of paying down \$324 million of senior secured notes on August 1, 2011.

Loss on extinguishment of debt

	Year End	led Decemb	er 31,		Change		
	2013	2013 2012 2011			2012	2012 vs. 2011	
			(Amo	unts in thousan	ds)		
ment of debt	\$12,181	\$ —	\$	\$12,181	**%	\$—	**%

not meaningful

Loss on extinguishment of debt was \$12 million for the year ended December 31, 2013 as a result of our debt restructuring transaction in the first quarter of 2013. See "Description of Certain Indebtedness—Senior Secured Credit Facilities."

Gain on sale of business

	Year	Ended Decemb	er 31,		Change			
	2013	2013 2012 2011			012	2012 vs.	2011	
	(Amounts in thousands)							
Gain on sale of business	\$ —	\$25,850	\$	\$(25,850)	**%	\$25,850	**%	

^{**} not meaningful

Gain on sale of business for the year ended December 31, 2012 was \$26 million and primarily related to the sale of our 51% stake in Sabre Pacific to Abacus for \$46 million of proceeds. See "—Matters Affecting Comparability—Dispositions."

Joint venture equity income (loss)

	Year	Ended Decemb	er 31,		Change			
	2013	2013 2012 2011			2012	2012 vs. 2	011	
	,	(Amounts in thousands)						
Joint venture equity income (loss)	\$12,350	\$(2,513)	\$23,501	\$14,863	**%	\$(26,014)	**%	

^{**} not meaningful

2013 compared to 2012

Joint venture equity income increased \$15 million for the year ended December 31, 2013 compared with the year ended December 31, 2012. This change was driven by a \$24 million impairment of goodwill recognized in the year ended December 31, 2012, partially offset by decreased performance of our joint ventures in 2013 compared with the year ended December 31, 2012.

2012 compared to 2011

Joint venture equity income decreased \$26 million for the year ended December 31, 2012 compared with the year ended December 31, 2011. This change was driven by a \$24 million impairment of goodwill recognized in the year ended December 31, 2012 and a decreased performance of our joint ventures in 2012 compared with the year ended December 31, 2011.

Other expenses (income), net

	Year l	Year Ended December 31,			Change				
	2013	2013 2012 2011		2013 vs.	2013 vs. 2012		2011		
			(Amoun	ts in thousand	in thousands)				
e), net	\$6,724	\$1,385 \$(1,156)		\$5,339	**%	\$2,541	**%		

** not meaningful

2013 compared to 2012

Other expenses, net, increased \$5 million for the year ended December 31, 2013 compared with the year ended December 31, 2012. The increase was driven primarily by realized and unrealized foreign currency exchange losses.

2012 compared to 2011

Other expenses, net, increased \$3 million for the year ended December 31, 2012 compared with the year ended December 31, 2011. The increase was driven primarily by realized and unrealized foreign currency exchange losses.

(Benefit) Provision for income taxes

	Year 1	Ended December	31,		Ch	ange			
	2013	2013 2012 2011		2013 vs. 2	2013 vs. 2012		vs. 2012 2012 vs.)11
		(Amounts in thousands)							
(Benefit) provision for income taxes	\$(14,029) \$(195,071) \$57,806		\$181,042	**%	\$(252,877)	**%			

** not meaningful

2013 compared to 2012

We recognized a benefit for income taxes of \$14 million for the year ended December 31, 2013 compared to a benefit of \$195 million for the year ended December 31, 2012. The decrease in the benefit for income taxes was primarily the result of the decrease in pre-tax loss from continuing operations. The effective tax rates were 13% and 24% for the years ended December 31, 2013 and 2012, respectively. Excluding the impacts of (i) impairment charges, (ii) acquisition related amortization expense, (iii) restructuring and other costs, (iv) litigation and taxes, including penalties, (v) sales of businesses and assets, (vi) changes in valuation allowances, and (vii) other tax and non-tax adjustments, our effective tax rates would have been 39% and 37% for the years ended December 31, 2013 and 2012, respectively.

2012 compared to 2011

We recognized a benefit for income taxes of \$195 million for the year ended December 31, 2012 compared to a provision for income taxes of \$58 million in the year ended December 31, 2011. The change was driven primarily by the increase in pre-tax loss from continuing operations. The effective tax rates were 24% and (269)% for the years ended December 31, 2012 and 2011, respectively. Excluding the impacts of (i) impairment charges, (ii) acquisition related amortization expense, (iii) restructuring and other costs, (iv) litigation and taxes, (v) sale of business and assets, (vi) changes in valuation allowances, (vii) increases in tax losses for non-controlling interest, and (viii) other tax and non-tax adjustments, our effective tax rates would have been 37% and 35% for the years ended December 31, 2012 and 2011, respectively.

Quarterly Results of Operations

The following table presents our historical consolidated financial data for our business for each of the eleven quarters in the period ended September 30, 2014. The unaudited quarterly statement of operations data have been prepared on the same basis as our audited consolidated financial statements and, in the opinion of our management, reflect all adjustments, consisting of normal recurring adjustments, necessary for a fair presentation of this data. The historical consolidated data presented below are not necessarily indicative of the results expected for any future period. The following quarterly financial data should be read in conjunction with our audited consolidated financial statements and the related notes included elsewhere in this prospectus.

					Thi	ree Months En	ded				
	Sep. 30, 2014	Jun. 30, 2014	Mar. 31, 2014	Dec. 31, 2013	Sep. 30, 2013	Jun. 30, 2013	Mar. 31, 2013	Dec. 31, 2012	Sep. 30, 2012	Jun. 30, 2012	Mar. 31, 2012
					(Unaudite	d, amounts in	thousands)				
Consolidated Statements of Operations Data:											
Revenue	\$ 756,303	\$ 717,573	\$ 755,410	\$ 746,126	\$ 775,823	\$ 768,232	\$ 759,344	\$ 699,606	\$ 756,740	\$ 748,726	\$ 769,292
Cost of revenue(a)	465,689	444,276	490,723	481,608	474,090	467,365	481,787	477,815	437,024	434,580	469,816
Selling, general and administrative(a)	169,183	205,152	200,309	172,703	208,033	212,364	199,829	292,926	469,278	213,656	212,388
Impairment	_	_	_	_	2,837	135,598	_	496,351	76,829	_	_
Restructuring charges (adjustments)(a)	4,735	_	(2,410)	20,662	15,889	_	_	_	_	_	
Operating income (loss)	116,696	68,145	66,788	71,153	74,974	(47,095)	77,728	(567,486)	(226,391)	100,490	87,088
Net (loss) income attributable to Sabre Corporation	36,563	(10,897)	(2,843)	26,760	5,372	(116,862)	(15,764)	(505,613)	(186,647)	21,357	59,547
Net (loss) income attributable to common											
shareholders	36,563	(13,132)	(11,989)	17,275	(3,870)	(125,867)	(24,736)	(514,551)	(195,354)	12,872	51,094
Consolidated Statements of Cash Flows Data:											
Cash provided by operating activities	\$ 44,171	\$ 5,310	\$ 72,198	\$ (94,874)		\$ 78,672	\$ 92,383	\$ (87,238)	\$ 118,255	\$ 131,451	\$ 149,868
Additions to property and equipment	49,802	58,944	51,639	57,282	57,257	58,786	52,701	55,596	50,217	44,989	42,460
Other Financial Data:											
Adjusted Gross											
Margin(b)	\$ 358,354	\$ 343,000	\$ 342,722	\$ 334,512	\$ 369,054	\$ 362,920	\$ 352,565	\$ 287,713	\$ 378,978	\$ 371,977	\$ 379,621
Adjusted Net Income from continuing operations(c)	39,019	55,381	33,521	69,453	51,737	52,006	43,955	(51,918)	60,247	70,239	72,318
Adjusted EBITDA(c)	229,926	203,707	183,717	207,360	201,349	190,111	192,503	157,176	220,051	213,988	195,414
Adjusted capital expenditures(d)	59,807	68,888	59,292	67,410	67,280	75,420	74,730	78,294	70,863	65,212	57,436
Consolidated Balance Sheet Data											
Cash and cash equivalents	\$ 157,747	\$ 252,380	\$ 286,356	\$ 308,236	\$ 491,588	\$ 186,012	\$ 150,233	\$ 126,695	\$ 302,383	\$ 285,755	\$ 93,177
Long-term debt	3,065,440	3,069,502	3,621,680	3,643,548	3,664,942	3,338,653	3,357,751	3,420,927	3,418,987	3,415,628	3,301,291
Working capital (deficit)	(246,557)	(179,111)	(279,646)	(273,590)	(265,601)	(539,295)	(517,591)	(428,568)	(232,419)	(174,034)	(328,236)

⁽a) Cost of revenue, selling, general and administrative, and restructuring charges (adjustments) for the three months ended March 31, 2014 differ from the amounts presented in our Quarterly Report on Form 10-Q for the three months ended March 31, 2014. Restructuring adjustments of \$1 million and \$1 million were reclassified out of cost of revenue and selling, general and administrative, respectively, and are presented in the restructuring charges (adjustments) line item.

(b) The following table presents a reconciliation of operating income (loss) to Adjusted Gross Margin:

					Thr	ee Months I	Ended				
	Sep. 30, 2014	Jun. 30, 2014	Mar. 31, 2014	Dec. 31, 2013	Sep. 30, 2013	Jun. 30, 2013	Mar. 31, 2013	Dec. 31, 2012	Sep. 30, 2012	Jun. 30, 2012	Mar 31, 2012
					(Unaudited	l, amounts i	n thousand	s)			
Operating income (loss)	\$116,696	\$ 68,145	\$ 66,788	\$ 71,153	\$ 74,974	\$ (47,095)	\$ 77,728	\$(567,486)	\$(226,391)	\$100,490	\$ 87,088
Add back:											
Selling, general and administrative	169,183	205,152	200,309	172,703	208,033	212,364	199,829	292,926	469,278	213,656	212,388
Impairment	_	_	_	_	2,837	135,598	_	496,351	76,829	_	_
Restructuring charges(6)	4,735	_	_	20,662	15,889	_	_	_	_	_	_
Cost of revenue adjustments:											
Depreciation and amortization(3)	47,252	49,087	60,807	52,044	49,421	48,512	52,512	55,319	49,007	47,436	46,444
Amortization of upfront incentive											
consideration(4)	10,388	11,742	11,047	7,913	9,385	9,752	9,599	9,094	8,624	9,496	9,313
Restructuring and other											
costs (adjustments)(6)	4,865	3,726	(216)	8,094	2,582	1,348	591	950	666	775	2,134
Litigation and taxes, including penalties(7)	188	333	606	1,057	5,389	2,627	11,848	(23)	_	_	22,210
Stock-based compensation	2,172	1,940	1,506	886	544	(186)	458	582	965	124	44
Amortization of Expedia SMA incentive payments	2,875	2,875	1,875								
Adjusted Gross Margin	\$358,354	\$343,000	\$342,722	\$334,512	\$369,054	\$362,920	\$352,565	\$ 287,713	\$ 378,978	\$371,977	\$379,621

The following table presents a reconciliation of net loss attributable to Sabre Corporation, the most directly comparable GAAP measure, to Adjusted Net Income and to Adjusted EBITDA:

				Three Months Ended									
	Sep. 30,	Jun. 30,	Mar. 31,	Dec. 31,	Sep. 30,	Jun. 30,	Mar. 31,	Dec. 31,	Sep. 30,	Jun. 30,	Mar. 31,		
	2014	2014	2014	2013	2013	2013	2013	2012	2012	2012	2012		
				((Unaudited	, amounts iı	ı thousands	s)					
Reconciliation of net income and (loss) to Adjusted Net Income to Adjusted EBITDA:													
Net (loss) income attributable to Sabre Corporation	\$ 36,563	\$ (10,897)	\$ (2,843)	\$ 26,760	\$ 5,372	\$(116,862)	\$ (15,764)	\$(505,613)	\$(186,647)	\$ 21,357	\$ 59,547		
Income (loss) from disc ops, net of tax	1,736	5,183	1,098	(13,719)	(3,015)	12,893	11,017	40,492	(9,282)	6,355	11,382		
Net income (loss) attributable to noncontrolling													
interests(1)	720	702	746	728	714	837	584	(49,842)	(4,673)	(717)	(4,085)		
(Loss) income from continuing operations	39,019	(5,012)	(999)	13,769	3,071	(103,132)	(4,163)	(514,963)	(200,602)	26,995	66,844		
Adjustments:													
Impairment(2)	_	_	_	_	2,837	135,598	_	520,151	76,829	_	_		
Acquisition related amortization expense(3)	23,905	23,961	35,478	35,811	35,794	36,209	35,951	41,749	40,815	39,745	40,208		
Gain on sale of business and assets	_	_	_	_	_	_	_	_	(785)	_	(25,065)		
Gain on extinguishment of debt	_	30,558	2,980	_	_	_	12,181	_	_	_	_		
Other, net(5)	(565)	(1,082)	887	5,624	2,429	3,796	(5,125)	1,613	3,535	2,923	(6,686)		
Restructuring and other costs(6)	14,482	6,867	2,708	32,756	21,754	2,376	2,166	3,104	952	1,113	1,607		
Litigation and taxes, including penalties(7)	4,440	2,904	5,152	7,887	8,579	8,327	14,638	122,901	270,923	15,868	8,930		
Stock-based compensation	5,472	11,383	5,579	3,640	2,686	36	2,724	1,214	1,106	5,184	2,330		
Management fees(8)	193	21,576	1,932	1,414	2,126	2,499	2,722	1,512	2,476	1,905	1,876		
Amortization of Expedia SMA incentive payments	2,875	2,875	1,875	_	_	_	_	_	_	_			
Tax impact of net income adjustments	(19,894)	(38,649)	(22,071)	(31,448)	(27,539)	(33,703)	(17,139)	(229,199)	(135,002)	(23,494)	(17,726)		
Adjusted Net Income	69,927	55,381	33,521	69,453	51,737	52,006	43,955	(51,918)	60,247	70,239	72,318		
Adjustments:													
Depreciation and amortization of property and													
equipment(3)	39,524	41,304	41,581	33,796	32,936	31,404	33,347	36,525	33,976	32,591	32,469		
Amortization of capitalized implementation costs(3)	9,084	8,891	9,136	8,513	8,437	7,720	10,881	6,537	5,325	4,855	4,138		
Amortization of upfront incentive payments(4)	10,388	11,742	11,047	7,913	9,385	9,752	9,599	9,094	8,624	9,496	9,313		
Interest expense, net	50,153	53,235	63,944	65,036	63,454	63,669	82,530	61,191	64,973	58,870	47,416		
Remaining (benefit) provision for income taxes	50,850	33,154	24,488	22,649	35,400	25,560	12,191	95,747	46,906	37,937	29,760		
Adjusted EBITDA	\$229,926	\$203,707	\$183,717	\$207,360	\$201,349	\$ 190,111	\$192,503	\$ 157,176	\$ 220,051	\$213,988	\$195,414		

Three Months Ended

March 31, 2014. See Note 2, Summary of Significant Accounting Policies, to our audited consolidated financial statements included elsewhere in this prospectus.

Represents impairment charges to assets (see Note 7, Goodwill and Intangible Assets, to our audited consolidated financial statements included elsewhere in this prospectus) as well as \$24 million in 2012, representing our share of impairment charges recorded by one of our equity method investments, Abacus.

Depreciation and amortization expenses (see Note 2, Summary of Significant Accounting Policies, to our audited consolidated financial statements included elsewhere in this prospectus for associated asset lives):

Acquisition related amortization represents amortization of intangible assets from the take-private transaction in 2007 as well as intangibles associated with acquisitions since that date and a.

b.

amortization of the excess basis in our underlying equity in joint ventures.

Depreciation and amortization of property and equipment includes software developed for internal use.

Amortization of capitalized implementation costs represents amortization of upfront costs to implement new customer contracts under our SaaS and hosted revenue model.

Net income (loss) attributable to non-controlling interests represents an adjustment to include earnings allocated to non-controlling interest held in (i) Sabre Travel Network Middle East of 40% for all periods presented, (ii) Sabre Pacific of 49% through February 24, 2012, the date we sold this business, (iii) Travelocity.com LLC of approximately 9.5% through December 31, 2012, the date we merged this minority interest back into our capital structure and (iv) Sabre Seyahat Dagitim Sistemleri A.S. of 40% beginning in April 2014 for the three months ended September 30, June 30 and

- (4) Our Travel Network business at times provides upfront incentive consideration to travel agency subscribers at the inception or modification of a service contract, which are capitalized and amortized to cost of revenue over an average expected life of the service contract, generally over three to five years. Such consideration is made with the objective of increasing the number of clients or to ensure or improve customer loyalty. Such service contract terms are established such that the supplier and other fees generated over the life of the contract will exceed the cost of the incentive consideration provided upfront. Such service contracts with travel agency subscribers require that the customer commit to achieving certain economic objectives and generally have terms requiring repayment of the upfront incentive consideration if those objectives are not met.
- (5) Other, net primarily represents foreign exchange gains and losses related to the remeasurement of foreign currency denominated balances included in our consolidated balance sheets into the relevant functional currency.
- (6) Restructuring and other costs represents charges associated with business restructuring and associated changes implemented which resulted in severance benefits related to employee terminations, integration and facility opening or closing costs and other business reorganization costs.
- (7) Litigation settlement and tax payments for certain items represents charges or settlements associated with airline antitrust litigation as well as payments or reserves taken in relation to certain retroactive hotel occupancy and excise tax disputes (see Note 13, Contingencies, to our unaudited consolidated financial statements and Note 20, Commitments and Contingencies, to our audited consolidated financial statements included elsewhere in this prospectus).
- (8) We paid an annual management fee to TPG and Silver Lake in an amount between (i) \$5 million and (ii) \$7 million, the actual amount of which was calculated based upon 1% of Adjusted EBITDA, as defined in the MSA, earned by the company in such fiscal year up to a maximum of \$7 million. In addition, the MSA provided for the reimbursement of certain costs incurred by TPG and Silver Lake, which are included in this line item. In connection with our initial public offering, we paid to TPG and Silver Lake, in the aggregate, a \$21 million fee pursuant to the MSA. The MSA was terminated at the completion of our initial public offering.
- (d) Includes capital expenditures and capitalized implementation costs as summarized below:

	Three Months Ended										
	Sep. 30, 2014	Jun. 30, 2014	Mar. 31, 2014	Dec. 31, 2013	Sep. 30, 2013	Jun. 30, 2013	Mar. 31, 2013	Dec. 31, 2012	Sep. 30, 2012	Jun. 30, 2012	Mar 31, 2012
	(Unaudited, amounts in thousands)										
Additions to property and equipment	\$49,802	\$58,944	\$ 51,639	\$57,282	\$57,257	\$58,786	\$ 52,701	\$55,596	\$50,217	\$44,989	\$42,460
Capitalized implementation costs	10,005	9,944	7,653	10,128	10,023	16,634	22,029	22,698	20,646	20,223	14,976
Adjusted capital expenditures	\$59,807	\$68,888	\$ 59,292	\$67,410	\$67,280	\$75,420	\$ 74,730	\$78,294	\$70,863	\$65,212	\$57,436

Liquidity and Capital Resources

On April 23, 2014, we closed our initial public offering of our common stock in which we sold 39,200,000 shares, and on April 25, 2014, the underwriters exercised in full their option to purchase which resulted in the sale of an additional 5,880,000 shares of our common stock. Our shares of common stock were sold at an initial public offering price of \$16.00 per share, which generated \$672 million of net proceeds from the offering after deducting underwriting discounts and commissions and offering expenses.

We used the net proceeds from our initial public offering to repay (i) \$296 million aggregate principal amount of our Term Loan C (see "—Senior Secured Credit Facilities") and (ii) \$320 million aggregate principal amount of our senior secured notes due 2019 at a redemption price of 108.5% of the principal amount. We also used the net proceeds from our offering to pay the \$27 million redemption premium and \$13 million in accrued but unpaid interest on the 2019 Notes. We used the remaining portion of the net proceeds from our offering to pay a \$21 million fee, in the aggregate, to TPG and Silver Lake pursuant to the MSA, which was thereafter terminated.

Our principal sources of liquidity are: (i) cash flows from operations, (ii) cash and cash equivalents and (iii) borrowings under our \$405 million Revolver (see "—Senior Secured Credit Facilities"). Borrowing availability under our Revolver is reduced by our outstanding letters of credit and restricted cash collateral. As of September 30, 2014 and December 31, 2013, our cash and cash equivalents, Revolver, and outstanding letters of credit were as follows (in thousands):

	Sej	ptember 30, 2014	De	2013
		(Amounts	in thousan	ds)
Cash and cash equivalents	\$	157,747	\$	308,236
Revolver outstanding balance				_
Available balance under the Revolver		345,106		285,671
Outstanding letters of credit		(60,057)		(67,949)

We consider cash equivalents to be highly liquid investments that are readily convertible into cash. Securities with contractual maturities of three months or less, when purchased, are considered cash equivalents. We record changes in a book overdraft position, in which our bank account is not overdrawn but recently issued and outstanding checks result in a negative general ledger balance, as cash flows from financing activities.

We invest in a money market fund which is classified as cash and cash equivalents in our consolidated balance sheets and statements of cash flows.

We held no short-term investments as of September 30, 2014 and December 31, 2013.

Utilization

We utilize cash and cash equivalents primarily to pay our operating expenses, make capital expenditures, invest in our products and offerings, pay quarterly dividends on our common stock and service our debt and other long-term liabilities. In the fourth quarter of 2013, we used a portion of our cash and cash equivalents to make a \$100 million litigation settlement payment to American Airlines. In the third quarter of 2014, we made a \$50 million payment to American Airlines in conjunction with the new Airline Solutions contract, which will be amortized as a reduction to revenue over the contract term. This payment reduces non-cash payment credits originally offered to American Airlines as a part of the litigation settlement in 2012, contingent upon the signature of a new reservation agreement, which were extended to include the combined American Airlines and US Airways reservation contract. The non-cash payment credits would have been utilized for future billings under the new agreement.

For the nine months ended September 30, 2014, we have used \$100 million of our cash and cash equivalents to wind down working capital in Travelocity impacted by the Expedia SMA and the sale of TPN as described under "Factors Affecting our Results and Comparability—Travelocity Restructuring."

In the third quarter of 2014, we paid \$30 million of contingent consideration and contingent employment payments related to the acquisition of PRISM in 2012 and \$32 million for the acquisition of certain assets and liabilities of Genares Worldwide Reservation Services, Ltd.

Ability to Generate Cash in the Future

Our ability to generate cash depends on many factors beyond our control, and any failure to meet our debt service obligations could harm our business, financial condition and results of operations. Our ability to make payments on and to refinance our indebtedness, and to fund working capital needs, planned capital expenditures and dividends will depend on our ability to generate cash in the future, which is subject to general economic, financial, competitive, business, legislative, regulatory and other factors that are beyond our control. See "Risk Factors—Risks Related to our Indebtedness and Liquidity—We may require more cash than we generate in our operating activities, and additional funding on reasonable terms or at all may not be available."

Senior Secured Credit Facilities

On February 19, 2013, Sabre GLBL entered into an agreement that amended and restated its senior secured credit facilities (the "Amended and Restated Credit Agreement"). The agreement replaced (i) the existing term loans with new classes of term loans of \$1,775 million (the "Term Loan B") and \$425 million (the "Term Loan C") and (ii) the existing revolving credit facility with a new revolving credit facility of \$352 million (the "Revolver"). Term Loan B matures on February 19, 2019 and amortizes in equal quarterly installments of 0.25%. Term Loan C matures on December 31, 2017. As a result of the April 2014 prepayment, quarterly principal payments on Term Loan C are no longer required. We are obligated to pay \$17 million on September 30, 2017 and the remaining balance on December 31, 2017. A portion of the Revolver matures on February 19, 2018. On September 30, 2013, Sabre GLBL entered into an agreement to amend its amended and restated credit agreement to add a new class of term loans in the amount of \$350 million (the "Incremental Term Loan Facility"). Sabre

GLBL has used a portion, and intends to use the remainder, of the proceeds of the Incremental Term Loan Facility for working capital and one-time costs associated with the Expedia SMA and sale of TPN, including the payment of travel suppliers for travel consumed that originated on our technology platforms and for general corporate purposes. The Incremental Term Loan Facility matures on February 19, 2019 and amortizes in equal quarterly installments of 0.25% commencing with the last business day of December 2013. We are scheduled to make \$22 million in principal payments on our senior secured credit facilities over the next twelve months. On February 20, 2014, we entered into a series of amendments to our Amended and Restated Credit Agreement ("Repricing Amendments") to, among other things, (i) reduce the interest rate margin applicable to the Term Loan B to (x) between 3.00% to 3.25% per annum for Eurocurrency rate loans and (y) between 2.00% to 2.25% per annum for base rate loans and (ii) reduce the Eurocurrency rate floor to 1.00% and the base rate floor to 2.00%. In addition, the Repricing Amendments extended the maturity date of \$317 million of the Revolver to February 19, 2019 and (ii) provided for a revolving commitment increase of \$53 million under the extended portion of the Revolver, increasing total commitments under the Revolver to \$405 million. The extended portion of the Revolver includes an accelerated maturity of November 19, 2018 if on November 19, 2018, the Term Loan B (or permitted refinancings thereof) remains outstanding with a maturity date occurring less than one year after the maturity date of the extended portion of the Revolver.

In April 2014, we made partial prepayments totaling \$296 million of our outstanding indebtedness under the Term Loan C portion of our senior secured credit facilities using proceeds from our initial public offering.

Under the Amended and Restated Credit Agreement, the loan parties are subject to certain customary non-financial covenants, including certain restrictions on incurring certain types of indebtedness, creation of liens on certain assets, making of certain investments, and payment of dividends, as well as a maximum senior secured leverage ratio, which applies if our revolver utilization exceeds certain thresholds. This ratio is calculated as senior secured debt (net of cash) to EBITDA, as defined by the credit agreement. This ratio was 5.5 to 1.0 for 2013 and is 5.0 to 1.0 for 2014. The definition of EBITDA is based on a trailing twelve months EBITDA adjusted for certain items including non-recurring expenses and the proforma impact of cost saving initiatives. This EBITDA is calculated for the purposes of compliance with our debt covenants and differs from the Adjusted EBITDA metric used elsewhere in this prospectus. See Note 11, Debt—Senior Secured Credit Facilities, to our audited consolidated financial statements included elsewhere in this prospectus.

We are also required to pay down the term loans by an amount equal to 50% of annual excess cash flow, as defined in the Amended and Restated Credit Agreement. No excess cash flow payment is required in 2014 with respect to our results for the year ended December 31, 2013. This percentage requirement may decrease or be eliminated if certain leverage ratios are achieved. We are further required to pay down the term loan with proceeds from certain asset sales or borrowings as defined in the Amended and Restated Credit Agreement.

Liquidity Outlook

We believe that cash flows from operations, cash and cash equivalents on hand and the Revolver provide adequate liquidity for our operational and capital expenditures, quarterly dividends on our common stock and other obligations over the next twelve months. From time to time, we may supplement our current liquidity through debt or equity offerings to support future strategic investments or to pay down our \$400 million of senior unsecured notes due in 2016, if we decide not to refinance this indebtedness. See "Risk Factors—Risks Related to our Indebtedness and Liquidity—We may require more cash than we generate in our operating activities, and additional funding on reasonable terms or at all may not be available."

Litigation Settlement Agreement

As a result of our litigation settlement agreement with American Airlines in 2012, we have accrued a settlement liability which consists of several elements, including cash to be paid directly to American Airlines, payment credits to pay for future technology services that we provide, as defined in the settlement agreements, and the estimated fair value of other service agreements entered into concurrently with the settlement agreement.

As of September 30, 2014, our remaining settlement liability under the settlement agreement was \$112 million, of which the current portion of \$75 million is recorded in litigation settlement liability and related deferred revenue and the noncurrent portion of \$37 million is recorded in other noncurrent liabilities. In accordance with the settlement agreement, we paid \$100 million during the fourth quarter of 2013 and \$100 million during the fourth quarter of 2012. We expect to realize cash tax benefits over the next one to four years and payment credits are expected to be used from 2014 through 2017, depending on the level of services we provide to American Airlines. As of December 31, 2012, we recorded the estimated settlement charge of \$347 million, or \$222 million, net of tax, into our results of operations. See Note 20, Commitments and Contingencies, to our audited consolidated financial statements included elsewhere in this prospectus.

Dividends

We paid cash dividends on our common stock in the third and fourth quarter of 2014 and expect to continue to pay quarterly cash dividends thereafter. Our board of directors declared cash dividends of \$0.09 per share of our common stock, which were paid on September 16, 2014 to shareholders of record as of September 1, 2014, and on December 30, 2014 to shareholders of record as of December 15, 2014. We funded this dividend, and intend to fund any future dividends, from cash generated from our operations. Future cash dividends, if any, will be at the discretion of our board of directors and the amount of cash dividends per share will depend upon, among other things, our future operations and earnings, capital requirements and surplus, general financial condition, contractual restrictions, number of shares of common stock outstanding and other factors the board of directors may deem relevant. The timing and amount of future dividend payments will be at the discretion of our board of directors. See "Risk Factors—Risks Related to the Offering and our Common Stock—Our ability to pay regular dividends to our stockholders is subject to the discretion of our board of directors and may be limited by our holding company structure and applicable provisions of Delaware law."

Redemption of Preferred Stock

Prior to the closing of our initial public offering, we amended our Certificate of Incorporation and exercised our right to redeem all of our Series A Cumulative Preferred Stock. The amendment to our Certificate of Incorporation modified the redemption feature of the Series A Cumulative Preferred Stock to allow for settlement using cash, shares of our common stock or a mix of cash and shares of our common stock. On April 23, 2014, we redeemed all of our outstanding shares of Series A Cumulative Preferred Stock in exchange for 40,343,529 shares of our common stock, which was delivered pro rata to the holders thereof concurrently with the closing of our initial public offering.

Tax Receivable Agreement

Immediately prior to the closing of our initial public offering, we entered into the TRA. Based on current tax laws and assuming that we and our subsidiaries earn sufficient taxable income to realize the full tax benefits subject to the TRA, (i) we expect that future payments under the TRA relating to the Pre-IPO Tax Assets could aggregate to between \$330 million and \$380 million over the next six years (assuming no changes to current limitations on our ability to utilize our NOLs under Section 382 of the Code), which we estimate will represent approximately 85% to 95% of the total payments we will be required to make under the TRA and (ii) we do not expect material payments to occur before 2016. Payments under the TRA are not conditioned upon the parties' continuing ownership of the company.

Political and Economic Environment in Venezuela

Venezuela has imposed currency controls, including volume restrictions on the conversion of bolivars to U.S. dollars, which impact the ability of certain of our airline customers operating in the country to obtain U.S. dollars to make timely payments to us. Consequently, the collection of accounts receivable due to us can be, and has been, delayed. Due to the nature of this delay, we have recorded specific reserves against all outstanding balances due to us and are deferring the recognition of any future revenues effective January 1, 2014 until cash is

collected in accordance with our policies. Accordingly, our accounts receivable are subject to a general collection risk, as there can be no assurance that we will be paid from such customers in a timely manner, if at all. We collected approximately \$14 million of accounts receivable due to us during the nine months ended September 30, 2014, and had \$9 million of accounts receivable outstanding as of September 30, 2014, which will be recognized as revenue when cash is received. We collected an additional \$7 million of accounts receivable due to us from October to December 2014. In January 2014, Venezuela announced a dual-foreign exchange rate system, which has effectively devalued the local currency and subjected airlines to an exchange rate for U.S. dollars available at auctions that has been significantly higher than the official exchange rate. In conjunction with the political and economic uncertainty in Venezuela, demand for travel by local consumers has declined. Certain airlines have scaled back operations in response to the reduced demand as well as the currency controls which has impacted our airline customers in Venezuela. As a result, our revenues derived from our Venezuelan operations in 2014 were reduced as compared to our revenues for 2013. During the year ended December 31, 2013, we derived 1% of our total revenue from our airline customers operating in Venezuela.

Working Capital

	As of December 31,			Change		
	2013	2012	2011	2013 vs. 2012	2012 vs. 2011	
Comment consts		(A	mounts in thousand	ls)		
Current assets	\$ 308,236	<u>ቀ 1ጋር ር</u> በር	¢	Ф 101 F41	\$ 68.344	
Cash and cash equivalents	+,	\$ 126,695	\$ 58,351	\$ 181,541	,	
Restricted cash	2,359	4,440	8,786	(2,081)	(4,346)	
Accounts receivable, net	434,288	417,240	380,729	17,048	36,511	
Prepaid expenses and other current assets	53,378	46,020	38,960	7,358	7,060	
Current deferred income taxes	41,431	32,938	31,629	8,493	1,309	
Other receivables, net	29,511	42,334	77,783	(12,823)	(35,449)	
Current assets held for sale	_	_	27,624	_	(27,624)	
Assets of discontinued operations	13,624	87,003	144,386	(73,379)	(57,383)	
Total current assets	882,827	756,670	768,248	126,157	(11,578)	
Current liabilities						
Accounts payable	\$ 111,386	\$ 124,893	\$ 168,307	\$ (13,507)	\$ (43,414)	
Travel supplier liabilities and related deferred revenue	213,504	218,023	203,615	(4,519)	14,408	
Accrued compensation and related benefits	117,689	89,439	49,320	28,250	40,119	
Accrued incentive consideration	142,767	127,099	114,404	15,668	12,695	
Deferred revenues	136,380	137,614	96,936	(1,234)	40,678	
Litigation settlement and related deferred revenue	38,920	117,873	_	(78,953)	117,873	
Other accrued liabilities	267,867	245,633	303,018	22,234	(57,385)	
Current portion of debt	86,117	23,232	30,150	62,885	(6,918)	
Revolving credit facility	_	_	82,000	_	(82,000)	
Current liabilities held for sale	_	_	34,952	_	(34,952)	
Liabilities of discontinued operations	41,788	101,433	97,028	(59,645)	4,405	
Total current liabilities	1,156,418	1,185,239	1,179,730	(28,821)	5,509	
Working Capital Deficit	\$ (273,591)	\$ (428,569)	\$ (411,482)	\$ 154,978	\$ (17,087)	

As of December 31, 2013, we had a deficit in our working capital of \$274 million, compared to a deficit of \$429 million as of December 31, 2012. The decrease in working capital deficit is largely attributable to a \$182 million increase in cash as a result of the Incremental Term Loan Facility and a \$79 million decrease in other

accrued liabilities due to a decrease in litigation settlement payable in connection with our settlement agreement with American Airlines, offset by a \$63 million increase in the current portion of debt due to refinancing of our existing senior secured credit facilities in February 2013.

As of December 31, 2012, we had a deficit in our working capital of \$429 million, compared to a deficit of \$411 million as of December 31, 2011. The increase in working capital deficit is primarily attributable to the recognition of the current portion of litigation charges related to our settlement with American Airlines, partially offset by an increase in cash from bond issuances in May and September 2012 and by the paydown of our Revolver.

Based on the business environment in which we operate, we consider it a normal circumstance for us to operate with a negative working capital. A summary by segment is as follows:

		As of December 31, 2	31, 2013	
	R	Accounts Receivable (Amounts in thousands)		
Travel Network	\$	200,454	40	
Airline and Hospitality Solutions		153,286	79	
Travelocity		79,751	50	
Total segment value		433,491	51	
Corporate		797		
Total Company	\$	434,288		

(1) Calculated as accounts receivable divided by average daily revenue for the year ended December 31, 2013.

	As of December 31, 2013					
	Accounts Payable	Travel Supplier Liabilities	Accrued Incentive Consideration	Other Accrued Liabilities	Total Operating Liabilities	
		(Amounts in thousands	.)		
Travel Network	\$ 59,091	\$ —	\$ 142,767	\$ 77,587	\$279,445	
Airline and Hospitality Solutions	4,937	_	_	49,947	54,884	
Travelocity(1)	29,973	213,504	_	71,647	315,124	
Total segments	94,001	213,504	142,767	199,181	649,453	
Corporate	17,385			68,686	86,071	
Total Company	\$111,386	\$213,504	\$ 142,767	\$267,867	\$735,524	

(1) See "—Travelocity Working Capital" below.

Travel Network exhibits seasonal fluctuations in transaction volumes and working capital. Transactions are weighted towards the first nine months of the year, resulting in receivables growth outpacing payables and driving negative cash flows related to working capital. Transactions decrease significantly each year in the fourth quarter, primarily in December. We record a receivable at the date of booking and, because customers generally book their November and December holiday leisure-related travel earlier in the year and business-related travel also declines during the holiday season, receivables are typically lower in the fourth quarter. This results in receivables declining faster than payables and positive cash flows related to working capital during the fourth quarter.

We collect a portion of the receivables from airlines through the Airline Clearing House ("ACH") and other similar clearing houses. ACH requires participants to deposit certain balances into their demand deposit accounts by certain deadlines which facilitates a timely settlement process. As of December 31, 2013, 2012 and 2011,

approximately 50%, 48% and 46%, respectively, of outstanding receivables for Travel Network were due from customers using ACH. Due in part to the proportion of receivables processed through ACH for Travel Network, such receivables are collected on average in 40 days.

Our Airline and Hospitality Solutions has a lower proportion of its receivables due from customers using ACH. As of December 31, 2013, 2012 and 2011, approximately 20%, 41% and 30%, respectively, of outstanding receivables for Airline and Hospitality Solutions were due from customers who use ACH. Receivables for Airline and Hospitality Solutions are collected on average in 79 days.

Airline and Hospitality Solution days sales outstanding can also be impacted by large upfront billings to new customers which are generally due at the initiation of a contract and result in deferred revenue. The timing of these billings is dependent on individual contractual terms.

Travelocity Working Capital. Travelocity's working capital includes receivables from credit card transactions with customers, which are short in days sales outstanding, and receivables from advertisers on the Travelocity websites which have a longer days sales outstanding. Travelocity's payables primarily include travel supplier liabilities, where we are the merchant of record for credit card processing for travel accommodations. We record the payable to the travel supplier and associated deferred revenue at the time the related travel is booked and paid by the consumer. This liability is not settled until the travel is consumed. See "—Factors Affecting our Results and Comparability—Travelocity."

Travelocity's working capital has been impacted by the Expedia SMA and the sale of TPN. As of September 30, 2014 and December 31, 2013, we had approximately \$107 million and \$214 million, respectively, in total travel supplier liabilities of which \$23 million and \$129 million, respectively, represents the liability to travel suppliers in connection with Travelocity.com and TPN. This liability is being extinguished as a result of the Expedia SMA and the sale of TPN as we continue to pay travel suppliers for travel consumed that originated on our technology platforms; however, we will no longer receive cash directly from consumers and will not incur a payable to travel suppliers for new bookings on our balance sheet. Subsequent to the Expedia SMA and the sale of TPN, our Travelocity-related working capital primarily consists of amounts attributable to lastminute.com balances as well as amounts due from Expedia offset by payables for marketing and labor related costs.

On September 30, 2013, Sabre GLBL entered into the Incremental Term Loan Facility in the amount of \$350 million. Sabre GLBL has used a portion, and intends to use the remainder, of the proceeds of the Incremental Term Loan Facility for working capital and one-time costs associated with the Expedia SMA and sale of TPN, including the payment of travel suppliers for travel consumed that originated on our technology platforms, and for general corporate purposes. With respect to Travelocity-related working capital, we have used approximately \$106 million for the payment of travel suppliers for travel consumed that originated on our technology platforms as described above. In addition, we have used cash of \$11 million and \$6 million from the Incremental Term Loan Facility during the nine months ended September 30, 2014 and year ended December 31, 2013, respectively, to pay for Travelocity restructuring activities associated with employee termination benefits and other related costs. We did not record any material restructuring charges in our results of operations. See "Description of Certain Indebtedness—Senior Secured Credit Facilities."

The table below, which is derived from our consolidated statements of cash flows, shows the changes in our operating assets and liabilities during the years ended December 31, 2013, 2012 and 2011. For a detailed discussion of these changes, see "—Operating Activities" below.

	Year Ended December 31,			
	2013	2013 2012		
	(Aı)		
Accounts and other receivables	\$ (29,150)	\$ (2,691)	\$(49,220)	
Prepaid expenses and other current assets	(4,480)	(3,374)	8,680	
Capitalized implementation costs	(58,814)	(78,543)	(59,109)	
Other assets	(64,259)	(8,704)	(52,817)	
Accounts payable and other accrued liabilities	(31,064)	13,022	93,735	
Pensions and other postretirement benefits	(2,579)	(20,236)	(9,306)	
Changes in operating assets and liabilities	\$(190,346)	\$(100,526)	\$(68,037)	

We will reclassify and report all of the businesses associated with the Travelocity segment as discontinued operations in our 2014 Annual Report on Form 10-K following the sale of Travelocity.com and the receipt of a binding offer to acquire lastminute.com as the segment was considered held for sale as of December 31, 2014.

Capital Expenditures and Development Projects

Our Adjusted Capital Expenditures for the nine months ended September 30, 2014 and 2013 and the years ended December 31, 2013, 2012 and 2011 were as follows:

	Nine Mont Septemb		Ye	ar Ended December 3	31,
	2014	2013	2013	2012	2011
		(A	mounts in thousand	s)	
Additions to property and equipment	\$160,385	\$168,744	\$226,026	\$193,262	\$164,638
Capitalized implementation costs	27,602	48,686	58,814	78,543	59,109
Adjusted Capital Expenditures	\$187,987	\$217,430	\$284,840	\$271,805	\$223,747
As a percentage of revenue:					
Additions to property and equipment	7.2%	7.3%	7.4%	6.5%	5.8%
Capitalized implementation costs	1.2%	2.1%	1.9%	2.6%	2.1%
Adjusted Capital Expenditures	8.4%	9.4%	9.3%	9.1%	7.8%

Capitalized costs associated with software developed for internal use represent a significant portion of additions to property and equipment, as we have focused our development resources on developing and enhancing our GDS and our SaaS and hosted systems. Software developed for internal use includes costs incurred to develop or obtain applications, infrastructure and graphics development for our GDS, our SaaS and hosted systems and our websites. Capitalized implementation costs are upfront costs we incur related to the implementation of new customer contracts under our SaaS and hosted revenue model. In our financial statements, additions to property and equipment are included in Cash flows from investing activities while Capitalized implementation costs are included in Cash flows from operating activities. Development-related costs that were expensed as incurred totaled \$284 million, \$258 million and \$250 million for the years ended December 31, 2013, 2012 and 2011, respectively. Research and development costs approximated \$6 million, \$4 million and \$3 million for the years ended December 31, 2013, 2012 and 2011, respectively. See Note 2, Summary of Significant Accounting Policies, to our audited consolidated financial statements included elsewhere in this prospectus.

Undistributed Earnings from Foreign Subsidiaries

We consider the undistributed earnings of our foreign subsidiaries as of December 31, 2013 to be indefinitely reinvested and, accordingly, no U.S. income taxes have been provided thereon. As of December 31,

2013, the amount of indefinitely reinvested foreign earnings was approximately \$157 million. As of December 31, 2013, \$71 million of cash, cash equivalents, and marketable securities were held by our foreign subsidiaries. If such cash, cash equivalents and marketable securities are needed for our operations in the United States, we would be required to accrue and pay taxes on up to \$44 million of these funds to repatriate all such cash, cash equivalents and marketable securities. We have not, nor do we anticipate the need to, repatriate funds to the United States to satisfy domestic liquidity needs arising in the ordinary course of business, including liquidity needs associated with our domestic debt service requirements.

Future Minimum Contractual Obligations

As of December 31, 2013, future minimum payments required under our senior secured credit facilities, senior unsecured notes due 2016 and senior secured notes due 2019 and other indebtedness, the mortgage facility, operating lease agreements with terms in excess of one year for facilities, equipment and software licenses and other significant contractual cash obligations were as follows:

	Payments Due by Period						
Contractual Obligations	2014	2015	2016	2017	2018	Thereafter	Total
			(A	Amounts in tho	usands)		
Total debt(1)	\$320,662	\$315,929	\$726,845	\$360,459	\$244,391	\$ 2,855,934	\$ 4,824,220
Headquarters mortgage(2)	5,984	5,984	5,984	80,895	_	_	98,847
Operating lease obligations(3)	31,450	27,217	23,363	15,435	9,668	25,789	132,922
IT outsourcing agreement(4)	165,983	156,492	135,307	99,305	_	_	557,087
Purchase orders(5)	137,456	2,146	1,565	_	_	_	141,167
Letters of credit(6)	65,238	128	1,621		_	151	67,138
WNS agreement(7)	23,777	24,910	_	_	_	_	48,687
Other purchase obligations(8)	39,175	_	_	_	_	_	39,175
Unrecognized tax benefits ⁽⁹⁾	_	_	_	_	_	_	66,620
Total contractual cash obligations(10)	\$789,725	\$532,806	\$894,685	\$556,094	\$254,059	\$ 2,881,874	\$ 5,975,863

- (1) Includes all interest and principal related to the 2016 Notes and 2019 Notes. Also included all interest and principal related to borrowings under the term loan facility, the Term Loan C portion of which will mature in 2018 and the Term Loan B portion of which will mature in 2019 and Incremental Term Loan Facility, a portion of which will mature in 2019. Under certain circumstances, we are required to pay a percentage of the excess cash flow, if any, generated each year to our lenders which obligation is not reflected in the table above. Interest on the term loan is based on the LIBOR rate plus a base margin and includes the effect of interest rate swaps. For purposes of this table, we have used projected LIBOR rates for all future periods. See Note 11, Debt, to our audited consolidated financial statements included elsewhere in this prospectus. We used a portion of the net proceeds from our initial public offering to repay \$296 million of our outstanding indebtedness under the Term Loan C and to redeem \$320 million aggregate principal amount of the 2019 Notes at a redemption price of 108.5% of the principal amount of the 2019 Notes redeemed, plus accrued and unpaid interest to, but excluding, the date of redemption.
- (2) Includes all interest and principal related to our \$85 million Mortgage Facility, which matures on March 1, 2017. See Note 11, Debt, to our audited consolidated financial statements included elsewhere in this prospectus.
- (3) We lease approximately two million square feet of office space in 97 locations in 47 countries. Lease payment escalations are based on fixed annual increases, local consumer price index changes or market rental reviews. We have renewal options of various term lengths at 65 locations, and we have no purchase options and no restrictions imposed by our leases concerning dividends or additional debt.
- (4) Represents minimum amounts due to HP under the terms of an outsourcing agreement through which HP manages a significant portion of our information technology systems.
- (5) Purchase obligations represent an estimate of all open purchase orders and contractual obligations in the ordinary course of business for which we have not received the goods or services as of December 31, 2013.

- Although open purchase orders are considered enforceable and legally binding, the terms generally allow us the option to cancel, reschedule and adjust our requirements based on our business needs prior to the delivery of goods or performance of services.
- (6) Our letters of credit consist of stand-by letters of credit, underwritten by a group of lenders, which we primarily issue for certain regulatory purposes as well as to certain hotel properties to secure our payment for hotel room transactions. The contractual expiration dates of these letters of credit are shown in the table above. There were no claims made against any stand-by letters of credit during the years ended December 31, 2013, 2012 and 2011.
- (7) Represent expected payments to WNS Global Services, an entity to which we outsource a portion of our Travelocity contact center operations and back-office fulfillment though 2015. The expected payments are based upon current and historical transactions. We anticipate the 2015 volumes will be reduced as a result of our agreement with Expedia.
- (8) Consist primarily of minimum payments due under various marketing agreements, management services monitoring fees and media strategy, planning and placement agreements.
- (9) Unrecognized tax benefits include associated interest and penalties. The timing of related cash payments for substantially all of these liabilities is inherently uncertain because the ultimate amount and timing of such liabilities is affected by factors which are variable and outside our control.
- (10) Excludes pension obligations (see Note 9, Pension and Other Postretirement Benefit Plans, to our audited consolidated financial statements included elsewhere in this prospectus), the Redemption and payments to the Pre-IPO Existing Stockholders under the TRA.

On February 20, 2014, we entered into the Repricing Amendments, one of which reduced the Term Loan B's applicable margin for Eurocurrency and Base rate borrowings to 3.25% and 2.25%, respectively, with a step down to 3.00% and 2.00%, respectively, if the Senior Secured Leverage Ratio is less than or equal to 3.25 to 1.00. It also reduced the Eurocurrency rate floor to 1.00% and the Base rate floor to 2.00%. In the second quarter of 2014, we used the proceeds from our initial public offering to repay (i) \$296 million aggregate principal amount of our Term Loan C (see "—Senior Secured Credit Facilities") and (ii) \$320 million aggregate principal amount of our senior secured notes due 2019 at a redemption price of 108.5% of the principal amount. As of September 30, 2014, future minimum payments required under our senior secured credit facilities, senior unsecured notes due 2016 and senior secured notes due 2019 were as follows:

	Total Debt Payments (1)
Three months ending December 31, 2014	\$ 47,522
2015	181,840
2016	576,329
2017	228,384
2018	180,253
Thereafter	2,516,077
Total	\$3,730,405

(1) Excludes all interest and principal related to our mortgage facility. Includes all interest and principal related to the senior unsecured notes due 2016 and the senior secured notes due 2019. Also includes all interest and principal related to borrowings under the senior secured credit facility, the Term Loan C portion of which will mature in 2017, the Term Loan B portion of which will mature in 2019 and the Incremental Term Loan Facility portion of which will mature in 2019. Under certain circumstances, we may be required to pay a percentage of the excess cash flow, if any, generated each year to our lenders which obligation is not reflected in the table above. Interest on the term loan is based on LIBOR plus an applicable margin and includes the effect of interest rate swaps. For purposes of this table, we have used projected LIBOR rates for all future periods. See Note 7, Debt, to our unaudited consolidated financial statements included elsewhere in this prospectus.

Immediately prior to the closing of our initial public offering, we entered into the TRA. Based on current tax laws and assuming that we and our subsidiaries earn sufficient taxable income to realize the full tax benefits subject to the TRA, (i) we expect that future payments under the TRA relating to the Pre-IPO Tax Assets could aggregate to between \$330 million and \$380 million over the next six years (assuming no changes to current limitations on our ability to utilize our NOLs under Section 382 of the Code), which we estimate will represent approximately 85% to 95% of the total payments we will be required to make under the TRA and (ii) we do not expect material payments to occur before 2016. Payments to the recipients under the TRA are not conditioned upon the recipient continuing to be an equity holder in the Company.

As of September 30, 2014, purchase orders for the next twelve months totaled \$143 million and were not material in the years thereafter. There were no other material changes to our future minimum contractual obligations as of December 31, 2013.

Cash Flows

	Nine months ended September 30,		Year	Ended December	r 31,
	2014	2014 2013		2012	2011
		(An	ounts in thousan	ıds)	
Cash provided by operating activities	\$ 121,679	\$ 252,062	\$ 157,188	\$ 312,336	\$ 356,444
Cash used in investing activities	(191,949)	(189,220)	(246,502)	(236,034)	(176,260)
Cash (used in) provided by financing activities	(59,289)	274,717	262,172	(25,120)	(271,540)
Cash (used in) provided by discontinued operations	(21,664)	26,854	6,400	12,845	(29,791)
Effect of exchange rate changes on cash and cash equivalents	734	480	2,283	4,318	2,976
(Decrease) increase in cash and cash equivalents	\$(150,489)	\$ 364,893	\$ 181,541	\$ 68,345	\$(118,171)

Operating Activities

Cash provided by operating activities for the nine months ended September 30, 2014 was \$122 million and consisted of net income of \$25 million, adjustments for non-cash and other items of \$342 million and a decrease in cash from changes in operating assets and liabilities of \$245 million. The adjustments for non-cash and other items consist primarily of \$230 million of depreciation and amortization, \$34 million loss on extinguishment of debt, \$33 million in amortization of upfront incentive consideration, \$22 million stock-based compensation expense and \$8 million of losses from discontinued operations, partially offset by \$9 million of joint venture equity income. The decrease in cash from changes in operating assets and liabilities of \$245 million was primarily the result of a \$58 million increase in accounts receivable due to seasonality, \$58 million increase in other assets primarily due to a \$50 million payment made to American Airlines in conjunction with the new Airlines Solutions contract, \$32 million used for upfront incentive consideration, \$28 million used for capitalized implementation costs, a \$32 million decrease in accounts payable and other accrued liabilities and a \$23 million decrease in accrued compensation and related benefits. The decrease in accounts payable and other accrued liabilities was due to the payment of travel supplier liabilities for Travelocity North America of \$106 million as a result of the change in Travelocity's business model and sale of TPN, partially offset by an increase in deferred revenue and trade payables.

Cash provided by operating activities for the nine months ended September 30, 2013 was \$252 million and consisted of net loss of \$125 million, adjustments for non-cash and other items of \$436 million and a decrease in cash of \$58 million from changes in operating assets and liabilities. The adjustments for non-cash and other items consist primarily of \$230 million of depreciation and amortization, \$138 million of goodwill impairment charges, \$29 million in amortization of upfront incentive consideration, \$14 million of debt modification costs, \$12 million of loss on extinguishment of debt and \$21 million of losses from discontinued operations, partially offset by \$19 million of deferred taxes. The decrease in cash of \$58 million from changes in operating assets and

liabilities was primarily the result of an increase in other assets of \$63 million due to increases in deferred customer discounts, \$49 million used for capitalized implementation costs, an increase of \$46 million in accounts receivables in all of our segments due to seasonality and \$27 million used for upfront incentive consideration. These decreases were partially offset by an increase of \$110 million in accounts payable and other accrued liabilities primarily due to seasonality in travel supplier liabilities.

Cash provided by operating activities for the year ended December 31, 2013 was \$157 million and consisted of net loss of \$98 million, adjustments for non-cash and other items of \$445 million and a decrease in cash from changes in operating assets and liabilities of \$190 million. The adjustments for non-cash and other items consist primarily of \$308 million of depreciation and amortization, \$138 million of impairment charges and \$4 million in restructuring charges, partially offset by \$65 million of deferred income taxes and \$16 million of joint venture equity income. The decrease in cash from changes in operating assets and liabilities of \$190 million was primarily the result of a \$64 million increase in other assets due to increases in deferred customer discounts and deferred upfront incentive consideration, \$59 million used for capitalized implementation costs, a \$31 million decrease in accounts payable and accrued liabilities due to a \$100 million litigation settlement payment that was partially offset by an increase in restructuring related accruals and other accrued liabilities, and a \$29 million increase in accounts receivable due to the timing of collections.

Cash provided by operating activities for the year ended December 31, 2012 was \$312 million and consisted of net loss of \$671 million, adjustments for non-cash and other items of \$1,083 million and a decrease in cash of \$101 million from changes in operating assets and liabilities. The adjustments for non-cash and other items consist primarily of \$573 million of impairment charges, \$345 million of litigation charges, \$316 million of depreciation and amortization, and \$49 million of losses from discontinued operations, partially offset by \$232 million of deferred taxes. The decrease in cash of \$101 million from changes in operating assets and liabilities was primarily the result of \$79 million used for capitalized implementation costs and \$20 million used for pension and other postretirement benefits. These decreases were partially offset by an increase of \$13 million in accounts payable and accrued liabilities.

Cash provided by operating activities for the year ended December 31, 2011 was \$356 million and consisted of net loss of \$103 million, adjustments for non-cash and other items of \$527 million and a decrease in cash of \$68 million from changes in operating assets and liabilities. The adjustments for non-cash and other items consist primarily of \$293 million of depreciation and amortization, \$185 million of impairment charges, and \$34 million of deferred taxes, partially offset by \$27 million of joint venture equity income. The decrease in cash of \$68 million from changes in operating assets and liabilities was primarily the result of \$59 million used for capitalized implementation costs and a \$49 million increase in accounts receivable due to higher revenue and the timing of collections, partially offset by an increase of \$94 million in accounts payable and accrued liabilities which was primarily the due to the timing of vendor payments.

Investing Activities

For the nine months ended September 30, 2014, we used cash of \$160 million on capital expenditures, including \$134 million related to software developed for internal use, \$7 million related to software developed for sale and \$19 million related to purchases of property, plant and equipment.

For the nine months ended September 30, 2013, we used cash of \$169 million on capital expenditures, including \$144 million related to software developed for internal use and \$24 million related to purchases of property, plant and equipment. In addition, we paid contingent consideration of \$27 million related to the acquisition of PRISM in 2012 and we received \$10 million in proceeds from the sale of TBiz.

For the year ended December 31, 2013, we used cash of \$247 million for investing activities. Significant highlights of our investing activities included:

• we spent \$226 million on capital expenditures, including \$192 million related to software developed for internal use and \$34 million related to purchases of property, plant and equipment;

- we spent \$27 million on contingent consideration related to the 2012 PRISM acquisition; and
- we received \$10 million in proceeds on the sale of TBiz

For the year ended December 31, 2012, we used cash of \$236 million for investing activities. Significant highlights of our investing activities included:

- we spent \$193 million on capital expenditures, including \$153 million related to software developed for internal use and \$40 million related to purchases of property, plant and equipment;
- we spent \$66 million, net of cash acquired, to acquire PRISM for Airline and Hospitality Solutions; and
- we received \$27 million in proceeds on the sale of Sabre Pacific.

For the year ended December 31, 2011, we used cash of \$176 million for investing activities. Significant highlights of our investing activities included:

- we spent \$165 million on capital expenditures, including \$118 million related to software developed for internal use and \$47 million related to purchases of property, plant and equipment; and
- we spent \$11 million, net of cash acquired, to acquire SoftHotel for Airline and Hospitality Solutions and Zenon N.D.C., Limited in Cyprus for Travel Network.

Financing Activities

Immediately prior to the closing of our initial public offering, we entered into the TRA. Based on current tax laws and assuming that we and our subsidiaries earn sufficient taxable income to realize the full tax benefits subject to the TRA, (i) we expect that future payments under the TRA relating to the Pre-IPO Tax Assets could aggregate to between \$330 million and \$380 million over the next six years (assuming no changes to current limitations on our ability to utilize our NOLs under Section 382 of the Code), which we estimate will represent approximately 85% to 95% of the total payments we will be required to make under the TRA and (ii) we do not expect material payments to occur before 2016. Payments to the recipients under the TRA are not conditioned upon the recipient continuing to be an equity holder in the Company.

Different timing rules will apply to payments under the TRA to be made to Pre-IPO Award Holders. Such payments will generally be deemed invested in a notional account rather than made on the scheduled payment dates, and the account will be distributed on the fifth anniversary of the initial public offering, together with an amount equal to the net present value of such Award Holder's future expected payments, if any, under the TRA. Moreover, payments to holders of stock options that were unvested prior to the completion of our initial public offering are subject to vesting on the same schedule as such holder's unvested stock options.

For the nine months ended September 30, 2014, we used \$59 million for financing activities. Significant highlights of our financing activities include:

- we entered into the Repricing Amendments which resulted in proceeds of \$148 million from new lenders which were utilized to repay prior lenders. There was no net change in our outstanding indebtedness as a result of the Repricing Amendments;
- we raised \$672 million net proceeds from our initial public offering and utilized the net proceeds to repay \$296 million aggregate principal
 amount of our Term Loan C and \$320 million aggregate principal amount of our 2019 Notes;
- we paid down \$32 million of the term loan outstanding as part of quarterly principal repayments;
- we paid \$30 million in debt-related costs including a \$27 million prepayment fee on our 2019 Notes;
- we paid \$27 million in contingent consideration associated with our acquisition of PRISM in 2012; and
- we paid \$24 million in dividends on our common stock.

For the nine months ended September 30, 2013, we generated \$275 million from financing activities. Significant highlights of our financing activities included:

- we raised \$2,540 million through the issuance of the Term Loan B and Term Loan C;
- we utilized \$2,178 million of the Term Loan B and Term Loan C proceeds to pay down term loans under our prior senior credit facility;
- we incurred \$19 million in debt issuance and third-party debt modification costs; and
- we paid down \$61 million of the term loan outstanding as part of quarterly principal repayments.

For the year ended December 31, 2013, we had a \$262 million cash inflow for financing activities. Significant highlights of our financing activities included:

- we raised \$2,190 million through the issuance of the Term Loan B and Term Loan C;
- we raised \$350 million through the issuance of the Incremental Term Loan Facility;
- we utilized \$2,178 million of the Term Loan B and Term Loan C proceeds to pay down the initial, extended and incremental term loans;
- we incurred \$19 million in debt issuance and third-party debt modification costs; and
- we paid down \$82 million of the term loan outstanding as part of quarterly mandatory prepayments.

For the year ended December 31, 2012, we used \$25 million for financing activities. Significant highlights of our financing activities included:

- on a net basis, we repaid \$82 million under the Revolver;
- we raised \$400 million through the issuance of 8.5% senior secured notes due in 2019 and utilized \$272 million of the proceeds to pay down a
 portion of the extended term loan;
- we paid off \$15 million of the term loan outstanding as part of quarterly mandatory prepayments over the first half of 2012;
- we paid down \$773 million of our Initial Term Loan maturing 2014 through the issuance of \$375 million Incremental Term Loan maturing 2017 and \$400 million of 8.5% senior secured notes due 2019;
- we paid \$43 million for debt modification costs; and
- we made a \$6 million payment on outstanding term loans.

For the year ended December 31, 2011, we used \$272 million for financing activities. We paid down \$324 million of principal on our unsecured notes which matured on August 1, 2011, we repaid \$30 million under the senior secured notes and on a net basis, and we borrowed \$82 million under the Revolver.

Off Balance Sheet Arrangements

We had no off balance sheet arrangements during the nine months ended September 30, 2014 and years ended December 31, 2013, 2012 and 2011.

Recent Accounting Pronouncements

In August 2014, the Financial Accounting Standards Board ("FASB") issued guidance on management's responsibility in the evaluation and disclosures of going-concern uncertainties in the financial statements. The new standard requires management to perform interim and annual assessments of the company's ability to continue as a going concern within one year of the date the financial statements are issued. If substantial doubt

exists in the company's ability to continue as a going concern, certain disclosures are required to be provided. The standard is effective for annual periods ending after December 15, 2016, and interim periods thereafter, with early adoption permitted. We do not believe that the adoption will have a material impact on our consolidated financial statements.

In June 2014, the FASB issued final guidance that a performance target in a share-based payment that affects vesting and that could be achieved after the requisite service period should be accounted for as a performance condition. The guidance was issued to resolve diversity in practice. The standard is effective for annual and interim reporting periods beginning after December 15, 2015. We do not believe that the adoption will have a material impact on our consolidated financial statements.

In May 2014, the FASB issued a comprehensive update to revenue recognition guidance that will replace current standards. Under the updated standard, revenue is recognized when a company transfers promised goods or services to customers in an amount that reflects the consideration that is expected to be received for those goods and services. The updated standard also requires additional disclosures on the nature, timing, and uncertainty of revenue and related cash flows. The standard is effective for annual and interim reporting periods beginning after December 15, 2016. We are currently evaluating the impact this standard will have on our consolidated financial statements.

In April 2014, the FASB issued updated guidance that raises the threshold for disposals to qualify as discontinued operations and allows companies to have significant continuing involvement and continuing cash flows with the discontinued operations. The standard also requires additional disclosures for discontinued operations and new disclosures for individually material disposal transactions that do not meet the definition of a discontinued operation. The standard is effective for annual and interim reporting periods beginning in 2015. Early adoption is permitted in certain circumstances. We do not believe that the adoption will have a material impact on our consolidated financial statements.

In February 2013, the FASB issued guidance regarding the reporting of amounts reclassified out of accumulated other comprehensive income ("OCI") to net income. The standard requires companies to disclose the individual income statement line items in which the accumulated other comprehensive income amounts have been reclassified. Additionally, a tabular reconciliation of amounts recorded to other comprehensive income for the period is required. We have incorporated the new disclosure guidance on the reclassification of accumulated other comprehensive income into the footnotes to our consolidated financial statements.

In January 2013, the FASB issued updated guidance on when it is appropriate to reclassify currency translation adjustments ("CTA") into earnings. This guidance is intended to reduce the diversity in practice in accounting for CTA when an entity ceases to have a controlling interest in a subsidiary group or group of assets that is a business within a foreign entity and when there is a loss of a controlling financial interest in a foreign entity or a step acquisition. The standard is effective for annual and interim reporting periods for fiscal years beginning after December 15, 2013. The adoption of this guidance did not have a material impact on our consolidated financial statements.

In December 2011, the FASB issued guidance enhancing the disclosure requirements about the nature of an entity's right to offset and related arrangements associated with its financial and derivative instruments. The new guidance requires the disclosure of the gross amounts subject to rights of set-off, amounts offset in accordance with the accounting standards followed, and related net exposure. In January 2013, the FASB issued revised guidance clarifying that the scope of this guidance applies to derivatives, including bifurcated embedded derivatives, repurchase agreements and reverse repurchase agreements, and securities borrowing and lending transactions that are either offset or subject to an enforceable master netting arrangement, or similar arrangement. Our adoption of this guidance did not have a material impact on our consolidated financial statements.

Critical Accounting Policies

This discussion and analysis of our financial condition and results of operations is based on our consolidated financial statements, which have been prepared in accordance with GAAP. The preparation of these financial statements requires us to make estimates and judgments that affect our reported assets and liabilities, revenues and expenses and other financial information. Actual results may differ significantly from these estimates, and our reported financial condition and results of operations could vary under different assumptions and conditions. In addition, our reported financial condition and results of operations could vary due to a change in the application of a particular accounting standard.

Our accounting policies that include significant estimates and assumptions include: (i) estimation of the revenue recognition for software development, (ii) collectability of accounts receivable, (iii) amounts for future cancellations of bookings processed through our GDS, (iv) determination of the fair value of assets and liabilities acquired in a business combination, (v) determination of the fair value of derivatives, (vi) determination of the fair value of our stock and related stock compensation expense, (vii) the evaluation of the recoverability of the carrying value of intangible assets and goodwill, (viii) assumptions utilized in the determination of pension and other postretirement benefit liabilities, (ix) assumptions made in the calculation of restructuring liabilities and (x) the evaluation of uncertainties surrounding the calculation of our tax assets and liabilities. We regard an accounting estimate underlying our financial statements as a "critical accounting estimate" if the accounting estimate requires us to make assumptions about matters that are uncertain at the time of estimation and if changes in the estimate are reasonably likely to occur and could have a material effect on the presentation of financial condition, changes in financial condition, or results of operations.

We have included below a discussion of the accounting policies involving material estimates and assumptions that we believe are most critical to the preparation of our financial statements, how we apply such policies and how results differing from our estimates and assumptions would affect the amounts presented in our financial statements. We have discussed the development, selection and disclosure of these accounting policies with our audit committee. Although we believe these policies to be the most critical, other accounting policies also have a significant effect on our financial statements and certain of these policies also require the use of estimates and assumptions. For further information about our significant accounting policies, see Note 2, Summary of Significant Accounting Policies, to our audited consolidated financial statements included elsewhere in this prospectus.

SaaS and Hosted Revenue Model

Our revenue recognition for Airline and Hospitality Solutions includes SaaS and hosted transactions which are sometimes sold as part of agreements which also require us to provide consulting and implementation services. Due to the multiple element arrangement, revenue recognition sometimes involves judgment, including estimates of the selling prices of goods and services, assessments of the likelihood of nonpayment and estimates of total costs and costs to complete a project.

The consulting and implementation services are generally performed in the early stages of the agreements. We evaluate revenue recognition for agreements with customers which generally are represented by individual contracts but could include groups of contracts if the contracts are executed at or near the same time. Typically, our consulting services are separated from the implementation and software hosting services. We account for separable elements on an individual basis with value assigned to each element based on its relative selling price. A comprehensive market analysis is performed on an annual basis to determine the range of selling prices for each product and service. In making these judgments we analyze various factors, including competitive landscapes, value differentiators, continuous monitoring of market prices, customer segmentation and overall market and economic conditions. Based on these results, estimated selling prices are set for each product and service delivered to customers. Changes in judgments related to these items, or deterioration in industry or general economic conditions, could materially impact the timing and amount of revenue and costs recognized. The revenue for consulting services is generally recognized as the services are performed, and the revenue for the implementation and the SaaS and hosted services is recognized ratably over the term of the agreement.

Accounts Receivable and Air Booking Cancellation Reserve

We evaluate the collectability of our accounts receivable based on a combination of factors. In circumstances where we are aware of a specific customer's inability to meet its financial obligations to us (e.g., bankruptcy filings, failure to pay amounts due to us or others), we record a specific reserve for bad debts against amounts due to reduce the net recorded receivable to the amount we reasonably believe will be collected. For all other customers, we record reserves for bad debts based on past write-off history (average percentage of receivables written off historically) and the length of time the receivables are past due.

Transaction revenue for airline travel reservations is recognized by Travel Network at the time of the booking of the reservation, net of estimated future cancellations. Cancellations prior to the day of departure are estimated based on the historical level of cancellations rates, adjusted to take into account any recent factors which could cause a change in those rates. In circumstances where expected cancellation rates or booking behavior changes, our estimates are revised, and in these circumstances, future cancellation rates could vary materially, with a corresponding variation in revenue net of estimated future cancellations. Factors that could have a significant effect on our estimates include global security issues, epidemics or pandemics, natural disasters, general economic conditions, the financial condition of travel suppliers, and travel related accidents.

Business Combinations

Authoritative guidance for business combinations requires us to recognize separately from goodwill the assets acquired and the liabilities assumed at their acquisition date fair values. Goodwill as of the acquisition date is measured as the excess of consideration transferred over the net of the acquisition date fair values of the assets acquired and the liabilities assumed. While we use our best estimates and assumptions to accurately value assets acquired and liabilities assumed at the acquisition date as well as contingent consideration, where applicable, our estimates are inherently uncertain and, as a result, actual results may differ from estimates.

Accounting for business combinations requires our management to make significant estimates and assumptions, especially at the acquisition date including our estimates for intangible assets, contractual obligations assumed, pre-acquisition contingencies and contingent consideration, where applicable. Although we believe the assumptions and estimates we have made in the past have been reasonable and appropriate, they are based in part on historical experience and information obtained from the management of the acquired companies and are inherently uncertain.

Examples of critical estimates in valuing certain of the intangible assets we have acquired include, but are not limited to: future expected cash flows from software sales through the SaaS model, support agreements, consulting contracts, other customer contracts, acquired developed technologies and patents; the acquired company's brand and competitive position, as well as assumptions about the period of time the acquired brand will continue to be used in the combined company's product portfolio; and discount rates. Unanticipated events and circumstances may occur that may affect the accuracy or validity of such assumptions, estimates or actual results.

For a given acquisition, we may identify certain pre-acquisition contingencies as of the acquisition date and may extend our review and evaluation of these pre-acquisition contingencies throughout the measurement period in order to obtain sufficient information to assess whether we include these contingencies as a part of the fair value estimates of assets acquired and liabilities assumed and, if so, to determine their estimated amounts. If we cannot reasonably determine the fair value of a pre-acquisition contingency (non-income tax related) by the end of the measurement period, which is generally the case given the nature of such matters, we will recognize an asset or a liability for such pre-acquisition contingency if: (i) it is probable that an asset existed or a liability had been incurred at the acquisition date and (ii) the amount of the asset or liability can be reasonably estimated. Subsequent to the measurement period, changes in our estimates of such contingencies will affect earnings and could have a material effect on our results of operations and financial position.

Depending on the circumstances, the fair value of contingent consideration is determined based on management's best estimate of fair value given the specific facts and circumstances of the contractual arrangement, considering the likelihood of payment, payment terms and management's best estimates of future performance results on the acquisition date, if applicable.

In addition, uncertain tax positions and tax related valuation allowances assumed in connection with a business combination are initially estimated as of the acquisition date. We reevaluate these items quarterly based upon facts and circumstances that existed as of the acquisition date with any adjustments to our preliminary estimates being recorded to goodwill if identified within the measurement period. Subsequent to the measurement period or our final determination of the tax allowance's or contingency's estimated value, whichever comes first, changes to these uncertain tax positions and tax-related valuation allowances will affect our provision for income taxes in our consolidated statement of operations and could have a material impact on our results of operations and financial position.

Goodwill and Long-Lived Assets

We evaluate goodwill for impairment on an annual basis or when impairment indicators exist. We begin our evaluation with a qualitative assessment of whether it is more likely than not that a reporting unit's fair value is less than its carrying value before applying the two-step goodwill impairment model described below. If it is determined through the qualitative assessment that a reporting unit's fair value is more likely than not greater than its carrying value, the remaining impairment steps are unnecessary. Otherwise, we perform a comparison of the estimated fair value of the reporting unit to which the goodwill has been assigned to the sum of the carrying value of the assets and liabilities of that unit. If the sum of the carrying value of the assets and liabilities of a reporting unit exceeds the estimated fair value of that reporting unit, the carrying value of the reporting unit's goodwill is reduced to its implied fair value through an adjustment to the goodwill balance, resulting in an impairment charge. Goodwill was assigned to each reporting unit based on that reporting unit's percentage of enterprise value as of the date of the acquisition of Sabre Corporation (formerly known as Sovereign Holdings, Inc.) by TPG and Silver Lake plus goodwill associated with acquisitions since that time. We have identified six reporting units which include Travelocity—North America, Travelocity—Europe, Travelocity—Asia Pacific reporting unit was sold in

The fair values used in our evaluation are estimated using a combined approach based upon discounted future cash flow projections and observed market multiples for comparable businesses. The cash flow projections are based upon a number of assumptions, including risk-adjusted discount rates, future booking and transaction volume levels, future price levels, rates of growth in our consumer and corporate direct booking businesses and rates of increase in operating expenses, cost of revenue and taxes. Additionally, in accordance with authoritative guidance on fair value measurements, we made a number of assumptions, including assumptions related to market participants, the principal markets and highest and best use of the reporting units. We have recognized goodwill impairment charges of \$136 million, \$129 million, and \$185 million for the years ended December 31, 2013, 2012 and 2011, respectively. The goodwill impairment charges were associated with Travelocity which has no remaining goodwill as of December 31, 2013. Goodwill related to our other reporting units was \$2,138 million as of December 31, 2013. Changes in the assumptions used in our impairment testing may result in future impairment losses which could have a material impact on our results of operations. A change of 10% in the future cash flow projections, risk-adjusted discount rates, and rates of growth used in our fair value calculations would not result in impairment of the remaining goodwill for any of our reporting units.

Definite-lived intangible assets are assigned depreciable lives of four to thirty years, depending on classification, and are evaluated for impairment whenever events or changes in circumstances indicate that the carrying amount of definite-lived intangible assets used in combination to generate cash flows largely independent of other assets may not be recoverable. If impairment indicators exist for definite-lived intangible assets, the undiscounted future cash flows associated with the expected service potential of the assets are compared to the carrying value of the assets. If our projection of undiscounted future cash flows is in excess of

the carrying value of the intangible assets, no impairment charge is recorded. If our projection of undiscounted cash flows is less than the carrying value of the intangible assets, an impairment charge is recorded to reduce the intangible assets to fair value. We also evaluate the need for additional impairment disclosures based on our Level 3 inputs. For fair value measurements categorized within Level 3 of the fair value hierarchy, we disclose the valuation processes used by the reporting entity.

The most significant assumptions used in the discounted cash flows calculation to determine the fair value of our reporting units in connection with impairment testing include: (i) the discount rate, (ii) the expected long-term growth rate and (iii) annual cash flow projections. See Note 13, Fair Value Measurements, to our audited consolidated financial statements included elsewhere in this prospectus.

Equity-Based Compensation

We account for our stock awards and options by recognizing compensation expense, measured at the grant date based on the fair value of the award net of estimated forfeitures, on a straight-line basis over the award vesting period.

Stock Options

We measure the value of stock-option awards at the grant date fair value as calculated by the Black-Scholes option-pricing model which requires the input of highly subjective assumptions, including the fair value of the underlying common stock, the expected term of the option, the expected volatility of the price of our common stock prior to our initial public offering, risk-free interest rates, and the expected dividend yield of our common stock. The assumptions used in our option-pricing model represent management's best estimates. These estimates involve inherent uncertainties and the application of management's judgment. If these assumptions change and different factors are used, our stock-based compensation expense could be materially different in the future. These estimates are not necessary to determine the fair value of new awards now that the underlying awards are trading publicly. These assumptions are as follows:

- Fair value of our common stock. Prior to our initial public offering, we estimated the fair value of common stock as discussed in "Common Stock Valuation" below.
- *Expected term*. The expected term is estimated using the simplified method. The simplified method calculates the expected term as the average of the time to vesting and the contractual life of the option.
- *Volatility*. As we did not have a trading history for our common stock prior to our initial public offering, the expected stock price volatility for our common stock was estimated by taking the average of the median historic price volatility and the median implied volatility of traded stock options for industry peers based on daily price observations over a period equivalent to the expected term of the stock option grants. Industry peers consist of several public companies in the technology industry similar in size, stage of life cycle and financial leverage. We intend to continue to consistently apply this process using the same or similar public companies until a sufficient amount of historical information regarding the volatility of our own share price becomes available, or unless circumstances change such that the identified companies are no longer similar to us, in which case, more suitable companies whose share prices are publicly available would be used in the calculation.
- *Risk-free rate*. The risk-free interest rate is based on the yields of U.S. Treasury securities with maturities appropriate for the term of employee options.
- · Dividend yield. Prior to the third quarter of 2014, we did not pay cash dividends and we used an expected dividend yield of zero.

If any of the assumptions used in the Black-Scholes option-pricing model change significantly, stock-based compensation expense may differ materially in the future from that recorded in the current period. The fair value

of the stock options granted during the year ended December 31, 2013 was estimated at the date of grant using the Black-Scholes option pricing model with the following weighted-average assumptions:

Implied volatility	30.75%
Expected life (in years)	6.11
Risk free interest rate	1.53%
Dividend yield	0.00%

Restricted Stock

Restricted stock is measured based on the fair market value of the underlying stock on the date of the grant. Shares of Sabre Corporation common stock are delivered on the vesting dates with the applicable statutory tax withholding requirements to be satisfied per the terms of the Sovereign Holdings, Inc. Restricted Stock Grant Agreement.

Common Stock Valuation

The fair value of the common stock underlying our stock-based awards was determined by the audit committee of our board of directors, with input from management and contemporaneous third-party valuations. We believe that the audit committee of our board of directors has the relevant experience and expertise to determine the fair value of our common stock. As described below, the exercise price of our share-based awards was determined by the audit committee of our board of directors based on input from management and the most recent contemporaneous third-party valuation as of the grant date. Given the absence of a public trading market of our common stock prior to our initial public offering, and in accordance with the American Institute of Certified Public Accountants Accounting and Valuation Guide: Valuation of Privately-Held-Company Equity Securities Issued as Compensation, the audit committee of our board of directors exercised reasonable judgment and considered numerous objective and subjective factors to determine the best estimate of the fair value of our common stock including:

- · contemporaneous valuations of our common stock performed by an unrelated third-party valuation specialist;
- our historical and projected operating and financial results, including capital expenditures;
- current business conditions and performance, including dispositions and discontinued operations;
- the market performance and financial results of comparable publicly-traded companies;
- amounts of indebtedness;
- the rights, preferences and privileges of our outstanding preferred stock and accumulated dividends;
- industry or company-specific considerations;
- likelihood of achieving a liquidity event, such as an initial public offering or a sale of the company;
- · lack of marketability of our common stock; and
- · the U.S. and global capital market conditions

The nature of the material assumptions and estimates considered, to determine the fair market value of our common stock are highly complex and subjective.

In valuing our common stock through December 31, 2013, the audit committee of our board of directors determined the business enterprise value ("BEV") of our business generally using the income approach and the market approach using the market comparable method.

The income approach estimates fair value based on the expectation of future cash flows that a company will generate such as cash earnings, cost savings, tax deductions, and the proceeds from disposition of assets. These future cash flows are discounted to their present values using a discount rate which reflects the risks inherent in our cash flows. This approach requires significant judgment in estimating projected growth rates and cost trends and in determining a discount rate adjusted for the risks associated with our business.

The market comparable method estimates fair value based on a comparison of the subject company to comparable public companies in similar lines of business. From the comparable companies, a representative market value multiple is determined which is applied to the subject company's operating results to estimate the value of the subject company. In our valuations, the multiple of the comparable companies was determined using a ratio of the market value of invested capital to projected revenue and/or earnings before interest, taxes and depreciation and amortization for the current and following year. Our peer group of companies included a number of market leaders in transaction processing, travel distribution, SaaS and software and internet related businesses similar to, or adjacent to our own business. The market comparable method requires judgment in selecting the public companies that are most similar to our business and in the application of the relevant market multiples to our financial performance metrics. We have from time to time updated the set of comparable companies utilized as new or more relevant information became available, including changes in the market and our business models and input from third party market experts.

Once we determine our BEV under each approach, we apply a weighting to the income approach and the market approach primarily based on the relevance of the peer companies chosen for the market approach analysis as well as other relevant factors. We then reduce the BEV by our total net debt and total redeemable preferred stock value to arrive at the estimated fair value of our common stock. Based on this information, the audit committee of our board of directors makes the final determination of the estimated fair value of our equity and common stock.

Pension and Other Postretirement Benefits

We sponsor the Sabre Inc. Legacy Pension Plan ("LPP"), which is a tax-qualified defined benefit pension plan for employees meeting certain eligibility requirements. The LPP was amended to freeze pension benefit accruals as of December 31, 2005, so that no additional pension benefits are accrued after that date. We also sponsor a defined benefit pension plan for certain employees in Canada.

Pension and other postretirement benefits for defined benefit plans are actuarially determined and affected by assumptions which include, among other factors, the discount rate and the estimated future return on plan assets. In conjunction with outside actuaries, we evaluate the assumptions on a periodic basis and make adjustments as necessary.

The discount rate used in the measurement of our benefit obligations as of December 31, 2013 and December 31, 2012 is as follows:

	Pension	Pension Benefits December 31,		Other Benefits		
	Decen			er 31,		
	2013	2012	2013	2012		
Weighted-average discount rate	5.10%	4.19%	0.55%	2.07%		

The LPP plan is valued annually as of the beginning of each fiscal year. The principal assumptions used in the measurement of our net benefit costs for the three years ended December 31, 2013, 2012 and 2011 are as follows:

	Pe	Pension Benefits			Other Benefits		
	2013	2012	2011	2013	2012	2011	
Discount rate	4.19%	5.32%	5.88%	1.16%	2.32%	2.69%	
Expected return on plan assets	7.75%	7.75%	7.75%				

Our discount rate is determined based upon the review of year-end high quality corporate bond rates. Lowering the discount rate by 50 bps as of December 31, 2013 would increase our pension and postretirement benefits obligations by approximately \$21 million and a nominal amount, respectively, and decrease 2014 pension expense and estimated postretirement benefits expense by nominal amounts.

The expected return on plan assets is based upon an evaluation of our historical trends and experience taking into account current and expected market conditions and our target asset allocation of 25% U.S. equities, 25% non-U.S. equities, 43% long duration fixed income, 5% real estate and 2% cash equivalents. The expected return on plan assets component of our net periodic benefit cost is calculated based on the fair value of plan assets and our target asset allocation. We monitor our actual asset allocation and believe that our long-term asset allocation will continue to approximate the target allocation. Lowering the expected long-term rate of return on plan assets by 50 bps as of December 31, 2013 would increase 2014 pension expense by approximately \$2 million.

Derivative Instruments

We use derivative instruments as part of our overall strategy to manage our exposure to market risks primarily associated with fluctuations in foreign currency and interest rates. As a matter of policy, we do not use derivatives for trading or speculative purposes. We determine the fair value of our derivative instruments using pricing models that use inputs from actively quoted markets for similar instruments and other inputs which require judgment. These amounts include fair value adjustments related to our own credit risk and counterparty credit risk. Subsequent to initial recognition, we adjust the initial fair value position of the derivative instruments for the creditworthiness of the banking counterparty (if the derivative is an asset) or for our own creditworthiness (if the derivative is a liability). This adjustment is calculated based on the default probability of the banking counterparty and on our default probability, as applicable, and is obtained from active credit default swap markets and is then applied to the projected cash flows.

Restructuring Activities

Restructuring charges are typically comprised of employee severance costs, costs of consolidating duplicate facilities and contract termination costs. Restructuring charges are based upon plans that have been committed to by our management, but may be refined in subsequent periods. A liability for costs associated with an exit or disposal activity is recognized and measured at its fair value in our consolidated statement of operations in the period in which the liability is incurred. When estimating the fair value of facility restructuring activities, assumptions are applied regarding estimated sub-lease payments to be received, which can differ materially from actual results. This may require us to revise our initial estimates which may materially affect our results of operations and financial position in the period the revision is made.

Income and Non-Income Taxes

We recognize deferred tax assets and liabilities based on the temporary differences between the financial statement carrying amounts and the tax bases of assets and liabilities. We regularly review deferred tax assets by jurisdiction to assess their potential realization and establish a valuation allowance for portions of such assets that we believe will not be ultimately realized. In performing this review, we make estimates and assumptions regarding projected future taxable income, the expected timing of the reversals of existing temporary differences and the implementation of tax planning strategies. A change in these assumptions could cause an increase or decrease to the valuation allowance resulting in an increase or decrease in the effective tax rate, which could materially impact our results of operations. At year end, we had a valuation allowance on certain loss carryforwards based on our assessment that it is more likely than not that the deferred tax asset will not be realized. We believe that our estimates for the valuation allowances against deferred tax assets are appropriate based on current facts and circumstances.

As of December 31, 2013, we had approximately \$632 million of NOLs for U.S. federal income tax purposes, approximately \$17 million of which are subject to an annual limitation on their ability to be utilized

under Section 382 of the Code. These NOLs are Pre-IPO Tax Assets under the TRA, which provides for the payment by us to our Pre-IPO Existing Stockholders of 85% of the amount of cash savings, if any, in U.S. federal income tax that we and our subsidiaries are deemed to realize as a result of the utilization of the Pre-IPO Tax Assets. See "Certain Relationships and Related Party Transactions—Tax Receivable Agreement."

We believe that it is more likely than not that the benefit from certain U.S. and non-U.S. deferred tax assets will not be realized. As a result, we established a valuation allowance of approximately \$86 million against our U.S. deferred tax assets as of December 31, 2013, which includes our U.S. federal income tax NOL. In addition, we have an allowance on the U.S. deferred tax assets of TVL Common, Inc. that was merged into our capital structure on December 31, 2012 of \$5 million and on the non-U.S. deferred tax assets of our lastminute.com subsidiaries of \$163 million and \$177 million as of December 31, 2013 and 2012, respectively. We reassess these assumptions regularly, which could cause an increase or decrease to the valuation allowance resulting in an increase or decrease in the effective tax rate, and could materially impact our results of operations.

We operate in numerous countries where our income tax returns are subject to audit and adjustment by local tax authorities. Because we operate globally, the nature of the uncertain tax positions is often very complex and subject to change, and the amounts at issue can be substantial. It is inherently difficult and subjective to estimate such amounts, as we have to determine the probability of various possible outcomes. We re-evaluate uncertain tax positions on a quarterly basis. This evaluation is based on factors including, but not limited to, changes in facts or circumstances, changes in tax law, effectively settled issues under audit, and new audit activity. At December 31, 2013 and December 31, 2012, we had a liability, including interest and penalty, of \$67 million and \$58 million, respectively, for unrecognized tax benefits, which would affect our effective tax rate if recognized. Such a change in recognition or measurement would result in the recognition of a tax benefit or an additional charge to the tax provision.

With respect to value-added taxes, we have established reserves regarding the collection of refunds which are subject to audit and collection risks in various regions of Europe. Our reserves are based on factors including, but not limited to, changes in facts or circumstances, changes in law, effectively settled issues under audit, and new audit activity. Changes in any of these factors could significantly impact our reserves and materially impact our results of operations. At December 31, 2013 and December 31, 2012, we carried reserves of approximately \$4 million and \$37 million, respectively, associated with these risks.

Occupancy Taxes

Over the past ten years, various state and local governments in the United States have filed approximately 70 lawsuits against us pertaining primarily to whether Travelocity (and other OTAs) owes sales or occupancy taxes on some or all of the revenues it earns from facilitating hotel reservations using the merchant revenue model. In addition to the lawsuits, there are a number of administrative proceedings pending against us which could result in an assessment of sales or occupancy taxes on fees. See "Business—Legal Proceedings—Litigation and Administrative Audit Proceedings Relating to Hotel Occupancy Taxes."

Quantitative and Qualitative Disclosures about Market Risk

Market Risk Management

Market risk is the potential loss from adverse changes in: (i) prevailing interest rates, (ii) foreign exchange rates, (iii) credit risk and (iv) inflation. Our exposure to market risk relates to interest payments due on our long-term debt, revolving credit facility, derivative instruments, income on cash and cash equivalents, accounts receivable and payable and travel supplier liabilities and related deferred revenue. We manage our exposure to these risks through established policies and procedures. We do not engage in trading, market making or other speculative activities in the derivatives markets. Our objective is to mitigate potential income statement, cash flow and fair value exposures resulting from possible future adverse fluctuations in interest and foreign exchange rates.

Interest Rate Risk

As of December 31, 2013, our exposure to interest rates relates primarily to our interest rate swaps, our senior secured debt and our borrowings on the revolving credit agreement. Offsetting some of this exposure is interest income received from our money market funds. The objectives of our investment in money market funds are (i) preservation of principal, (ii) liquidity and (iii) yield. If future short-term interest rates averaged 10% lower than they were during the year ended December 31, 2013, our interest income from money market funds would have decreased by a negligible amount. This amount was determined by applying the hypothetical interest rate change to our average money market funds invested.

As of September 30, 2014 and December 31, 2013, the face values of our outstanding financing obligations were as stated below:

	Rate*	Maturity	Sept ants in the	tember 30, 2014	Dec	ember 31, 2013
Senior secured credit facilities:		(r mior	into in the	ousunus)		
Term Loan B	L+3.00%	February 2019	\$	1,743,938	\$	1,757,250
Incremental term loan facility	L+3.00%	February 2019		346,500		349,125
Term Loan C	L+2.50%	December 2017		49,313		361,250
Revolver, \$370 million	L+2.75%	February 2019		_		_
Revolver, \$35 million	L+3.25%	February 2018		_		_
Senior unsecured notes due 2016	8.35%	March 2016		400,000		400,000
Senior secured notes due 2019	8.50%	May 2019		480,000		800,000
Mortgage facility	5.80%	March 2017		82,457		83,286
Face value of total debt outstanding				3,102,208		3,750,911
Less current portion of debt outstanding				(22,418)		(86,117)
Face value of long-term debt outstanding			\$	3,079,790	\$	3,664,794

^{* &}quot;L" refers to LIBOR.

We enter into interest rate swap agreements to manage interest rate risk exposure. Our interest rate swaps that were outstanding and effective during 2014 matured on September 30, 2014. As of December 31, 2014, we have entered into forward starting interest rate swaps with a 1% floor that effectively convert \$750 million of floating interest rate senior secured debt into a fixed rate obligation for a three year period starting December 31, 2015. The terms of our outstanding and matured interest rate swaps are as follows:

	N	otional Amount	Interest Rate Received	Interest Rate Paid	Effective Date	Maturity Date
Outstanding:	\$	750 million	1 month LIBOR	1.48%	December 31, 2015	December 31, 2016
	\$	750 million	1 month LIBOR	2.19%	December 31, 2016	December 31, 2017
	\$	750 million	1 month LIBOR	2.61%	December 31, 2017	December 31, 2018
Matured:	\$	400 million	1 month LIBOR	2.03%	July 29, 2011	September 30, 2014
	\$	350 million	1 month LIBOR	2.51%	April 30, 2012	September 30, 2014

Since outstanding balances under our senior secured credit facilities incur interest at rates based on LIBOR, subject to a 1.00% floor, increases in short-term interest rates would not impact our interest expense until LIBOR exceeded 1.00%.

Foreign Currency Risk

We have operations outside of the United States, primarily in Canada, South America, Europe, Australia and Asia. We are exposed to foreign currency fluctuations whenever we enter into purchase or sale transactions denominated in a currency other than the functional currency of the operations. The principal foreign currencies

involved include the Euro, the British Pound Sterling, the Polish Zloty, the Canadian Dollar, the Indian Rupee, and the Australian Dollar. Our most significant foreign currency denominated operating expenses is in the Euro, which comprised approximately 9%, 7% and 9% of our operating expenses for the years ended December 31, 2013, 2012 and 2011, respectively. In recent years, exchange rates between these currencies and the U.S. dollar have fluctuated significantly and may continue to do so in the future. During times of volatile currency movements, this risk can materially impact our earnings. To reduce the impact of this earnings volatility, we hedge our foreign currency exposure by entering into foreign currency forward contracts on several of our largest foreign currency exposures, including the Euro, the British Pound Sterling, the Polish Zloty and the Indian Rupee. In 2013, we hedged approximately 43% of our foreign currency exposure. The notional amounts of these forward contracts, totaling \$151 million at September 30, 2014. The forward contracts represent obligations to purchase foreign currencies at a predetermined exchange rate to fund a portion of our expenses that are denominated in foreign currencies. The fair value of these forward contracts recognized as an asset in our consolidated balance sheets was \$5 million and \$3 million as of December 31, 2013 and December 31, 2012, respectively.

We are also exposed to foreign currency fluctuations through the translation of the financial condition and results of operations of our foreign operations into U.S. dollars in consolidation. Such gains and losses are recognized as a component of accumulated other comprehensive income (loss) and is included in stockholders' equity (deficit). Translation gains (losses) recognized as other comprehensive income (loss) were \$13 million, \$(2) million and \$2 million for the years ended December 31, 2013, 2012 and 2011, respectively.

Credit Risk

Our customers are primarily located in the United States, Canada, Europe, Latin America and Asia, and are concentrated in the travel industry.

We generate a significant portion of our revenues and corresponding accounts receivable from services provided to the commercial air travel industry. As of December 31, 2013, and 2012, approximately \$178 million or 58% and \$189 million or 58%, respectively, of our trade accounts receivable were attributable to commercial air travel industry customers. Our other accounts receivable are generally due from other participants in the travel and transportation industry. We generally do not require security or collateral from our customers as a condition of sale. See "Risk Factors—Risks Related to Our Business and Industry—Our travel supplier customers may experience financial instability or consolidation, pursue cost reductions, change their distribution model or undergo other changes."

We regularly monitor the financial condition of the air transportation industry and have noted the financial difficulties faced by several air carriers. We believe the credit risk related to the air carriers' difficulties is mitigated somewhat by the fact that we collect a significant portion of the receivables from these carriers through the ACH and other similar clearing houses.

As of December 31, 2013, 2012 and 2011, approximately 57%, 55%, and 57%, respectively, of our air customers make payments through the ACH which accounts for approximately 94%, 95% and 94%, respectively, of our air billings. ACH requires participants to deposit certain balances into their demand deposit accounts by certain deadlines, which facilitates a timely settlement process. For these carriers, we believe the use of ACH mitigates our credit risk with respect to airline bankruptcies. For those carriers from whom we do not collect payments through the ACH or other similar clearing houses, our credit risk is higher. However, we monitor these carriers and account for the related credit risk through our normal reserve policies.

Inflation

Competitive market conditions and the general economic environment have minimized inflation's impact on our results of operations in recent periods. There can be no assurance, however, that our operating results will not be affected by inflation in the future.

INDUSTRY

Travel Industry Overview

The travel and tourism industry is one of the world's largest industry segments, contributing \$7 trillion to global GDP in 2013, according to the WTTC. The industry encompasses travel suppliers, including airlines, hotels, car rental brands, rail carriers, cruise lines and tour operators around the world, as well as travel buyers, including online and offline travel agencies, TMCs and corporate travel departments.

The travel and tourism industry has been a growing area of the broader economy. For example, based on 40 years of IATA Traffic data, air traffic has historically grown at an average rate of approximately 1.5x the rate of global GDP growth. According to Euromonitor, outbound travel volumes have benefited and are expected to continue to benefit from GDP growth and corresponding rising income levels in growth markets such as Latin America, APAC and MEA. According to IATA Traffic, global airline passenger volume has grown at a 6% CAGR from 2009 to 2013. Air traffic in developing markets such as APAC, Latin America and the Middle East is expected to grow at even faster rates—6%, 6%, and 7%, respectively, from 2012 to 2032, according to Airbus. This emerging market growth is relevant for all our businesses but especially our Travel Network business, which had leading GDS-processed air bookings shares in both APAC and Latin America in 2013. Certain segments of the travel market are also growing faster than average. For example, LCC/hybrids, which represented approximately 29% of our 2013 PBs based on T2RL data served by our Airline Solutions reservations products, have continued to grow. In 2012, LCC/hybrids represented approximately 45% of our 2012 PBs. T2RL's LCC/hybrid group included JetBlue and Lion Air in 2012, which we consider LCC/hybrid carriers. T2RL's 2013 calculation excludes these carriers from the LCC/hybrid group. If these two carriers were included as LCC/hybrids in the 2013 calculation, LCC/hybrids would have represented approximately 41% of our 2013 PBs. According to Airbus, LCCs' share of global air travel volume is expected to increase from 17% of revenue passenger kilometers in 2012 to 21% of revenue passenger kilometers by 2032. Finally, according to Euromonitor Report, business-related travel by U.S. residents, which is primarily served through GDS channels, has increased since the global economic downturn, reaching 229 million trips in 2013 compared to 223 million trips in 2010. According to IATA's Airline Industry Forecast 2013-2017, overall air travel is expected to sustain a growth rate approaching the historical 5% to 6% growth trend at least through 2017, and Boeing's Current Market Outlook projects a 5% CAGR in global passenger traffic growth from 2013 to 2033, measured in revenue passenger kilometers.

Travel Industry Technology

The travel industry is highly fragmented and complex, with approximately 800 airlines serving 3 billion passengers (T2RL), 480,000 hotel properties (Euromonitor Database), over 35,000 car rental outlets (PhoCusWright December 2013 ("PhoCusWright")), and numerous rail, cruise, tour and other operators around the world. Each of these types of travel suppliers requires technology to solve their complex and key marketing, sales, service and operational needs. In addition, there are tens of thousands of commercial buyers of travel including online and offline travel agencies, TMCs and corporate travel departments that serve both business and leisure travelers. These travel buyers rely on highly sophisticated shopping technology to filter the universe of travel options to identify desired itineraries that fit travelers' personal preferences and comply with corporate policies. For example, there are billions of itinerary and fare options from New York to London on any given day, but only a small subset of those with available seats, on the preferred airline, with the optimal routing and at the desired time. The GDS search technology narrows the options down to the lowest fares that meet the traveler's criteria so the informed agency can help the traveler make the best choice quickly. For these flights, air carriers need to set prices, manage inventory and distribute their seats as well as plan, staff and operate their routes and aircraft, all while carefully analyzing their financial and operational results. Hotels face similar challenges, as millions of customers check in and check out of their properties daily. There is a significant amount of technology required to enable this ecosystem.

To operate successfully, travel suppliers as well as travel buyers must solve this broad range of challenges from planning to distribution to operations. Historically, technology solutions were built in-house by travel suppliers and travel buyers. Over time, third-party providers emerged to offer more cost-effective and advanced solutions, and the market has increasingly shifted to an outsourced model. We believe that significant outsourcing will continue as legacy in-house systems continue to migrate and upgrade to third-party systems.

A broad set of technology solutions has evolved to manage this complex, high-frequency and highly-orchestrated travel lifecycle. In addition, these travel technology solutions must keep pace with constantly evolving customer needs. Travel suppliers and travel buyers leverage technology solutions to optimize how travel products are marketed and sold, how end-customers are served, and how operations are managed. As illustrated by the following graphic, the technology required to enable the travel ecosystem includes comprehensive, global travel marketplaces like our Travel Network business, which processed more than 1.1 trillion system messages in 2013, with nearly 100,000 per second at peak times, as well as advanced reservation, planning, marketing and operations systems provided by solutions providers like our Airline and Hospitality Solutions business, which manages everything from hotel room inventory to crew scheduling on flights. Given the nature of these solutions, they generally represent integral elements of a travel supplier's and travel buyer's day-to-day business. This reliance on technology drove spending by the air transportation and hospitality industries to \$60 billion in 2013 with expenditures expected to exceed \$70 billion in 2017, according to Gartner.



We believe that technology providers with deep domain expertise have become critical for the industry. As the demands of the industry continue to rapidly evolve, they will be presented with significant additional opportunities. For example, the combination of rapid developments in consumer electronics and the proliferation of customers carrying one or more digital devices is driving innovation ranging from mobile shopping to remote check-in and trip management. Similarly, intense competition has driven suppliers to explore new ways of merchandising their products, including the sale of ancillary products like preferred seating and checked baggage. This requires technology companies to create solutions to facilitate that product lifecycle from selling ancillary products and distribution management to inventory control. Technology providers are also helping travel suppliers and travel buyers to derive increasing value from advanced data analytics and business intelligence solutions, driving better operations, enhanced customer experiences and the personalization of travel products. In addition, the travel industry is focusing on streamlining operations, developing creative solutions

such as the fully electronic, mobile flight bag for pilots, which eliminates the need for expensive and cumbersome printed flight manuals and documentation. Some recent trends in the travel industry which we expect to further technology innovation and spending include:

Outsourcing: Historically, technology solutions were built in-house by travel suppliers and travel buyers. As complexity and the pace of innovation have increased, third-party providers have emerged to offer more cost-effective and advanced solutions. Additionally, the travel technology industry has shifted to a more flexible and scalable technology delivery model including SaaS and hosted implementations that allow for shared development, reduced deployment costs, increased scalability and a "pay-as-you-go" cost model.

Airline Ancillary Revenue: The sale of ancillary products is now a major source of revenue for many airlines worldwide, and has grown to comprise as much as 30% of total revenues for some carriers and more than \$31.5 billion in the aggregate across the travel industry in 2013, according to IdeaWorks. Enabling the sale of ancillary products is technologically complex and requires coordinated changes to multiple interdependent systems including reservations platforms, inventory systems, point of sale locations, revenue accounting, merchandising, shopping, analytics and other systems. Technology providers such as Sabre have already significantly enhanced their systems to provide these capabilities and we expect these providers to take further advantage of this significant opportunity going forward.

Mobile: Mobile platforms have created new ways for customers to research, book and experience travel, and are expected to account for over 35% of online travel value sales by 2018, according to the Euromonitor Report. Accordingly, travel suppliers, including airlines and hospitality providers, are upgrading their systems to allow for delivery of services via mobile platforms from booking to check-in to travel management. The recent SITA Survey found that 97% of airlines are investing in mobile channels with the intention of increasing mobile access across the entire travel experience. This mobile trend also extends to the use of tablets and wireless connectivity by the airline workforce, such as automating cabin crew services and providing flight crews with electronic flight bags. Travel technology companies like Sabre are enabling and benefitting from this trend as travel suppliers upgrade their systems and travel buyers look for new sources of client connectivity.

Personalization: Concurrently with the rise of ancillary products and mobile devices as a customer service tool, travel suppliers have an opportunity to provide increased personalization across the customer travel experience, from seat selection and on-board entertainment to loyalty program management and mobile concierge services. Data-driven business intelligence products can help travel companies use available customer data to identify the types of products, add-ons and upgrades customers are more likely to purchase and market these products effectively to various customer segments according to their needs and preferences. In addition to providing the technology platform to facilitate these services, we believe technology providers like Sabre can leverage their data-rich platforms and travel technology domain expertise to offer analytics and business intelligence to support travel suppliers in delivering more personalized service offerings.

Increasing Use of Data and Analytics: The use of data has always been an asset in the travel industry. Airlines were pioneers in the use of data to optimize seat pricing, crew scheduling and flight routing. Similarly, hotels employed data to manage room inventory and optimize pricing. The travel industry was also one of the first to capitalize on the value of customer data by developing products such as customer loyalty programs. Historically, this data has largely been transaction-based, such as booking reservations, recording account balances, and tracking points in loyalty programs. Today, analytics-driven business intelligence products are evolving to further and better utilize available data to help travel companies make decisions, serve customers, optimize their operations and analyze their competitive landscape. Technology providers like Sabre have developed and continue to develop large-scale, data-rich platforms that include these business intelligence and data analytics tools that can identify new business opportunities and global, integrated and high-value solutions for travel suppliers.

With the increasing complexity created by the large, fragmented and global nature of the travel industry, we believe reliance on technology will only increase. Technology spending by the air transportation and hospitality industries totaled \$60 billion in 2013, with expenditures expected to exceed \$70 billion in 2017, according to Gartner Enterprise.

We offer a broad portfolio of sophisticated and comprehensive technology solutions and services on scalable platforms to travel suppliers, travel buyers and other industry participants that range from planning to distribution to operations. We currently organize our business in two segments: (i) Travel Network, our global B2B travel marketplace for travel suppliers and travel buyers and (ii) Airline and Hospitality Solutions, an extensive suite of leading software solutions primarily for airlines and hotel properties. Collectively, our integrated business enables the entire travel lifecycle, from route planning to post-trip business intelligence and analysis.

Global Distribution System and Travel Marketplace

Sabre developed the first airline CRS. As the industry and technology evolved and Sabre's and other CRS providers' systems expanded globally to accommodate a large variety of travel suppliers and attract a broad set of travel buyers, these systems became known as GDSs, or global distribution systems. In recent years, certain GDS providers, including Sabre, have significantly broadened their product offering and value proposition to include a range of integrated technologies and solutions for travel suppliers and travel buyers. Combinations of the GDSs and these solutions offerings have increasingly become known as global travel marketplaces.

GDS providers facilitate the operation of the travel industry in several ways. First, these travel marketplaces have an extensive network of travel buyers, including online and offline travel agencies, TMCs and corporate travel departments, as well as travel suppliers, including airlines, hotels, car rental brands, rail carriers, cruise lines and tour operators. GDSs efficiently bring together travel content such as inventory, prices and availability from travel suppliers and allow travel buyers to purchase that content through a transparent, searchable and consistently presented marketplace platform. A fundamental value proposition to the travel buyer is access to comprehensive and competitive travel content, including core content such as inventory and pricing equivalent to that directly available through a travel supplier's own website or sales office. For travel suppliers, these marketplaces provide efficient and cost-effective distribution of the travel supplier's services to a diverse customer base and also provide many OTAs with access to the travel content displayed on their websites. Based on our internal estimates and Marketing Information Data Tapes data, there were over one billion GDS-processed air bookings in 2013, representing more than \$250 billion in global travel sales.

In addition, some GDS providers augment their distribution offering with advanced merchandising and other capabilities. For example, workflow management solutions, like Sabre Red Workspace; automation tools that assist travel agencies in serving their customers before, during and after the trip; and web-based products are integral components of travel agents' technology systems that help them market their services effectively and operate more efficiently. The graphic below illustrates the potential value of the GDS and related solutions to both travel suppliers and travel buyers:

Comprehensive travel content · Efficient distribution . End-to-end travel fulfillment Access to high-value corporate market · Ability to shop/book/change/cancel Highly efficient marketplace Enforce corporate travel policy compliance · Increase agent efficiency · Grow revenue / reduce costs · Fully transparent comparison shopping · Higher yield than direct distribution · Workflow suite w/ graphical, intuitive UI · Enable merchandising · Empower decision support Measure performance · Identify opportunities Measure performance Data reconciliation · Identify opportunities · Reporting & analytical tools

Buyers can purchase travel inventory (e.g., booking reservations for air or hotel) in two primary ways. They can purchase directly from the travel supplier, which we refer to as "direct distribution," or they can purchase through a travel agency or other intermediary that typically uses a GDS. We refer to this as "indirect distribution."

With travel suppliers' adoption of certain technology solutions over the last decade, including those offered by our Airline and Hospitality Solutions business, air travel suppliers have increased the proportion of direct bookings relative to indirect bookings. However, we believe that the rate at which bookings are shifting from indirect to direct distribution channels has slowed for a number of reasons, and that the rate of shift in the United States stabilized at very low levels in 2012 and 2013, although we cannot predict whether this low rate of shift will continue. Reasons for this include the increased participation of LCC/hybrids in indirect distribution channels as well as other airlines increasing their participation in GDSs in recent years. We believe this is due to the effectiveness and efficiency of the GDS as a global travel marketplace for travel suppliers to market and sell their travel content, particularly for TMCs, corporate travel departments and OTAs. In addition, travel suppliers using the GDS incur a booking fee which is, on average, only approximately 2% of the value of the booking. Therefore, the revenue generated through the GDS leads to a return on investment that is attractive compared to the incremental cost, in part because many of the tickets sold on the GDS platform are more expensive long-haul and business travel tickets (particularly those originating outside the home country of the airline) as well as tickets with additional booking complexity (e.g., multiple airline itineraries). These platforms also offer a particularly cost-effective means of accessing markets where a travel supplier's brand is less recognized by using local travel agencies to reach end consumers.

As evidence of the value of the GDS platform, we estimate that Representative Airlines have an approximately 90% participation rate in a GDS (weighted by PB volume), as of December 31, 2013. We define "Representative Airlines" as all IATA member airlines as of December 2013, as well as Air Asia, Allegiant, Lion Air, Ryanair, Tiger Airways and Wizz Air, which, based on T2RL, collectively carried approximately

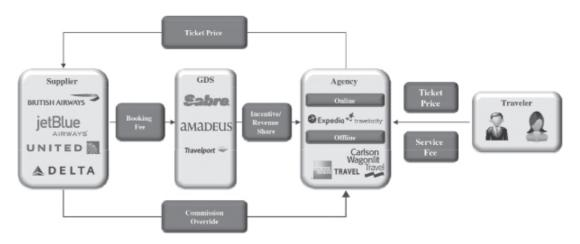
three-quarters of PBs globally in 2012. Over the last several years, notable carriers that previously only distributed directly, including JetBlue and Norwegian, have adopted our GDS. Other carriers such as EVA Airways and Virgin Australia have further increased their participation in a GDS. On the hotel side, a recent TravelClick study shows that travel agents' use of GDSs for hotel booking is growing faster than their use of any other distribution channel for hotel bookings.

There are other technology initiatives that could impact the use of GDSs. For example, over the past ten years, several travel suppliers have proposed direct distribution initiatives. We believe that the direct distribution initiatives offered to date lack key functionality provided by the GDS, and would require each travel agency to implement a direct connection to each airline or other travel supplier, requiring significant and redundant IT expenditures. To date, we believe that direct distribution initiatives have not and will not have significant adoption by travel agents since their cost and lack of features currently make them less competitive than GDS offerings. In 2012, IATA proposed NDC, a new distribution capability, for adoption by airlines and travel distribution companies. As originally proposed, NDC is a combination of technical standards and business model, similar to some direct distribution initiatives, and we believe it suffers from many of the same problems noted above. We are not aware of any GDS industry participant or major travel agency that has committed the necessary investment for NDC. That said, we are committed to working with IATA to develop uniform technical standards that would incorporate NDC capabilities in a manner that integrates with the GDS for the benefit of travel buyers and travel suppliers.

Travel buyers, such as online and offline travel agencies, TMCs and corporate travel departments continue to utilize GDS platforms to provide travel content to their customers. Such customers continue to demand the broadest possible offerings at the best available prices in a single comparable format that we believe can most effectively be offered by GDSs at present. Additionally, travel buyers demand functionalities that provide near real-time results and allow flexible search parameters. Such enhanced functionalities have not typically been available via direct distribution channels, which have historically had less sophisticated search engines and have been limited to a single travel supplier's inventory. In addition, we believe that travel agencies value other attributes of the GDS, including incentive consideration that supplements their income, tools that facilitate booking data integration within their mid-and back-office systems, and consistent user interfaces across all travel content shopped and sold. In particular, we believe that the wide variety of functionalities provided by GDSs is attractive to corporate travel departments due to their complex travel requirements and corporate travel contracts. For these reasons, we expect that travel buyers will continue to use GDSs to provide travel content in order to meet the needs of their customers and remain competitive.

Business Model

The distribution platform component of a GDS plays the role of a transaction processor for the travel industry, while the value-added integrated solutions make the GDS a true B2B travel marketplace. Generally, GDSs collect a transaction fee from the travel suppliers for each reservation they process, with no charge to travel suppliers for listing or shopping of their content. These travel marketplaces often implement a revenue sharing arrangement with travel agencies to incentivize them to consolidate demand and use the system efficiently. In such arrangements, GDS providers pay travel agencies a booking incentive for each booking that generates revenue for the GDS provider, sometimes after certain minimum booking levels are met. The following diagram presents an overview of the key financial flows for this two-sided transaction-based business model:



Because GDS revenue is directly dependent upon travel-related transaction activity, GDS revenue growth has historically correlated with growth in the overall travel market. Based on 40 years of IATA Traffic data, air traffic has historically grown at an average rate of approximately 1.5x the rate of global GDP growth. According to Marketing Information Data Tapes data and our internal estimates, GDS-processed bookings, for example, have already surpassed pre-recession levels, growing 3% per year from 2009 through 2013, and is expected to grow over the next four years. In addition to general economic conditions, certain factors, such as the increasing propensity of LCC/hybrids to expand their distribution through these global travel marketplaces in order to attract new customers beyond their home markets, may aid growth, while the U.S. government budget sequestration and shutdown may negatively impact this growth. See "Risk Factors—Risks Related to our Business and Industry—Our business could be harmed by adverse global and regional economic and political conditions" and "—Our revenue is highly dependent on transaction volumes in the global travel industry, particularly air travel transaction volumes."

Competitive Environment

Travel marketplace participants include:

- GDSs such as Sabre, Amadeus and Travelport;
- local distribution systems and travel marketplace providers that are primarily owned by airlines or government entities and operate primarily in their home countries, including Abacus in APAC (100% of Abacus transactions processed by Sabre), TravelSky in China and Sirena in Russia and the Commonwealth of Independent States;
- travel suppliers that use direct distribution to sell their services directly to travelers;
- corporate travel booking tools, including GetThere, Concur Technologies, Deem, KDS, eTravel LLC and Egencia; and

• other market participants in the travel space, including Kayak, TripAdvisor, Yahoo! and Google, which have launched consumer travel search tools that direct shoppers to travel suppliers' direct distribution channels and OTAs.

We believe that travel marketplace participants strive to differentiate themselves by providing travel buyers with some or all of the following services and functionality: reliable, easy to use and innovative technology; comprehensive, accurate and timely travel content or services; global coverage or regional expertise; booking incentives to travel agencies; and comprehensive solutions for business productivity, revenue maximization or cost savings. In addition, we believe that travel marketplace participants that serve travel suppliers strive to maintain an extensive network of travel buyer customers to provide a comprehensive global or regional offering of sales channels while offering low transaction fees. Some of these market participants also offer capabilities for travel suppliers to advertise, merchandise and personalize their products and services through the GDS.

Compared to other types of participants, global travel marketplaces such as Travel Network tend to offer more of these attributes to both travel buyers and travel suppliers.

In the United States, full deregulation of the GDS industry occurred in 2004. GDSs and airline carriers in Europe are still subject to rules aimed at preventing anti-competitive behavior and ensuring the supply of neutral information to consumers. Airlines that have decisive influence over a GDS, such as Air France, Iberia and the parent company of Lufthansa, all of which partially own Amadeus, must abide by specific rules prohibiting discrimination by an airline against another GDS that is competing with the airline-owned GDS. The Chinese travel marketplace is heavily regulated to provide the state-controlled GDS, TravelSky, with monopoly control, which has largely kept other GDS providers out of the Chinese market. However, China has recently agreed to a phased, selective easing of some of these regulations, though progress has been slow, according to PhoCusWright. Canada still has some GDS regulations as well, primarily around the display of air carriers' services.

Travel Technology Solutions

Travel technology companies provide travel suppliers with solutions that address a myriad of business processes, including commercial planning, revenue management, inventory management, customer acquisition and merchandising, sales and e-commerce, operations planning and management, business intelligence, and market intelligence. These solutions are typically comprised of SaaS solutions, hosted solutions and locally deployed solutions. Some of these solutions are developed by travel suppliers in-house and others are developed by third parties such as travel technology companies.

Historically, large travel suppliers built custom in-house software and applications for their business process needs. In response to a desire for more flexible systems given increasingly complex technological requirements, reduced IT budgets and increased pricing pressure, many travel suppliers turned to third-party solutions providers for many of their key technologies and began to license software from software providers.

Business Model

In addition to the continuing technology outsourcing trend, the industry has also seen a shift to more flexible and scalable technology delivery models. Although traditional software licensing remains an important part of the industry, leading technology providers like Sabre have been at the forefront of a shift to SaaS and hosted implementations that allow for shared development, reduced deployment costs, increased scalability and a "pay-as-you-go" pricing model. This model also allows customers to benefit from constantly evolving platforms in a highly dynamic environment. By amortizing the cost of the solution over a customer's transactions (e.g., PBs or room reservations made), solutions providers can often help customers reduce upfront technology costs and convert them to variable costs linked to company growth. Given the capital intensive nature of many travel suppliers' businesses, we believe that this pricing flexibility is attractive to travel suppliers.

Competitive Environment

Participants in the travel technology solutions market include both third-party solutions providers and travel suppliers with in-house systems. As the technology outsourcing trend continues, third-party solutions providers compete for business based on a number of factors, including: the breadth of solutions offered, scope and complexity of business needs addressed, ability to meet a variety of customer specifications, proven effectiveness and reliability, implementation and system migration processes, flexibility, scalability and ease of use, pricing, level of integration with customers' existing technology, global footprint, industry and technology expertise, cost and efficiency of system upgrades and customer support services. We believe that competitors who offer solutions that meet a range of complex needs and supplement those solutions with reliable support and a deep understanding of industry processes are more attractive to potential customers because they are able to solve more complex problems while reducing the total number of solutions providers that the customer needs.

Developing effective solutions requires complex and specific travel industry expertise. Also, most travel suppliers generally favor solutions providers that already serve other large travel suppliers in a given region. Airlines in particular are focused on the proven reliability of technology that is integral to operational efficiency and passenger safety, and hotels generally desire the technological sophistication and capabilities used by the larger and more prestigious hotel brands. Furthermore, due to the large size of many airline and hotel customers, solutions providers that can provide the scale to accommodate large volumes and deliver a broad portfolio of solutions have a competitive advantage. We believe that currently only a few SaaS and hosted technology solutions providers have the breadth, industry knowledge and technology expertise to effectively compete on a large scale. Although new entrants specializing in a particular type of software occasionally enter the solutions market, they typically focus on emerging or evolving business problems, niche solutions or small regional customers.

Airline Supplier Technology

Gartner estimates that technology spending by the air transportation industry totaled approximately \$33 billion in 2013 (Gartner Enterprise). According to our internal estimates and T2RL passenger data, more than 600 airlines, representing over 95% of global passenger volumes, use a variety of software solutions to manage and integrate complex business processes. SITA estimates that airlines currently spend approximately 1.5% of global airline revenue on operational IT (SITA Survey). These systems include functionalities that support core capabilities of the air carrier, including reservations booking and related processes, merchandising and points of sale, CRS, check-in and boarding. According to T2RL PSS, the world market for such passenger sales and service systems is now worth more than \$2 billion per year. Although the number of new reservations opportunities varies materially by year, in 2013 and 2014, T2RL estimated that contracts representing over 1 billion PBs will come up for renewal between 2014 and 2017.

In addition to passenger sales and service solutions, certain technology providers, such as Sabre, offer other value-added software solutions. These solutions range in functionality from commercial planning to airline enterprise operations management, including software that manages flight operations, crew scheduling, route planning, pricing optimization, contract management and compliance and a host of other key airline functionalities. Based on our industry experience and internal data, we believe that a similar amount is spent each year on other industry-specific, software-enabled solutions.

Hotel Supplier Technology

Hotels use a number of different technology systems to distribute and market their products and improve their operational efficiency. According to Gartner Enterprise, technology spending by the hospitality industry totaled approximately \$27 billion in 2013. Most of the hotel market is highly fragmented. Independent hotels and small- to medium-sized chains (groups of less than 300 properties) comprise a substantial majority of hotel properties and available hotel rooms, while global and regional chains comprise the balance. These independent hotels and small- to medium-sized chains rely heavily on external web-based CRSs to distribute their inventory

across a variety of channels. CRS platforms provide GDS access, connectivity to major OTAs, internet booking capabilities, call center booking platforms, channel management and access to other distribution services on a shared platform. CRS providers may also differentiate themselves with value-added services such as digital marketing services, call center outsourcing services, and marketing consulting that help hotels compete. We expect opportunities for the top CRS providers to expand significantly, as hotels' migration to external CRS platforms continues, including larger hotel chains now considering outsourcing this service to a third-party platform.

Additionally, hotels are migrating toward web-based PMSs as recent technical advances, availability and lower total cost of ownership are making them increasingly attractive compared to on-site PMSs, which have historically been expensive to maintain. Web-based PMSs also make it possible to create an integrated CRS-PMS web-based solution, which, based on an internal survey that we conducted, is a product that the majority of hotels with ten or more properties would be interested in purchasing when they next upgrade their PMS.

As the hotel industry shifts from offline advertising to online marketing, CRS providers offering marketing capabilities such as website optimization, search engine optimization and online advertising will be more competitive players. We also believe that similar opportunities exist in the areas of revenue management, CRM and other operational functions that integrate with the CRS and PMS.

Online Travel Agencies

An OTA is an e-commerce business that allows travelers to conveniently and efficiently shop, compare and purchase a broad array of travel-related products and services, often sourced in part from GDS platforms.

OTAs compete with traditional offline travel agencies as well as many alternative online travel distribution channels, including travel supplier direct distribution and metasearch companies such as Kayak, trivago and TripAdvisor. These market participants differentiate themselves on the basis of ease of use, price, customer satisfaction, availability of product type or rate, service, amount, accessibility and reliability of information, brand image and breadth of products offered. This requires OTAs to have effective branding and marketing, an efficient website to support shopping and booking capabilities, as well as strong relationships with travel suppliers or third-party aggregators to offer a broad supply of travel content to attract customers and generate transaction and advertising revenue. We believe that customers' need to trust the provider to fulfill and service their travel purchase often results in brand loyalty to a single site.

BUSINESS

Overview

We are a leading technology solutions provider to the global travel and tourism industry. We span the breadth of a highly complex \$7 trillion global travel ecosystem, providing key software and services to a broad range of travel suppliers and travel buyers. Through our Travel Network business, we process hundreds of millions of transactions annually, connecting the world's leading travel suppliers, including airlines, hotels, car rental brands, rail carriers, cruise lines and tour operators, with travel buyers in a comprehensive travel marketplace. We offer efficient, global distribution of travel content from approximately 125,000 travel suppliers to approximately 400,000 online and offline travel agents. To those agents, we offer a platform to shop, price, book and ticket comprehensive travel content in a transparent and efficient workflow. We also offer value-added solutions that enable our customers to better manage and analyze their businesses. Through our Airline Hospitality Solutions business, we offer travel suppliers an extensive suite of leading software solutions, ranging from airline and hotel reservations systems to high-value marketing and operations solutions. These solutions include planning airline crew schedules, re-accommodating passengers during irregular flight operations and managing day-to-day hotel operations. These solutions allow our customers to market, distribute and sell their products more efficiently, manage their core operations, and deliver an enhanced travel experience. Through our complementary Travel Network and Airline and Hospitality Solutions businesses, we believe we offer the broadest, end-to-end portfolio of technology solutions to the travel industry.

Our portfolio of technology solutions has enabled us to become the leading end-to-end technology provider in the travel industry. For example, we are one of the largest GDS providers in the world, with a 36% share of GDS-processed air bookings in 2013. More specifically, we are the #1 GDS provider in North America and also in higher growth markets such as Latin America and APAC, in each case based on GDS-processed air bookings in 2013. In those three markets, our GDS-processed air bookings share was approximately 50% on a combined basis in 2013. In our Airline and Hospitality Solutions business, we believe we have the most comprehensive portfolio of solutions. In 2013, we had the largest third-party hospitality CRS room share based on our approximately 27% share of third-party hospitality CRS hotel rooms distributed through our GDS, and, according to T2RL PSS data for 2012, we had the second largest airline reservations system globally. We also believe that we have the leading portfolio of airline marketing and operations products across the solutions that we provide.

Through our solutions, which span the breadth of the travel ecosystem, we have developed deep domain expertise. Our success is built on this expertise, combined with our significant technology investment and focus on innovation. This foundation has enabled us to develop highly scalable and technology-rich solutions that directly address the key opportunities and challenges facing our customers. For example, we have invested to scale our GDS platform to meet massive transaction processing requirements. In 2013, our systems processed over \$100 billion of estimated travel spending and more than 1.1 trillion system messages, with nearly 100,000 system messages per second at peak times. Our investment in innovation has enabled our Travel Network business to evolve into a dynamic marketplace providing a broad range of highly scalable solutions from distribution to workflow to business intelligence. Our investment in our Airline and Hospitality Solutions offerings has allowed us to create a broad portfolio of value-added products for our travel supplier customers, ranging from reservations platforms to operations solutions typically delivered via highly scalable and flexible SaaS and hosted platforms. We have a long history of engineering innovative travel technology solutions. For example, we believe we were the first GDS to enable airlines to sell ancillary products like premium seats through the GDS, the first third-party provider to automate passenger reaccommodation during large operational disruptions and the first GDS to launch a B2B app marketplace for our travel agency customers that allows them to customize and augment our Travel Network platform. Our innovation has been consistently recognized in the market, with awards including the Business Traveler Innovation Award from the Global Business Travel Association, an unaffiliated entity, in 2011 and 2012, for which we applied and were one of eight award winners chosen by popular vote. We were also recognized by the InformationWeek 500 in 2013 as one of the Mo

Innovative Users of Business Technology for the eleventh consecutive year. These 500 companies are invited to apply and are chosen by InformationWeek, an unaffiliated entity, based on their unconventional approaches and new ways of solving complex business problems with IT.

We continue to improve our existing solutions and expand our offerings to meet the constantly evolving needs of our customers. For example, as demonstrated in the following graphic, we have current or in-development solutions that address five of the six major technology investment priorities highlighted in the recent SITA Survey of major airline carriers:



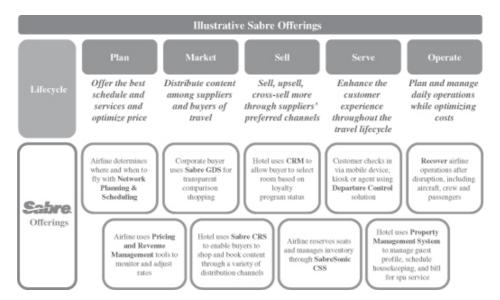
Our SaaS and hosted technology platforms allow us to serve our customers primarily through a recurring, transaction-based revenue model based primarily on travel events such as air segments booked, PBs or other relevant metrics. For the year ended December 31, 2013, 91% of our Travel Network and Airline and Hospitality Solutions revenue, on a weighted average basis, was Recurring Revenue. See "Method of Calculation" for a description of Recurring Revenue. This model has benefits for both our customers and for us. For our customers, our delivery model allows otherwise fixed technology investments to be variable, providing flexibility in their cost base and smoothing investment cycles as they grow, while enabling them to benefit from the continuous evolution of our platform. For us, this recurring, transaction-based revenue model allows us to expand with our customers in the travel industry, a segment of the economy that has grown significantly faster than global GDP over the last 40 years. Since our revenues are primarily linked to our customers' transaction volumes, rather than to airline budget cycles or cyclical end-customer pricing, which we believe are more volatile than transaction volumes, this model facilitates greater stability in our business, particularly during negative economic cycles. In addition, as a technology solutions and transaction processing company, we do not take airline, hotel or other inventory risk, nor are we directly exposed to fuel price volatility or labor unions.

Our recurring, transaction-based revenue model, combined with our high-quality products, reinvestment in our technology, multi-year customer contracts and disciplined operational management, has contributed to our strong growth profile, as demonstrated by our Adjusted EBITDA having increased each year since 2008 despite

the global economic downturn and resulting travel slowdown. From 2009 through 2013, we grew our revenue and Adjusted EBITDA at 7% and 11% CAGRs, respectively, and increased Adjusted EBITDA margins by 394 bps, in each case, excluding Travelocity and intersegment eliminations. During the same period, net loss attributable to Sabre Corporation decreased 37% and net loss margin decreased by 258 bps. See "Non-GAAP Financial Measures" and "Summary Historical and Pro Forma Consolidated Financial and Other Data" for additional information regarding Adjusted EBITDA, including a reconciliation of Adjusted EBITDA to the most directly comparable GAAP measure.

We currently operate through two business segments: (i) Travel Network and (ii) Airline and Hospitality Solutions. On December 16, 2014, we announced that we had received a binding offer from Bravofly Rumbo Group to acquire lastminute.com and on January 23, 2015, we announced the sale of Travelocity.com to Expedia, Inc. See "Summary–Recent Developments." We will reclassify and report all of the businesses associated with the Travelocity segment as discontinued operations in our 2014 Annual Report on Form 10-K as the segment was considered held for sale as of December 31, 2014.

Our segments operate with shared infrastructure and technology capabilities, and provide key solutions to our customers. Collectively, our integrated business enables the entire travel lifecycle, from route planning to post-trip business intelligence and analysis. The graphic below provides illustrative examples of the points where Sabre enables the travel lifecycle:



Travel Network is our global B2B travel marketplace and consists primarily of our GDS and a broad set of capabilities that integrate with our GDS to add value for travel suppliers and travel buyers. Our GDS offers content from a broad array of travel suppliers, including approximately 400 airlines, 125,000 hotel properties, 30 car rental brands, 50 rail carriers, 16 cruise lines and 200 tour operators, to tens of thousands of travel buyers, including online and offline travel agencies, TMCs and corporate travel departments. Our Airline and Hospitality Solutions business offers a broad portfolio of software technology products and solutions, primarily through SaaS and hosted models, to approximately 225 airlines, 17,500 hotel properties and 700 other travel suppliers. Our flexible software and systems applications help automate and optimize our customers' business processes, including reservations systems, marketing tools, commercial planning solutions and enterprise operations tools. Travelocity was our family of online consumer travel e-commerce businesses through which we provided travel content and booking functionality primarily for leisure travelers. In August 2013, Travelocity entered into an exclusive, long-term strategic marketing agreement with Expedia. Under the Expedia SMA, Expedia powered the

technology platforms of Travelocity's existing U.S. and Canadian websites, as well as provide access to Expedia's supply and customer service platforms. Additionally, in the first quarter of 2014, Travelocity sold its TPN business, a B2B loyalty and private label website offering, to Orbitz. Furthermore, on December 16, 2014, we announced that we had received a binding offer from Bravofly Rumbo Group to acquire lastminute.com and on January 23, 2015, we announced the sale of Travelocity.com to Expedia, Inc., the Expedia SMA was terminated. See "Summary—Recent Developments."

For the nine months ended September 30, 2014 and 2013, we recorded revenue of \$2,229 million and \$2,303 million, respectively, net income attributable to Sabre Corporation of \$23 million and loss of \$127 million respectively, and Adjusted EBITDA of \$617 million and \$584 million, respectively, reflecting a 1% and (6)% net income (loss) margin and a 28% and 25% Adjusted EBITDA margin, respectively. For the nine months ended September 30, 2014, Travel Network contributed 63%, Airline and Hospitality Solutions contributed 25%, and Travelocity contributed 12% of our revenue (excluding intersegment eliminations). During this period, shares of Adjusted EBITDA for Travel Network, Airline and Hospitality Solutions, and Travelocity were approximately 77%, 25% and (2)%, respectively (excluding corporate overhead allocations such as finance, legal, human resources and certain information technology shared services). See "Summary—Recent Developments" regarding our Travelocity business segment moving to discontinued operations.

For the years ended December 31, 2013 and 2012, we recorded revenue of \$3,050 million and \$2,974 million, respectively, net loss attributable to Sabre Corporation of \$100 million and \$611 million, respectively, and Adjusted EBITDA of \$791 million and \$787 million, respectively, reflecting a 3% and 21% net loss margin and a 26% and 26% Adjusted EBITDA margin, respectively. For the year ended December 31, 2013, Travel Network contributed 58%, Airline and Hospitality Solutions contributed 23%, and Travelocity contributed 19% of our revenue (excluding intersegment eliminations). During this period, shares of Adjusted EBITDA for Travel Network, Airline and Hospitality Solutions, and Travelocity were approximately 77%, 21% and 2%, respectively, (excluding corporate overhead allocations such as finance, legal, human resources and certain information technology shared services). See "Summary—Recent Developments" regarding our Travelocity business segment moving to discontinued operations.

For additional information regarding Adjusted EBITDA, including a reconciliation of Adjusted EBITDA to the most directly comparable GAAP measure, see "Non-GAAP Financial Measures" and "Summary Historical and Pro Forma Consolidated Financial and Other Data."

We are headquartered in Southlake, Texas, and employ approximately 8,000 people in approximately 60 countries around the world. We serve our customers through cutting-edge technology developed in six facilities located across four continents.

Our Competitive Strengths

We believe the following attributes differentiate us from our competitors and have enabled us to become a leading technology solutions provider to the global travel industry.

Broadest Portfolio of Leading Technology Solutions in the Travel Industry

We offer the broadest, most comprehensive technology solutions portfolio available to the travel industry from a single provider, and our solutions are key to the operations of many of our travel supplier and travel agency customers. Travel Network, for example, provides a key technology platform that enables efficient shopping, booking and management of travel itineraries for online and offline travel agencies, TMCs and corporate travel departments. In addition to offering these and other advanced functionalities, it is a valuable distribution and merchandising channel for travel suppliers to market to a broad array of customers, particularly outside their home countries and regions. Additionally, we provide SaaS and hosted solutions that run many of the most important operations systems for our travel supplier customers, such as airline and hotel reservations systems, revenue management, crew scheduling and flight operations. We believe that our Travel Network and Airline and Hospitality Solutions offerings address customer needs across the entire travel lifecycle, and that we

are the only company that provides such a broad portfolio of technology solutions to the travel industry. This breadth affords us significant competitive advantages including the ability to leverage shared infrastructure, a common technology organization and product development. Beyond scale and efficiency, our position spanning the breadth of the travel ecosystem helps us to develop deep domain expertise and to anticipate the needs of our customers. Taken together, the value, quality, and breadth of our technology, software and related customer services contribute to our strong competitive position.

Global Leadership Across Growing End Markets

We operate in areas of the global travel industry that have large and growing addressable customer bases. Each of our businesses is a leader in its respective area. Sabre is the leading GDS provider in North America, Latin America, and APAC, with 55%, 57%, and 39% share of GDS-processed air bookings, respectively, in 2013. Additionally, Airline Solutions is the second largest provider of reservations systems, with an 18% global share of 2012 PBs, according to T2RL PSS. We believe that we have the leading portfolio of airline marketing and operations products across the solutions that we provide. We also believe our Hospitality Solutions business is the leader in hotel reservations, handling 27% of third-party hospitality CRS hotel rooms through our GDS in 2013. See "Method of Calculation" for an explanation of the methodology underlying our GDS-processed air bookings share and third-party hospitality CRS hotel room share calculations.

Looking forward, we expect to benefit from attractive growth in our end markets. Euromonitor expects a 4.5% CAGR in air travel and hotel spending combined between 2014 and 2018 (Euromonitor Database). According to Gartner Enterprise, technology spending by the air transportation and hospitality sectors is expected to grow significantly from \$60 billion in 2013 to over \$70 billion in 2017. Within our Travel Network business, we also expect our presence in economies with strong GDP growth and regions with faster air traffic growth, such as APAC, Latin America and EMEA, will further contribute to the growth of our businesses. Similarly, our Airline Solutions reservations products, customers are weighted toward faster-growing LCC/hybrids, which represented approximately 29% of our 2013 PBs based on T2RL data. In 2012, LCC/hybrids represented approximately 45% of our 2012 PBs. T2RL's LCC/hybrid group included JetBlue and Lion Air in 2012, which we consider LCC/hybrid carriers. T2RL's 2013 calculation excludes these carriers from the LCC/hybrid group. If these two carriers were included as LCC/hybrids in the 2013 calculation, LCC/hybrids would have represented approximately 41% of our 2013 PBs.

Innovative and Scalable Technology

Two pillars underpin our technology strategy: innovation and scalability. To drive innovation in our travel marketplace business, we make significant investments in technology to develop new products and add incremental features and functionality, including advanced algorithms, decision support, data analysis and other valuable intellectual property. This investment is supported by our global technology teams comprising approximately 4,000 employees and contractors. This scale and cross-business technology organization creates efficiency and a flexible environment that allows us to apply knowledge and resources across our broad product portfolio, which in turn fuels innovation. In addition, our investments in technology have created a highly scalable set of solutions across our businesses. For example, we believe our GDS is one of the most heavily utilized SOA environments in the world, processing more than 1.1 trillion system messages in 2013, with nearly 100,000 system messages per second at peak times. Our Airline and Hospitality Solutions business employs highly reliable software technology products and SaaS and hosted infrastructure. Compared to traditional in-house software installations, SaaS and hosted technology offers our customers advantages in terms of cost savings, more robust functionality, increased flexibility and scale, and faster upgrades. As an example of the SaaS and hosted scalability benefit, our delivery model has facilitated an increase in the number of PBs in our Airline Solutions business from 288 million to 478 million from 2009 to 2013. Our investments in technology maintain and extend our technology platform which has supported our industry-leading product innovation. On the scale at which we operate, we believe that the combination of an expanding network and technology investments continues to create a significant competitive advantage for us.

Stable, Resilient, and Diversified Business Models

Travel Network and much of Airline and Hospitality Solutions operate with a transaction-based business model that ties our revenue to a travel supplier's transaction volumes rather than to its unit pricing for an airplane ticket, hotel room or other travel product. Travel-related businesses with volume-based revenue models have generally shown strong visibility, predictability and resilience across economic cycles because travel suppliers have historically sought to maintain traveler volumes by reducing prices in an economic downturn.

Our resilience is also partially attributable to our non-exclusive multi-year contracts, in our Travel Network business. For example, although most of our contracts have terms of one to three years, contracts with our major travel buyer and travel supplier customers, which represent the majority of Travel Network revenue, have five to ten year terms and three to five year terms, respectively. Similarly, our Airline Solutions business has contracts that typically range from three to seven years in length, and our Hospitality Solutions business has contracts that typically range from one to five years in length. Our Travel Network and Airline and Hospitality Solutions businesses, and have historically remained in place once implemented. In our Travel Network business and our Airline and Hospitality Solutions business, 94% and 84% of our revenue was Recurring Revenue, respectively, in 2013.

In addition to being stable, our businesses are also diversified. Travel Network and Airline and Hospitality Solutions generate a broad geographic revenue mix, with a combined 43% of revenue generated outside the United States in 2013. None of our travel buyers or travel suppliers accounted for more than 10% of our revenue for the years ended December 31, 2013 or 2012.

Strong, Long-Standing Customer Relationships

We have strong, long-standing customer relationships with both travel suppliers and travel buyers. These relationships have allowed us to gain a deep understanding of our customers' needs, which positions us well to continue introducing new products and services that add value by helping our customers improve their business performance. In our Travel Network business, for example, by providing efficient and quality services, we have developed and maintained strong customer relationships with TMCs, major corporate travel departments and travel suppliers, with some of these relationships dating back over 20 years.

We believe that our strong value proposition is demonstrated by our ability to retain customers in a highly competitive marketplace. For each of the years ended December 31, 2013, 2012 and 2011, our Customer Retention rate for Travel Network was 99%. For our Airline Solutions business, our Customer Retention rate was 98%, 96% and 96% for the years ended December 31, 2013, 2012 and 2011, respectively, and our Customer Retention rate for our Hospitality Solutions business was 96%, 96% and 98% for the same periods, respectively. See "Method of Calculation" for a description of Customer Retention.

Deep and Experienced Leadership Team with Informed Insight into the Travel Industry

Our management team is highly experienced, with comprehensive expertise in the travel and technology industries. Many of our leaders have more than 20 years of experience in multiple segments of the travel industry and have held positions in more than one of our businesses, which provides them with a holistic and interdisciplinary perspective on our company and the travel industry.

By investing in training, skills development and rotation programs, we seek to develop leaders with broad knowledge of our company, the industry, technology, and specific customer needs. We also hire externally as needed to bring in new expertise. Our blend of experience and new hires across our team provides a solid foundation on which we develop new capabilities, new business models and new solutions to complex industry problems.

Our Growth Strategy

We believe we are well-positioned for future growth. First, we expect the continued macroeconomic recovery to generate travel growth, compounded by the continuing trend towards the outsourcing of travel technology. In addition, we are well-positioned in market segments which are growing faster than the overall travel industry, with leading market positions in our Travel Network business in Latin America and APAC. In our Airline Solutions reservations systems, LCC/hybrids, which are growing traffic faster than traditional airlines, accounted for approximately 29% of our PBs in 2013 based on T2RL data. In 2012, LCC/hybrids represented approximately 45% of our 2012 PBs. T2RL's LCC/hybrid group included JetBlue and Lion Air in 2012, which we consider LCC/hybrid carriers. T2RL's 2013 calculation excludes these carriers from the LCC/hybrid group. If these two carriers were included as LCC/hybrids in the 2013 calculation, LCC/hybrids would have represented approximately 41% of our 2013 PBs. Supported by these industry trends, we believe both our Travel Network and our Airline and Hospitality Solutions businesses have significant opportunities to expand their customer bases, further penetrate existing customers, extend their geographic footprint and develop new products. By executing on the following strategies and, when appropriate, selective strategically aligned acquisitions, we intend to capitalize on these positive trends:

Leverage our Industry-Leading Technology Platforms

We have made significant investments in our technology platforms and infrastructure to develop robust, scalable software as well as SaaS and hosted solutions. We plan to continue leveraging these investments across our Travel Network and Airline and Hospitality Solutions businesses, to catalyze product innovation and speed-to-market. We will also continue to shift toward SaaS and hosted infrastructure and solutions as we further develop our product portfolio.

Expand our Global Travel Marketplace Leadership

Travel Network intends to remain the global B2B travel marketplace of choice for travel suppliers and travel buyers by executing on the following initiatives:

- <u>Targeting Geographic Expansion</u>: From 2009 to 2013, we increased our GDS-processed air bookings share in the Middle East, Russia and Colombia by 744 bps, 327 bps and 990 bps, respectively. We currently have initiatives in place across Europe, APAC and Latin America to further expand in those regions.
- Attracting and Enabling New Marketplace Content: We are actively adding new travel supplier content which generates revenue directly through incremental booking volumes associated with the new content and reinforces the virtuous cycle of our Travel Network business: as we add more supplier content to our marketplace, we experience increased participation from travel buyers, which, in turn, encourages travel suppliers to contribute additional content to our marketplace. We have been successful in converting notable carriers that previously only used direct distribution, such as JetBlue and Norwegian, to join our GDS, and we believe there is a similar opportunity to increase the participation of less-penetrated content types like hotel properties, where we estimate that only approximately one-third participate in a GDS. In addition to attracting new supplier content, we aim to expand the content available for sale from existing travel suppliers, including ancillary revenue—a category of airline revenue worth more than \$31.5 billion in the aggregate across the travel industry in 2013, according to IdeaWorks. We seek additional opportunities to capitalize on this trend, such as by supporting our customers' branded fare initiatives.
- <u>Continuing to Invest in Innovative Products and Capabilities</u>: The development of cutting-edge products and capabilities has been critical to our success. We plan to continue to invest significant resources in solutions that address key customer needs, including mobility (e.g., TripCase), data analytics and business intelligence (e.g., Sabre Dev Studio, Hotel Heatmaps, Contract Optimization Services), and workflow optimization (e.g., Sabre Red App Centre, TruTrip).

Drive Continued Airline and Hospitality Solutions Growth and Innovation

Our Airline and Hospitality Solutions business has been a key growth engine for us with a CAGR of 14% for revenue and 15% for Adjusted EBITDA from 2009 to 2013. We believe Airline and Hospitality Solutions will continue to drive company growth through a combination of underlying customer and market growth, as well as through the following strategic growth initiatives.

- <u>Invest in Innovative Airline Products and Capabilities</u>: We have a long history of investment in innovation. For example, we believe we were the first technology solutions provider to provide real-time revenue integrity and the first third-party provider to automate passenger reaccommodation during large operational disruptions. We see a continued opportunity to innovate in areas such as retailing solutions, mobile capabilities, data analytics and business intelligence offerings.
- Continue to Add New Airline Reservations Customers: Over the last five years, we have added airline customers representing over 110 million annual PBs from many innovative, fast-growing airlines such as Etihad Airways, Virgin Australia, JetBlue and LAN. Although the number of new reservations opportunities varies materially by year, in 2013 and 2014, T2RL estimated that contracts representing over 1 billion PBs will come up for renewal between 2014 to 2017, of which approximately 0.7 billion PBs are from airlines that do not pay us PB fees today. As of this filing, airlines won but not yet implemented by Sabre boarded over 250 million PBs in 2012, according to T2RL data. This includes a long-term agreement announced in January 2014 with American Airlines for Sabre to be its reservations system provider following its merger with US Airways and other more recent agreements, including Air Berlin announced in May 2014 and Alitalia and Copa Airlines announced in January 2015.
- <u>Further Penetrate Existing Airline Solutions Customers</u>: We believe there is an opportunity to sell more of our extensive solution set to our existing customers. Of our 2013 customers in T2RL's top 100 passenger airlines, 35% had one or two non-reservations solution sets, 36% had three to five and 29% had more than five. Historically, the average revenue would have approximately tripled if a customer moved from the first category to the second, and nearly tripled again if a customer moved to the third category. Leveraging our brand, we intend to continue to promote the adoption of our products within and across our existing customers.
- <u>Invest Behind Rapidly Growing Hospitality Solutions Business</u>: Our Hospitality Solutions business has grown rapidly, with 19% revenue CAGR from 2009 to 2013, and we are focused on continuing that growth going forward. We currently have initiatives to grow in our existing footprint and expand our presence in APAC and EMEA, which collectively accounted for only 32% of our Hospitality Solutions business revenue in 2013. We plan to accomplish this organically and through select acquisitions to enhance our product offering, grow our customer base and cross sell additional products to our existing customers. For example, our recently announced acquisition of Genares will build on the foundation of their products and services while introducing Genares customers to a broader suite of products and services to help accelerate their growth.

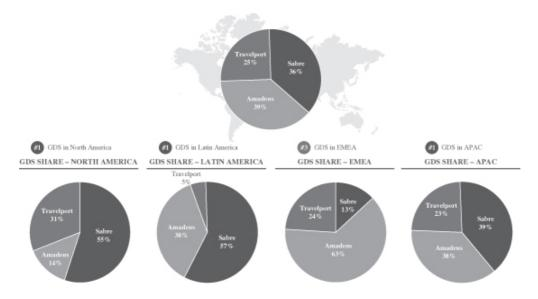
Continue to Focus on Operational Efficiency Supported by Leading Technology

As an organization, we have a track record of improving operational efficiency and capitalizing on our scalable technology platform and operating leverage in our business model. We have expanded Adjusted EBITDA margins in our Travel Network business by over 550 bps since 2009 while growing the business and introducing new products. We intend to continue to increase our operational efficiency by following a shared capabilities, technology and insights approach across our businesses. Through a comprehensive labor strategy, we are driving operating efficiencies and cost savings through a proactive approach that focuses on adding and retaining talent and achieving the optimal personnel mix across our global development centers. We expect the outcome of this program to better scale development costs over time.

Our Businesses

Travel Network

Travel Network is our global B2B travel marketplace and consists primarily of our GDS and a broad set of solutions that integrate with our GDS to add value for travel suppliers and travel buyers. The distribution platform component of a GDS serves the role of a transaction processor for the travel industry, while the value-added integrated solutions make the GDS a true marketplace. Our GDS facilitates travel by efficiently bringing together travel content such as inventory, prices, and availability from a broad array of travel suppliers, including airlines, hotels, car rental brands, rail carriers, cruise lines and tour operators, with a large network of travel buyers, including online and offline travel agencies, TMCs and corporate travel departments. We deliver value to our travel buyer customers by providing them with comprehensive and competitive travel content. Similarly, we bring value to our travel supplier customers by providing efficient and cost-effective distribution and merchandising services reaching approximately 400,000 travel agents. We are one of the largest GDS providers in the world, with a 36% share of GDS-processed air bookings in 2013. More specifically, we are the #1 GDS provider in North America and also in higher growth markets such as Latin America and APAC. In those three markets, our GDS-processed air bookings share was approximately 50% on a combined basis in 2013. See "Method of Calculation" for an explanation of the methodology underlying our GDS-processed air bookings share calculation. The following chart illustrates our share of GDS-processed air bookings as of December 31, 2013:



Source: internal estimates

We expect Travel Network's market position in economies with robust GDP growth, such as APAC, Latin America and EMEA, will drive continued growth for our businesses, while the strength of our GDS in large, developed regions, such as North America and Europe, positions us for stable growth as the recovery from the global economic downturn continues. In addition, we serve a large portion of APAC through our regional joint venture partners, including Abacus and Infini. 100% of the GDS transactions of these joint venture partners are processed and powered by our GDS.

Travel buyers can shop and book approximately 400 airlines, 125,000 hotel properties, 30 car rental brands, 50 rail carriers, 16 cruise lines and 200 tour operators using our GDS. In 2013, our systems processed over \$100 billion of estimated travel spending, including sales from our joint venture partners. In addition, we believe

that our business benefits from a virtuous cycle. As we add more supplier content to our marketplace, we experience increased participation from travel buyers. This, in turn, encourages travel suppliers to contribute additional content to our marketplace, driving a virtuous cycle.

Our travel marketplace also includes advanced capabilities and automated solutions that, among other things, enable travel suppliers and travel buyers to operate more efficiently, optimize their performance across various metrics and provide insight into customer booking patterns. Through our GetThere products, we offer a suite of tools that tailor these services to corporate travel departments, providing capabilities such as facilitating rate negotiations, simplifying compliance with corporate travel policies and tracking business travel online. We are continually investing to enhance our solutions offering, such as our data analytics and business intelligence capabilities, and to enable emerging travel technologies and innovative apps, including mobile. For example, our product offerings include TripCase, our mobile and web traveler services platform that provides passengers with mobile itinerary management and real-time trip details.

Relative to our competitors, we believe we are the travel marketplace of choice among many global travel buyers, with:

- over 50% of the GDS-processed air bookings of the four largest global TMCs (American Express, Carlson Wagonlit Travel, BCD Travel, and Hogg Robinson Group) in 2013;
- customers including over 80% of the Business Travel News Corporate Travel 100, which are the corporations with the largest travel expenditures as measured by their 2012 U.S. booked air volume;
- 62% GDS-processed air bookings share of Expedia, Priceline and Travelocity in 2013, with bookings from Orbitz anticipated to start in 2015;
 and
- a Customer Retention rate of 99% in 2013.

Strategy

We are executing on a number of strategies to support our future growth going forward, including:

Targeting Geographic Expansion. We intend to accelerate the growth of our leading technology-enabled solutions by deepening our presence in high-growth geographies. We believe that our strategies will position our solutions to better serve travel suppliers and travel buyers in those geographies as travel consumption grows. With our global content, strength in the corporate segment, and industry-leading search technology, we have a demonstrated ability to rapidly expand our geographic footprint. For example, from 2009 to 2013, we increased our GDS-processed air bookings share in the Middle East, Russia and Colombia by 744 bps, 327 bps and 990 bps, respectively. We are currently pursuing a number of initiatives to continue our geographic expansion, including:

- <u>European growth</u>: Expand our presence in Europe, including high-growth Eastern European markets, by leveraging our global relationships with travel suppliers and travel buyers operating in those markets and by adapting our product capabilities to meet regional needs. For example, we are implementing dynamic schedule updates to additional European airlines to improve scheduling accuracy through the GDS, and we are integrating hotel pricing components in certain markets to improve travel agent workflow.
- <u>APAC growth</u>: Secure our leadership position by optimizing our strategic partnerships, leveraging our corporate relationships and continuing to add APAC-focused travel suppliers. For example, we have recently added Jetstar and PAL Express to our GDS.
- <u>Latin American growth</u>: Add agency customers and enhance travel content in key Latin American countries with differentiated and innovative products. For example, Total Trip, a graphical module that sells prepaid hotels and is integrated with the Sabre Red Workspace, has gained significant popularity among our Latin American customers.

Attracting and Enabling New Marketplace Content. We are actively adding content to reinforce the virtuous cycle of Travel Network as well as generate revenue directly through incremental bookings volumes associated with the new content. We believe there are two broad categories of opportunities to do so:

- Add new supplier segments: Historically, we have grown the number and participation levels of travel suppliers. For example, we have increased the utilization of our GDS by airlines such as JetBlue and Virgin Australia. Beyond air content, we believe there is a significant opportunity to add other types of content, such as hotel properties. We estimate that, as of December 31, 2013, only approximately one-third of hotel properties participate in a GDS, compared to approximately 90% of Representative Airlines, weighted by PB volume. We believe this is an attractive opportunity and we are pursuing innovative strategic options, such as working with hotel aggregators, to access this and other segments. We have also leveraged our product innovation to add new supplier segments. App developers, for example, have used the Sabre Red App Centre to add new content types, such as town car service, to the marketplace.
- Add new travel content from existing suppliers: We aim to increase the types of travel content available on our GDS from existing suppliers. Many travel suppliers, especially airlines, are separately monetizing ancillary products that were previously bundled with seat inventory or other core content at no additional charge. Ancillary revenue was worth more than \$31.5 billion in the aggregate across the travel industry in 2013, according to IdeaWorks. Sabre was the first travel solutions provider to enable airlines to sell ancillary products such as seat assignments through the GDS. Suppliers are also seeking to create personalized offers based on individual traveler and shopping information. Sabre's Custom Offers gives travel suppliers the ability to create personalized offers such as special rates and room upgrades for hotels and premium seating or check-in for airlines. As airlines and other travel suppliers continue to expand ancillary products, personalized offers, and travel products, we intend to deliver solutions to sell these offerings and differentiate ourselves as an effective marketplace.

Continuing to Invest in Innovative Products and Capabilities. In addition to extending our marketplace and technology leadership with our GDS solution, we strive to develop new products to enhance the value of our Travel Network offering. We have focused our investment efforts on addressing travel suppliers' and travel buyers' most significant business needs, including:

- Mobile: Mobile platforms have created new ways for customers to research, book and experience travel, and are expected to account for over 35% of online travel value sales by 2018, according to Euromonitor Report. To address this need, we launched TripCase, a mobile travel app, in 2009. TripCase is a mobile tool that allows travel suppliers, agencies, and corporations to anticipate traveler needs (e.g., the ability to manage, revise, and check their journey itinerary and preferences) in real-time. As a result of adding enhanced capabilities, we have been able to rapidly accelerate user adoption. Since the beginning of 2012 through 2013, we multiplied the TripCase consumer user base six-fold from approximately 400,000 to approximately 2.5 million. Over 15,000 agencies and 26 airlines are now using TripCase for itinerary management and document delivery to their customers. Our mobile success has also won industry-wide recognition. For example, TripCase was named the "Best Mobile Solution" by Eye for Travel, an unaffiliated entity, chosen by a preliminary online vote and an independent panel of judges from a pool of eight applicants based on a number of factors including design, features, usability, technology, innovation, speed and performance. In 2013, Sabre launched TripCase Corporate, the travel industry's first set of integrated corporate features on mobile, which is designed to improve travel programs for corporations while also simplifying business travel for employees. We intend to continue pursuing mobile innovation with TripCase and other solutions, including new mobile offerings for other key point-of-sale and service tools, such as our recently launched and rapidly growing Sabre Red Mobile Workspace.
- <u>Data analytics and business intelligence</u>: Travel suppliers and travel buyers are increasingly focused on data analytics to inform and enable better decision-making. In fact, according to the SITA Survey, 100% of surveyed airlines are investing in business intelligence solutions. Our data-rich platform contains significant travel-related data such as shopping and purchasing behavior. Our customers can benefit from tools that allow data-driven insights. We are developing products to satisfy this demand.

For example, Sabre Dev Studio offers travel and non-travel businesses access to the most comprehensive travel data set in the world; over 3,500 companies rely on Sabre's application programming interfaces, travel data streams, and notification services to power their applications and websites. Hotel Heatmaps allow hotel suppliers to analyze shopping and conversion volume by customer segment over time. Contract Optimization Services uses sophisticated analytics around booking trends, origin/destination data and other data to help travel management companies and their corporate customers optimize their travel policies. We believe these and several other business intelligence solutions position us well to capitalize on the positive secular trends around data analytics.

• <u>Workflow optimization</u>: We believe that our innovative workflow tools are significant differentiators that encourage TMCs and corporate participants in the travel ecosystem to choose Travel Network. As a result, the development of new and improved workflow tools has long been a tenet of our innovation strategy. For example, with Sabre Red Workspace, we created a pioneering, fully graphical interface that is now used by thousands of travel agents. In 2012, we introduced Sabre Red App Centre, becoming the first GDS to provide an online B2B marketplace to connect travel buyers with application providers. With access to over 150 different applications, travel agencies can service a wide range of business needs, from tracking agent productivity to converting currency to building trip plans for clients. As part of our recognition in the InformationWeek 500 in 2012, InformationWeek also chose to highlight Sabre Red App Centre as one of the Top 20 Great Ideas to Steal of 2012. In 2013, we announced our plans to develop TruTrip, which is designed to help corporate travel managers and TMCs manage and track bookings regardless of the channel through which they were booked.

Geographic Scope

As of December 31, 2013, approximately 400,000 travel agents in 145 countries on six continents use our GDS. Additionally, more than half of Travel Network's employees are located outside North America. We are one of the largest GDS providers in the world, with a 36% share of GDS-processed air bookings in 2013. More specifically, we are the #1 GDS provider in North America and also in higher growth markets such as Latin America and APAC. In those three markets, our GDS-processed air bookings share was approximately 50% on a combined basis in 2013. See "Method of Calculation" for an explanation of the methodology underlying our GDS-processed air bookings share calculation. By growing internationally with our TMC and OTA customers and expanding the travel content available on our GDS to target regional traveler preferences, we anticipate that we will maintain share in key developed markets and grow share in Europe, APAC and Latin America.

Internationally, we market our GDS both directly and through joint venture and distribution arrangements. Our marketing partners principally include airlines that have strong relationships with travel agents in APAC and the Middle East as well as entities that operate regional computer reservations systems or other travel-related network services. With the combined strength of our technology and content as well as our partners' local commercial skills and market knowledge, these partnerships allow us to gain traction in local markets and grow our share and distribution reach with lower risk. Through these partnerships, we are able to form strong relationships with key airlines and other travel suppliers that we can utilize in our other businesses.

Travel Network's joint venture and distribution partners include:

- Abacus, a B2B travel e-commerce provider that is based in Singapore and operates in APAC. We own 35% of the joint venture and Abacus
 International Holdings, a consortium of eleven Asian airlines, owns the remainder. Travel Network provides Abacus with data, transaction
 processing and product development services. See Note 6, Equity Method Investments, to our audited consolidated financial statements included
 elsewhere in this prospectus.
- Travel Network Middle East, which provides technology services, bookable travel products and distribution services for travel agencies, corporations and travel suppliers in the Middle East. We own 60% of the joint venture and Gulf Air Company GSC owns 40%.

- Infini, one of the two largest travel e-commerce providers in Japan. Infini is owned 40% by Abacus International Holdings and 60% by All Nippon Airways and provides booking capability for air, hotel and car rental. Travel Network provides Infini with data and transaction processing and product development services.
- Non-equity marketing arrangements with: (i) Glodis Travel Technology Ltd in the Ukraine, (ii) InterguideAir Ltd in Nigeria, and (iii) Emirates in the UAE and in a number of countries in Africa. Sabre has a 40% investment in ESS Electroniczne Systemy Sprzedazy Sp.Zo.o, a product development and tour distribution business in Poland. Each of these distributes our products and services in selected countries in EMEA.

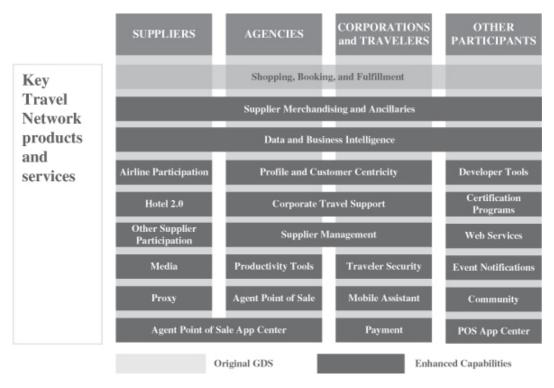
Key Metrics

During the year ended December 31, 2013, Travel Network generated 368 million Direct Billable Bookings. During the nine months ended September 30, 2014, Travel Network generated 292 million Direct Billable Bookings. Our Recurring Revenue, as a percentage of total Travel Network revenues, was 94% in each of the years ended December 31, 2013, 2012 and 2011. See "Method of Calculation" for an explanation of the methodology underlying our GDS-processed air bookings share calculation. For additional segment information, see Note 21, Segment Information, to our audited consolidated financial statements included elsewhere in this prospectus.

Product Offering

In its early years, our B2B travel product offering was comprised of our GDS, which had shopping, booking and fulfillment capabilities for airline seats, and later, hotel and other travel inventory. As our travel buyers' and travel suppliers' businesses have become increasingly complex, Travel Network adapted its offerings to include a broad set of products and services that bring additional value to our customers and help them use the marketplace more effectively. Today, Travel Network is a global B2B travel marketplace that offers content from a broad array of travel suppliers, including approximately 400 airlines, 125,000 hotel properties, 30 car rental brands, 50 rail carriers, 16 cruise lines and 200 tour operators, to tens of thousands of travel buyers, including online and offline travel agencies, TMCs and corporate travel departments.

In addition to our GDS, which provides shopping, booking and fulfillment services, we provide a wide range of products and services to our four customer segments: (i) travel suppliers, (ii) travel agencies, (iii) corporations and travelers, and (iv) other travel industry participants. The following graphic illustrates the various components of our Travel Network business, including the original capabilities supported by our GDS in addition to the enhanced capabilities now available through our global travel marketplace:



We continue to develop and offer data-driven business intelligence tools that provide all of our customers with decision support and reporting capabilities to manage customer, vendor, agency and competitive performance. For example, we offer customized low fare shopping tools that automate the ticket shopping and exchange process as well as highly differentiated contract and pricing optimization services that allow agencies, TMCs and corporate travel departments to manage the placement of travel content during the shopping process to optimize travel savings and improve compensation from preferred suppliers and fare markups.

We offer solutions for travel suppliers that help them display, promote and differentiate their brands and products globally; generate, maximize and secure revenue; and obtain, analyze and utilize relevant and accurate data for strategic decision-making. Our marketplace supports key travel supplier needs, such as airline codesharing and marketing and optimization capabilities. Our solutions also provide multi-channel merchandising capabilities that allow for distribution of ancillary products as well as dynamic pricing, inventory and revenue management tools. For example, Sabre Custom Offers provides travel suppliers with the ability to create personalized offers such as special rates and room upgrades for hotels and premium seating or check-in for airlines based on known customer characteristics and preferences.

We regularly measure our ability to find low fares, consistently finding that our GDS outperforms competitors in this critical capacity. The most recent third-party evaluation by Fried & Partner found that Sabre finds the lowest fares more often than leading competitors in all regions around the world.

Travel Network also offers many advanced products and capabilities that add value for travel agencies. Our GDS offers an award-winning user-friendly interface and flexible search parameters, including the option to search for hotels that adhere to Global Sustainable Tourism Council standards. It also offers travel agencies post-booking automation providing quality control checks, ticketing and documentation support. More than 200,000 offline travel agents in 143 countries access our GDS using Sabre Red Workspace. Sabre Red Workspace is our primary travel agency point of sale software and includes features such as customizable screen displays to maximize preferred supplier agreements, customizable process automation, integration with travel agency applications, tools and websites, and new mobile tablet access points. OTAs can access our GDS through Sabre Web Services, our primary point of sale for customers that require access to our global travel marketplace through web services.

We also provide travel agencies with integrated solutions that allow them to improve workflow, maximize revenue, reduce costs and improve customer service. For example, our ClientBase solution includes a CRM system that provides complete profile, contact and trip management abilities for developing and maintaining customer relationships and increasing productivity as well as a marketing tool that allows travel agents to select suppliers, create, track and send targeted marketing programs and obtain tracking reports to measure success.

For corporations and the travel agencies and corporate travel departments that serve them, we offer GetThere, a tool that automates the travel shopping and booking process, facilitates rate negotiations with suppliers, simplifies compliance with corporate travel policies, tracks information to safeguard business traveler security, integrates with the customer's expense reporting system and includes customer loyalty and business performance capabilities.

Our B2B travel business product offerings also reach a variety of other travel customer segments. We serve travelers through TripCase, our mobile and web traveler services platform that keeps travelers informed of their trip itineraries and booking information for all reservations made, regardless of booking origin. For new entrants to the travel industry and Sabre-certified third-party developers, we offer the ability to create and monetize Sabre Red Apps, an array of applications designed to meet travel agency needs made available through the Sabre Red App Centre. Through our Sabre Dev Studio, we provide tools, support and revenue opportunities to these new travel industry players and non-traditional GDS consumers who want access to our travel information and large global network of travel suppliers and travel buyers. Our developer tools include a portfolio of Sabre application programming interfaces travel data streams, software development kits, notification services, documentation and sample code. Travel Network also provides data, transaction processing and product development services to our regional joint venture partners, including Abacus and Infini.

Customers

Customers of Travel Network include:

- travel suppliers, including airlines, hotels, car rental brands, rail carriers, cruise lines, tour operators and others;
- · corporate travel departments;
- OTAs, offline travel agencies and TMCs;
- travelers; and
- other sellers of travel and consumers of travel information.

As of December 31, 2013, approximately 400,000 travel agents in 145 countries on six continents use our GDS, making reservations with approximately 125,000 travel suppliers around the world. We intend to increase our international presence by expanding the travel content available on our GDS to target regional traveler preferences.

Because of strong products and services, the top ten airline and the top ten travel agency customers of our Travel Network business have been customers for more than a decade with their diverse technology needs supported by our broad range of products and services. Our Recurring Revenue percentage for our Travel Network business was approximately 94% in each of the fiscal years ended December 31, 2013, 2012 and 2011.

Airlines. Approximately 400 airlines, including full service carriers and LCC/hybrids from all regions of the world, choose to market and sell their inventory through our GDS. Unlike airline direct distribution, our GDS supports codesharing functionality that allows our airline customers to market their services with partner carriers and creates opportunities for low fare value. Our largest Travel Network suppliers include American Airlines, Delta, US Airways, United, Air Canada, Lufthansa, Air France, British Airways and Emirates, but no customer contributed more than 10% to Travel Network's revenue for the years ended December 31, 2013, 2012, or 2011. Over the last several years, notable carriers that previously only distributed directly, including JetBlue and Norwegian, have adopted our GDS. Other carriers such as EVA Airways and Virgin Australia have recently upgraded their technical connections and increased the level of content they market and sell through our GDS.

Our contracts with major carriers typically last for three to five year terms and are generally subject to automatic renewal at the end of the term, unless terminated by either party with the required advance notice. Our contracts with smaller airlines generally last for one year and are also subject to automatic renewal at the end of the term, unless terminated by either party with the required advance notice. We renewed 24 out of 24 planned renewals in 2013 (representing approximately 25% of our Travel Network revenue for the twelve months ended December 31, 2013). We renewed 28 out of 28 planned renewals in 2014 (representing approximately 22% of our Travel Network revenue for the twelve months ended December 31, 2014). We have 38 planned renewals in 2015 (representing approximately 20% of our Travel Network revenue for the twelve months ended December 31, 2014). Although we renewed 28 out of 28 planned renewals in 2014 (representing approximately 22% of Travel Network revenue for the year ended December 31, 2014), we cannot guarantee that we will be able to renew our airline contracts in the future on favorable economic terms or at all.

Airlines are not contractually required to distribute their content exclusively through our GDS. To provide our travel buyer customers with the widest possible range of travel content, we seek to secure (and generally have been able to secure, with important exceptions) agreements in which the airline agrees to provide most or all of their publicly available fares for distribution through our GDS. However, to ensure competitiveness between the travel agents using our GDS, these agreements also typically require that the airline does not discriminate against travelers that book using our GDS or impose surcharges on such bookings. So long as the airline abides by its content and other commitments, we generally agree to display, load, and process airline data in a non-discriminatory manner on our GDS. We charge transaction-based booking fees for each reservation we process, and pricing depends upon various factors, such as the airline's size, home market, product offering and price, and the length of its relationship with us. These airline contracts contain standard representations and warranties, covenants and indemnification provisions.

Other travel suppliers. A broad portfolio of other travel suppliers also distribute their inventory through our GDS, including approximately 125,000 hotel properties, 30 car rental brands, 50 rail lines, 16 cruise lines and 200 tour operators. We have enjoyed long-term relationships with our travel suppliers, with some relationships exceeding ten years with respect to cruise lines and thirty years with respect to hotels and car rental companies.

Our largest hotel customers include Hilton, Marriott International, Starwood and Intercontinental. Our contracts with our hotel customers are non-exclusive and generally last from three to five years and typically renew automatically unless terminated by either party with the required advance notice. Our leading car rental brands include Hertz, Avis Budget and Enterprise. Our contracts with car rental companies and cruise lines are non-exclusive and generally last from two to seven years, and typically renew automatically unless terminated by either party with the required advance notice. Hotels, car rental companies and cruise lines pay transaction-based booking fees based on the number of rooms booked, the number of bookings for vehicle pickup and the number of sailed cabins, respectively. These hotel, car rental and cruise line contracts contain standard representations and warranties, covenants and indemnification provisions.

Corporate travel departments. Travel Network serves corporate travel departments through our GDS and other solutions, particularly through our GetThere products. Due to our service and product offerings, we have relationships with corporate travel departments that have been established for over a decade. Illustrative customers include Accenture, Apple, AT&T, BP, GE, Oracle, UBS and UPS. Corporate travelers are more likely to require flexible scheduling and more complex itineraries, with reservations completed much closer to the departure date, and therefore provide significantly higher revenue per trip. As of December 31, 2013, over 80% of the Business Travel News Corporate Travel 100, which are the corporations with the largest travel expenditures, choose to use our global travel marketplace.

Our contracts with major corporate customers typically last three to five years and generally renew automatically for successive one to three year periods unless terminated by either party with the required advance notice. Corporate travel buyers pay a one-time set up fee and monthly fees based on the number of bookings made through the system. These contracts with corporate travel departments contain standard representations and warranties, covenants and indemnification provisions.

Travel agencies. OTAs and TMCs were our two largest global travel agency segments in 2013. Our principal OTA customers are Expedia, Travelocity and Despegar. The four largest global TMCs are American Express Travel, Carlson Wagonlit Travel, BCD Travel, and Hogg Robinson Group, each of which has had a non-exclusive business relationship with us for more than 10 years. We serve large travel agencies and TMCs that process travel for the U.S. government. We also have thousands of other regional travel agency customers that serve business, leisure and/or niche travelers.

We typically have non-exclusive, five to ten year contracts with our major travel agency customers. Our contracts with TMCs and offline travel agencies typically renew automatically, but the vast majority of our contracts with online travel agencies do not automatically renew. Most travel agencies can terminate the contract anytime without cause with the required advance notice. A meaningful portion of our travel agency agreements, typically representing approximately 15% to 20% of our bookings, are up for renewal in any given year.

A travel agency contracts with us for use of our technology, which enables and enhances the agency's business operations by providing efficient access to broad travel supplier content and the ability to book, reserve and manage such content. We typically provide travel agencies with incentive consideration for each booking that generates revenue for us from a travel supplier, sometimes after certain minimum booking levels are met. This revenue-sharing arrangement incentivizes travel agencies to consolidate demand and use our GDS efficiently. Our contracts with larger travel agencies often increase the incentive consideration when the travel agency processes a certain volume or percentage of its bookings through our GDS. Although we generally provide incentive consideration on a periodic basis over the term of the contract, sometimes we provide incentive consideration in advance based on an anticipated level of bookings, and the travel agency must repay or rebate some or all of the incentive consideration if the anticipated level of bookings is not met. Smaller agencies do not typically have volume or share-based incentive consideration of this kind. Our contracts with travel agencies contain standard representations and warranties, covenants and indemnification provisions.

Travelers. Travel Network serves travelers directly through TripCase, our mobile and web traveler services platform, and through GetThere, for business travelers. We are also expanding our offerings to business travelers through initiatives such as enhanced online and mobile access to itinerary and trip planning information.

Other Sellers of Travel and Consumers of Travel Information. We provide travel data, merchandising, transaction processing and product development services to many other customers, including other travel marketplaces, metasearch engines, new entrants to the travel industry, developers and industry analysts.

Competitors

Travel Network competes with several other travel marketplace providers, including both regional and global players. In addition to Sabre, other key global B2B travel marketplace providers include:

- Amadeus, which is headquartered in Spain and operates the Amadeus distribution system. Amadeus is owned in part by Air France, Iberia and
 the parent company of Lufthansa. Amadeus owns a minority stake in Topas, a Korean regional travel marketplace. Based on Marketing
 Information Data Tapes data, 33% of its total 2013 GDS-processed air bookings were concentrated in Western Europe, specifically Germany,
 France, Spain, the United Kingdom, Italy, Norway and Sweden.
- Travelport, which is headquartered in the United Kingdom and owns three separately-operated travel marketplace systems, Galileo, Apollo and Worldspan.

Sabre is one of the largest GDS providers in the world, with a 36% share of GDS-processed air bookings in 2013. More specifically, we are the #1 GDS provider in North America and also in higher growth markets such as Latin America and APAC. In those three markets, our GDS-processed air bookings share was approximately 50% on a combined basis in 2013. We believe GDS-processed air bookings share is a good proxy for overall share in the business because air bookings comprise the vast majority of the total bookings of the three GDSs. See "Method of Calculation" for an explanation of the methodology underlying our GDS-processed air bookings share calculation.

In addition to competing with other GDSs, our GDS competes with local distribution systems and travel marketplace providers primarily owned by airlines or government entities and operate primarily in their home countries, including TravelSky in China and Sirena in Russia and the Commonwealth of Independent States.

Our GDS also competes with direct distribution by travel suppliers, in which travel suppliers bypass travel agencies and sell their services directly through their own websites and distribution channels. See "Risk Factors—Travel suppliers' use of alternative distribution models, such as direct distribution models, could adversely affect our Travel Network and Travelocity businesses." Travel suppliers using the GDS incur a booking fee which is, on average, only approximately 2% of the value of the booking. Therefore, the revenue generated through the GDS leads to a return on investment that is attractive compared to the incremental cost, in part because many of the tickets sold on the GDS platform are more expensive long-haul and business travel tickets (particularly those originating outside the home country of the airline) as well as tickets with additional booking complexity (e.g., multiple airline itineraries). These platforms also offer a particularly cost-effective means of accessing markets where a travel supplier's brand is less recognized by using local travel agencies to reach end consumers.

The value of the GDS platform is further reinforced by both the new content that continues to enter the system and by increasing participation rates—we estimate that Representative Airlines have an approximately 90% participation rate in a GDS (weighted by PB volume), as of December 31, 2013. Over the last several years, notable carriers that previously only distributed directly, including JetBlue and Norwegian, have adopted our GDS. Other carriers such as EVA Airways and Virgin Australia have further increased their participation in our GDS. Other studies also underscore the value of the global travel marketplace, including a recent TravelClick study showing that agents' use of GDSs for hotel booking is growing faster than their use of any other channel.

In addition to other GDSs and direct distributors, there are a number of other competitors in the travel distribution marketplace. New entrants in the travel space, including Google (through Google Hotel Finder and Flight Search), TripAdvisor and Kayak offer metasearch capabilities that direct shoppers to supplier websites and/or OTAs. The impact of these new entrants on the Travel Network business model remains uncertain. See "Risk Factors—Travel suppliers' use of alternative distribution models, such as direct distribution models, could adversely affect our Travel Network and Travelocity businesses." Third-party aggregators, such as FareLogix, TravelFusion and AgentWare, offer solutions to book travel content from a variety of sources, including options

outside of our GDS, though we believe their offerings have not yet been widely adopted by travel agents or travel suppliers due to cost and technology issues. Also, peer-to-peer options for travel services such as accommodations, tours and car sharing that do not distribute through our GDS are becoming increasingly popular among consumers worldwide.

Our corporate travel booking tool, GetThere, competes with similar offerings from travel agencies, airlines and other travel suppliers, including Concur Technologies, Deem, KDS, eTravel and Egencia.

As with other travel marketplace participants, Travel Network strives to provide a variety of attributes to our travel buyer and travel supplier customers. See "Industry—Global Distribution System and Travel Marketplace—Competitive Environment" for a discussion of the factors on which such participants compete.

Airline and Hospitality Solutions

Our Airline and Hospitality Solutions business offers a broad portfolio of software technology products and solutions, through SaaS and hosted delivery model, to approximately 225 airlines, 17,500 hotel properties and 700 other travel suppliers. In 2013, our Airline Solutions business represented 84% of Airline and Hospitality Solutions revenue and our Hospitality Solutions business represented the remaining 16%. We believe our flexible software and systems applications, including reservations systems, marketing tools, commercial planning solutions and enterprise operations tools, help automate and optimize our customers' business processes and that our deep domain expertise and product capabilities enable our customers to address more complex business problems as they grow.

Compared to traditional in-house software installations, our SaaS and hosted models drive value for our customers in a variety of ways: (i) lower total ownership costs (i.e., acquisition costs and operating costs of a solution) as centralized hosting allows our customers to reduce their in-house software and hardware capital outlay, management and maintenance expenses; (ii) a "pay-as-you-go" cost structure, which allows our customers to spread their costs over time and link their IT expense with their growth; (iii) more robust functionality than would be cost-effective to develop in-house; (iv) scalable delivery that allows us to adapt our services to changes in our customers' technological systems as they grow; and (v) a platform for faster deployment of upgrades compared to traditional installations.

The SaaS and hosted approach also benefits our business. On the revenue side, by moving away from one-time license fees to recurring monthly fees, our revenue stream has become more predictable. On the cost side, the SaaS and hosted models' centralized deployment allows us to save time and money by reducing maintenance and implementation tasks and lowering operating costs.

Strategy

We believe the following strategies will help us continue to grow and realize the potential of Airline and Hospitality Solutions:

Invest in Innovative Airline Products and Capabilities. We plan to continue investing in innovative technology products that solve the travel industry's most pressing business problems, as illustrated below:

- <u>Retailing</u>: According to IdeaWorks, ancillary airline revenue, such as the sale of checked bags, was worth more than \$31.5 billion in the aggregate across the travel industry in 2013. We have invested and continue to invest to enable airlines to distribute and sell these ancillary products, and we continue to focus on delivering additional retailing innovation, including customer-centric merchandising and enhanced ancillary revenue optimization.
- Mobile: Mobile platforms have created new ways for customers to research, book and experience travel, and are expected to account for over 35% of online travel value sales by 2018, according to Euromonitor Report. Accordingly, travel suppliers, including airlines and hospitality providers, are

upgrading their systems to allow for delivery of services via mobile platforms from booking to check-in to travel management. The recent SITA Survey found that 97% of airlines are investing in mobile channels with the intention of driving mobile across the entire travel experience. This mobile trend also extends to the use of tablets and wireless connectivity by the airline workforce, for example automating cabin crew services and providing flight crews with electronic flight bags, which we are addressing through our eFlight Manager product family. As airlines increasingly leverage mobile workforce solutions, we are investing in mobile capabilities that enable a connected airline, such as electronic flight management solutions that provide real-time connectivity between the cockpit and the airport operations control center.

• <u>Data analytics and business intelligence</u>: Business intelligence is one of the top two most important airline IT investment areas, according to the SITA Survey. We recently acquired PRISM, a leading provider of innovative business intelligence and decision support software for airlines to maximize the value of their corporate contracts. Looking forward, we are investing in products such as a platform for applications that can support data analytics across multiple systems. Rules can be applied to this aggregated data to influence decision-making, business processes, and forecasts to create innovative solutions in areas such as customer centricity, revenue management, and airline operations.

Continue to Add New Airline Reservations Customers. Over the last five years, we have added airline customers representing over 110 million in annual PBs from many fast-growing airlines such as Etihad Airways, Virgin Australia, JetBlue and LAN. Although the number of new reservations opportunities varies materially by year, in 2013 and 2014, T2RL estimated that contracts representing over 1 billion PBs will come up for renewal between 2014 to 2017, of which approximately 0.7 billion PBs are from airlines that do not pay us PB fees today. As of this filing, airlines won but not yet implemented by Sabre boarded over 250 million PBs in 2012, according to T2RL data. This includes a long-term agreement announced in January 2014 with American Airlines for Sabre to be its reservations system provider following its merger with US Airways and other more recent agreements, including Air Berlin announced in May 2014 and Alitalia and Copa Airlines announced in January 2015.

Further Penetrate Existing Airline Solutions Customers. We believe our solution set is one of the most extensive in the industry and positions us to address the diverse needs of our customers. We have already established commercial relationships with approximately 225 airlines, including 79 of T2RL's top 100 passenger airlines, which we believe offers the opportunity to sell more of our solutions to our existing customers. For example, of our 2013 customers in T2RL's top 100 passenger airlines, 35% had one or two non-reservations solution sets, 36% had three to five and 29% had more than five. Historically, the average revenue would have approximately tripled if a customer moved from the first category to the second, and nearly tripled again if a customer moved to the third category. Leveraging our brand, we intend to continue to promote the adoption of our products within and across our existing customers.

Invest Behind Rapidly Growing Hospitality Solutions Business. Our Hospitality Solutions business has grown rapidly, with 19% revenue CAGR from 2009 to 2013, and we are focused on continuing to drive that growth going forward. We currently have initiatives to grow in our existing footprint and expand our presence in APAC and EMEA, which collectively accounted for only 32% of our Hospitality Solutions business revenue in 2013. We plan to accomplish this through a combination of strategies, including increasing our share of wallet with customers, expanding our global reseller network and providing more integrated products. For example, we launched in November 2014 the SynXis Enterprise Platform, an integrated hospitality technology solution and SynXis Property Manager, a hotel property management solution that integrates with our CRS.

Airline Solutions

Our Airline Solutions business provides industry-leading and comprehensive software solutions that help our airline customers better market, sell, serve and operate. We offer dynamic and customizable reservations software that supports all the essentials of a passenger service system. Our other software solutions help airlines

make important decisions around marketing and planning, merchandising offerings and managing network operations. Over the past 25 years, we have built a broad portfolio of solutions that we believe are distinctive in the industry in their ability to collectively solve airlines' most complex problems.

We believe we offer the airline industry the broadest choices available in the marketplace across reservations systems, marketing and planning solutions and enterprise operations solutions, due to the following attributes:

Broadest portfolio of integrated solutions. In a fragmented competitive landscape, we offer the broadest portfolio in the business, which enables airlines to leverage a single relationship to address increasingly complex and interconnected business problems. Our competitors, most of which specialize in either one solution or a limited functionality set, cannot easily replicate the comprehensiveness we provide in a single relationship. Our wide range of offerings also equips us with multiple strategies to win new customers and further penetrate our existing customers. For example, we can serve airlines that have already developed in-house functionalities or that use other third-party solutions providers by providing solutions that meet needs outside the capabilities of their existing solutions and build on these relationships over time to cross-sell additional solutions.

Flexible capabilities. Unlike other solutions providers, whose offerings are often optimized to serve airlines of a particular scale, our solutions are designed to serve airlines of various sizes and business models, and are able to accommodate change in an airline's scale and business processes. For example, we believe we are well-positioned to serve LCC/hybrids as they evolve and add new classes of service, aircraft diversity, international flying and codesharing, becoming more complex and requiring more advanced technology solutions. Furthermore, the modular nature of our products allows us to integrate with non-Sabre systems.

Industry expertise. Our deep industry expertise allows us to enhance our solutions, as we understand how our solutions integrate with airlines' technology and business processes. Many of our team members have roots in the airline industry, having used or developed airline systems and processes as former airline employees.

Scalable SaaS delivery. We offer many of our reservations systems and software applications through SaaS and hosted delivery. Not only do the SaaS and hosted models allow the airline to refocus its resources on revenue-generating and customer-facing services instead of on maintaining technology, it also closely links an airline's software expenses with business growth, as software usage is typically related to passenger volumes or other relevant operating metrics. Through our SaaS and hosted delivery, we are able to consistently release new functionalities and provide software hosting of higher quality than what a typical airline could afford on its own.

Key Metrics

Our reservations system, offered through our SabreSonic CSS product line, is our core offering, comprising 55% of overall Airline Solutions revenue for the year ended December 31, 2013. We consider the following key metrics for our reservations system to be representative of our overall Airline Solutions business:

- Because of our long-standing relationships with customers, the importance and value of our solutions to an airline's ability to generate revenue, and the benefits of incumbency, we believe the vast majority of our revenue is recurring and stable based on transaction volumes. Our Recurring Revenue, as a percentage of total Airline Solutions revenue, was 83% in each of the years ended December 31, 2013, and in 2012 and 2011.
- In 2013, our Airline Solutions business processed reservations for 478 million PBs, representing a 14% CAGR from 2009.

For additional segment information, see Note 21, Segment Information, to our audited consolidated financial statements included elsewhere in this prospectus.

Product Offering

We offer reservations systems and software applications in three functional suites: SabreSonic CSS, Sabre AirVision Marketing & Planning and Sabre AirCentre Enterprise Operations. Our broad portfolio provides a comprehensive solutions offering that automates key airline processes, from planning to reservations to operations. Our solutions are backed by extensive expertise in passenger sales and service, decision support, optimization, business processes, and operations management. Many of our solutions are available through SaaS and hosted delivery and are complementary with one another as well as in-house and other third-party solutions, allowing customers to bundle components that best suit their needs.

Airlines typically buy our solutions from within our functional suites, but we are increasingly engaging with our customers on cross-portfolio opportunities at the executive level. To address this opportunity, we are offering several new products and services which combine competencies from across our functional suites to provide holistic solutions. For example, we are developing our mobile platform to include features that enable airlines to extend capabilities to their customers and staff, like mobile check-in and itinerary management. We are also investing in a platform for applications that can support data analytics across multiple systems.

As with many software solutions providers, we offer a range of professional services and support services that enable customers to optimize the value of our solutions in the context of their individual business strategies. We also offer business consulting services which draw upon the depth and breadth of our industry expertise to craft solutions that best fit our customers' specific needs.

Reservations Systems: SabreSonic Customer Sales & Service

Our SabreSonic CSS reservations offerings provide comprehensive capabilities around managing sales and customer service across an airline's diverse touch points. These capabilities are designed to drive airline revenue, operational efficiency, and customer experience. Our core platform and various add-on solutions are designed to serve airlines of various sizes and business models and are able to accommodate change in an airline's scale and business processes. For example, we believe we are well-positioned to serve LCC/hybrids as they evolve and add new services, such as new classes of service, aircraft diversity, international flying and codesharing, becoming more complex and requiring more advanced technology solutions. SabreSonic CSS includes the following solution families:

Sales & reservations

Description

Fully integrated core inventory and reservations platform that supports the various steps of an airline's sales process. Enables airlines to manage and shop inventory, configure offerings, book seats and ancillaries, generate and manage tickets and process payments across all points of direct and indirect sales. This fully integrated solution powers an airline's internet booking engine, call center, inventory control, loyalty system, data warehouse, and departure control. Customer profiles ensure customer data availability at all touch points, enabling a consistent customer experience and the ability to provide differentiated service to specific passengers. Supports the various sales and service elements of partnership agreements such as interline, codeshare, and alliance participation, allowing airlines to provide a seamless customer experience across partner carriers. Distributes an airline's merchandising strategy across all channels and enables inventory management through enhanced inventory controls, segmentation, and real-time planning. Ticketing capabilities deliver a robust automated exchange and refunds processing solution, provide comprehensive reporting and reconciliation for monitoring sales activities, and enable multiple forms of local and international payment options including credit

cards, PayPal, Bill Me Later and e-Bank.

B2B distribution

Solution Family Description

Airport solutions Departure control system that manages passenger check-in and aircraft boarding; includes passenger self-service capabilities such as mobile check-in, kiosk check-in, web check-in and gate reader. Enables automated

merchandising of ancillaries and accurate collection of ancillary fees to support an airline's merchandising strategy, reduces staffing costs with self-service solutions, streamlines agent productivity through an intuitive user

interface and ensures efficient flight loading and safety with an integrated weight and balance application.

E-commerce platform that provides fundamental tools for customer acquisition, merchandising, booking and Airline retailing itinerary management. Accessible to consumers via web, mobile, and kiosk. Capabilities include branded fares

and ancillary sales, targeted deal management, and self-service exchange and refund management.

Agency management tool that integrates with the airline retailing e-commerce solution to track bookings for

agencies that do not participate in electronic billing and settlement plans, automates the sales reporting process

and allows airlines to assess the credit liability of its agency community.

Platform services Tool that allows airlines to develop their own user-friendly graphical interfaces and automated processes to

quickly solve complex business problems across multiple third-party systems; using this tool, airlines can build their own solutions that are easy to develop, customize, maintain, and deploy in multiple environments. Web services allow airlines to control and differentiate their customer touch points by accessing core sales and service capabilities through a robust, efficient programming interface that focuses on the presentation layer, where

differentiation is most critical.

Irregular operations (IROPS) Integrated add-on solution that manages reaccommodation of passengers when flight schedules change, including reaccommodation

automatic inventory search, itinerary adjustment and passenger notification, and coordinates other aspects of

irregular operations recovery, such as crew reassignment and flight schedule adjustment.

Customer centricity Loyalty programs and rules engines for effective CRM, enabling an airline to provide a differentiated customer

experience that reflects the airline's unique brand. Enables an airline to leverage data from multiple systems, combined with rules engines, to create a personalized customer experience across different touch points.

Marketing & Planning: Sabre AirVision

Our Sabre AirVision Marketing & Planning is a set of strategic airline commercial planning solutions that focuses on helping our customers improve profitability and develop their brand. Our Sabre AirVision offerings include:

Solution Family Description

Solutions that manage and support network planning decisions, such as data analysis to design Network planning and scheduling revenue-maximizing city pairs and network layouts. Includes tools to manage service dates and times, fleet and airport gate assignments and codeshare agreements against different demand levels, operating cost scenarios, and spill/recapture rates. Airlines can optimize departure times in an entire hub to maximize connections and revenue, evaluate potential profitability of different forecasted routes using what-if scenarios, and perform close-in

re-fleeting to optimize capacity against demand right up until boarding time.

Solution Family Description

Pricing and revenue management Solutions that manage different aspects of revenue flows for passenger and cargo airlines, including

cross-channel fares management, yield management and revenue integrity to identify and address fraudulent bookings. A pricing decision support solution helps airline analysts examine relevant market data to make optimal pricing decisions. A group management solution manages airline group traffic and optimizes group pricing and availability decisions based on the booking's impact on total network revenue. Revenue management solutions leverage customer choice modeling to more accurately forecast future demand. A revenue integrity solution performs real-time reviews of bookings as they are made to identify unintentional and deliberate booking

rule violations, and then returns them to inventory so they can be purchased by paying customers.

Sales and revenue analysis

Solutions that manage corporate contracts and include market intelligence tools that leverage our proprietary data set, which provides a complete, aggregated view of true market demand developed by blending 50 input sources

from across the industry. Commercial intelligence tools also incorporate data from across an airline's own network to provide analysis for decision support. A revenue accounting solution ensures fast and accurate

settlement by automating the accounting of revenue across multiple airline systems.

Onboard catering and provisioning

Solutions that manage in-flight services to optimize customer experience and brand perception, including provision planning, ordering materials, galley management and business intelligence. This solution reduces

labor-intensive tasks with automated planning, decreases overall inventory carrying costs, and integrates with

multiple systems to centralize pricing decisions and management of multiple vendors.

Enterprise Operations: Sabre AirCentre

Our Sabre AirCentre Enterprise Operations is a set of strategic solutions that drive operational effectiveness through holistic planning and management of airline, airport and customer operations. The Sabre AirCentre suite focuses on improving efficiency, controlling costs, and managing change through maximizing operational control. Our Sabre AirCentre offerings include:

Solution Family Description

Flight management

Solutions that manage aircraft flight operations, including developing flight plans and schedules, providing maps and weather information, and tracking aircraft. A flight plan solution determines the optimal route based on airline priorities regarding fuel conservation, time, and revenue, and then it automates the costly routine processes associated with flight plan distribution. An aircraft-to-ground messaging system reduces delays by providing vital information prior to gate arrival and automating data transfer for aircraft initialization at takeoff. A situational display solution provides an integrated display of flight information, weather, and operational data that enables real-time operational decision-making to improve efficiency, productivity, and customer experience. An electronic flight bag transitions the airline from a paperless to an electronic environment for flight operations and it also enhances communications and reduces delays by integrating aircraft into the airline network.

Solution Family

Operations management

Airport management

Description

Solutions that forecast and fulfill long-range crew needs, optimize crew placement while complying with industry and government regulations and schedule requirements, manage crew movements, ensure accurate payroll, assign aircraft to flight schedule during regular and irregular operations and track aircraft movements on the ground. Enable adjustment of aircraft and crew schedules in response to interference causing irregular operations; early monitoring of impending operational disruptions allows for more efficient resolution, reduced costs and improved customer experience.

Solutions that manage airline usage of airport resources, such as gate operations and usage as well as airport staff scheduling, rosters and operations. A gate management solution optimizes on-time performance through demand-driven resourcing, proactively addresses potential issues to reduce operational disruptions, and reduces tarmac waiting times and associated fuel burn. A ground support equipment planning solution uses scenario modeling to forecast ground equipment needs and optimize resource planning across an airport. A hub management solution provides an integrated view of data needed to efficiently plan and manage every aircraft turnaround. A staff management solution enhances airport handling operations through sophisticated planning models, visual alerts, and streamlined information access to help plan and manage optimal daily staff planning and deployment of the associated handling tasks.

Customers

As of December 31, 2013, we served approximately 225 airlines of all sizes and in every region of the world, including LCC/hybrids, global network carriers and regional network carriers. We also served approximately 700 other customers such as airports, corporate aviation fleets, governments and tourism boards. We have a global customer base, serving 79 of T2RL's top 100 passenger airlines, which represent the majority of PBs worldwide, based on 2012 PBs as reported by T2RL and combined with our own competitive industry insights. We have recently won reservations system contracts from Etihad Airways, LAN, WestJet, Virgin Australia, Virgin America and JetBlue. In January 2014, we reached a long-term agreement with American Airlines to be the provider of the reservations system for the merged American Airlines and US Airways entity.

We serve the following types of airlines:

LCC/hybrids. LCC/hybrids are typically carriers that have become more operationally complex as they evolve away from a model focused on low-cost and simplified operations. LCC/hybrids also tend to be thought leaders in the industry and grow faster, adding codesharing capabilities and new cabin classes, distributing through more indirect channels and diversifying their fleets. Examples of LCC/hybrids include Virgin America, Lion Air and JetBlue. A number of our recent customer acquisitions have been in this customer segment, with approximately 29% of our PBs represented by LCC/hybrids in 2013 based on T2RL data. In 2012, LCC/hybrids represented approximately 45% of our 2012 PBs. T2RL's LCC/hybrid group included JetBlue and Lion Air in 2012, which we consider LCC/hybrid carriers. T2RL's 2013 calculation excludes these carriers from the LCC/hybrid group. If these two carriers were included as LCC/hybrids in the 2013 calculation, LCC/hybrids would have represented approximately 41% of our 2013 PBs. In our airline reservations products, our travel supplier customer base is weighted towards this faster growing customer segment relative to our nearest competitor which has less than 10%. This leading presence among LCC/hybrids provides us with strong organic growth potential, as these carriers have recently grown faster than network carriers. As our growing LCC/hybrid customers demand additional solutions and capabilities, we can take advantage of these built-in opportunities to further increase our penetration of these customers.

Global network carriers. These carriers are typically large full-service airlines with a global presence that tend to participate in major global alliances. Examples of global network carriers include Delta, British Airways

and Japan Airlines. We estimate that global network carriers, each of which serves over 25 million PBs per year, together boarded approximately one-third of PBs worldwide, as reported by T2RL in 2012.

Regional network carriers. These network carriers range in size but generally tend to focus primarily on one geographic region. They tend to be more price sensitive and less operationally complex than the global network carriers. Examples of regional network carriers include Virgin Australia and Vietnam Airlines. Mid-size and large regional carriers, which have a moderate level of complexity in their reservations requirements, are more likely than global network carriers to rely on third-party solutions providers for reservations functionality.

Our contracts tend to be non-exclusive multi-year agreements, with our reservations systems contracts generally lasting between five to ten years and software solutions contracts generally lasting between three to five years. We typically price our offerings based on relevant metrics that scale with the customer's business, such as PBs for reservations or number of aircraft for flight planning. In most cases, airlines commit to annual minimum volumes of such relevant metrics. If actual number of units is less than the annual minimum volume commitment, the airline will pay for any shortfall up to the annual minimum volume commitment. Our fees are generally paid on a monthly basis. Depending on the type of software products purchased, we also charge our customers for consulting fees, software licensing fees and other service fees. These contracts contain standard representations and warranties, covenants and indemnification provisions.

Airline reservations contracts representing less than 5% of Airline Solutions'expected 2014 revenue are scheduled for renewal in 2015 and airline reservation contracts representing approximately 2% of Airline Solutions expected 2014 revenue are scheduled for renewal in 2016. Airline reservations contracts representing approximately 9% of Airline Solutions' expected 2014 revenue are scheduled for renewal in 2017. We cannot guarantee that we will be able to renew our solutions contracts in the future on favorable economic terms or at all.

Competitors

The airline software industry is very competitive and highly fragmented. We are currently aware of over 100 competitors providing many types of reservations systems and software applications solutions.

The closest competitor to us in terms of size and breadth of product offering is Amadeus. We also compete with traditional technology companies such as HP, Unisys and Navitaire (a division of Accenture) and with airline industry participants such as Jeppesen (a division of Boeing), Lufthansa Systems, and SITA. In addition, various point solutions providers such as PROS, ITA Software, Datalex and Travelport compete with us on a more limited basis in several discrete functional areas. We differentiate ourselves by offering the broadest portfolio of software solutions, including reservations, marketing and planning and enterprise operations systems solutions in more than a dozen different areas of expertise. We have a competitive advantage in offering a comprehensive portfolio through a single relationship as compared to our competitors, most of which specialize in either one solution or a limited functionality set.

We are the second largest provider of passenger reservations systems, with an 18% share of airline PBs, according to T2RL PSS data for 2012, following closely behind Amadeus, which accounts for 21% share, and leading Navitaire, which accounts for 12% share. Despite facing significant implementation costs involved in switching passenger sales and service systems providers, a number of airlines have recently migrated from Amadeus and Navitaire systems to our SabreSonic CSS system, including Etihad Airways and Virgin Australia. Navitaire focuses on serving ultra low-cost carriers, as their passenger sales and service system is a simplified version of the traditional model of selling airline seats, while our system can accommodate the increased complexity of LCC/hybrids and network carriers.

We also believe that we have the leading portfolio of airline marketing and operations products across the solutions that we provide, based on our internal share estimates calculated based on our market intelligence combined with 2012 T2RL airline data.

There are also airlines that develop their own software applications and reservations systems in-house, some of which use a third-party mainframe in their data center and outsource the operation to a services vendor such as IBM or HP. Some regional carriers buy the spare capacity in a larger airline's reservations systems, which is often based on a common language or an alliance relationship. As airlines continue to move toward relying on third-party solutions providers for the technology that they currently host in-house, we believe our flexible, scalable and broad portfolio, SaaS and hosted delivery model, strong penetration in the market with a focus on high-growth segments, industry expertise and customer support position us well to continue gaining share in airline software applications and reservations systems.

See "Industry—Travel Technology Solutions—Competitive Environment" for a discussion of the factors on which third-party solutions providers compete.

Hospitality Solutions

Our Hospitality Solutions business provides industry-leading distribution, operations and marketing solutions to approximately 17,500 hotel properties around the world. Our offerings include reservations systems, PMSs, marketing services through our customers' various distribution channels and consulting services that optimize distribution and marketing. With our comprehensive portfolio of SaaS solutions and value-added services, we believe we are well-positioned to add value in the hotel industry and to address the continued global growth and complexity of operational, distribution and marketing needs.

On September 11, 2014, we acquired the assets of Genares, a global, privately-held hospitality technology company, to further strengthen Sabre's position as a leading technology partner to hoteliers worldwide. The acquisition added more than 2,300 independent and chain hotel properties to Sabre's existing Hospitality Solutions portfolio.

We are a leading provider of hospitality solutions to hotel suppliers based on the following attributes:

Leader in reservations. Our CRS platform serves approximately 13,000 properties and approximately 80 chains globally. Historically, generating GDS hotel bookings has been the primary reason that hotels use CRS services. Based on our estimates, in 2013, we had the largest hospitality CRS solution based on our approximately 27% market share of third-party hospitality CRS hotel rooms distributed through our GDS, with our next closest competitor at 17%. See "Method of Calculation" for an explanation of the methodology underlying our third-party hospitality CRS hotel room share calculation.

Leading web-based PMS. Our innovative PMS is used by more than 4,500 properties globally and we believe our product is one of the leading third-party web-based PMSs. Our PMS platform complements our industry-leading CRS platform and we expect to launch an integrated hospitality management suite that will centralize all distribution, operations and marketing aspects to facilitate increased accuracy, elimination of redundancies, and increased revenue and cost savings. In a recent internal survey, a majority of hotels with ten or more properties would be interested in purchasing this type of integrated PMS-CRS web-based solution when they next upgrade their PMS. Over time, we expect that this system will change the industry approach to distribution and guest management, as well as drive greater cross-utilization among our customer base.

Industry expertise. Our deep industry expertise in hotel distribution enhances the value of our solutions, which help hotels manage content across multiple global, regional, and local distribution channels more effectively. Our Hospitality Solutions business leadership team has an average of over 16 years of hospitality industry experience, and our industry expertise stems from relationships with hotels, travel agencies and distribution partners going back over 20 years.

Scalable SaaS delivery. The vast majority of our revenue is generated by solutions delivered as SaaS. This delivery model provides hotels, which previously performed these functions manually, with access to our state-of-the-art technology without prohibitive infrastructure costs. Our SaaS solutions platform is sophisticated

enough to accommodate any hotel's needs, from an independent hotel to a global chain with multiple brands and thousands of properties. We believe this sets us apart from many of our competitors and provides our customers with the scale needed to replace in-house technology and focus their resources to serve travelers.

Key Metrics

Our revenue growth is associated primarily with the product functionality and the scalability of our business due to the economies of scale realized through our SaaS delivery model. Our Recurring Revenue as a percentage of total Hospitality Solutions revenue has remained high for our Hospitality Solutions business at 93%, 95% and 92% for the years ended December 31, 2013, 2012 and 2011, respectively. For the year ended December 31, 2013, we processed approximately 14 million room reservations. For additional segment information, see Note 21, Segment Information, to our audited consolidated financial statements included elsewhere in this prospectus.

Product Offering

We offer a comprehensive set of SaaS solutions for hoteliers to manage distribution, operations and marketing across multiple channels and segments globally. Customers can bundle components of our modular and integrated software offerings to create a solution that best suits their specifications. Our solutions can also be integrated with other hotel systems; as an active member of Open Travel Alliance and Hotel Technology Next Generation, we work with the most current XML standard interface specifications so that new interfaces can easily and quickly be added as needed.

Product Category Description

SynXis CRS: a web-based system that distributes a hotel's inventory to various channels, including the GDS, our proprietary Guest Connect internet booking engine (which includes mobile booking capabilities), call center

(which is offered as an outsourced service and/or an agent booking application called Voice Agent) and direct connections to third-party OTAs. Allows hotels to manage availability, rates and content across these channels and send targeted marketing messages to customers at the point of sale. Includes revenue management tools that integrate with other important property systems to provide a holistic view of a hotel's revenue streams and help

optimize revenue.

Sabre PMS: a web-based system that helps a hotel manage all aspects of its operations, with functionalities Operations including inventory and reservations management, guest profile management, staffing, cleaning, back office and

payment system integration, and a night audit/reporting module. Serves over 4,500 properties, including Red

Roof Hotels and nine Wyndham brands.

Include a broad portfolio of solutions including website design and hosting, search engine optimization, Marketing pay-per-click and online advertising, mobile solutions, social media marketing, content management systems, behavioral targeting and custom flash development. Also include the sale of Sabre GDS media, integration with

CRM and loyalty systems and email marketing campaign management.

Consulting services for revenue management, marketing campaign planning and CRM, partnering with our customers to provide education around and maximize the return on investment in our tools and services, identify

new revenue opportunities and stay up to date on the latest industry trends.

A Consortia/Request for Proposal ("RFP") solution targets certain customer segments to generate higher-revenue bookings than those generated through the internet. Comprised of (i) Sabre Hotel RFP which provides hotels with

leads for corporate travel contracts and sends hotel bids to corporations and agencies and

Other

Product Category Description

(ii) Consortia Management Program which markets preferred rates to qualified travel agent groups or consortia and helps establish strong relationships with major consortia agents for the corporate direct leisure and general travel agency sectors.

Customers

We have a global customer base with approximately 17,500 hotel properties of all sizes, with 35% of hotel rooms distributed through our GDS for the year ended December 31, 2013 in North America, 9% in Latin America, 34% in EMEA and 22% in APAC. The combination of our functionality, system flexibility, and ease of deployment has enabled significant global growth across all regions and customer segments. We have grown from approximately 10,000 properties in 2008 to approximately 17,500 properties in 2014. The breadth of our customer base provides us with opportunities to cross-sell our many offerings to hotels with which we already have a relationship. The flexibility of our solutions allows us to serve hospitality customers that range from individual hotels to large chains comprised of thousands of properties. For example, we serve strong, stable brands such as Wyndham, Shangri-La Hotels and Resorts, Mandarin Oriental, Peninsula, Rosewood Hotels and Resorts, Preferred Hotel Group, Harrah's, Kimpton and Red Roof Inns. Our tools help these branded chains manage their brand and distribution mix across multiple properties in multiple regions. In total, we represent approximately 80 different hotel chains and over 8,000 independent hotels. A large part of our strength and success in the independent hotel segment is due to our global reseller network of over 30 partners that allows us to extend our sales presence internationally in a cost-effective manner.

Our contracts usually have one to five year terms, and typically renew automatically for one to three year periods until notice of termination is given by either party prior to the end of the current term. Customers whose contracts allow termination at will may have to pay early termination fees or may only terminate after a certain period of time has passed. We receive configuration and monthly subscription fees from our customers. Monthly transaction fees are comprised of reservations fees per room booking, net of cancellations, in that month. Customers have agreed to annual or periodic reservations fee increases in many of our contracts. These contracts contain standard representations and warranties, covenants and indemnification provisions.

Hospitality Solutions contract renewals are relatively evenly spaced, with approximately one-third of contracts representing approximately one-third of Hospitality Solutions' 2013 revenue coming up for renewal in any given year. We cannot guarantee that we will be able to renew our solutions contracts in the future on favorable economic terms or at all.

Competitors

We face competition across many aspects of our business but our primary competitors are in the hospitality CRS and PMS fields, including MICROS, TravelClick, Pegasus and Trust, among others. However, in 2013, we had the largest hospitality CRS solution, based on our approximately 27% market share of third-party hospitality CRS hotel rooms distributed through our GDS.

The chart below reflects the long-term trend of our third-party hospitality CRS market share (compared against certain key competitors) as measured by our GDS bookings. This metric is different from the metric we use elsewhere in this prospectus which is based on share of hotel rooms, and we use it because we believe it accurately reflects the direction of the market over time. See "Method of Calculation" for an explanation of the methodology underlying these two different metrics.



^{*} Sabre acquired Generas on September 11, 2014

There are also hotels that develop their own software applications and CRSs in-house, including global hotel chains. As hotels continue to move toward relying on third-party solutions providers for the technology that they currently host in-house, we believe our flexible, scalable and extensive portfolio, SaaS delivery model, focus on high-growth segments, industry expertise and customer support position us well to continue gaining share in the hospitality solutions industry.

See "Industry—Travel Technology Solutions—Competitive Environment" for a discussion of the factors on which third-party solutions providers compete.

Travelocity

On December 16, 2014, we announced that we had received a binding offer from Bravofly Rumbo Group to acquire lastminute.com and on January 23, 2015, we announced the sale of Travelocity.com to Expedia, Inc. See "Summary—Recent Developments."

Travelocity was our family of online consumer travel e-commerce businesses that served primarily leisure travelers. We connected these travelers with travel products and services from well-known global brands. Through our websites, travelers could research, shop and book over 400 airlines, over 150,000 hotels, all major car rental companies, most major cruise lines, numerous vacation and last-minute travel packages as well as access traveler reviews and other travel-related services.

Travelocity was comprised primarily of Travelocity.com, an OTA focusing on the United States and Canada and lastminute.com, an OTA focusing on Europe.

Founded in 1996, Travelocity.com was the first OTA and one of the first online retailers. In 2013, Travelocity was the fourth largest global OTA, generating \$7 billion in annual gross travel sales. Travelocity's results have been adversely impacted by several factors in recent years, including margin pressure and reduced bookings on its websites. For the three years ended December 31, 2013, Travelocity experienced an approximately 8% compound annual revenue decline due to intense competition within the travel industry. This increased level of competition led to declines in fees on new long-term supplier agreements signed with several large North American airlines in 2012 and lower transaction volumes, which also impacted our media revenue. In order to help improve Travelocity results, we initiated plans in the third quarter of 2013 to shift our Travelocity businesses in the United States and Canada away from a high fixed-cost model to a lower-cost, performance-based revenue structure.

On August 22, 2013, Travelocity entered into an exclusive, long-term strategic marketing agreement with Expedia. Under the Expedia SMA, Expedia powered the technology platforms for Travelocity's existing U.S. and Canadian websites as well as provided Travelocity with access to Expedia's supply and customer service platforms. In connection with the Expedia SMA we also entered into the Put/Call Agreement. The Expedia SMA represented a strategic decision to reduce direct costs associated with Travelocity and to provide our customers with the benefit of Expedia's long-term investment in its technology platform as well as its supply and customer service platforms, which we expected to increase conversion and operational efficiency and allow us to shift our focus to Travelocity's marketing strengths.

Under the terms of the Expedia SMA, Expedia paid us a performance-based marketing fee that varied based on the amount of travel booked through Travelocity-branded websites powered by Expedia. The marketing fee we received was recorded as marketing fee revenue and the cost we incurred to promote the Travelocity brand and for marketing was recorded as selling, general and administrative expense in our results of operations. As a result of transactions being processed through Expedia's platform instead of the Travelocity platform, the revenue we derived from the merchant, agency and media revenue models declined. In connection with this migration, we were no longer considered the merchant of record for merchant transactions, and therefore we no longer collected cash from consumers, received transaction fees and commissions directly from travel suppliers, received service fees or insurance related revenue directly from customers or directly marketed or received media revenue from advertisers on our websites. We instead collected the marketing fee revenue from Expedia, which was net of costs incurred by Expedia in connection with these activities.

Additionally, Travelocity no longer received incentive consideration from Travel Network as intersegment revenue, and Expedia was not required to use Travel Network for shopping and booking of non-air travel for Travelocity.com and Travelocity.ca after the launch of the Expedia SMA.

In the fourth quarter of 2013, we continued our restructuring of Travelocity by implementing a plan to restructure lastminute.com, the European portion of the Travelocity business, in order to allow lastminute.com to operate independently. Additionally, in the first quarter of 2014, Travelocity sold its TPN business to Orbitz. TPN is a B2B offering that provides travel content and booking functionality to, and sells products and services through, loyalty and private label websites for suppliers and distribution partners. On January 23, 2015, we announced the sale of Travelocity.com to Expedia, Inc., following which, the Expedia SMA was terminated. Expedia will still be required to use our GDS for booking of air travel booked through Travelocity.com and Travelocity.ca until 2019, at which time it may choose to use another intermediary for a portion or all of such air travel, subject to earlier termination under certain circumstances. Expedia is not using Travel Network for shopping and booking of non-air travel for Travelocity.com and Travelocity.ca.

Key Metrics

For the year ended December 31, 2013, Travelocity gross travel booked was \$7 billion. For additional segment information, see Note 21, Segment Information, to our audited consolidated financial statements included elsewhere in this prospectus.

Product Offering

Our product offering included:

- Travelocity.com (including Travelocity.ca and Travelocity.mx), which was our consumer-facing full-service OTA offering for the Americas that
 serves primarily leisure travelers. Travelocity.com allowed customers to reserve, book, and purchase a variety of airline tickets, hotel rooms,
 rental cars, cruises, and packaged vacations without the help of a travel agent.
- lastminute.com, which was our European OTA brand that provides online access to over 80,000 hotel properties and approximately 400 airlines worldwide as well as holiday packages, car hire, theater tickets and spa packages.

Competitors

Travelocity's main competitors included:

- other OTAs, of which the largest global businesses are Expedia, Orbitz and Priceline. These competitors continue to evolve by investing in marketing, international expansion, mobile platforms and new comparison models such as metasearch;
- traditional offline travel agencies;
- suppliers, such as airlines, hotels and car rental companies, many of which have their own branded websites;
- search engines that have launched travel-focused initiatives, such as Google Flights and Microsoft Bing Travel. Although these search engines currently do not have the ability to directly fulfill travel bookings, they can direct customer traffic to other sites such as supplier websites where customers can book directly; and
- metasearch companies, which aggregate travel search results from suppliers, OTAs and other travel websites. For example, Kayak may be able to drive new traffic to Priceline, by which it was recently acquired. TripAdvisor, the leading travel research and review website, has recently added metasearch functionality to some of its offerings.

See "Risk Factors—Risks Related to our Business and Industry—Travel suppliers' use of alternative distribution models, such as direct distribution models, could adversely affect our Travel Network and Travelocity businesses."

We competed on the basis of ease of use; price; customer satisfaction; availability of product type or rate; service; amount, accessibility and reliability of information; breadth of products offered and customers reached.

Research, Development and Technology

Introduction

We invest heavily in software development, delivery and operational support capabilities and strive for best-in-class products that we can provide for our customers. We operate standardized infrastructure in our data center environments across hardware, operating systems, databases, and other key enabling technologies to minimize costs on non-differentiators.

Our architecture has evolved from a mainframe-centric transaction processing environment to a secure processing platform that we believe is one of the world's most heavily used and resilient SOA environments. In 2013, our platform processed more than 1.1 trillion system messages, with peak volumes of nearly 100,000 system messages per second and an average response time of less than three seconds. This represents approximately a 25% CAGR from the approximately 700 billion system messages processed in 2011. Our data centers have more than 14,000 servers/virtual machines and leverage over 10,000 terabytes of storage.

A variety of products and services run on this technology infrastructure: high-volume air shopping systems; desktop-access applications providing continuous, real-time data access to travel agents; airline operations and decision support systems; an array of customized applications available through the Sabre Red App Centre; and web-based services that provide an automated interface between us and our travel suppliers and customers. The flexibility and scale of our standardized SOA-based technology infrastructure allow us to quickly deliver a broad variety of SaaS and hosted solutions.

Product Development

A technology staff of approximately 4,000 employees and contractors provides varying skill sets to deliver quality and innovation to our customers. This staff is based around the world in six facilities located in Dallas-Fort Worth, Boston, Krakow, Bangalore, Montevideo and Buenos Aires. This global footprint puts us closer to our customers and gives our developers insight into local market needs that benefits our products and services. Additional offices around the world also let us use a "follow the sun" approach, meaning that our development teams are active 24-hours-a-day in order to provide rapid time to market. We also have the flexibility to adapt quickly and re-allocate work across regions and businesses as needed.

Our core product development is complemented by dedicated analytics and operations research staff. This team, which includes individuals with advanced degrees in operations research, computer science, mathematics and statistics, applies the latest thinking on advanced algorithms and data analysis to drive continuous improvement in the innovation, efficiency, and performance of our products and services.

Processing and Storage Capacity

Sabre has significant processing and storage capacity to enable efficient processing of business volumes, leveraging multiple data centers around the world for production, certification, integration, and development environments.

The majority of our systems operate in a private cloud environment. This, coupled with a standardized infrastructure stack, enables rapid deployment of capacity and automation across the operational environment. We expect that increasing levels of automation over time will enable us to continue to make better use of our processing and storage capacity and to increase the efficiency and speed with which we can deploy capacity to areas of need across our business.

Operational Reliability and Performance

Our technology strategy is based on achieving company-wide stability and performance at the most efficient price point. Significant investment has gone into building a commoditized, centralized and standardized middleware environment with an emphasis on simplicity, security, and scalability. Teams of developers focus solely on the creation and improvement of core services that are leveraged in product development across our businesses, ensuring consistency and a common foundation for operational stability. In addition, our enterprise technology operations team leverage industry-standard Information Technology Infrastructure Library operational processes.

Disaster Recovery

Our primary data centers are Tier 3 facilities and have been built to provide a high-availability environment. They are designed to withstand most natural events, were placed geographically above flood lines and are in areas with very low probability of earthquakes. This physical design is coupled with operational and site management processes designed to eliminate points of failure and provide availability 24-hours-a-day, 7-days-a-week, 365-days-a-year. They have redundant power, advanced cooling systems, network infrastructure, fire detection, and emergency systems. The data centers are also equipped with comprehensive security systems

to mitigate potential physical compromise of the facilities or services. See "Risk Factors—Risks Related to Our Business and Industry—Our success depends on maintaining the integrity of our systems and infrastructure, which may suffer from failures, capacity constraints, business interruptions and forces outside our control."

Data Security

We employ data protection measures in an effort to safeguard both corporate and customer data. Additionally, many initiatives are planned or are already underway to further strengthen our information security position.

We scan our credit card processing environment regularly, run annual internal and external penetration testing to identify vulnerabilities, and conduct annual risk assessments on applications and processes in order to maintain a high degree of data security awareness. See "Risk Factors—Regulatory and Other Legal Risks—Our collection, processing, storage, use and transmission of personal data could give rise to liabilities as a result of governmental regulation, conflicting legal requirements, differing views on data privacy or security breaches" and "Risk Factors—Regulatory and Other Legal Risks—We are exposed to risks associated with payment card industry

("PCI") compliance" for more information about the data security related risks and requirements to which we are subject.

Much of our operational computing environment, including our mainframe systems, is managed by a third-party service provider, which allows us to capitalize on the service provider's operational and security expertise. See "Risk Factors—Risks Related to Our Business and Industry—We rely on the availability and performance of information technology services provided by third parties, including HP, which manages a significant portion of our systems" for more information about our relationship with third-party service providers.

Product and Service Quality

We operate several labs that have primary accountability for validating the functional capabilities of application code, confirming code compatibility and integration, and testing code performance for high volume resiliency. These capabilities support institutionalized application engineering best practices and formalized processes that mandate the implementation and use of specific testing environments for development, integration, and certification before code moves to production. Our software development life-cycle emphasis includes the execution of documented, traceable standards and measures from initiation of a product through retirement. These include specific architectural reviews, code inspections, and pre-release readiness reviews.

Operational Efficiency

We leverage SOA to build a standard infrastructure across our business, which has allowed us to obtain efficient, streamlined operational support of our services and applications through enhanced and standardized deployment, discovery and visibility across business segments. Our operational environment has common systems and processes across the business, standardized hardware and software, multi-core and virtualization technologies for efficiency and sustainability, and a data center footprint that allows for expansion and quick integration of any new data centers resulting from acquisition of other companies.

The focus on standardization during our multi-year move to an agile development approach has allowed teams to increase their throughput and reduce rework. Our product development teams are staying more in synch with internal and external customer needs through more frequent touch points, early demonstration of features and functions, and a continuous focus on quality, ensuring more alignment once products are delivered. In addition, the introduction of supporting tool sets that work well with the methodology and technology architecture for component-level testing have further increased productivity at the team level.

Finally, by strategically locating approximately half of our technology staff in various facilities and closely monitoring and adjusting our technology investment, we are able to introduce increasingly more advanced development and operational practices while reducing unnecessary resources and costs.

Intellectual Property

Companies in the travel and travel technology industries increasingly rely on patents, copyrights, trademarks, and trade secrets, as well as licenses of the foregoing. Such companies constantly develop new products and innovations, and the travel and travel technology industries are subject to constant and rapid technological change.

We use software, business processes and proprietary information to carry out our business. These assets and related intellectual property rights are significant assets of our business. We rely on a combination of patent, copyright, trade secret and trademark laws, confidentiality procedures, and contractual provisions to protect these assets and we license software and other intellectual property both to and from third parties. We may seek patent protection on technology, software and business processes relating to our business, and our software and related documentation may also be protected under trade secret and copyright laws where applicable. We may also benefit from both statutory and common-law protection of our trademarks. We do not believe that our business is dependent on any single item of intellectual property, or that any single item of intellectual property is material to the operation of our business. Rather, we believe that our intellectual property provides a competitive advantage, and from time to time we have taken steps to enforce our intellectual property rights.

The scope of such intellectual property protection varies depending on the laws of the local jurisdiction, which, in some jurisdictions, may provide less protection than the laws of the United States. Moreover, the duration of protection varies between different types of intellectual property rights. For instance, in the United States patents generally remain in force for 20 years from the filing of the patent application. Our issued United States patents are expected to expire between 2014 and 2033.

Although we rely heavily on our brands, associated trademarks, and domain names, we do not believe that our business is dependent on any single item of intellectual property, or that any single item of intellectual property is material to the operation of our business. However, since we consider trademarks to be a valuable asset of our business, we maintain our trademark portfolio throughout the world by filing trademark applications with the relevant trademark offices, renewing appropriate registrations and regularly monitoring potential infringement of our trademarks in certain key markets. See "Risk Factors—Regulatory and Other Legal Risks—We may not be able to protect our intellectual property effectively, which may allow competitors to duplicate our products and services" and "Risk Factors—Regulatory and Other Legal Risks—Intellectual property infringement actions against us could be costly and time consuming to defend and may result in business harm if we are unsuccessful in our defense" for more information about our intellectual property.

Insurance

We insure against certain corporate risks, including damage to our property and other material assets and business interruption. Our insurance coverage includes:

- general civil liability and business automobile insurance umbrella and excess liability policies;
- property, damages and business interruption policy;
- director and officer liability policy;
- IT services policies, including a policy for errors and omissions and Internet/cyber liability;
- aviation policy covering third party bodily harm and/or property damage resulting from aircraft incidents;

- · workers' compensation policy;
- employee crime, kidnap and ransom policy;
- · fiduciary liability policy; and
- supplemental policies for general liability, automobile liability and workers' compensation for certain foreign locations, where required by local law.

While we consider that our insurance coverage is consistent with industry standards in light of the activities we conduct, we can provide no assurance that our insurance coverage will adequately protect us from all the risks that may arise or in amounts sufficient to prevent material loss. See "Risk Factors—Regulatory and Other Legal Risks—We may not have sufficient insurance to cover our liability in pending litigation claims and future claims either due to coverage limits or as a result of insurance carriers seeking to deny coverage of such claims, which in either case could expose us to significant liabilities."

Legal Proceedings

While certain legal proceedings and related indemnification obligations to which we are a party specify the amounts claimed, these claims may not represent reasonably possible losses. Given the inherent uncertainties of litigation, the ultimate outcome of these matters cannot be predicted at this time, nor can the amount of possible loss or range of loss, if any, be reasonably estimated, except in circumstances where an aggregate litigation accrual has been recorded for probable and reasonably estimable loss contingencies. A determination of the amount of accrual required, if any, for these contingencies is made after careful analysis of each matter. The required accrual may change in the future due to new information or developments in each matter or changes in approach such as a change in settlement strategy in dealing with these matters. See "Risk Factors—Regulatory and Other Legal Risks—We are involved in various legal proceedings which may cause us to incur significant fees, costs and expenses and may result in unfavorable outcomes."

On December 16, 2014, we announced that we had received a binding offer from Bravofly Rumbo Group to acquire lastminute.com. In connection with this binding offer, we expect that certain liabilities will be retained.

Furthermore, on January 23, 2015, we announced the sale of Travelocity.com to Expedia, Inc. Pursuant to the Asset Purchase Agreement entered into with Expedia, we will continue to be liable for pre-closing liabilities of Travelocity, including fees, charges, costs and settlements relating to litigation arising from hotels booked on the Travelocity platform prior to the Expedia SMA. Fees, charges, costs and settlements relating to litigation from hotels booked on Travelocity.com subsequent to the Expedia SMA and prior to the date of the sale of Travelocity.com to Expedia will be shared with Expedia in accordance with the terms that were in the Expedia SMA. We are jointly and severally liable for Travelocity's indemnification obligations under the Asset Purchase Agreement for liabilities that may arise out of such litigation matters, which could adversely affect our cash flow.

Litigation and Administrative Audit Proceedings Relating to Hotel Occupancy Taxes

Over the past ten years, various state and local governments in the United States have filed approximately 70 lawsuits against us and other OTAs pertaining primarily to whether Travelocity and other OTAs owe sales or occupancy taxes on some or all of the revenues they earn from facilitating hotel reservations using the merchant revenue model. In the merchant revenue model, the customer pays us an amount at the time of booking that includes (i) service fees, which we collect, and (ii) the price of the hotel room and amounts for occupancy or other local taxes, which we pass along to the hotel supplier. The complaints generally allege, among other things, that the defendants failed to pay to the relevant taxing authority hotel accommodations taxes on the service fees. Courts have dismissed approximately 30 of these lawsuits, some for failure to exhaust administrative remedies and some on the basis that we are not subject to the sales or occupancy tax at issue based on the construction of the language in the ordinance. The Fourth, Sixth and Eleventh Circuits of the United States Courts of Appeals each have ruled in our favor on the merits, as have state appellate courts in Missouri, Alabama, Texas, California, Kentucky, Florida, Colorado and Pennsylvania, and a number of state and federal trial courts. The remaining

lawsuits are in various stages of litigation. We have also settled some cases individually, most for nuisance value, and with respect to these settlements, have generally reserved our rights to challenge any effort by the applicable tax authority to impose occupancy taxes in the future.

We have received recent favorable decisions pertaining to cases in North Carolina, California, Montana, Arizona and Colorado. On August 19, 2014, the North Carolina Court of Appeals affirmed a judgment in favor of Travelocity and other OTAs after concluding they are not operators of hotels, motel or similar-type businesses and therefore are not subject to hotel occupancy tax. The plaintiffs have filed a petition for discretionary review with the North Carolina Supreme Court. On May 28, 2014, an administrative hearing officer in Arizona ruled that Travelocity is not responsible for collecting or remitting local hotel taxes and set aside assessments made by twelve municipalities in Arizona, including Phoenix, Scottsdale, Tempe, and Tucson. On March 27, 2014, a California court of appeals upheld a trial court ruling that OTAs, including Travelocity, are not subject to the City of San Diego's transient occupancy tax because they are not hotel operators or managing agents. The City of San Diego has filed a petition asking the Supreme Court of California to review the case. This marked the third time that a California appellate court has ruled in favor of Travelocity on the question of whether OTAs are subject to transient occupancy taxes in California, the prior two cases being brought by the City of Anaheim and City of Santa Monica. Travelocity also has prevailed at the trial court level in cases brought by San Francisco and Los Angeles, both of which are being appealed by the cities. On March 6, 2014, a Montana trial court ruled by summary judgment that Travelocity and other OTAs are not subject to the State of Montana's lodging facility use tax or its sales tax on accommodations and vehicles. The lawsuit had been brought by the Montana Department of Revenue, which has appealed the decision. On July 3, 2014, the Colorado Court of Appeals affirmed a final judgment that Travelocity and OTAs are not liable for lodging taxes as claimed by the City of Denver. The City of Denver has petitioned the Supreme Court of Color

Although we have prevailed in the majority of these lawsuits and proceedings, there have been several adverse judgments or decisions on the merits, some of which are subject to appeal. On April 3, 2014, the Supreme Court of Wyoming affirmed a decision by the Wyoming State Board of Equalization that Travelocity and other OTAs are subject to sales tax on lodging. Similarly, on March 4, 2014, a trial court in Washington D.C. entered final judgment in favor of the District of Columbia on its claim that Travelocity and other OTAs are subject to the District's hotel occupancy tax. Travelocity has appealed the trial court's decision. We did not record material charges associated with these cases during the three and nine months ended September 30, 2014 and 2013. As of September 30, 2014, our reserve for these cases totaled \$6\$ million and is included in other accrued liabilities in our consolidated balance sheets.

In late 2012, the Tax Appeal Court of the State of Hawaii granted summary judgment in favor of Travelocity and other OTAs on the issue of whether Hawaii's transient accommodation tax applies to the merchant revenue model. However, in January 2013, the same court granted summary judgment in favor of the State of Hawaii and against Travelocity and other OTAs on the issue of whether the state's general excise tax, which is assessed on all business activity in the state, applies to the merchant revenue model for the period from 2002 to 2011.

We recorded charges of \$1 million and \$17 million in cost of revenue for the nine months ended September 30, 2014 and 2013, respectively, which represents the amount we would owe to the State of Hawaii, prior to appealing the Tax Appeal Court's ruling, in back excise taxes, penalties and interest based on the court's interpretation of the statute. As of September 30, 2014, we maintained an accrued liability of \$9 million for this case and have not made material payments in the nine months ended September 30, 2014. Payment of such amount is not an admission that we believe we are subject to the taxes in question.

The State of Hawaii has appealed the Tax Appeal Court's decision that Travelocity is not subject to transient accommodation tax, and Travelocity has likewise appealed the Tax Appeal Court's determination that we are subject to general excise tax, as we believe the decision is incorrect and inconsistent with the same court's prior rulings. If any excise tax is in fact owed (which we dispute), we believe the correct amount should be under \$10 million. The ultimate resolution of these contingencies may differ from the liabilities recorded. To the extent our

appeal is successful in reducing or eliminating the assessed excise tax amounts, the State of Hawaii would be required to refund such amounts, plus interest. On May 20, 2013, the State of Hawaii issued additional assessments of general excise tax and hotel occupancy tax for the calendar year 2012. Travelocity has appealed these assessments to the Tax Appeal Court, and these assessments have been stayed pending a final appellate decision on the original assessments.

On December 9, 2013, the State of Hawaii also issued assessments of general excise tax for merchant rental car bookings facilitated by Travelocity and other OTAs for the period 2001 to 2012 for which we recorded a \$2 million reserve in the fourth quarter of 2013. Travelocity has appealed the assessment to the Tax Appeal Court, which ordered a stay of the assessment pending a final appellate decision on the original assessments.

On July 18, 2014, the State of Hawaii also issued additional assessments of general excise tax and hotel occupancy tax for the calendar year 2013. Travelocity appealed those assessments to the Tax Appeal Court, which has stayed the assessments pending a final appellate decision on the original assessments.

On November 21, 2013, the New York State Court of Appeals ruled against Travelocity and other OTAs, holding that New York City's hotel occupancy tax, which was amended in 2009 to capture revenue from fees charged to customers by third-party travel companies, is constitutional because such fees constitute rent as they are a condition of occupancy. Travelocity had been collecting and remitting taxes under the statute, so the ruling did not impact its financial results in that regard.

On June 21, 2013, a state trial court in Cook County, Illinois granted summary judgment in favor of the City of Chicago and against Travelocity and other OTAs, ruling that Chicago's hotel tax applies to the fees retained by the OTAs because, according to the trial court, OTAs act as hotel "managers" when facilitating hotel reservations. Travelocity subsequently settled the lawsuit prior to the entry of final judgment or any ruling on damages for an amount not material to our results of operations.

On April 4, 2013, the United States District Court for the Western District of Texas ("W.D.T.") entered a final judgment against Travelocity and other OTAs in a class action lawsuit filed by the City of San Antonio. The final judgment was based on a jury verdict from October 30, 2009 that the OTAs "control" hotels for purposes of city hotel occupancy taxes. Following that jury verdict, on July 1, 2011, the W.D.T. concluded that fees charged by the OTAs are subject to city hotel occupancy taxes and that the OTAs have a duty to assess, collect and remit these taxes. We disagree with the jury's finding that we "control" hotels, and with the W.D.T.'s conclusions based on the jury finding, and intend to appeal the final judgment to the United States Court of Appeals for the Fifth Circuit. The verdict against us, including penalties and interest, is \$4 million which we do not believe we will ultimately pay and therefore have not accrued any loss related to this case.

We believe the Fifth Circuit's resolution of the San Antonio appeal may be affected by a separate Texas state appellate court decision in our favor. On October 26, 2011, the Fourteenth Court of Appeals of Texas affirmed a trial court's summary judgment ruling in favor of the OTAs in a case brought by the City of Houston and the Harris County-Houston Sports Authority on a similarly worded tax ordinance as the one at issue in the San Antonio case. The Texas Supreme Court denied the City of Houston's petition to review the case. We believe this decision should provide persuasive authority to the Fifth Circuit in its review of the San Antonio case.

As of September 30, 2014, we have a reserve of \$20 million, included in other accrued liabilities in the consolidated balance sheet, for the potential resolution of issues identified related to litigation involving hotel sales, occupancy or excise taxes, which includes the \$11 million liability for the remaining payments to the State of Hawaii. As of December 31, 2013, the reserve for litigation involving hotel sales, occupancy or excise taxes was \$18 million. Our estimated liability is based on our current best estimate but the ultimate resolution of these issues may be greater or less than the amount recorded and, if greater, could adversely affect our results of operations.

In addition to the actions by the tax authorities, four consumer class action lawsuits have been filed against us in which the plaintiffs allege that we made misrepresentations concerning the description of the fees received in relation to facilitating hotel reservations. Generally, the consumer claims relate to whether Travelocity provided adequate notice to consumers regarding the nature of our fees and the amount of taxes charged or collected. One of these lawsuits was dismissed by the trial court and this dismissal was subsequently affirmed by the Texas Supreme Court; one was voluntarily dismissed by the plaintiffs; one is pending in Texas state court, where the court is currently considering the plaintiffs' motion to certify a class action; and the last is pending in federal court, but has been stayed pending the outcome of the Texas state court action. We believe the notice we provided was appropriate.

In addition to the lawsuits, a number of state and local governments have initiated inquiries, audits and other administrative proceedings that could result in an assessment of sales or occupancy taxes on fees. If we do not prevail at the administrative level, those cases could lead to formal litigation proceedings.

US Airways Antitrust Litigation and DOJ Investigation

US Airways Antitrust Litigation

In April 2011, US Airways sued us in federal court in the Southern District of New York, alleging violations of the Sherman Act Section 1 (anticompetitive agreements) and Section 2 (monopolization). The complaint was filed two months after we entered into a new distribution agreement with US Airways. In September 2011, the court dismissed all claims relating to Section 2. The claims that were not dismissed are claims brought under Section 1 of the Sherman Act that relate to our contracts with airlines, especially US Airways itself, which US Airways says contain anticompetitive content-related provisions, and an alleged conspiracy with the other GDSs, allegedly to maintain the industry structure and not to implement US Airways' preferred system of distributing its Choice Seats product. We strongly deny all of the allegations made by US Airways. US Airways initially quantified its damages at either \$317 million or \$482 million (before trebling), depending on certain assumptions. We believe both estimates are based on faulty assumptions and analysis and therefore are highly overstated. In the event US Airways were to prevail on the merits of its claim, we believe any monetary damages awarded (before trebling) would be significantly less than either of US Airways' proposed damage amounts.

Document, fact and expert witness discovery are complete. Summary judgment motions were filed in April 2014 and in January 2015, the court issued a summary judgment opinion, which has not yet been published in full in order to preserve some of the confidential information of the parties and other parties. Based on the ruling, the judge eliminated the claims related to a majority of the alleged damages as well as rejected a request that would require us to modify language in our customer contracts. Based on the ruling, the potential remaining range of single damages has been significantly reduced. In respect of all of the remaining claims, US Airways claims damages (before trebling) of either \$45 million or \$73 million. US Airways has filed a motion for reconsideration on two issues decided in our favor. If the motion for reconsideration is granted in full, US Airways' damages claim would, per US Airways' calculations, be either \$184 million or \$274 million. With respect to all of the remaining claims in this case, we believe that our business practices and contract terms are lawful and fair, and we will continue to vigorously defend against the remaining claims. The claims that have been dismissed to date are subject to appeal.

We have and will incur significant fees, costs and expenses for as long as the litigation is ongoing. In addition, litigation by its nature is highly uncertain and fraught with risk, and it is therefore difficult to predict the outcome of any particular matter. If favorable resolution of the matter is not reached, any monetary damages are subject to trebling under the antitrust laws and US Airways would be eligible to be reimbursed by us for its costs and attorneys' fees. Depending on the amount of any such judgment, if we do not have sufficient cash on hand, we may be required to seek financing through the issuance of additional equity or from private or public financing. As noted, US Airways had sought injunctive relief, which the Court in its recent summary judgment ruling dismissed. (US Airways has not sought reconsideration of this aspect of the Court's ruling.) If injunctive relief were granted, depending on its scope, it could affect the manner in which our airline distribution business is operated and potentially force changes to the existing airline distribution business model. Any of these consequences could have a material adverse effect on our business, financial condition and results of operations.

Department of Justice Investigation

On May 19, 2011, we received a civil investigative demand ("CID") from the U.S. Department of Justice ("DOJ") investigating alleged anticompetitive acts related to the airline distribution component of our business. We are fully cooperating with the DOJ investigation and are unable to make any prediction regarding its outcome. The DOJ is also investigating other companies that own GDSs, and has sent CIDs to other companies in the travel industry. Based on its findings in the investigation, the DOJ may (i) close the file, (ii) seek a consent decree to remedy issues it believes violate the antitrust laws, or (iii) file suit against us for violating the antitrust laws, seeking injunctive relief. If injunctive relief were granted, depending on its scope, it could affect the manner in which our airline distribution business is operated and potentially force changes to the existing airline distribution business model. Any of these consequences would have a material adverse effect on our business, financial condition and results of operations.

Indian Income Tax Litigation

We are currently a defendant in income tax litigation brought by the Indian Director of Income Tax ("DIT") in the Supreme Court of India. The dispute arose in 1999 when the DIT asserted that we have a permanent establishment within the meaning of the Income Tax Treaty between the United States and the Republic of India and accordingly issued tax assessments for assessment years ending March 1998 and March 1999, and later issued further tax assessments for assessment years ending March 2000 through March 2006. We appealed the tax assessments and the Indian Commissioner of Income Tax Appeals returned a mixed verdict. We filed further appeals with the Income Tax Appellate Tribunal, or the ITAT. The ITAT ruled in our favor on June 19, 2009 and July 10, 2009, stating that no income would be chargeable to tax for assessment years ending March 1998 and March 1999, and from March 2000 through March 2006. The DIT appealed those decisions to the Delhi High Court, which found in our favor on July 19, 2010. The DIT has appealed the decision to the Supreme Court of India and no hearing date has been set.

We intend to continue to aggressively defend against these claims. Although we do not believe that the outcome of the proceedings will result in a material impact on our business or financial condition, litigation is by its nature uncertain. If the DIT were to fully prevail on every claim, we could be subject to taxes, interest and penalties of approximately \$26 million as of September 30, 2014, which could have a material adverse effect on our business, financial condition and results of operations. We do not believe this outcome is probable and therefore have not made any provisions or recorded any liability for the potential resolution of this matter.

Litigation Relating to Patent Infringement

In April 2010, CEATS, Inc. ("CEATS") filed a patent infringement lawsuit against several ticketing companies and airlines, including JetBlue, in the Eastern District of Texas. CEATS alleged that the mouse-over seat map that appears on the defendants' websites infringes certain of its patents. JetBlue's website is provided by our Airline Solutions business under the SabreSonic Web service. On June 11, 2010, JetBlue requested that we indemnify and defend it for and against the CEATS lawsuit based on the indemnification provision in our agreement with JetBlue, and we agreed to a conditional indemnification. CEATS claimed damages of \$0.30 per segment sold on JetBlue's website during the relevant time period which totaled \$10 million. A jury trial began on March 12, 2012, which resulted in a jury verdict invalidating the CEATS' patents. Final judgment was entered and the plaintiff appealed. The Federal Circuit affirmed the jury's decision in our favor on April 26, 2013. CEATS did not appeal the Federal Circuit's decision, and its deadline to do so has passed. On June 28, 2013, the Eastern District denied CEATS' previously filed motion to vacate the judgment based on an alleged conflict of interest with a mediator. CEATS appealed that decision and the Federal Circuit heard the appeal on May 5, 2014, and subsequently denied the appeal. On July 22, 2014, CEATS filed a motion for rehearing en banc before the Federal Circuit which was denied on September 5, 2014. On December 4, 2014, CEATS filed a petition seeking a review with the Supreme Court. Defendants are expected to file their response to the petition opposing review in February 2015.

Insurance Carriers

We have disputes against some of our insurance carriers for failing to reimburse defense costs incurred in our American Airlines antitrust litigation, which we settled in October 2012. For a description of the American Airlines antitrust litigation, see Note 20, Commitments and Contingencies—Legal Proceedings—Airline Antitrust Litigation, US Airways Antitrust Litigation, and DOJ Investigation to our audited consolidated financial statements included elsewhere in this prospectus. Both carriers admitted there is coverage, but reserved their rights not to pay should we be found liable for certain of American Airlines' allegations. Despite their admission of coverage, the insurers have only reimbursed us for a small portion of our significant defense costs. We filed suit against the entities in New York state court alleging breach of contract and a statutory cause of action for failure to promptly pay claims. If we prevail, we may recover some or all amounts already tendered to the insurance companies for payment within the limits of the policies and may be entitled to 18% interest on such amounts. To date, settlement discussions have been unsuccessful. We are currently in the discovery process. The court has not yet scheduled a trial date though we anticipate trial to begin in the second half of 2015.

Hotel Related Antitrust Proceedings

On August 20, 2012, two individuals alleging to represent a putative class of bookers of online hotel reservations filed a complaint against Sabre Holdings, Travelocity.com LP, and several other online travel companies and hotel chains in the U.S. District Court for the Northern District of California, alleging federal and state antitrust and related claims. The complaint alleges generally that the defendants conspired to enter into illegal agreements relating to the price of hotel rooms. Over 30 copycat suits were filed in various courts in the United States. In December 2012, the Judicial Panel on Multi-District Litigation centralized these cases in the U.S. District Court in the Northern District of Texas, which subsequently consolidated them. The proposed class period was January 1, 2003 through May 1, 2013. Together with the other defendants, Travelocity and Sabre filed a motion to dismiss. On February 18, 2014, the court granted the motion and dismissed the plaintiff's claims without prejudice. The plaintiffs had moved for leave to file an amended complaint but the judge denied the motion on October 27, 2014 and dismissed the claims with prejudice. The plaintiffs did not appeal and their opportunity to appeal has expired. The Court closed the case on January 17, 2015 and we regard this matter as fully and finally resolved.

Litigation Relating to Routine Proceedings

We are also engaged from time to time in other routine legal and tax proceedings incidental to our business. We do not believe that any of these routine proceedings will have a material impact on the business or our financial condition.

Property

As a company with global operations, we operate in many countries with a variety of sales, administrative, product development, and customer service roles provided in these offices.

Americas: Our corporate and business unit headquarters and domestic operations are located in a property which we own in Southlake, Texas. Travelocity corporate headquarters is located in Westlake, Texas, with a lease that expires in 2017. There are 15 additional offices across North America and 13 offices across Latin America that serve in various sales, administration, software development and customer service capacities. All of these additional offices are leased.

Europe: Travel Network has its European regional headquarters in London, United Kingdom, with a lease that expires in 2027. lastminute.com also has its regional headquarters in London, with a lease that expires in 2022. There are 30 additional offices across Europe that serve in various sales, administration, software development and customer service capacities. All of these additional offices are leased.

APAC: Travel Network and Airline and Hospitality Solutions have the APAC regional operations headquartered in Singapore under a lease that expires in 2017. All of our businesses share a single office. There are 10 additional offices across APAC that serve in various sales, administration, software development and customer service capacities. All of these additional offices are leased.

The table below provides a summary of our key facilities as of September 30, 2014:

Location	Purpose	Employees	Leased or Owned
HEADQUARTERS			
Southlake, Texas, USA	Sabre worldwide corporate and domestic headquarters	2,484	Owned
Westlake, Texas, USA	Travelocity corporate headquarters	320	Leased
London, United Kingdom	Travel Network regional headquarters	139	Leased
London, United Kingdom	lastminute.com regional headquarters	232	Leased
Singapore	Travel Network and Airline and Hospitality Solutions		
• •	regional headquarters	52	Leased
DEVELOPMENT CENTERS			
Buenos Aires, Argentina	Development Center for Travelocity, Sabre		
	Technology and Travel Network	111	Leased
Bangalore, India	Development Center for Sabre Technology,		
	Travelocity, Sabre	570	Leased
Krakow, Poland	Development Center for Sabre technology and Travel		
	Network	1,246	Leased
CUSTOMER CARE CENTERS			
Montevideo, Uruguay	Travel Network and Airline Solutions Customer Care		
. 5 5	Center	773	Leased

Government Regulation

We are subject to or affected by international, federal, state and local laws, regulations and policies, which are constantly subject to change. The descriptions of the laws, regulations and policies that follow are summaries and should be read in conjunction with the texts of the laws and regulations. The descriptions set out below do not purport to describe all present and proposed laws, regulations and policies that affect our businesses.

To the best of our knowledge and belief, we are in material compliance with these laws, regulations and policies. We cannot, however, predict the effect of changes to the existing laws, regulations and policies or of the proposed laws, regulations and policies that are described below. We are not aware of proposed changes or proposed new laws, regulations and policies that will have a material adverse effect on our businesses. See "Risk Factors—Regulatory and Other Legal Risks—Any failure to comply with regulations or any changes in such regulations governing our businesses could adversely affect us."

Computer Reservations System Industry Regulation

GDS Regulation in the EU

GDS operations are regulated in the EU by Council Regulation (EC) No. 80/2009 of the European Parliament and of the Council of January 14, 2009 on a Code of Conduct for computerized reservations systems and repealing Council Regulation (EEC) No. 2299/89 ("Code of Conduct"). The previous legislative framework essentially obliged GDS providers to charge the same booking fee for the same service provided to any airline, where the costs associated with the services was the same, and airlines to provide the same fare content to all the GDS providers in which they participated. The revised Code of Conduct substantially simplifies this regime and gives GDS operators, airlines, and other travel suppliers more flexibility in negotiating their commercial arrangements.

Under the Code of Conduct, particular rules apply to dealings between each GDS, air carriers, and rail transport operators, or participating carriers, and subscribers, which are typically offline or online travel agents. Additional rules apply to air carriers that control or have decisive influence over a GDS ("parent carriers"). As

described in an explanatory note of the European Commission, published alongside the Code of Conduct, a participating carrier becomes a parent carrier if it controls a GDS or has sufficient capital or board representation rights to have decisive influence over the GDS. Parent carriers are subject to specific rules, in particular prohibiting discrimination against a GDS competing with the GDS in which they participate, for example, by withholding booking capability or linking incentives or disincentives to the use of a specific GDS. We do not have a parent carrier for purposes of the current EU regulation. The Code of Conduct also seeks to ensure that travel agents' displays provide a full and neutral selection of the relevant travel information processed by a GDS and that the privacy of end consumers is respected.

Under the Code of Conduct, a GDS may not attach unfair conditions to a contract with a participating carrier or with a subscriber. Additionally, a GDS may not reserve any processing procedure or other distribution facility for one or more participating carriers, including parent carriers, and must keep all participating carriers informed of any changes.

The Code of Conduct provides that small subscribers (employing fewer than 50 persons and with an annual turnover of up to €10 million) may terminate a contract with a GDS vendor on three months' notice after the first year of the contract.

GDS providers may commercialize marketing, booking and sales data provided that such data is offered with equal timeliness and on a non-discriminatory basis to all participating carriers, including parent carriers. This data is typically provided through Marketing Information Data Tapes.

With regard to the interface with subscribers and end consumers, the GDS must ensure that the principal display of fares corresponding to a particular search is presented to subscribers in a neutral and comprehensive manner, without discrimination for or against any particular participating carrier and without misleading the viewer. From this principal display, the system may thereafter include biased screens; however, the information provided to a consumer must be unbiased unless the consumer specifically requests another display. Also, personal data collected by a GDS in the course of its activities must be processed in a manner compatible with its responsibilities as a data controller under Article 2(d) of Directive 1995/46/EU.

The European Commission monitors the ownership structure and governance model of each GDS, in particular through independent audited reports prepared by each GDS at least every four years.

If the European Commission finds that a GDS provider has, intentionally or negligently, infringed the Code of Conduct, it may require the GDS provider to bring the infringement to an end and impose fines not exceeding 10% of the GDS provider's total gross turnover in the preceding business year. The Commission may also impose fines for not responding to information requests. These sanctions are civil, not criminal, and may be appealed to the Court of Justice of the European Communities.

We believe that we comply in all aspects with the Code of Conduct. We have no parent carriers and so are not subject to the specific rules in that regard.

GDS Regulation in Canada

There are GDS regulations in Canada issued under the regulatory authority of the Canadian Department of Transportation. On April 27, 2004, a significant number of these regulations were lifted, including the elimination of the "obligated carrier" rule, which required larger airlines in Canada to participate equally in all GDSs, and elimination of the requirement that transaction fees charged by GDSs to airlines be non-discriminatory. Due to the elimination of the obligated carrier rule in Canada, Air Canada, the dominant Canadian airline, could choose distribution channels that it owns and controls or distribution through another GDS rather than through our GDS.

GDS Regulation in the United States

As of July 31, 2004, all GDS regulations in the United States (which only covered airline distribution) expired. Nonetheless, the DOT has retained the authority to intervene as it considers necessary under 49 U.S.C. § 41712. To date, the DOT has not intervened in relation to our GDS activities in the United States, but has provided guidance regarding, among other things, any biasing of air carrier GDS displays. This guidance largely tracks our process with respect to any carrier specific bias we may choose to implement in our primary display. To the best of our knowledge, the DOT has not intervened in relation to the GDS activity of any other provider, with the exception of the display of air carrier codeshares by Amadeus. The DOT is currently considering enacting rules that would require airlines choosing to distribute via a GDS to provide the GDS with any core ancillary fares (seats, bags, etc.). No rule has yet been proposed.

GDS Regulation Elsewhere

GDS services have been regulated in Peru since 2000. In July 2010, India enacted GDS regulations. Both sets of regulations are similar to GDS regulation in the EU. The regulations in Peru and India have not caused any material issues for our business.

Data Protection and Privacy Regulation

We are subject to the application of data protection and privacy regulations in many of the countries in which we operate and any breach of such regulations could result in economic sanctions, which could be material and/or harm our reputation.

In our businesses, customers provide us with personally identifiable information ("personal data") that has been specifically and voluntarily given. Personal data includes information that can identify a customer or a specific individual, such as name, phone number, or e-mail address. We obtain personal data from airlines, hotels, and other travel suppliers and from travel buyers and other travel retailers with which we have a commercial or business relationship. We collect, use, disclose and transfer personal data in conformance with applicable privacy laws and regulations, and implement technical and organizational measures designed to protect against unauthorized access, use, disclosure, modification, and destruction of personal data that we collect and maintain.

A primary source of privacy regulations to which our operations are subject is the EU Data Protection Directive 1995/46/EC of the European Parliament and Council (October 24, 1995). Pursuant to this directive, individual countries within the EU have specific regulations related to the transborder flow of personal information (i.e., sending personal information from one country to another). The EU Data Protection Directive requires companies doing business in EU Member States to comply with its standards. It provides for, among other things, specific regulations requiring all non-EU countries doing business with EU Member States to provide adequate data privacy protection when processing personal data from any of the EU Member States. Sabre's GetThere subsidiary and PRISM subsidiary have self-certified compliance with the U.S.-E.U. Safe Harbor and the U.S.-Swiss Safe Harbor frameworks. Our GDS business is covered by the EU GDS Code of Conduct.

Many other countries have adopted data protection regimes. An example is Canada's Personal Information and Protection of Electronic Documents Act ("PIPEDA"). PIPEDA provides Canadian residents with privacy protections with regard to transactions with businesses and organizations in the private sector.

We believe we are in compliance with all applicable laws in this area.

Office of Foreign Assets Control Regulation

The United States has imposed economic sanctions that affect transactions with designated foreign countries, nationals and others. The United States prohibits U.S. persons from engaging with individuals and

entities identified as "Specially Designated Nationals," such as terrorists and narcotics traffickers. These prohibitions are administered by the U.S. Department of the Treasury's Office of Foreign Assets Control and are typically known as the OFAC rules. The OFAC rules prohibit U.S. persons from engaging in financial transactions with or relating to the prohibited individual, entity or country, require the blocking of assets in which the individual, entity or country has an interest, and prohibit transfers of property subject to U.S. jurisdiction (including property in the possession or control of U.S. persons) to such individual, entity or country. Blocked assets (e.g., property or bank deposits) cannot be paid out, withdrawn, set off or transferred in any manner without a license from OFAC. We maintain a global sanctions program designed to ensure compliance with OFAC requirements. Failure to comply with such requirements could subject us to legal and reputational consequences, including criminal penalties. See "Risk Factors—Any failure to comply with regulations or any changes in such regulations governing our business could adversely affect us."

Other Regulation

We are actively monitoring the status of certain proposed U.S. federal and state legislation related to privacy that may be enacted in the future. It is unclear what effect, if any, the passage of any such U.S. federal or state legislation would have on our businesses.

Our businesses may also be subject to regulations affecting issues such as: trade sanctions, exports of technology, telecommunications, and e-commerce. Any such regulations may vary among jurisdictions. We do not currently maintain a central database of regulatory requirements affecting our worldwide operations and, as a result, the risk of non-compliance with the laws and regulations described above is heightened. However, we believe that we are capable of addressing these regulatory issues as they arise.

Employees

As of September 30, 2014, we employed approximately 8,000 people. As a global company with significant operations outside the United States, our employee composition reflects the global nature of our business. Approximately 46% of our employees are based in the United States and 54% in the rest of the world

Our ability to attract and retain highly qualified employees is important to our success in maintaining leadership in our businesses. Competition for qualified personnel in our industry is intense. We have a policy of using equity-based compensation programs to reward and motivate significant contributors among our employees. Our employees are not represented by a labor union in the United States.

We have a Works Council covering some of our operations in several European countries, as required by law. A Works Council is a representative body of the employees of a company elected by the employees. Management of the subsidiary must seek the non-binding advice of the Works Council before taking certain decisions, such as a major restructuring, a change of control or the appointment or dismissal of a member of the board of management. Certain other decisions that directly involve employment matters applicable either to all employees or certain groups of employees require the Works Council's approval unless approved by the appropriate judicial body.

We have not experienced any work stoppages and consider our relations with our employees to be good.

MANAGEMENT AND BOARD OF DIRECTORS

The following table sets forth the name, age, position and description of the business experience as of January 15, 2015 of individuals who serve as executive officers and directors of our company and brief statements of those aspects of our directors' backgrounds that led us to conclude that they should serve as directors.

Name	Age	Position
Tom Klein	52	Chief Executive Officer, President and Director, Sabre
Richard A. Simonson	56	Executive Vice President and Chief Financial Officer, Sabre
Alexander S. Alt	40	President and General Manager, Sabre Hospitality Solutions
Rachel A. Gonzalez	45	Executive Vice President and General Counsel, Sabre
Hugh W. Jones	51	Executive Vice President, Sabre and President, Sabre Airline Solutions
Deborah Kerr	42	Executive Vice President and Chief Product and Technology Officer, Sabre
William G. Robinson, Jr.	50	Executive Vice President and Chief Human Resources Officer, Sabre
Gregory T. Webb	48	Executive Vice President, Sabre and President, Travel Network
Lawrence W. Kellner	55	Chairman of the Board of Directors
George R. Bravante, Jr.	56	Director
Gary Kusin	63	Director
Greg Mondre	40	Director
Judy Odom	62	Director
Joseph Osnoss	37	Director
Karl Peterson	44	Director

Executive Officers

Tom Klein is CEO and president of Sabre and has more than 17 years of experience managing large scale, international technology businesses. Before being named CEO in August 2013, Mr. Klein served as company president since January 2010. His role prior to that was executive vice president, Sabre, and group president of Sabre Travel Network and Sabre Airline Solutions businesses. Earlier roles included various senior leadership positions within Sabre, both in the United States and in Latin America, and he served as the first director general of Sabre Sociedad Tecnológica, a Mexico-based joint venture company owned by Sabre, Aeromexico and Mexicana. Prior to joining Sabre in 1994, he held a variety of sales, marketing and operations positions at American Airlines and Consolidated Freightways, Inc. Mr. Klein serves on the Board of Directors and chairs the compensation committee for Cedar Fair Entertainment. In 2010, he was appointed to the Board of Directors for Brand USA by the U.S. Secretary of Commerce and now serves as vice chairman. He also serves on the executive committee of the World Travel and Tourism Council and the Dean's Board of the Villanova School of Business. Mr. Klein holds a bachelor's degree in business administration from Villanova University.

Richard A. Simonson is executive vice president and chief financial officer. He leads the company's global finance organization and is responsible for all finance and controls, reporting, investor relations and corporate development activities. He brings a combination of experiences with global finance, operations and capital markets focused on technology sectors. Before joining Sabre in March 2013, Mr. Simonson most recently served as CFO and president for business operations at Rearden Commerce, an e-commerce company from March 2011

to May 2012 and as an independent advisor to companies in the telecom, media and technology industry from May 2012 to March 2013 and from July 2010 to May 2011. From September 2001 to July 2010 he worked at Nokia Corporation in several global roles based in locations around the world—in Helsinki, Zurich and New York—including executive vice president and general manager of Nokia's mobile phones unit and more than five years as executive vice president and CFO. Mr. Simonson's career includes time with Barclays Capital as managing director in the telecom and media investment banking group. He also spent 16 years with Bank of America Securities, where he held various finance and investment banking positions in San Francisco and Chicago. Mr. Simonson currently serves on the board of directors of Electronic Arts, where he is lead Director and chairs the audit committee, and Silver Spring Networks, where he chairs the audit committee. He graduated from the Colorado School of Mines and holds an M.B.A. from Wharton School of Business at the University of Pennsylvania.

Alexander S. Alt is president and general manager of Sabre Hospitality Solutions, and oversees one of Sabre's two SaaS businesses. Prior to being named president, Mr. Alt served in an expanded chief operating officer role at Sabre Hospitality Solutions, where he oversaw customer care, data services, implementations, call center and similar services. As part of the Sabre Hospitality Solutions management team, he also helped drive overall business strategy. Before joining Sabre in 2012, Mr. Alt served as senior vice president of global development and strategy at Rosewood Hotels & Resorts, where he played a key role in the global growth and expansion of the business. Prior to joining Rosewood Hotels in 2006, he was a senior engagement manager at McKinsey & Company. Earlier in his career, he worked in the finance department of Sabre as a manager and senior analyst in the financial planning and analysis group. Mr. Alt is a member of the Dallas Development Board of The Nature Conservancy and is on the Advisory Board of the School of Undergraduate Studies at the University of Texas in Austin. He graduated from the University of Texas in Austin and received his M.B.A. from Harvard University.

Rachel A. Gonzalez is executive vice president and general counsel of Sabre, a position she assumed in September 2014. She manages the global legal department responsible for legal strategy, regulatory affairs, corporate compliance and government affairs. Prior to joining Sabre, Ms. Gonzalez served as executive vice president, general counsel and corporate secretary with Dean Foods in Dallas, Texas from March 2013 to September 2014, as executive vice president, general counsel designate from November 2012 to March 2013. Ms. Gonzalez joined Dean Foods in 2008 as chief counsel, corporate & securities and served as the deputy general counsel prior to her promotion in November 2012. Previously, Ms. Gonzalez was senior vice president and group counsel with Affiliated Computer Services. Ms. Gonzalez was a partner with the law firm of Morgan, Lewis & Bockius, where she focused on corporate finance, mergers & acquisitions, SEC compliance and corporate governance. Ms. Gonzalez serves on the Board of Directors of Girl Scouts of Northeast Texas and their Audit and Board Development Committees. Ms. Gonzalez earned her J.D. degree from Boalt Hall School of Law the University of California, Berkeley and her bachelor's degree in comparative literature from the University of California, Berkeley.

Hugh W. Jones is executive vice president and president of Sabre Airline Solutions and is a 26-year veteran of the travel industry. Immediately prior to being named to his current role in April 2011, Mr. Jones served as Travelocity's president and CEO beginning in February 2009 and before that, he held a number of executive roles at Sabre including senior vice president and chief operating officer for our Travel Network and Airline and Hospitality Solutions businesses, where he oversaw airline supplier initiatives and global customer support. He also led Travel Network in North America and served as senior vice president and controller for Sabre. Mr. Jones began his career with American Airlines in 1988 and held a variety of finance positions including financial controller for the airline's European and Pacific airport, sales and reservations operations. He earned a master's degree in business administration from Southern Methodist University and a bachelor's degree in geology and geophysics from the University of Wisconsin.

Deborah Kerr is executive vice president and chief product and technology officer at Sabre, and is responsible for leading the global product and technology organization. Prior to her appointment at Sabre in

March 2013, she served as executive vice president, chief product and technology officer at FICO from 2009 to April 2012, a leader in predictive analytics and decision management technology. Prior experience includes senior leadership roles with HP, Peregrine Systems and NASA's Jet Propulsion Laboratory. Ms. Kerr is a director of the Davis and Henderson Corporation and EXLService Holdings, Inc. She was previously a director of Mitchell International from January 2010 until October 2013. Ms. Kerr holds a master's degree in Computer Science and a bachelor's degree in Psychology.

William G. Robinson, Jr. is executive vice president and chief human resources officer. He is responsible for leading Sabre's global human resources organization, including talent management, organizational leadership and culture. Prior to joining Sabre in December 2013, Mr. Robinson served as the senior vice president and chief human resources officer at Coventry Health Care, a diversified managed health care company with 14,000 employees, from 2012 to 2013. From 2010 to 2011, Mr. Robinson served as senior vice president for human resources at Outcomes Health Information Solutions, a healthcare analytics and information company specializing in the optimization and acquisition of medical records. Prior to that, from 1990 to 2010, he worked for General Electric, where he held several human resources leadership roles in diverse industries including information technology, healthcare, energy and industrial. Most recently, he was the human resources leader within the GE Enterprise Solutions division where he led a global team in an organization of 20,000 employees in 200 locations worldwide. He holds a M.A. in Human Resources Development from Bowie State University and a B.S. in Communications from Wake Forest University.

Gregory T. Webb is executive vice president and president of Travel Network, and before being named to his current role, gained experience with all aspects of the business, from leading the marketing organization to managing our supplier relationships, Travel Network business in Asia and Hospitality Solutions business. Since joining Sabre in 1995, Mr. Webb has held several senior leadership positions including chief marketing officer for both our Travel Network and Airline and Hospitality Solutions businesses and senior vice president of global product marketing for Sabre. Early in his career, he served as director of project consulting and risk assessment for American Airlines and Sabre. Prior to joining the company, Mr. Webb was vice president and chief information officer for BellSouth Telecommunications and also served as a senior consultant at Andersen Consulting. Mr. Webb earned a master's degree in business administration with an emphasis in marketing from Louisiana Tech University and a bachelor's degree in advertising from Southern Methodist University. He serves on the board of directors of Abacus.

Our executive officers will serve until their successors have been duly elected and qualified.

Our Board of Directors

Our business and affairs are managed under the direction of our board of directors. Our Certificate of Incorporation provides that our board of directors shall consist of at least five directors but no more than eleven directors; provided, however, prior to the time when the Principal Stockholders beneficially own, collectively, less than 40% of the outstanding shares of our common stock, the board of directors shall not consist of more than nine directors. Our board of directors is currently comprised of eight directors. The directors are elected at the annual meeting of the stockholders and each director serves until the election and qualification of his or her successor.

The board of directors met five times in 2014. All of the directors attended in excess of 75 percent of the total number of meetings of the board and the committees on which they served.

Our Corporate Governance Guidelines provide that directors are expected to attend all or substantially all board meetings and meetings of the committees of the board on which they serve, as well as our Annual Meeting of Stockholders. Our 2014 Annual Meeting was held prior to our initial public offering, and no directors attended that meeting.

Tom Klein. See Mr. Klein's biographical information above under "—Executive Officers." Mr. Klein's long service at our company, travel technology industry experience and leadership experience make him a valuable asset to our management and our board of directors.

Lawrence W. Kellner joined the company as non-executive Chairman of our Board of Directors in August 2013. He has served as President of Emerald Creek Group, LLC, a private equity firm, since 2010. He served as Chairman and Chief Executive Officer of Continental Airlines, Inc., an international airline company, from December 2004 through December 2009. He served as President and Chief Operating Officer of Continental Airlines from March 2003 to December 2004, as President from May 2001 to March 2003 and was a member of Continental Airlines' board of directors from May 2001 to December 2009. Mr. Kellner serves on the board of directors of The Boeing Company, The Chubb Corporation and Marriott International, Inc. We believe that Mr. Kellner is a valuable asset and well qualified to sit on our board of directors as a result of his significant travel industry experience, significant corporate governance experience and financial expertise.

George R. Bravante, Jr. has served on our board of directors since December 2014. He is the co-founder and the managing member of the general partner of Bravante-Curci Investors, LP, an investment firm focusing on real estate investments in California. He has held this position since 1996. Since 2005, he has also been the owner of Bravante Produce, a grower, packer and shipper of premium California table grapes and citrus. Previously, Mr. Bravante served as chairman of the board of ExpressJet Holdings, Inc. from 2005 to 2010 and was a member of its board from 2004 to 2010. From 1994 to 1996, Mr. Bravante was President and Chief Operating Officer of Colony Advisors, Inc., a real estate asset management company, and President and Chief Operating Officer of America Real Estate Group, Inc., where he led strategic management, restructuring and disposition of assets. We believe that Mr. Bravante should serve on the board because of his travel industry experience, as well as his investment experience and financial and strategic business knowledge.

Gary Kusin is an independent consultant focused on assisting companies on strategic and operational matters. He has served on our board of directors since March 2007. Among other engagements, Mr. Kusin acts as a TPG senior advisor, pursuant to which he provides his expertise to selected TPG portfolio companies as well as to selected TPG potential investment opportunities. Mr. Kusin previously served as president and CEO of FedEx Kinko's, today operating as FedEx Office from 2001 to 2006. Prior to joining Kinko's in 2001, Mr. Kusin served as CEO of HQ Global Workplaces (now part of Regus), which provides offices, meeting rooms and network access at locations around the world. In 1995 he co-founded Laura Mercier Cosmetics, which sold to Neiman Marcus in 1998. He also co-founded Babbage's Inc. (now GameStop), a leading consumer software specialty chain, in 1983 and served as its president. Earlier in his career, he was vice president and general merchandise manager for the Sanger-Harris division of the Federated Department Store (now Macy's). An Inc. magazine "Entrepreneur of the Year," Mr. Kusin serves on the board of directors of Petco, Fleetpride, American Tire Distributor, and Savers. Mr. Kusin earned his Bachelor of Arts degree from The University of Texas at Austin and his M.B.A. from the Harvard Business School. We believe that Mr. Kusin should serve on our board of directors because of his substantial expertise in executive management and corporate governance as a result of his extensive experience both as an investor and an executive officer of major corporations.

Greg Mondre is a Managing Partner and Managing Director with Silver Lake and has served on our board of directors since March 2007. Mr. Mondre joined the firm in 1999 and has significant experience in private equity investing and expertise in sectors of the technology and technology-enabled industries. Prior to joining Silver Lake, Mr. Mondre was a principal at TPG, where he focused on private equity investments across a wide range of industries, with a particular focus on technology. Earlier in his career, Mr. Mondre worked as an investment banker in the Communications, Media and Entertainment Group of Goldman, Sachs & Co. He currently serves as a director of Avaya, Inc., Go Daddy Operating Company, LLC, IPC Systems, Inc. and Vantage Data Centers, and is on the operating committee of SunGard Capital Corp. Mr. Mondre graduated from The Wharton School at the University of Pennsylvania with a bachelor's degree in economics. Because Mr. Mondre has over seventeen years of private equity investing and banking experience focused on technology companies and tech-enabled businesses, we believe that he would bring to our board of directors specialized knowledge and experience in portfolio management, analyzing potential acquisitions, raising equity, and setting corporate strategy.

Judy Odom joined the company as a director in March 2014. From 1985 until her retirement in 2002, Ms. Odom held numerous positions, most recently chief executive officer and chairman of the board, at Software Spectrum, Inc., a global business to business software services company, which she co-founded in 1983. Prior to founding Software Spectrum, Ms. Odom was a partner with the international accounting firm, Grant Thornton. Ms. Odom currently serves on the board of directors of Harte-Hanks, Inc., a marketing services company, and Leggett & Platt, Inc., a diversified manufacturing company. She previously served on the board of Storage Technology Corporation, a provider of data storage hardware and software products and services, from November 2003 to August 2005. Ms. Odom graduated from Texas Tech University, where she earned a B.B.A. in accounting. We believe that Ms. Odom's qualifications to serve on our board include her board service with several companies allowing her to offer a broad leadership perspective on strategic and operating issues facing companies today. Ms. Odom's experience co-founding Software Spectrum, growing it to a large public company before selling it to another public company and serving as board chair provides the insight and perspective of a successful entrepreneur and long-serving chief executive officer with international operating experience.

Joseph Osnoss is a Managing Director of Silver Lake, which he joined in 2002. He has served on our board of directors since March 2007. From 2010 to 2014, before returning to the U.S., Mr. Osnoss was based in Silver Lake's London office, where he helped oversee the firm's activities in Europe, the Middle East, and Africa. Mr. Osnoss also is a director of Global Blue, Interactive Data Corporation, and Virtu Financial, and previously served on the boards of Instinet Incorporated and Mercury Payment Systems. Prior to joining Silver Lake, Mr. Osnoss worked in investment banking at Goldman, Sachs & Co., where he focused on mergers and financings in the technology and telecommunications industries. He previously held positions at Coopers & Lybrand Consulting in France and at Bracebridge Capital, a fixed income arbitrage hedge fund. Mr. Osnoss graduated summa cum laude from Harvard College with an A.B. in Applied Mathematics-Economics and a citation in French language. He currently is a Visiting Professor at the London School of Economics, where he participates in teaching and research activities within the Department of Finance. Mr. Osnoss' extensive experience investing in private equity and serving on the boards of directors of other companies, both domestically and internationally, positions him to contribute meaningfully to our board of directors.

Karl Peterson is a Senior Partner of TPG and Managing Partner of TPG Capital LLP, the firm's European operations. He has served on our board of directors since March 2007. Since joining TPG in 2004, Mr. Peterson has led investments for the firm in technology, media, financial services and travel sectors. Prior to 2004, he was a co-founder and the president and CEO of Hotwire.com, the internet travel portal. He led the business from its launch in 2000 through its sale to InterActiveCorp in 2003. Before Hotwire, Mr. Peterson was a principal at TPG in San Francisco, and from 1992 to 1995 he was a financial analyst at Goldman, Sachs & Co. Mr. Peterson is currently a director of TES Global, Saxo Bank and Norwegian Cruise Lines, as well as Caesars Acquisition Company. Mr. Peterson graduated with high honors from the University of Notre Dame, where he earned a B.B.A. in finance and business administration. We believe that as a result of his experience as a director of several travel and technology companies, as a former executive of an online travel company, and as a private equity investor, Mr. Peterson will bring a keen strategic understanding of our industry and of the competitive landscape for our company.

Controlled Company

As of January 15, 2015, the Principal Stockholders control a majority of our outstanding common stock. The TPG Funds, the Silver Lake Funds and Sovereign Co-Invest own approximately 37.2%, 22.9% and 19.2%, respectively, of our common stock. Following the completion of this offering, the Principal Stockholders will own approximately 71.9% of our common stock or approximately 70.8% if the underwriters' option to purchase additional shares from the Principal Stockholders is fully exercised. The TPG Funds, the Silver Lake Funds and Sovereign Co-Invest will own approximately 33.7%, 20.8% and 17.4%, respectively, of our common stock or approximately 33.2%, 20.4% and 17.2%, if the underwriters' option to purchase additional shares from the Principal Stockholders is fully exercised. As a result, we are and, upon completion of this offering, will continue to be a "controlled company" within the meaning of the NASDAQ rules. Under the NASDAQ rules, a company

of which more than 50% of the voting power is held by an individual, group or another company is a "controlled company" and may elect not to comply with certain NASDAQ corporate governance standards, including: the requirement that a majority of the board of directors consist of independent directors; the requirement that our governance and nominating committee is composed entirely of independent directors; and the requirement that we have a compensation committee that is composed entirely of independent directors with a written charter addressing the committee's responsibilities. As a result, we may not have a majority of independent directors and our governance and nominating committee and compensation committee may not consist entirely of independent directors. Accordingly, you may not have the same protections afforded to stockholders of companies that are subject to all of the NASDAQ rules regarding corporate governance.

The "controlled company" exception does not modify the independence requirements for the audit committee. We are in compliance, and intend to continue to comply, with the audit committee requirements of Rule 10A-3 under the Exchange Act and the NASDAQ rules. Pursuant to such rules, we were required to have at least one independent director on our audit committee during the 90-day period beginning on the date of effectiveness of the registration statement filed with the SEC in connection with our initial public offering. After such 90-day period and until one year from the date of effectiveness of the registration statement, we are required to have a majority of independent directors on our audit committee. Thereafter, our audit committee is required to be comprised entirely of independent directors.

Board Composition

Our board of directors is currently comprised of eight directors. Our Certificate of Incorporation provides that the number of directors on our board of directors shall be not less than five directors nor more than eleven directors, as determined by the affirmative vote of the majority of the board of directors then in office. However, prior to the time when the Principal Stockholders beneficially own, collectively, less than 40% of the outstanding shares of our common stock, the board of directors shall not consist of more than nine directors. At any meeting of the board of directors, the attendance of a majority of the total number of authorized directors and, if the Silver Lake Funds or the TPG Funds, as applicable, then-currently has designated, solely and not jointly, for nomination pursuant to the Stockholders' Agreement at least one director who is serving on the board of directors, one director designated by the Silver Lake Funds or the TPG Funds, as applicable, will constitute a quorum; provided that the Silver Lake Funds or the TPG Funds, as applicable, may, in its sole discretion, agree to waive the requirement that at least one director designated for nomination by such entity must be present to constitute a quorum.

Our board of directors has determined that George R. Bravante, Jr., Lawrence Kellner, Gary Kusin, Greg Mondre, Joseph Osnoss, Judy Odom and Karl Peterson are independent as defined under the corporate governance rules of the NASDAQ. In making these determinations, the board of directors considered the applicable legal standards and any relevant transactions, relationships or arrangements, including (i) the fees paid to TPG and Silver Lake under the MSA, which was terminated at the completion of our initial public offering, and (ii) that we do business with other companies affiliated with the Principal Stockholders. See "Certain Relationships and Related Party Transactions."

Our board of directors is divided into three classes, with each director serving a 3-year term and one class being elected at each year's annual meeting of stockholders. Karl Peterson, Judy Odom and Lawrence Kellner are serving as Class I directors with an initial term expiring in 2015. Joseph Osnoss, Tom Klein and George Bravante are serving as Class II directors with an initial term expiring in 2016. Greg Mondre and Gary Kusin are serving as Class III directors with an initial term expiring in 2017. Upon the expiration of the initial term of office for each class of directors, each director in such class shall be elected for a term of three years and serve until a successor is duly elected and qualified or until his or her earlier death, resignation or removal. Any additional directorships resulting from an increase in the number of directors or a vacancy may be filled by the directors then in office.

Committees of the Board of Directors

The board of directors has established five standing committees to assist it in carrying out its responsibilities: the audit committee, the governance and nominating committee, the compensation committee, the technology committee and the executive committee. Each of the committees operates under its own written charter adopted by the board of directors, each of which is available on our corporate website at www.sabre.com. In addition, ad hoc committees may be designated under the direction of our board of directors when necessary to address specific issues.

Because we are a "controlled company" under the NASDAQ rules, our compensation committee and our governance and nominating committee are not required to be fully independent, though they currently are. If such rules change in the future or we no longer meet the definition of a controlled company under the current rules, we will adjust the composition of these committees accordingly in order to comply with these rules. Following the completing of this offering, we will however, continue to be a "controlled company".

Audit Committee

The audit committee is responsible for, among other things:

- reviewing the audit plans and findings of our independent auditor and our internal audit staff, as well as the results of regulatory examinations and compliance with accounting rules, and tracking management's corrective action plans where necessary;
- · reviewing with our management and our independent auditor our overall system of internal control over financial reporting;
- reviewing with our management and independent auditor our financial statements, including any significant financial reporting issues and changes in accounting policies;
- reviewing with our management and independent auditor our major risk exposures, and the steps management has taken to monitor and control such exposures;
- overseeing the implementation and effectiveness of our compliance and ethics program, including our "whistleblowing" procedures;
- · reviewing related party transactions; and
- appointing annually our independent auditor, evaluating its independence and performance, and pre-approving all audit and non-audit services
 provided by any independent auditor to the company.

The members of the audit committee are Judy Odom (Chairman), George Bravante, Gary Kusin and Joseph Osnoss. Judy Odom, George Bravante and Gary Kusin are "independent," as defined under the NASDAQ rules and Rule 10A-3 of the Exchange Act. Our board of directors has determined that each director appointed to the audit committee is financially literate, and the board of directors has determined that each director appointed to the audit committee meets the criteria of the rules and regulations set forth by the SEC for an "audit committee financial expert."

The audit committee met ten times in 2014.

Governance and Nominating Committee

The governance and nominating committee is responsible for, among other things:

- reviewing the performance of our board of directors and making recommendations to the board of directors regarding the selection of candidates, qualification and competency requirements for service on the board of directors and the suitability of proposed nominees as directors;
- · advising the board of directors with respect to the corporate governance principles applicable to us; and
- reviewing management's short- and long-term leadership development and succession plans and processes.

The members of the governance and nominating committee are Lawrence Kellner (Chairman), Gary Kusin, Greg Mondre and Karl Peterson, each of whom is "independent," as defined under the NASDAQ rules.

The governance and nominating committee met three times in 2014.

Compensation Committee

The compensation committee is responsible for, among other things:

- reviewing the operation of our compensation program;
- reviewing and approving corporate goals and objectives relevant to the compensation of our CEO, evaluating his or her performance in light of those goals and objectives, and determining and approving his or her compensation based on that evaluation;
- establishing and reviewing annually any stock ownership guidelines applicable to our directors and management;
- determining and approving the compensation level (including base and incentive compensation) and direct and indirect benefits of executive officers; and
- recommending to the board of directors the establishment and terms of incentive-compensation and equity-based plans, and administering such plans.

The members of the compensation committee are Gary Kusin (Chairman), Lawrence Kellner, Greg Mondre and Karl Peterson, each of whom is "independent," as defined under the NASDAQ rules.

The compensation committee met four times in 2014.

Technology Committee

The technology committee is responsible for, among other things:

- appraising major technology-related projects and making recommendations to our board regarding the company's technology strategies;
- monitoring and discussing with management the quality and effectiveness of the company's data security, data privacy and disaster recovery capabilities; and
- advising our senior technology management team with respect to existing trends in information technology and new technologies, applications and systems.

The members of the technology committee are Joseph Osnoss (Chairman), Tom Klein and Greg Mondre.

The technology committee met three times in 2014.

Executive Committee

The executive committee's principal function is to exercise, when necessary between board meetings, the board's powers and authority in the management of our business and affairs and to act on behalf of the board.

The members of the executive committee are Lawrence Kellner (Chairman), Tom Klein, Greg Mondre and Karl Peterson.

The executive committee met two times in 2014.

Compensation Committee Interlocks and Insider Participation

None of our executive officers currently serves, or in the past year has served, as a member of the board of directors or compensation committee of any entity that has one or more executive officers serving on our board of directors or compensation committee.

Business Ethics Policy and Senior Officer Code of Ethics

We maintain a Business Ethics Policy, which is the code of conduct applicable to all of our directors, officers and employees. We have also adopted a Code of Ethics applicable to our CEO and senior financial officers (the "Senior Officers' Code"), which sets forth the principles and responsibilities specifically applicable to those officers. The Senior Officers' Code is designed to be read and applied in conjunction with our Business Ethics Policy. Both the Senior Officers' Code and the Business Ethics Policy are available in the investors section on our website at www.sabre.com. Any change or amendment to the Senior Officers' Code, and any waivers of the Senior Officers' Code or the Business Ethics Policy for our directors, CEO or senior financial officers, will be posted to our website at the above location.

Corporate Governance Guidelines

The board of directors has adopted Corporate Governance Guidelines, which govern the structure and proceedings of the board and contain the board's position on many governance issues. These Guidelines are available in the investors section of our website at www.sabre.com.

COMPENSATION DISCUSSION AND ANALYSIS

This Compensation Discussion and Analysis addresses the principles underlying our executive compensation program and the policies and practices that contributed to our executive compensation actions and decisions for the year ended December 31, 2014 for the following individuals who served as (i) our principal executive officer at any time during 2014, (ii) our principal financial officer at any time during 2014, and (iii) the three other most highly-compensated executive officers who were serving as our executive officers as of December 31, 2014. For 2014, these individuals were:

- Tom Klein, our President and CEO,
- Richard Simonson, our Executive Vice President and CFO,
- Rachel Gonzalez, our Executive Vice President and General Counsel,
- Deborah Kerr, our Executive Vice President and Chief Product and Technology Officer, and
- Gregory Webb, our Executive Vice President and President, Sabre Travel Network.

We refer to these executive officers collectively in this Compensation Discussion and Analysis and the related compensation tables as the "Named Executive Officers."

In addition, we provide certain compensation information regarding Carl Sparks, our former Executive Vice President and President and CEO, Travelocity, whose employment terminated on April 28, 2014. References in the following discussion to the "Named Executive Officers" do not include Mr. Sparks unless we specify otherwise.

This Compensation Discussion and Analysis provides an overview of our executive compensation philosophy, the overall objectives of our executive compensation program, and each material element of compensation that we provided to our executive officers, including the Named Executive Officers, in 2014. In addition, we explain how and why the compensation committee arrived at the specific compensation actions and decisions involving the Named Executive Officers during 2014.

Our overall corporate rewards strategy, which is embodied in our executive compensation program, is designed to advance four principal objectives:

- *Pay for performance*: Link a significant portion of the target total direct compensation opportunities of our executive officers to our annual and long-term business performance and each individual's contribution to that performance,
- Attract, motivate, and retain: Set compensation at market competitive levels that enable us to hire, incentivize, and retain high-caliber executive officers and that reinforce our robust succession planning process,
- **Long-term equity participation**: Provide opportunities, consistent with the interests of our stockholders, for executive officers to accumulate and hold a significant equity stake in the organization, including through performance-based equity awards, if we achieve our strategic and growth objectives, and
- *Transparency*: Ensure an efficient, simple, and transparent process for designing our compensation arrangements, setting performance objectives for annual and long-term incentive compensation opportunities, and making compensation decisions.

Executive Summary

Business Overview

We are a leading technology solutions provider to the global travel and tourism industry. We currently operate through two business segments:

- Travel Network, our global B2B travel marketplace for travel suppliers and travel buyers; and
- Airline and Hospitality Solutions, an extensive suite of leading software solutions primarily for airlines and hotel properties.

In March 2007, we were acquired by investment funds affiliated with or managed by the Principal Stockholders (the "2007 Acquisition"). Prior to that time, we were an independent, publicly-traded company with our common stock listed on the New York Stock Exchange.

In connection with the 2007 Acquisition, we entered into employment agreements and other arrangements with the members of our-then senior management. Of the Named Executive Officers who are currently employees, only Messrs. Klein and Webb were employed with us at that time. In negotiating the initial employment agreements with Messrs. Klein and Webb, our board of directors, whose members then consisted of representatives of the Principal Stockholders, placed significant emphasis on aligning management's interests with those of the Principal Stockholders. In particular, Messrs. Klein and Webb made a significant equity investment in our common stock in connection with the 2007 Acquisition and received equity awards that included performance-based stock options that would vest upon the Principal Stockholders receiving certain rates of return on their invested capital.

The Principal Stockholders directed our senior management to lead an aggressive plan to eliminate organizational inefficiencies, expand the scope of our various businesses and to secure our position as the leading technology provider for the travel and tourism industries. To date, we have been successful in strengthening our business, developing into a global brand, and increasing revenue growth and sustained profitability, in part, through the design of our executive compensation program.

Given our recent history, our executive compensation program has been designed by the compensation committee consistent with the Principal Stockholders' objective of incentivizing our executive officers to stabilize and strengthen us as a company, including in the areas of technology consolidation, product quality, and geographic expansion, in an effort to drive sustained financial performance and further our business objectives. Accordingly, our current executive compensation program has been designed to advance three principal objectives:

- To reward our executive officers for achieving short-term operational objectives, realizing long-term strategic goals, and enhancing stockholder value.
- To reflect our focus on high standards of ethics, quality, and integrity, which we apply to all aspects of our business.
- To enhance the quality and continuity of our executive management team.

2014 Compensation Highlights

Consistent with these objectives, we took the following actions with respect to the 2014 compensation of the Named Executive Officers:

- Will pay in February 2015 annual cash bonuses under our Executive Incentive Program (the "EIP") consistent with our 2014 financial results, as described in more detail under "—Compensation Elements—Annual Incentive Compensation" below,
- Granted equity awards, including performance-based awards, to each of the Named Executive Officers, other than Ms. Gonzalez, in connection with our initial public offering in April 2014. Ms. Gonzalez received an initial equity award in October 2014 in connection with her joining Sabre in September 2014,

- Adopted the Sabre Corporation 2014 Omnibus Incentive Compensation Plan (the "2014 Omnibus Plan"), our new equity incentive compensation plan, which is similar to the equity incentive compensation plans used by other newly-public companies,
- Adopted a stock ownership policy that includes an "exercise-and-hold" feature requiring executive officers to retain 50% of net shares received as the result of the exercise, vesting, or payment of any equity awards granted to him or her, until meeting the specified ownership level,
- Adopted an equity award grant policy for our executive officers and the non-employee members of the board of directors, and
- Entered into an employment agreement with Ms. Gonzalez, our new Executive Vice President and General Counsel.

Pay-for-Performance

Our executive compensation philosophy, which is embodied in the design and operation of our short-term and long-term incentive compensation plans, ensures that a substantial portion of the compensation for our executive officers, including the Named Executive Officers, is contingent on our ability to meet and exceed our annual and long-term financial plan objectives. Consequently, we believe that our executive compensation program creates commonality of interest between our executive officers and stockholders for long-term value creation. Our commitment to a "pay-for-performance" compensation philosophy includes:

- A substantial portion of our executive officers' target cash compensation opportunity is performance-based. For 2014, approximately 57% of the
 target cash compensation opportunity of our CEO, and approximately 44%, on average, of the target cash compensation opportunities of the other
 Named Executive Officers was contingent on our executive team meeting and exceeding the financial objectives set forth in our annual operating
 plan.
- The grant of performance-based restricted stock unit awards to our executive officers. For 2014, the shares of our common stock subject to these performance-based restricted stock unit awards will be earned if we achieve a pre-established revenue target level for 2014.
- While we strive to offer fully-competitive target total direct compensation opportunities to each of our executive officers to recognize the experience, industry expertise, and leadership that he or she brings to us, the actual amounts received or "realized" by each executive officer from his or her incentive compensation opportunities is highly dependent on the ability of our executive team to achieve strong financial results and meet key operational milestones over an extended period of time.

The compensation committee monitors our executive compensation program on a continuous basis, and updates and refines our executive compensation policies and practices as appropriate to enhance our compensation philosophy.

Executive Compensation Policies and Practices

We endeavor to maintain sound governance standards consistent with our executive compensation policies and practices. The compensation committee evaluates our executive compensation program on an ongoing basis to ensure that it is consistent with our short-term and long-term business objectives given the dynamic nature of the global economy and the market in which we compete for executive talent. Our executive compensation program includes the following policies and practices:

• *Independent Compensation Committee Advisors*. The compensation committee has engaged its own compensation consultant to assist with the review and enhancement of our executive compensation program in connection with our transition to a public reporting company. This consultant performs no other consulting or other services for us.

- Annual Executive Compensation Review. The compensation committee conducts an annual review of our executive compensation program, including a review of the competitive market for executive talent, and has developed a compensation peer group for use during its deliberations when evaluating the competitive market.
- Executive Compensation Policies and Practices. Our compensation philosophy and related corporate governance policies and practices are complemented by several specific compensation practices that are designed to align our executive compensation with long-term stockholder interests, including:
 - *Compensation At-Risk.* Our executive compensation program is designed so that a significant portion of compensation is "at risk" based on corporate performance, as well as equity-based to align the interests of our executive officers and stockholders,
 - **No Retirement Plans.** Except for the Sabre, Inc. Legacy Pension Plan (which was frozen to further benefit accruals as of December 31, 2005), we do not currently offer, nor do we have plans to provide, pension arrangements, defined benefit retirement plans, or nonqualified deferred compensation plans or arrangements to our executive officers,
 - *Nominal Perquisites*. We provide only limited perquisites and other personal benefits, which consist of financial planning and executive physical examinations, to certain of our executive officers,
 - **No Special Health or Welfare Benefits.** Our executive officers participate in broad-based company-sponsored health and welfare benefits programs on the same basis as our other full-time, salaried employees,
 - No Tax Reimbursements. We do not provide any tax reimbursement payments (including "gross-ups") on any perquisites or other
 personal benefits, other than standard relocation benefits, or on any severance or change-in-control payments or benefits,
 - "Double-Trigger" Change-in-Control Arrangements. All change-in-control payments and benefits are based on a "double-trigger" arrangement (that is, they require both a change-in-control plus a qualifying termination of employment before payments and benefits are paid),
 - Performance-Based Incentives. We use performance-based short-term and long-term incentives,
 - Multi-Year Vesting Requirements. The equity awards granted to our executive officers vest or are earned over multi-year periods, consistent with current market practice and our retention objectives,
 - No Stock Option Repricings. We prohibit the repricing of outstanding options to purchase our common stock without prior stockholder approval, and
 - Succession Planning. We review the risks associated with key executive officer positions to ensure adequate succession plans are in place.

This Compensation Discussion and Analysis describes the material elements of compensation for the Named Executive Officers for 2014 as determined by the compensation committee.

2014 Management Changes

In connection with changes to our Travelocity business, Mr. Sparks' employment with us terminated on April 28, 2014. In connection with his resignation, Mr. Sparks received a separation package, including certain payments and benefits pursuant to the terms and conditions of his employment agreement, accelerated vesting and settlement of certain outstanding incentive awards, and a cash retention payment. See "Potential Payments upon Termination or Change in Control—Post-Employment Compensation—Mr. Sparks' Post-Employment Compensation." Mr. Sparks did not participate in our 2014 annual cash incentive program or receive an equity award in 2014.

On September 22, 2014, Ms. Gonzalez joined us as our Executive Vice President and General Counsel and we entered into an employment agreement with her in connection with the commencement of employment.

Compensation Philosophy and Objectives

The philosophy underlying our executive compensation program is to provide an attractive, flexible, and effective total compensation opportunity to our executive officers, including the Named Executive Officers, tied to our corporate performance and aligned with the interests of our stockholders. Our objective is to recruit, motivate, and retain the caliber of executive officers necessary to deliver sustained high performance to our stockholders, customers, and other stakeholders.

Equally important, we view our compensation policies and practices as a means for communicating our goals and standards of conduct and performance and for motivating and rewarding employees in relation to their achievements. Overall, the same principles that govern the compensation of our executive officers also apply to the compensation of all our salaried employees. Within this framework, we observe the following principles:

- **Retain and hire top-caliber executive officers**: Executive officers should have base salaries and employee benefits that are market competitive and that permit us to hire and retain high-caliber individuals at all levels,
- *Pay for performance*: A significant portion of the target total direct compensation opportunities of our executive officers should vary with annual and long-term business performance and each individual's contribution to that performance, while the level of "at-risk" compensation should increase as the scope of the executive officer's responsibility increases,
- Reward long-term growth and profitability: Executive officers should be rewarded for achieving long-term results, and these rewards should be aligned with the interests of our stockholders,
- Tie compensation to performance of our core businesses: A significant portion of each executive officer's compensation should be tied to
 measures of performance of the business or businesses over which he or she has the greatest influence,
- Align compensation with stockholder interests: The interests of our executive officers should be linked with those of our stockholders through
 the risks and rewards of the ownership of shares of our common stock,
- Provide limited personal benefits: Perquisites and other personal benefits for our executive officers should be minimal and limited to items that serve a reasonable business purpose, and
- Reinforce succession planning process: The overall compensation program for our executive officers should reinforce our robust succession planning process.

We believe that our compensation philosophy, as reinforced by these principles, has been very effective in aligning our executive compensation with the creation of sustainable long-term stockholder value.

Compensation Mix

Our executive compensation program has been designed to reward strong performance. The program seeks to focus a significant portion of each executive officer's total direct compensation opportunity on annual and long-term incentives that depend upon our performance as a whole, as well as the performance of our individual businesses. Each executive officer, at either the time of the 2007 Acquisition by the Principal Stockholders, his or her initial employment, or his promotion to a more senior position, has been granted a significant stake in us in the form of an equity award to closely link his or her interests to those of our stockholders. These equity awards also seek to focus his or her efforts on the successful execution of our long-term strategic and financial objectives. Consequently, whether viewed on an annual basis or over their entire tenure with us, fixed compensation (in the form of base salary and benefits) has represented less than half of the target total direct

compensation opportunity of each current executive officer, including each Named Executive Officer, with the remainder delivered in the form of annual and long-term incentive compensation and performance bonuses.

Compensation-Setting Process

Role of the Compensation Committee

The compensation committee is responsible for overseeing our executive compensation program (including our executive compensation policies and practices), approving the compensation of our executive officers, including the Named Executive Officers, and administering our various employee stock plans.

Pursuant to its charter, the compensation committee has sole responsibility for reviewing and determining the compensation of our CEO at least annually, as well as for evaluating our CEO's performance in light of the corporate goals and objectives applicable to him. In reviewing our CEO's compensation each year and considering any potential adjustments, the compensation committee exercises its business judgment after taking into consideration several factors, including our financial results, his individual performance and strategic leadership, its understanding of competitive market data and practices, and his current total compensation and pay history.

In addition, each year the compensation committee reviews and determines the compensation of our other executive officers, including the other Named Executive Officers, as well as any employment agreements with our executive officers. In doing so, the compensation committee is responsible for ensuring that the compensation of our executive officers, including the Named Executive Officers, is consistent with our executive compensation philosophy and objectives.

Role of Executive Officers

The compensation committee receives support from our Human Resources Department in designing our executive compensation program and analyzing competitive market practices. Our CEO and CFO regularly participate in compensation committee meetings, providing management input on organizational structure, executive development, and financial analysis.

Our CEO evaluates the performance of each of our executive officers, including the other Named Executive Officers, against the annual objectives established by the compensation committee for the business or functional area for which such executive officer is responsible. Our CEO then reviews each executive officer's target total direct compensation opportunity, and based upon his or her target total direct compensation opportunity and his or her performance, proposes compensation adjustments for him or her, subject to review and approval by the compensation committee. Our CEO presents the details of each executive officer's target total direct compensation opportunity and performance to the compensation committee for its consideration and approval of the recommendations. Our CEO does not participate in the evaluation of his own performance.

In making executive compensation decisions, the compensation committee reviews a variety of information for each executive officer, including his or her current total compensation and pay history, his or her equity holdings, individual performance, and its understanding of competitive market data and practices for comparable positions. Neither our CEO nor our other executive officers are present when their specific compensation arrangements are discussed.

Role of Compensation Consultant

In fulfilling its duties and responsibilities, the compensation committee has the authority to engage the services of outside advisers, including compensation consultants. In 2014, the compensation committee engaged Compensia, Inc., a national compensation consulting firm, to assist it with compensation matters. A representative of Compensia attends regularly scheduled meetings of the compensation committee, responds to inquiries from members of the compensation committee, and provides his or her analysis with respect to these inquiries.

The nature and scope of services provided to the compensation committee by Compensia in 2014 were as follows:

- Assisted in the review and updating of our compensation peer group,
- Analyzed the executive compensation levels and practices of the companies in our compensation peer group,
- Provided advice with respect to compensation best practices and market trends for our executive officers and the members of our board of directors.
- Assessed our executive compensation risk profile and reported on this assessment,
- Analyzed the director compensation levels and practices of the companies in our compensation peer group, and
- Provided *ad hoc* advice and support following its engagement.

Compensia does not provide any services to us, other than the services provided to the compensation committee. The compensation committee has assessed the independence of Compensia taking into account, among other things, the factors set forth in Exchange Act Rule 10C-1 and the listing standards of NASDAQ, and has concluded that no conflict of interest exists with respect to the work that Compensia performs for the compensation committee.

Competitive Positioning

Periodically, the compensation committee reviews competitive market data for comparable executive positions in the market as one factor for determining the structure of our executive compensation program and establishing target compensation levels for our executive officers, including the Named Executive Officers.

The compensation committee, with the assistance of Compensia, has developed a compensation peer group based on an evaluation of companies that it believed were comparable to us with respect to operations, industry segment, revenue level, and enterprise value as a reference source in its executive compensation deliberations. This compensation peer group, which is used by the compensation committee as a reference in the course of its executive compensation deliberations, consists of the following companies:

Akamai Technologies, Inc. Alliance Data Systems Corp. Broadridge Financial Solutions, Inc. Citrix Systems, Inc. Equinix, Inc. Fisery, Inc. Gartner, Inc. Global Payments, Inc.
Nuance Communications, Inc.
Synopsys, Inc.
Total System Services, Inc.
Vantiv, Inc.
Verisk Analytics, Inc.

The companies in the compensation peer group are U.S.-based global companies in the technology sector, and, therefore, are representative of the companies with which we compete for executive talent. In addition, these companies have similar revenue levels (generally, 0.5x to 2.0x our revenue level), enterprise values (generally, 0.5x to 3.0x our enterprise value), and revenue and operating profitability growth rates. Compensation peer group comparison data are collected from publicly-available information contained in the SEC filings of the compensation peer group companies, as well as from the Radford Global Technology Survey. The Radford survey provides market data and other information related to trends and competitive practices in executive compensation.

The competitive market data described above have not been and will not be used by the compensation committee in isolation but rather serve as one point of reference in its deliberations on executive compensation. The compensation committee uses the competitive market data as a guide when making decisions about total direct compensation, as well as individual elements of compensation; however, the compensation committee does not formally benchmark our executive officers' compensation against this data. While market competitiveness is important, it is not the only factor we consider when establishing compensation opportunities of our executive officers. Actual compensation decisions also depend upon the consideration of other factors that the compensation committee considers relevant, such as the financial and operational performance of our businesses, individual performance, specific retention concerns, and internal equity.

Compensation-Related Risk Assessment

The compensation committee considers potential risks when reviewing and approving the various elements of our executive compensation program. In evaluating each element of our executive compensation program, the compensation committee assesses the element to ensure that it does not encourage our executive officers to take excessive or unnecessary risks or to engage in decision-making that promotes short-term results at the expense of our long-term interests. In addition, we have designed our executive compensation program, including our incentive compensation plans, with specific features to address potential risks while rewarding our executive officers for achieving financial and strategic objectives through prudent business judgment and appropriate risk taking. Further, the following policies and practices have been incorporated into our executive compensation program:

- **Balanced Mix of Compensation Components**: The target compensation mix for our executive officers is composed of base salary, annual cash incentive compensation, and long-term incentive compensation in the form of equity awards, including performance-based awards, which provides a compensation mix that is not overly weighted toward short-term cash incentives.
- Minimum Performance Measure Threshold: Our annual cash incentive compensation plan, which encourages focus on the achievement of
 corporate and individual performance objectives for our overall benefit, does not pay out unless pre-established target levels for one or more
 financial measures are met.
- Long-Term Incentive Compensation Vesting: Our long-term incentives are equity-based, with four-year or five-year vesting to complement our
 annual cash incentive compensation plan, and include restricted stock unit awards that vest only upon meeting certain performance goals.
- Capped Incentive Awards: Awards under the annual cash incentive compensation plan are capped at 200% of the target award level.

Compensation Elements

Our executive compensation program is designed around the concept of total direct compensation, and consists of the following principal elements:

- Base salary,
- Annual incentive compensation in the form of cash bonuses,
- Long-term incentive compensation in the form of equity awards,
- Health, welfare, and other employee benefits, and
- Post-employment compensation.

In setting the appropriate level of total direct compensation, the compensation committee seeks to establish each compensation element at a level that is both competitive and attractive for motivating top executive talent, while also keeping the overall compensation levels aligned with stockholder interests and job responsibilities. These compensation elements are structured to motivate our executive officers and to align their financial interests with those of our stockholders.

Base Salary

We believe that a competitive base salary is essential in attracting and retaining key executive talent. Historically, the compensation committee has reviewed the base salaries of our executive officers, including the Named Executive Officers, on an annual basis or as needed to address changes in job title, a promotion, assumption of additional job responsibilities, or other unique circumstances.

In evaluating the base salaries of our executive officers, the compensation committee considers several factors, including our financial performance, his or her contribution towards meeting our financial objectives, his or her qualifications, knowledge, experience, tenure, and scope of responsibilities, his or her past performance as against individual goals, his or her future potential, competitive market practices, our desired compensation position with respect to the competitive market, and internal equity.

2014 Base Salary Decisions

In January 2014, the compensation committee reviewed the base salaries of the Named Executive Officers and increased Mr. Webb's base salary effective in February 2014, based upon a review of his position, duties and competitive market data. Other than this change, the compensation committee made no changes to the Named Executive Officers' base salaries at that time. Following our initial public offering, the compensation committee reviewed the base salaries again in June 2014, and increased Messrs. Klein's and Simonson's and Ms. Kerr's base salaries, based upon a review of their positions, duties and competitive market data, effective August 2014.

The base salaries paid to the Named Executive Officers during 2014 are set forth in the "2014 Summary Compensation Table" below.

Annual Incentive Compensation

We use annual incentive compensation to support and encourage the achievement of our specific annual corporate and business segment goals as reflected in our annual operating plan. Each year, our executive officers at the level of senior vice president or above are eligible to receive annual cash bonuses under our EIP.

Typically, at the beginning of the fiscal year the compensation committee approves the terms and conditions of the EIP for the year, including the selection of one or more performance measures as the basis for determining the funding of annual cash bonuses for the year. Subject to available funding, the EIP provides cash bonuses based upon our achievement as measured against the pre-established target levels for these performance measures.

Target Annual Cash Bonus Opportunities

For purposes of the 2014 EIP, the target annual cash bonus opportunity for each of our eligible executive officers, including the Named Executive Officers, was expressed as a percentage of his or her base salary paid during 2014, subject to a maximum annual cash bonus opportunity as specified for each executive officer (which was 200% of his or her target annual cash bonus opportunity). The target annual cash bonus opportunities of the current Named Executive Officers for 2014 were as follows:

	2014
	Target Cash
	Bonus
	Opportunity
	(as a percentage
Named Executive Officer(1)	of base salary)
Mr. Klein	125%/150%(2)
Mr. Simonson	80%
Ms. Gonzalez	80%
Ms. Kerr	80%
Mr. Webb	80%

- (1) Mr. Sparks did not participate in the 2014 EIP.
- (2) Through August 10, 2014, Mr. Klein's target annual cash bonus opportunity was equal to 125% of his then-current base salary. Effective as of August 11, 2014, his target annual cash bonus opportunity was increased to 150% of his adjusted annual base salary for the remainder of 2014, based on a review of market data. As a result, on a blended basis, his target annual cash bonus opportunity for 2014 was 135% of his actual base salary for the year.

The target annual cash bonus opportunities were established by the compensation committee based on its consideration of several factors, including each eligible executive officer's qualifications, knowledge, experience, tenure, and scope of responsibilities, his or her past performance, his or her future potential, competitive market practices, our desired compensation position with respect to the competitive market, and internal equity.

Corporate Performance Measure

For purposes of the 2014 EIP, the compensation committee selected EBITDA as the sole performance measure. The compensation committee believed this measure continued to be the best indicator of both corporate and business segment profitability and that overall profitability would best position us for a successful re-entry into the public marketplace.

For purposes of the 2014 EIP, EBITDA was adjusted to exclude the following items: goodwill impairments, prior period non-cash adjustments, and one-time costs associated with specific business enhancement initiatives. Our board of directors approved these adjustments to better reflect the efforts and performance of our executive officers in relation to the current year's business performance, as well as to encourage them to make decisions that improve the potential for future growth without being penalized for the short-term investment required to achieve that growth. In addition to these adjustments, for purposes of the 2014 EIP, EBITDA was calculated before making allowance for the amounts payable pursuant to our annual incentive compensation plan for employees at the level below senior vice president, the Sabre Corporation Variable Compensation Plan ("Adjusted Pre-VCP/EIP EBITDA").

Bonus Formula

For our executive officers with company-wide responsibility, the Adjusted Pre-VCP/EIP EBITDA performance measure was based entirely on consolidated Adjusted Pre-VCP/EIP EBITDA. For our executive officers with business segment responsibilities, the Adjusted Pre-VCP/EIP EBITDA performance measure was based in part on business segment Adjusted Pre-VCP/EIP EBITDA (weighted 50%) and in part on consolidated Adjusted Pre-VCP/EIP EBITDA (weighted 50%). The compensation committee determined that these weightings provided an appropriate balance to foster company teamwork while at the same time providing "line-of-sight" accountability for business segment results.

Our Adjusted Pre-VCP/EIP EBITDA target level for Sabre as a whole for purposes of the 2014 EIP was \$900 million.

The actual cash bonus payments for the Named Executive Officers (other than Mr. Webb) were to be based on our consolidated financial results and, in the case of Mr. Webb, were to be based on our consolidated financial results and those of his individual business unit.

The funding of the annual bonus pool with respect to the Adjusted Pre-VCP/EIP EBITDA performance measure varied according to each Named Executive Officer's area of responsibility as follows:

• *Corporate*: For Messrs. Klein and Simonson and Ms. Gonzalez and Ms. Kerr, the Named Executive Officers with company-wide responsibility, funding began upon achievement of 90% of the target

performance level with maximum funding (200% of target funding) upon the achievement of 123% of the target performance level. Funding levels decreased at a more moderate rate between 100% to 95% of target performance achievement and at a more severe rate between 95% to 90% of target performance achievement. If 90% or less of the target performance level is achieved, the annual bonus pool will not be funded.

• **Business Unit:** For Mr. Webb, who is responsible for our Travel Network business, 50% of the funding is the same as the company-wide responsibility funding formula, and 50% of the funding began upon achieving 90% of the target performance level with a maximum funding (200% of target funding) upon achievement of 123% of the target Travel Network performance level. Funding levels decreased at a more moderate rate between 100% to 95% of target performance achievement and at a more severe rate between 95% to 90% of target performance achievement. If 90% or less of the target performance level is achieved, the annual bonus pool will not be funded.

The compensation committee believed that these formulas provided a fair value sharing between our stockholders and the Named Executive Officers.

For purposes of the 2014 EIP, the compensation committee reserved the discretion to adjust the amount of the actual cash bonus payments to be received by any Named Executive Officer.

2014 Annual Cash Bonus Decisions

The compensation committee will approve the cash bonus payments under the 2014 EIP at its meeting in February 2015. The estimated ranges for the cash bonus payments under the 2014 EIP for the Named Executive Officers are set forth below.

Named Executive Officer	2014 EIP Bonus Estimated Ranges
Mr. Klein	\$800,000 to \$1,200,000
Mr. Simonson	\$340,000 to \$500,000
Ms. Gonzalez	\$70,000 to \$120,000
Ms. Kerr	\$280,000 to \$440,000
Mr. Webb	\$250,000 to \$370,000

While the amounts payable to our Named Executive Officers pursuant to the EIP for 2014 are expected to fall within these estimated ranges, they may fall outside these estimated ranges.

Long-Term Incentive Compensation

We use long-term incentive compensation in the form of equity awards as the principal element of our executive compensation program to align the financial interests of our executive officers, including the Named Executive Officers, with those of our stockholders. Upon the 2007 Acquisition, we sought to retain top executive talent and drive long-term stockholder value creation through the use of equity-based long-term incentive compensation.

In determining the value of the long-term incentive compensation opportunities for our executive officers, the compensation committee considers several factors, including our financial performance, the executive officer's contribution towards meeting our financial objectives, his or her qualifications, knowledge, experience, tenure, and scope of responsibilities, his or her past performance as against individual goals, his or her future potential, his or her current equity position (including the value of any unvested equity awards), competitive market practices, our desired compensation position with respect to the competitive market, and internal equity.

The compensation committee makes annual long-term incentive compensation awards to our executive officers, including the Named Executive Officers, using a "portfolio" mix of time-based and performance-based equity awards. We believe this approach aligns the interests of our executive officers and stockholders, aids in attracting and retaining talent by conforming more closely to the practices among members of our peer group, and further mitigates excessive risk incentives by ensuring that we provide incentive compensation with diversified performance measures.

2014 Equity Awards

During 2014, the compensation committee granted equity awards to each of the Named Executive Officers, other than Ms. Gonzalez, in connection with our initial public offering in April 2014. For 2014, the compensation committee set the long-term equity incentive compensation award value for each Named Executive Officer (other than Ms. Gonzalez) after reviewing their position, duties, performance, competitive market data, and the recommendations of our CEO (except with respect to his own award). This award value was then divided into two separate grants, consisting of:

- performance-based restricted stock units (75% of the target grant date value for long-term equity incentive compensation), and
- stock options (25% of the target grant date value for long-term equity incentive compensation).

Ms. Gonzalez was granted an equity award in connection with her initial employment with us. For Ms. Gonzalez's initial equity award, the award value was divided into two separate grants consisting of time-based restricted stock units and stock options, each of which constituted 50% of her target grant date value for long-term incentive compensation.

For a description of these equity awards, see "—Employment Agreements" and the "2014 Summary Compensation Table" and the "2014 Grants of Plan-Based Awards Table" below.

Travelocity Equity Awards

On March 23, 2010, our board of directors granted Mr. Klein an option to purchase 350,000 common units of Travelocity.com LLC with an exercise price equal to the fair market value of such units on the date of grant.

On April 25, 2011 our board of directors granted Mr. Sparks a restricted stock award, which was fully vested at the time of his departure, and tandem stock appreciation rights (SARs), which were cancelled in May 2012. On May 15, 2012, our board of directors granted Mr. Sparks 2,931,035 tandem SARs each in units of Travelocity.com LLC and Travelocity Holdings, Inc., which could be settled in cash or shares of our common stock, in the good faith discretion of our board of directors. On November 1, 2012, our board of directors granted Mr. Sparks a restricted stock unit award based on an aggregate value of up to \$3,000,000, to vest over six tranches in increasing amounts by tranche, with final vesting on June 15, 2015. For each of the first three tranches, Mr. Sparks agreed to surrender a portion of his SARs granted during 2012. Mr. Sparks received the first four tranches, cash value of \$1,840,000, settled in shares of our common stock, and the remaining two tranches were forfeited by Mr. Sparks upon his departure. The remaining Travelocity SARs that had not been surrendered by Mr. Sparks were cancelled at the time of our initial public offering in April 2014, when we cancelled these equity grants. At the time the grants were cancelled, there was no value associated with the awards or the underlying equity.

In April 2014, we cancelled, for no consideration, all outstanding stock-based awards issued under the Travelocity.com LLC Stock Option Grant Agreements, the Travelocity Equity 2012 Plan and the Sovereign Holdings, Inc. Amended and Restated Stock Incentive Plan for Travelocity's CEO—Stock Settled SARs with Respect to Travelocity Equity; terminated all related plans and award agreements; and recorded an aggregate stock compensation expense, including that associated with the cancellation of Messrs. Klein's and Sparks' Travelocity equity awards, of \$6,949,507, representing the remaining unrecognized compensation expense of all the Travelocity equity awards at the cancellation date.

Omnibus Equity Compensation Plan

In connection with our initial public offering, our board of directors adopted the 2014 Omnibus Plan. All equity-based awards granted on or after the initial public offering will be granted under the 2014 Omnibus Plan.

Health, Welfare, and Other Employee Benefits

We have established a tax-qualified Section 401(k) retirement plan for all employees who satisfy certain eligibility requirements, including requirements relating to age and length of service. We currently match contributions made to the plan by our employees, including our executive officers, up to 6% of their eligible compensation. We intend for the plan to qualify under Section 401(a) of the Internal Revenue Code (the "Code") so that contributions by employees to the plan, and income earned on plan contributions, are not taxable to employees until withdrawn from the plan.

In addition, we provide other benefits to our executive officers, including the Named Executive Officers, on the same basis as all of our full-time employees. These benefits include medical, dental, and vision benefits, medical and dependent care flexible spending accounts, short-term and long-term disability insurance, accidental death and dismemberment insurance, and basic life insurance coverage.

We design our employee benefits programs to be affordable and competitive in relation to the market, as well as compliant with applicable laws and practices. We adjust our employee benefits programs as needed based upon regular monitoring of applicable laws and practices and the competitive market.

Perquisites and Other Personal Benefits

Currently, we do not view perquisites or other personal benefits as a significant component of our executive compensation program. Accordingly, we provide perquisites and other personal benefits to our executive officers in limited situations where we believe it is appropriate to assist an individual in the performance of his or her duties, to make our executive officers more efficient and effective, and for recruitment and retention purposes. For example, each of our executive officers is eligible to receive financial planning benefits, subject to an annual allowance of up to \$10,000 per year for our Chief Executive Officer and up to \$5,000 per year for the other Named Executive Officers. In addition, our executive officers are eligible to participate in our annual physical program. This program provides for an annual executive physical up to an amount of \$5,000. The compensation committee believes that these personal benefits are a reasonable component of our overall executive compensation program and are consistent with market practices.

In the future, we may provide perquisites or other personal benefits in limited circumstances, such as where we believe it is appropriate to assist an individual executive officer in the performance of his or her duties, to make our executive officers more efficient and effective, and for recruitment, motivation, or retention purposes. All future practices with respect to perquisites or other personal benefits will be approved and subject to periodic review by the compensation committee.

Employment Agreements

We have entered into a written employment agreement with each of the Named Executive Officers. We believe that these employment agreements were necessary to induce these individuals to forego other employment opportunities or leave their current employer for the uncertainty of a demanding position in a new and unfamiliar organization.

In filling these executive positions, our board of directors or the compensation committee, as applicable, was aware that it would be necessary to recruit candidates with the requisite experience and skills to manage a growing business in a dynamic and ever-changing industry. Accordingly, it recognized that it would need to develop competitive compensation packages to attract qualified candidates in a highly-competitive labor market. At the same time, our board of directors or the compensation committee, as applicable, was sensitive to the need to integrate new executive officers into the executive compensation structure that it was seeking to develop, balancing both competitive and internal equity considerations.

For a description of the employment agreements of the Named Executive Officers, see "—Employment Agreements" below.

Post-Employment Compensation

Each of the written employment agreements with the Named Executive Officers, as described in "—Employment Agreements" below, provides them with the opportunity to receive various payments and benefits in the event of an involuntary termination of employment under certain specified circumstances, including an involuntary termination of employment in connection with a change in control of Sabre.

We provide these arrangements to encourage the Named Executive Officers to work at a dynamic and rapidly growing business where their long-term compensation largely depends on future stock price appreciation. Specifically, the arrangements are intended to mitigate a potential disincentive for the Named Executive Officers when they are evaluating a potential acquisition of us, particularly when their services may not be required by the acquiring entity. In such a situation, we believe that these arrangements are necessary to encourage retention of the Named Executive Officers through the conclusion of the transaction, and to ensure a smooth management transition. These arrangements have been drafted to provide each of the Named Executive Officers with consistent treatment that is competitive with current market practices. We believe that the level of benefits provided under these various agreements is in line with market practice and help us to attract and retain key talent.

For a detailed description of the post-employment compensation arrangements of the Named Executive Officers, see "—Potential Payments upon Termination or Change in Control" below.

Other Compensation Policies

In 2014, we adopted several policies that we believe are important components of a public-company executive compensation program.

Stock Ownership Policy

In June 2014, we adopted a stock ownership policy for our executive officers and the non-employee members of our board of directors. Under this policy, the individuals who have been designated as an executive officer or Senior Vice President of Sabre are required to own that number of shares of our common stock with a value equal to a specified multiple of their annual base salary divided by the volume-weighted average price of our common stock on the trading day immediately preceding April 1st of each year. As adopted, these base salary multiples are as follows:

Position	Market Value of Stock That Must be Owned (As a Multiple of Base Salary)
Chief Executive Officer	Five
Executive Vice Presidents	Three
Senior Vice Presidents	Two

Shares of our common stock that count towards satisfaction of the guidelines include shares beneficially owned by the individual or immediate family members, shares held in trust for the benefit of the individual or immediate family members, vested shares of restricted stock, vested restricted stock units that have been settled in stock, and shares acquired as a result of the exercise of vested stock options. Unvested restricted stock awards or restricted stock unit awards, and unexercised stock options do not count towards satisfaction of the guidelines.

In addition, until such time as an executive officer has met his or her specified ownership level, he or she is required to retain an amount equal to 50% of the net shares of Sabre common stock (i.e., shares remaining after the payment of the exercise price or the tax withholding obligations with respect to an equity award) received as the result of the exercise, vesting, or payment of any equity awards granted to him or her.

In the case of the non-employee members of our board of directors, each individual is required to own that number of shares of our common stock with a market value equal to five times his or her annual retainer divided by the volume-weighted average price of our common stock on the trading day immediately preceding April 1st of each year.

Our executive officers and the non-employee members of our board of directors are required to meet these ownership requirements within five years of the later of (i) the effective date of our initial public offering or (ii) becoming an executive officer or non-employee member of our board of directors, as applicable.

Although the stock ownership policy was adopted in 2014, several of our executive officers have significant stock ownership in us. Some of this stock was purchased by these executive officers in March 2007 in conjunction with our becoming a privately-held entity. Other executive officers have received significant equity awards in connection with joining us. The compensation committee believes that this stock ownership aligns the financial interests of our executive officers with those of our stockholders.

Compensation Recovery Policy

Currently, we have not implemented a policy regarding retroactive adjustments to any cash or equity-based incentive compensation paid to our executive officers and other employees where the payments were predicated upon the achievement of financial results that were subsequently the subject of a financial restatement. We intend to adopt a general compensation recovery ("clawback") policy covering our annual and long-term incentive award plans and arrangements once the SEC adopts final rules implementing the requirement of Section 954 of the Dodd-Frank Act.

Derivatives Trading and Hedging and Pledging Policies

In connection with our initial public offering, we adopted a general insider trading policy that provides that no executive officer or member of our board of directors may acquire, sell, or trade in any interest or position relating to the future price of our securities, such as a put option, a call option or a short sale (including a short sale "against the box"), or, without our prior consent, engage in hedging transactions (including "cashless collars"). Similarly, our policy generally prohibits our executive officers and members of our board of directors from pledging any of their shares of our common stock as collateral for a loan or other financial arrangement.

Equity Award Grant Policy

In October 2014, we adopted a formal policy for the timing of equity awards. The policy provides that our annual grant pool is approved at a meeting of our compensation committee held in the first quarter of each fiscal year and grants are made on the fifteenth day of the third month of our fiscal year or if such day is not a business day, the first business day immediately preceding such day. Under our equity grant policy all grants to our executive officers must be made by the compensation committee. Grants to newly elected non-employee directors will be made on the date of the board meeting at which the new director is elected. If the specified grant date falls on a non-business day, the grant date will be the first business day immediately preceding that day.

Tax and Accounting Considerations

Deductibility of Compensation

Section 162(m) of the Code generally disallows public companies a tax deduction for federal income tax purposes of remuneration in excess of \$1 million paid to the CEO and each of the three other most highly-compensated executive officers (other than the chief financial officer) in any taxable year. Generally, remuneration in excess of \$1 million may only be deducted if it is "performance-based compensation" within the meaning of the Code. In this regard, the compensation income realized upon the exercise of stock options granted under a stockholder-approved stock option plan generally will be deductible so long as the options are granted by a committee whose members are non-employee directors and certain other conditions are satisfied.

As we only became publicly-traded as of April 17, 2014, the compensation committee has not in recent years taken the deductibility limit imposed by Section 162(m) into consideration in setting compensation for our

executive officers. In approving the amount and form of compensation for our executive officers in the future, however, the compensation committee will consider all elements of the cost to us of providing such compensation, including the potential impact of Section 162(m). Further, as a newly public company, we intend to rely upon certain transition relief under Section 162(m).

Nonetheless, the compensation committee believes that, in establishing the cash and equity incentive compensation plans and arrangements for our executive officers, the potential deductibility of the compensation payable under those plans and arrangements should be only one of a number of relevant factors taken into consideration, and not the sole governing factor. For that reason, the compensation committee may deem it appropriate to provide one or more executive officers with the opportunity to earn incentive compensation, whether through cash incentive awards tied to our financial performance or equity incentive awards tied to the executive officer's continued service, which may be in excess of the amount deductible by reason of Section 162(m) or other provisions of the Code. Further, the compensation committee reserves the discretion, in its judgment, to approve, from time to time, compensation arrangements that may not be tax deductible for us, such as base salary and equity awards with time-based vesting requirements, or which do not comply with an exemption from the deductibility limit when it believes that such arrangements are appropriate to attract and retain executive talent.

The compensation committee believes it is important to maintain cash and equity incentive compensation at the requisite level to attract and retain the individuals essential to our financial success, even if all or part of that compensation may not be deductible by reason of the Section 162(m) limitation.

"Golden Parachute" Payments

Sections 280G and 4999 of the Code provide that executive officers and directors who hold significant equity interests and certain other service providers may be subject to an excise tax if they receive payments or benefits in connection with a change in control of us that exceeds certain prescribed limits, and that we, or a successor, may forfeit a deduction on the amounts subject to this additional tax. We did not provide any executive officer, including any Named Executive Officer, with a "gross-up" or other reimbursement payment for any tax liability that he or she might owe as a result of the application of Sections 280G or 4999 during 2014 and we have not agreed and are not otherwise obligated to provide any Named Executive Officer with such a "gross-up" or other reimbursement.

Accounting for Stock-Based Compensation

We follow Financial Accounting Standard Board Accounting Standards Codification Topic 718 ("ASC Topic 718"), for our stock-based compensation awards. ASC Topic 718 requires companies to measure the compensation expense for all share-based payment awards made to employees and directors, including stock options, based on the grant date "fair value" of these awards. This calculation is performed for accounting purposes and reported in the compensation tables below, even though our executive officers may never realize any value from their awards. ASC Topic 718 also requires companies to recognize the compensation cost of their stock-based compensation awards in their income statements over the period that an executive officer is required to render service in exchange for the option or other award.

2014 Summary Compensation Table

The following table sets forth the compensation paid to, received by, or earned during fiscal years 2014 and 2013 by the Named Executive Officers:

Name and Principal Position	Fiscal Year	Salary (\$)	Bonus (\$)(1)	Stock Awards (\$)(2)	Option Awards (\$)(2)	Non- Equity Incentive Plan Compen- sation (\$)(3)	Change in Pension Value and Non- qualified Deferred Compen- sation Earnings(4)	All Other Compensation (\$)(5)	Total (\$)
Tom Klein President and CEO	2014 2013	\$907,692 \$711,923		\$3,825,008 \$1,968,206	\$1,274,999 \$1,729,168	\$ \$ 682,757	\$ 45,100 —	\$ 24,114 \$ 27,258	\$ 6,076,913 \$ 5,119,312
Richard Simonson Executive Vice President and Chief Financial Officer	2014 2013	\$611,538 \$484,615	\$ 182,708	\$ 974,996 \$2,991,000	\$ 325,001 \$2,010,000	\$ \$ 337,292	_	\$ 23,830 \$ 283,266	\$ 1,935,365 \$ 6,288,881
Rachel Gonzalez Executive Vice President and General Counsel(6)	2014	\$125,192	\$ 50,000	\$ 850,007	\$ 849,999	\$	_	\$ 1,156	\$ 1,876,354
Deborah Kerr Executive Vice President and Chief Product and Technology Officer	2014 2013	\$526,923 \$403,846	\$ 243,923	\$ 862,506 \$1,994,000	\$ 287,501 \$2,010,000	\$ \$ 281,077	Ξ	\$ 11,582 \$ 258,158	\$ 1,688,512 \$ 5,191,004
Gregory Webb Executive Vice President and President, Travel Network	2014	\$490,769	_	\$ 787,496	\$ 262,501	\$	\$ 1,500	\$ 14,263	\$ 1,556,529
Carl Sparks Former Executive Vice President and President and CEO, Travelocity(7)	2014 2013	\$198,462 \$600,000	\$1,500,000 —	\$ 41,053(8) —	_	\$ 148,800	_	\$ 737,039 \$ 28,884	\$ 2,476,554 \$ 777,684

The amounts reported in the "Bonus" column for 2014 represent a sign-on bonus paid in 2014 to Ms. Gonzalez (\$50,000) and a retention payment paid in 2014 to Mr. Sparks (\$1,500,000).

The amounts reported in the "Bonus" column for 2014 represent a sign-on bonus paid in 2014 to Ms. Gonzalez (\$50,000) and a retention payment paid in 2014 to Mr. Sparks (\$1,500,000). The amounts reported in the "Stock Awards" and "Option Awards" columns represent the aggregate grant date fair value of the stock-based awards granted to the Named Executive Officers during the periods presented, as computed in accordance with ASC Topic 718, disregarding the impact of estimated forfeitures. The grant date fair value of the stock options and restricted stock unit awards granted in 2014 is based on the grant date volume-weighted average price of our common stock as quoted by the NASDAQ Global Select Market exchange. The weighted-average assumptions used in calculating the grant date fair value of the 2014 stock options reported in the Option Awards column are the following: (i) exercise price of \$16.82, (ii) risk-free interest rate of 1.96%, (iii) expected life in years of 6.11, (iv) implied volatility of 33.3% and (v) dividend yield of 2.15%. The assumptions used in calculating the grant date fair value of the stock options and stock awards granted in 2013 are set forth in "Management's Discussion and Analysis of Financial Condition and Results of Operations—Critical Accounting Policies— Equity-Based Compensation." Note that the amounts reported in these columns reflect the accounting cost for these stock-based awards, and do not correspond to the actual economic value that may be received by the Named Executive Officers from these awards.

The amounts reported in the "Non-Equity Incentive Plan Compensation" column represent the amounts payable pursuant to the EIP for 2014 are expected to be determined in early February 2015. For the estimated ranges that may be payable to our Named Executive Officers pursuant to the EIP for 2014, see "—Compensation Elements—Annual Incentive Compensation —2014 Annual Cash Bonus Decisions." The amounts payable pursuant to the EIP for 2014 are expected to fall within these estimated ra

The amounts reported in the "All Other Compensation" column are described in more detail in the following table. The amounts reported for perquisites and other benefits represent the actual cost incurred by us in providing these benefits to the indicated Named Executive Officer.

Name	Year	Ter Ins	roup m Life urance miums	(Men	ountry Club obership ues(a)	Pl Ex	ecutive hysical xamin- ation	P	nancial lanning ervices	F	Relocation	40 N	Section 1(k) Plan Iatching ntribution	Post-Emp Comper Payme	ısation	Total
Mr. Klein	2014 2013	\$ \$	599 713	\$	3,058	\$ \$	3,277	\$ \$	7,915 4,910	_		\$ \$	15,600 15,300			\$ 24,114 \$ 27,258
Mr. Simonson	2014 2013	\$ \$	404 579		_	\$ \$	2,826 3,697	\$ \$	5,000 5,000	\$	 258,690(c)	\$ \$	15,600 15,300		_	\$ 23,830 \$283,266
Ms. Gonzalez	2014	\$	83		_		_		_		_	\$	1,073		_	\$ 1,156
Ms. Kerr	2014 2013	\$ \$	348 508		_	\$	3,434		_	\$	250,000(d)	\$ \$	7,800 7,650		_	\$ 11,582 \$258,158
Mr. Webb	2014	\$	324		_	\$	3,539		_		_	\$	10,400		_	\$ 14,263
Mr. Sparks	2014 2013	\$ \$	131 792		_	\$	 2,792	\$ \$	5,000 10,000		_	\$ \$	11,908 15,300	\$	720,000	\$737,039 \$ 28,884

Historically, we paid the dues for a country club membership for certain executive officers, including Mr. Klein. In connection with his promotion to serve as our President and CEO, Mr. Klein relinquished his membership in September 2013. We did not have any of these arrangements for any other executive officer during 2013 or 2014. (a)

The amounts reported in this column represent post-employment compensation payments and benefits provided to Mr. Sparks.

In connection with his joining us as our Executive Vice President and Chief Financial Officer, we paid a relocation company the reported amount for the costs associated with Mr. Simonson's relocation to Dallas, Texas. In 2013, Mr. Simonson's relocation benefit totaled \$258,690, which includes a tax gross up by us of \$62,015 for all applicable taxes relating

to such benefit.

In connection with her joining us as our Executive Vice President and Chief Product and Technology Officer, and pursuant to the terms and conditions of her employment agreement, we paid Ms. Kerr the reported amount to reimburse her for the costs associated with her relocation to Dallas, Texas. (d)

Ms. Gonzalez joined us as our Executive Vice President and General Counsel on September 22, 2014.
Mr. Sparks stepped down from his position as our Executive Vice President and President and CEO, Travelocity on April 28, 2014.
Represents the incremental charge related to the acceleration of the vesting of Mr. Sparks' restricted stock unit award from June 15, 2014 to April 28, 2014.

2014 Grants of Plan-Based Awards Table

The following table sets forth, for each of the Named Executive Officers, the plan-based awards granted to him or her during 2014.

Name	Grant Date	Approval Date(1)	Estimated Possible Payouts Under Non- Equity Incentive Plan Awards (Target) (\$)(2)	Poss Ui Equ Pla	Estimated sible Payouts nder Non- ity Incentive an Awards kimum) (\$)(2)	Estimated Future Payouts Under Equity Incentive Plan Awards (#)(3)	All Other Option Awards: Number of Securities Underlying Options (#)(4)	Exercise or Base Price of Option Awards (\$/sh)	Grant Date Fair Value of Stock and Option Awards (\$)(5)
Mr. Klein	04/17/2014 04/17/2014	03/24/2014 03/24/2014	\$ 1,223,114	\$	2,446,228	229,317	263,975	\$ 16.68	\$1,274,999 \$3,825,008
Mr. Simonson	04/17/2014 04/17/2014	03/24/2014 03/24/2014	\$ 489,231	\$	978,461	58,453	67,288	\$ 16.68	\$ 325,001 \$ 974,996
Ms. Gonzalez	10/15/2014 10/15/2014	08/25/2014 08/25/2014	\$ 100,154	\$	200,308	55,339	230,978	\$ 15.36	\$ 849,999 \$ 850,007
Ms. Kerr	04/17/2014 04/17/2014	03/24/2014 03/24/2014	\$ 421,538	\$	843,077	51,709	59,524	\$ 16.68	\$ 287,501 \$ 862,506
Mr. Webb	04/17/2014 04/17/2014	03/24/2014 03/24/2014	\$ 392,615	\$	785,231	47,212	54,348	\$ 16.68	\$ 262,501 \$ 787,496
Mr. Sparks	_	_	_		_	_	_	_	_

⁽¹⁾ Date of compensation committee approval of grants for Messrs. Klein, Simonson and Webb and Ms. Gonzalez and Ms. Kerr.

⁽²⁾ The amounts reported reflect the target and maximum annual cash bonus opportunities payable to the Named Executive Officer under the 2014 EIP. For each of the Named Executive Officers, funding of these non-equity incentive plan awards began upon achievement of 90% of the target performance level with maximum funding (200% of target funding) upon the achievement of 123% of the target performance level.

⁽³⁾ The performance-based restricted stock unit awards granted on April 17, 2014 under the 2014 Omnibus Plan to Messrs. Klein, Simonson and Webb and Ms. Kerr vest as to 25% of the shares of our common stock subject to each such award on March 15 in each of calendar years 2015, 2016, 2017, and 2018, with the total number of units eligible to vest being a minimum of 50% and a maximum of 100%, contingent upon our achievement of a 90% or greater of the revenue target level established for 2014 as determined by our board of directors, consistent with the annual business plan for such fiscal year, subject to each Named Executive Officer's continued employment through each such vesting date. The restricted stock unit award granted effective October 15, 2014 under the 2014 Omnibus Plan to Ms. Gonzalez as part of her employment agreement vests as to 25% of the shares of our common stock on October 15 in each of calendar years 2015, 2016, 2017 and 2018, subject to her continued employment through each vesting date.

⁽⁴⁾ All options to purchase shares of our common stock granted to the Named Executive Officers in 2014 were granted under our 2014 Omnibus Plan and are subject to time-based vesting conditions. Each of these options has an exercise price equal to the fair market value of the shares of our common stock on the date of grant and a term of 10 years. With respect to the options granted on April 17, 2014, 25% of the shares of our common stock subject to each such option vests on March 15, 2015 and as to 6.25% of such shares at the end of each successive three-month period thereafter, subject to the Named Executive Officer's continued

employment through each vesting date. The option granted effective October 15, 2014 under the 2014 Omnibus Plan to Ms. Gonzalez as part of her employment agreement vests as to 25% of the shares of our common stock subject to each such option on the first anniversary of the date of grant and as to 6.25% of such shares at the end of each successive three month period thereafter, subject to the her continued employment through each vesting date.

(5) These amounts reflect the aggregate grant date fair value of option and stock awards computed in accordance with ASC Topic 718. The fair value of each option award was estimated on the date of grant using the Black-Scholes option-pricing model, which generated a Black-Scholes-computed value of \$4.83 per share on April 17, 2014, and \$3.68 per share on October 15, 2014.

2014 Outstanding Equity Awards at Year-End Table

The following table sets forth, for each of the Named Executive Officers, the equity awards outstanding as of December 31, 2014.

Name	Date of Grant of Equity Award	Option/SAR Awards— Number of Securities Underlying Unexercised Options/SARs (#) Exercisable(1)	Option/SAR Awards— Number of Securities Underlying Unexercised Options/SARs (#) Unexercisable(1)	Option/SAR Awards— Equity Incentive Plan Awards: Number of Securities Underlying Unexercised Unearned Options (#)(2)	Âw Opt Ex	ion/SAR vards— ion/SAR vercise vice (\$)	Option/SAR Awards— Option/SAR Expiration Date	Equity Incentive Plan Awards— Number of Unearned Shares, Units, or Other Rights That Have Not Vested (#)(3)	Equity Incentive Plan Awards— Market or Payout Value of Unearned Shares, Units, Other Rights That Have Not Vested (\$)
Mr. Klein	06/11/2007	634,500	CHEACT CISUDIC(2)	Options (#)(=)	\$	5.00	06/11/2017	vesteu (#)(5)	vesteu (#)
	06/11/2007			317,250	\$	5.00	06/11/2017		
	01/31/2008	22,500		317,230	\$	5.00	01/31/2018		
	01/31/2008			11,250	\$	5.00	01/31/2018		
	03/31/2009	400,000		11,230	\$	3.00	03/31/2019		
	03/31/2009	164,250			\$	3.00	03/31/2019		
	03/23/2010	333,593	16,407(4)		\$	5.23	03/23/2020		
	12/03/2012	20,000	20,000(6)		\$	9.97	12/03/2022		
	08/15/2013	111,691	86,872(7)		\$	13.22	08/15/2023		
	10/25/2013	112,624	87,597(7)		\$	14.01	10/25/2023		
	04/17/2014	112,021	263,975(5)		\$	16.68	04/17/2024		
	12/03/2012		200,070		Ψ.	10.00	0 1/1//2021	15,000	304,050
	08/15/2013							49,641	1,006,223
	10/25/2013							58,523	1,186,261
	04/17/2014							229,317	4,648,256
Mr. Simonson	03/11/2013	262,500	337,500(6)		\$	9.97	03/11/2023	•	, ,
	04/17/2014	_	67,288(5)		\$	16.68	04/17/2024		
	03/11/2013							225,000	4,560,750
	04/17/2014							58,453	1,184,842
Ms. Gonzalez	10/15/2014	_	230,978(6)		\$	15.36	10/15/2024		
	10/15/2014	_						55,339	1,121,722
Ms. Kerr	03/11/2013	262,500	337,500(6)		\$	9.97	03/11/2023		
	04/17/2014	_	59,524(5)		\$	16.68	04/17/2024		
	03/11/2013							150,000	3,040,500
	04/17/2014							51,709	1,048,141
Mr. Webb	06/11/2007	328,950			\$	5.00	06/11/2017		
	01/31/2008	22,500			\$	5.00	01/31/2018		
	03/31/2009	100,000			\$	3.00	03/31/2019		
	03/31/2009	58,575			\$	3.00	03/31/2019		
	03/14/2012	173,437	126,563(4)		\$	8.18	03/14/2022		
	12/03/2012	37,500	37,500(6)		\$	9.97	12/03/2022		
	04/17/2014		54,348(5)		\$	16.68	04/17/2024		
	12/03/2012							28,125	570,094
	04/17/2014							47,212	956,987
Mr. Sparks	_	_	_	_		_		_	_

- (1) Each option to purchase shares of our common stock (i) granted prior to 2012 was granted pursuant to our 2007 Management Equity Incentive Plan (amended in 2010), (ii) granted in 2012 or 2013, pursuant to our 2012 Management Equity Incentive Plan, or (iii) granted after 2013, pursuant to the 2014 Omnibus Plan.
- (2) These options to purchase shares of our common stock vest and become exercisable upon a liquidity event where the Principal Stockholders realize a threshold multiple of money ("MoM") for their interest in us, as determined by our board of directors, or, following the third anniversary of an initial public offering of our common stock, upon a determination by our board of directors that such MoM could be realized by our Principal Stockholders if they sold their remaining interest in us and subject to the Named Executive Officer's continued employment through such date.
- (3) Each restricted stock unit award covering shares of our common stock granted during 2013 was granted pursuant to our 2012 Management Equity Incentive Plan and granted after 2014 was granted pursuant to the 2014 Omnibus Plan. The restricted stock unit awards granted under our 2012 Management Equity Incentive Plan vest as to 25% of the shares of our common stock subject to each such award on March 15 in each of calendar years 2014, 2015, 2016, and 2017 if, as of the end of our most recent fiscal year ending prior to each such vesting date, we have achieved at least 95% of the EBITDA target level established for such fiscal year as determined by our board of directors, consistent with the annual business plan for such fiscal year, subject to the Named Executive Officer's continued employment through each vesting date. The performance-based restricted stock unit awards granted on April 17, 2014 under the 2014 Omnibus Plan to Messrs. Klein, Simonson and Webb and Ms. Kerr vest as to 25% of the shares of our common stock subject to each such award on March 15 in each of calendar years 2015, 2016, 2017, and 2018, with the total number of units eligible to vest being a minimum of 50% and a maximum of 100%, contingent upon our achievement of a 90% or greater of the revenue target level established for 2014 as determined by our board of directors, consistent with the annual business plan for such fiscal year, subject to each Named Executive Officer's continued employment through each such vesting date. The restricted stock unit award granted effective October 15, 2014 under the 2014 Omnibus Plan to Ms. Gonzalez as part of her employment agreement vests as to 25% of the shares of our common stock on October 15 in each of calendar years 2015, 2016, 2017 and 2018, subject to her continued employment through each vesting date.
- (4) These options to purchase shares of our common stock vest and become exercisable as to 25% of the shares of common stock subject to each such option on the first anniversary of the date of grant and as to 4.6875% of such shares at the end of each successive three-month period thereafter, subject to the Named Executive Officer's continued employment through each vesting date.
- (5) These options to purchase shares of our common stock vest and become exercisable as to 25% of the shares of common stock subject to each such option on March 15, 2015 and as to 6.25% of such shares at the end of each successive three-month period thereafter, subject to the Named Executive Officer's continued employment through each vesting date.
- (6) These options to purchase shares of our common stock vest and become exercisable as to 25% of the shares of common stock subject to each such option on the first anniversary of the date of grant and as to 6.25% of such shares at the end of each successive three-month period thereafter, subject to the Named Executive Officer's continued employment through each vesting date.
- (7) These options to purchase shares of our common stock vest and become exercisable as to 25% of the shares of common stock subject to each such option on the date of grant and as to 6.25% of such shares at the end of each successive three-month period thereafter, subject to the Named Executive Officer's continued employment through each vesting date.

2014 Options Exercised and Stock Vested Table

The following table sets forth, for each of the Named Executive Officers, the number of shares of our common stock acquired upon the vesting of restricted stock awards and restricted stock unit awards during the year ended December 31, 2014, and the aggregate value realized upon the vesting of such awards. For purposes of the table, the value realized is based upon the fair market value of our common stock on the various vesting dates. No stock options were exercised by the Named Executive Officers during 2014.

<u>Name</u>	Stock Awards— Number of Shares Acquired on Vesting (#)	ock Awards— ue Realized on Vesting (\$)
Mr. Klein	41,054	\$ 805,479
Mr. Simonson	75,000	\$ 1,471,500
Ms. Gonzalez	-	_
Ms. Kerr	50,000	\$ 981,000
Mr. Webb	9,375	\$ 183,938
Mr. Sparks	149.502	\$ 2,448,112

2014 Pension Benefits Table

The following table sets forth, for each of the Named Executive Officers, information about the pension benefits that have been earned by him or her under our Legacy Pension Plan (the "LPP"). The benefits to be received under the LPP depend, in part, upon the length of employment of each Named Executive Officer with us. The LPP was frozen to further benefit accruals as of December 31, 2005. Consequently, the information appearing in the column entitled "Number of Years of Credited Service" does not reflect any subsequent employment service.

The column entitled "Present Value of Accumulated Benefit" represents a financial calculation that estimates the cash value of the full pension benefit that has been earned by each Named Executive Officer. It is based on various assumptions, including assumptions about how long each Named Executive Officer will live and future interest rates. Additional details about the pension benefits disclosed for each Named Executive Officer follow the table.

Name(1)	Plan Name	Number of Years Credited Service (#)(2)	Acc	ent Value of cumulated nefit (\$)(3)	Payments During Last Fiscal Year (\$)
Mr. Klein	The Sabre, Inc.		_		
	Legacy Pension Plan	7.5	\$	232,500	_
Mr. Simonson	_	_		_	_
Ms. Gonzalez	_	_		_	_
Ms. Kerr	_	_		_	_
Mr. Webb	The Sabre, Inc.				
	Legacy Pension Plan	0.5	\$	6,900	_
Mr. Sparks	_	_		_	_

- (1) Messrs. Simonson and Sparks and Ms. Gonzalez and Ms. Kerr do not participate in the LPP.
- (2) Effective December 31, 2005, the LPP was frozen to further benefit accruals. Accordingly, the number of years reported in the "Number of Years Credited Service" column reflects employment only through that date.
- (3) The present value of the accumulated retirement benefit for each Named Executive Officer was calculated using a 4.36% discount rate, RP2014 White Collar projected generationally using Scale MP2014 converging to 0.75% in 2027, and assumed payable at the LPP's earliest, unreduced retirement age of 62.

Summary Information

The LPP is a tax-qualified pension plan that was open to all employees who met the eligibility requirements until March 15, 2000 and that was frozen to further benefit accruals as of December 31, 2005.

Within the LPP, a variety of formulas are used to determine pension benefits. Different benefit formulas apply as a legacy of our spin-off from American Airlines, Inc. The accrued benefit payable is the greatest benefit determined by the following four formulas:

- 1. Final Average Benefit Formula
- 2. Basic Benefit Formula (Career Average)

- Single Life Annuity equal to 1.667% of Final Average Compensation multiplied by Years of Credited Service
- Single Life Annuity equal to Prior Plan Basic Benefit as of 12/31/96, plus for service January 1, 1997-December 31, 2005: 1.25% x each year's average monthly pay (up to \$550) plus 2% x each year's average monthly pay (over \$550) multiplied by number of months worked in each year as a participant in LPP through December 31, 2005

3. Social Security Offset Formula:

Single Life Annuity equal to 2% of Final Average Annualized Compensation x Years of Credited Service minus 1.5% of Annual Social Security benefit x Years of Credited Service (up to a maximum of 50% of the Social Security benefit)

4. Minimum Benefit Formula

Single Life Annuity equal to Minimum Benefit Rate (Minimum Benefit Rate is equal to \$282 if Final Average Annualized Compensation is less than \$15,000; otherwise it is \$288) multiplied by Years of Credited Service

For each formula listed in the chart above, compensation taken into account in calculating pension benefits includes base salary and commissions, but excludes bonuses, overtime pay, premium pay, shift differentials, variable compensation, profit sharing awards, expense reimbursements, and expense allowances.

The benefit formulas set forth above describe the pension benefits in terms of a single life annuity. Participants are eligible to receive their benefits in other payment forms, however, including lump sums, joint and survivor annuities, period certain annuities, and level income payments. No matter which form of payment a participant may select, each has the same actuarially equivalent value.

In addition, the LPP provides an option for early retirement. At age 62 or greater with at least 10 years of service, a participant may commence an unreduced benefit. A participant who is between the ages of 55 and 62 with at least 15 years of service may begin a benefit reduced by 3% for each year the benefit commences prior to age 62. Finally, in the case of a participant less than age 62 with at least 10 years of service but not more than 15 years of service, he or she may begin a benefit reduced 3% for each year prior to age 65.

Nonqualified Deferred Compensation

We did not maintain any nonqualified defined contribution or other deferred compensation plans or arrangements for the Named Executive Officers during 2014.

Employment Agreements

We have entered into employment agreements with each of the Named Executive Officers as described below.

Typically, these agreements provide for employment for a specified period of time (typically, two or three years), subject to automatic renewal for additional one-year terms unless either party provided written notice of non-renewal in accordance with the terms and conditions of the agreement.

In addition, these agreements included the Named Executive Officer's initial base salary or base salary at the time the agreement was executed, an annual bonus opportunity under our EIP, and standard employee benefit plan and program participation. Occasionally, these agreements also provided for a recommended equity award grant to be submitted to our board of directors for approval, with an exercise price, in the case of an option to purchase shares of our common stock, equal to the fair market value of the shares of our common stock on the date of grant and subject to our specified vesting requirements. These offers of employment were each subject to covenants during the period of employment and for a specified period thereafter involving non-solicitation of customers, suppliers, and employees, non-competition, and non-disclosure of confidential information and trade secrets.

Mr. Klein

On August 14, 2013, we entered into a new employment agreement with Mr. Klein in connection with his appointment as our CEO that provides for his general employment terms, including certain compensation arrangements. Mr. Klein's employment agreement also provides for specified payments and benefits in the event of his termination of employment under certain specified circumstances, including in connection with a change in control of Sabre, which are described in greater detail under "Potential Payments upon Termination or Change in Control" below.

Under the terms of his employment agreement, Mr. Klein's initial annual base salary in connection with his appointment as CEO was set at \$900,000, less applicable withholding taxes, and is subject to annual review for a possible increase (but not decrease). See "2014 Summary Compensation Table" for information on Mr. Klein's base salary paid in 2014. Mr. Klein is also eligible to receive an annual target bonus based on his attainment of one or more pre-established performance criteria established by our board of directors or a committee of our board of directors, with his initial target bonus opportunity equal to 125% of his then-current annual base salary and a maximum bonus opportunity equal to 200% of his then-current annual base salary.

Further, Mr. Klein was granted an option to purchase 198,563 shares of our common stock with an exercise price equal to the fair market value of such shares of common stock on the date of grant and a restricted stock unit award covering 66,188 shares of our common stock. The option was to vest as to 25% of the shares of our common stock subject to the option on the date of grant and thereafter as to 6.25% of such shares at the end of each successive three-month period thereafter, subject to his continued employment through each vesting date. The restricted stock unit award was to vest as to 25% of the shares of our common stock subject to such award on March 15 in each of calendar years 2014, 2015, 2016, and 2017 if, as of the end of our most recent fiscal year ending prior to each such vesting date, we have achieved at least 95% of the EBITDA target level established for such fiscal year as determined by our board of directors, consistent with the annual business plan for such fiscal year. The vesting of the shares of common stock subject to these equity awards is also subject to acceleration as described in greater detail under "Potential Payments upon Termination or Change in Control" below.

Subsequently, on October 25, 2013, to give effect to its original objective of providing Mr. Klein with a long-term incentive compensation opportunity with a grant date fair value of approximately \$3,500,000 which was not accomplished with the awards described above, our board of directors granted Mr. Klein an additional option to purchase 200,221 shares of our common stock with an exercise price equal to the fair market value of such shares of common stock on the date of grant and a restricted stock unit award covering 78,030 shares of our common stock. These equity awards were subject to vesting requirements similar to the vesting requirements applicable to the equity awards granted to Mr. Klein at the time that we entered into the new employment agreement with him.

Mr. Simonson

Effective March 11, 2013, we entered into an employment agreement with Mr. Simonson in connection with his appointment as our Executive Vice President and Chief Financial Officer that provided for his general employment terms, including certain compensation arrangements. Mr. Simonson's employment agreement also provides for specified payments and benefits in the event of his termination of employment under certain specified circumstances, including in connection with a change in control of Sabre, which are described in greater detail under "Potential Payments upon Termination or Change in Control" below.

Under the terms of his employment agreement, Mr. Simonson received an initial annual base salary of \$600,000, less applicable withholding taxes, which is subject to annual review for a possible increase (but not decrease). See "2014 Summary Compensation Table" for information on Mr. Simonson's base salary paid in 2014. Mr. Simonson also received a one-time "sign on" bonus in the amount of \$120,000, subject to repayment under certain conditions.

Mr. Simonson is also eligible to receive an annual target bonus based on his attainment of one or more pre-established performance criteria established by our board of directors or a committee of our board of directors, with his initial target bonus opportunity equal to 80% of his then-current annual base salary.

Further, Mr. Simonson was granted an option to purchase 600,000 shares of our common stock with an exercise price equal to the fair market value of such shares of common stock on the date of grant and a restricted stock unit award covering 300,000 shares of our common stock. The option to purchase shares of our common stock vests as to 25% of the shares of common stock subject to such option on the first anniversary of the date of grant and thereafter as to 6.25% of such shares at the end of each successive three-month period thereafter, subject to his continued employment through each vesting date. The restricted stock unit award vests as to 25% of the shares of our common stock subject to such award on March 15 in each of calendar years 2014, 2015, 2016, and 2017 if, as of the end of our most recent fiscal year ending prior to each such vesting date, we have achieved at least 95% of the EBITDA target level established for such fiscal year as determined by our board of directors, consistent with the annual business plan for such fiscal year, subject to his continued employment through each vesting date. The vesting of the shares of common stock subject to such awards is also subject to acceleration as described in greater detail under "Potential Payments upon Termination or Change in Control" below.

Ms. Gonzalez

Effective September 22, 2014, we entered into an employment agreement with Ms. Gonzalez in connection with her appointment as our Executive Vice President and General Counsel that provides for her general employment terms, including certain compensation arrangements. Ms. Gonzalez's employment agreement also provides for specified payments and benefits in the event of her termination of employment under certain specified circumstances, including in connection with a change in control of Sabre, which are described in greater detail under "Potential Payments upon Termination or Change in Control" below.

Under the terms of her employment agreement, Ms. Gonzalez received an initial annual base salary of \$465,000, less applicable withholding taxes, which is subject to annual review for a possible increase (but not decrease). See "2014 Summary Compensation Table" for information on Ms. Gonzalez's base salary paid in 2014. Ms. Gonzalez also received a one-time "sign-on" bonus in the amount of \$75,000, subject to repayment under certain conditions, of which \$50,000 was paid in 2014.

Ms. Gonzalez is also eligible to receive an annual bonus based on her attainment of one or more pre-established performance criteria established by our board of directors or a committee of our board of directors, with her initial target bonus opportunity equal to 80% of her then-current annual base salary.

Further, Ms. Gonzalez was granted an option to purchase 230,978 shares of our common stock with an exercise price equal to the fair market value of such shares of common stock on the date of grant and a restricted stock unit award covering 55,339 shares of our common stock. The option to purchase shares of our common stock vests as to 25% of the shares of common stock subject to such option on the first anniversary of the date of grant and thereafter as to 6.25% of such shares at the end of each successive three-month period thereafter, subject to her continued employment through each vesting date. The restricted stock unit award vests as to 25% of the shares of our common stock subject to such award on October 15 in each of calendar years 2015, 2016, 2017, and 2018, subject to her continued employment through each vesting date. The vesting of the shares of common stock subject to such awards is also subject to acceleration as described in greater detail under "Potential Payments upon Termination or Change in Control" below.

Ms. Kerr

Effective March 11, 2013, we entered into an employment agreement with Ms. Kerr in connection with her appointment as our Executive Vice President and Chief Product and Technology Officer that provides for her general employment terms, including certain compensation arrangements. Ms. Kerr's employment agreement

also provides for specified payments and benefits in the event of her termination of employment under certain specified circumstances, including in connection with a change in control of Sabre, which are described in greater detail under "Potential Payments upon Termination or Change in Control" below.

Under the terms of her employment agreement, Ms. Kerr received an initial annual base salary of \$500,000, less applicable withholding taxes, which is subject to annual review for a possible increase (but not decrease). See "2014 Summary Compensation Table" for information on Ms. Kerr's base salary paid in 2014. Ms. Kerr also received a one-time "sign on" bonus in the amount of \$225,000, subject to repayment under certain conditions.

Ms. Kerr is also eligible to receive an annual target bonus based on her attainment of one or more pre-established performance criteria established by our board of directors or a committee of our board of directors, with her initial target bonus opportunity equal to 80% of her then-current annual base salary.

Under the terms of her employment agreement, Ms. Kerr was eligible to receive a lump-sum payment in the amount of \$250,000 to assist her in defraying the costs of relocating her residence to Dallas, Texas, subject to her execution of an appropriate repayment agreement with us.

Further, Ms. Kerr was granted an option to purchase 600,000 shares of our common stock with an exercise price equal to the fair market value of such shares of common stock on the date of grant and a restricted stock unit award covering 200,000 shares of our common stock. The option to purchase shares of our common stock vests as to 25% of the shares of common stock subject to such option on the first anniversary of the date of grant and thereafter as to 6.25% of such shares at the end of each successive three-month period thereafter, subject to her continued employment through each vesting date. The restricted stock unit award vests as to 25% of the shares of our common stock subject to such award on March 15 in each of calendar years 2014, 2015, 2016, and 2017 if, as of the end of our most recent fiscal year ending prior to each such vesting date, we have achieved at least 95% of the EBITDA target level established for such fiscal year as determined by our board of directors, consistent with the annual business plan for such fiscal year, subject to her continued employment through each vesting date. The vesting of the shares of common stock subject to such awards is also subject to acceleration as described in greater detail under "Potential Payments upon Termination or Change in Control" below.

Mr. Webb

Effective January 31, 2011, we entered into an employment agreement with Mr. Webb in connection with his appointment as our Executive Vice President and President, Sabre Travel Network that provided for his general employment terms, including certain compensation arrangements. Mr. Webb's employment agreement also provides for specified payments and benefits in the event of his termination of employment under certain specified circumstances, including in connection with a change in control of Sabre, which are described in greater detail under "Potential Payments upon Termination or Change in Control" below.

Under the terms of his employment agreement, Mr. Webb received an initial annual base salary of \$350,000, less applicable withholding taxes, which is subject to annual review for a possible increase (but not decrease). See "2014 Summary Compensation Table" for information on Mr. Webb's base salary paid in 2014.

Mr. Webb is also eligible to receive an annual target bonus based on his attainment of one or more pre-established performance criteria established by our board of directors or a committee of our board of directors, with his initial target bonus opportunity equal to 60% of his then-current annual base salary.

Mr. Sparks

Effective March 22, 2011, Mr. Sparks entered into an employment agreement with our wholly-owned subsidiary, Travelocity.com LP, in connection with his appointment as Executive Vice President and President and CEO of Travelocity that provided for his general employment terms, including certain compensation

arrangements. Mr. Sparks' employment agreement also provided for specified payments and benefits in the event of his termination of employment under certain specified circumstances, including in connection with a change in control of Sabre, which are described in greater detail under "Potential Payments upon Termination or Change in Control" below.

Mr. Sparks' employment agreement provided for an initial annual base salary of \$600,000, less applicable withholding taxes, which is subject to annual review for a possible increase (but not decrease). Mr. Sparks was also eligible to receive an annual target bonus based on his attainment of one or more preestablished performance criteria established by our board of directors or a committee of our board of directors, with his initial target bonus opportunity equal to 80% of his then-current annual base salary.

Further, Mr. Sparks was granted equity awards in the form of a restricted stock award covering 354,191 shares of our common stock and a tandem stock appreciation right covering 2,931,035 shares of the stock or units of each of Travelocity Holdings, Inc. and Travelocity.com LLC, respectively, with a strike price equal to the fair market value of such shares and common units on the date of grant. The restricted stock award was to vest as to one-third of the total number of shares of our common stock subject to such award on each of the first, second, and third anniversaries of the date of grant, subject to his continued employment through each vesting date. The tandem stock appreciation right was to vest as to 25% of the shares of the common stock of Travelocity Holdings, Inc. and common units of Travelocity.com LLC subject to such awards on the first anniversary of the date of grant and as to 4.6875% of such shares and common units at the end of each successive three-month period thereafter, subject to his continued employment through each vesting date. The stock appreciation right could also be exercised for cash or shares of our common stock, in the good faith discretion of our board of directors.

In May 2012, we cancelled the tandem stock appreciation right and granted Mr. Sparks a new stock appreciation right covering 2,931,035 shares of the stock or common units of each of Travelocity Holdings, Inc. and Travelocity.com LLC with a strike price equal to the fair market value of such shares and common units on the date of grant. Generally, this award was subject to the terms and conditions of the prior stock appreciation right award agreement.

In November 2012, we granted Mr. Sparks a restricted stock unit award with an aggregate value of \$3,000,000 which was to vest as to certain prescribed values in six installments on December 15, 2012, June 15 and December 15 of 2013 and 2014, and on June 15, 2015, in each case, subject to his continued employment through each such vesting date. In connection with this restricted stock unit award, Mr. Sparks agreed that, as a condition of his right to settlement of the award, he would forfeit up to 30% of the number of unvested shares and common units subject to his stock appreciation right, with the forfeiture of such shares and common units occurring in three equal installments on December 15, 2012, June 15, 2013, and December 15, 2013, respectively.

Mr. Sparks' employment and employment agreement were each terminated on April 28, 2014.

See "Potential Payments upon Termination or Change in Control—Mr. Sparks' Post-Employment Compensation."

Potential Payments upon Termination or Change in Control

Each of the current Named Executive Officers is eligible to receive certain payments and benefits under his or her employment agreement in connection with his or her termination of employment under various circumstances, including following a change in control of Sabre.

The estimated potential payments and benefits payable to each Named Executive Officer in the event of a termination of employment as of December 31, 2014 are described below.

The actual amounts that would be paid or distributed to the Named Executive Officers as a result of one of the termination events occurring in the future may be different than those presented below as many factors will affect the amount of any payments and benefits upon a termination of employment. For example, some of the factors that could affect the amounts payable include the Named Executive Officer's base salary and the market price of the shares of our common stock. Although we have entered into written arrangements to provide these payments and benefits to the Named Executive Officers in connection with a termination of employment under particular circumstances, we, or an acquirer, may mutually agree with the Named Executive Officers on post-employment compensation terms that vary from those provided in these pre-existing arrangements. Finally, in addition to the amounts presented below, each Named Executive Officer would also be able to exercise any previously-vested options to purchase shares of our common stock that he or she held. For more information about the Named Executive Officers outstanding equity awards as of December 31, 2014, see "2014 Outstanding Equity Awards at Fiscal Year-End Table."

Along with the payments and benefits described in a Named Executive Officer's individual post-employment compensation arrangement, these executive officers are eligible to receive any benefits accrued under our broad-based benefit plans, such as accrued vacation pay, in accordance with the terms of those plans and policies.

Mr. Klein

Under his employment agreement with us, Mr. Klein is eligible to receive certain payments and benefits in the event of a termination of his employment by us without "cause" or a termination of employment by him for "good reason" (as each of these terms is defined in his employment agreement). For these purposes, a termination of employment by us as a result of notice of non-renewal at the end of any then-current term will be deemed for all purposes as a termination of employment without "cause."

In the event of a termination of employment by us without "cause" or by him for "good reason", Mr. Klein, upon execution of a binding agreement and general release of claims in our favor, will be eligible to receive:

- An amount equal to 200% of his then-current annual base salary (such amount to be paid in installments over a period of 24 months following the date of termination),
- An amount equal to any accrued but unpaid annual bonus for the fiscal year immediately preceding the year of termination of employment,
- If the termination of employment occurs more than six months following the beginning of a fiscal year and prior to the date that any bonus earned with respect to such fiscal year is paid, a pro rata bonus for the year of termination of employment based on actual performance for the relevant fiscal year, and
- Continued medical, dental, and vision insurance coverage for him and his eligible dependents for the 12-month period following the date of
 termination; provided, however, that if he becomes re-employed and eligible to receive health insurance benefits under another
 employer-provided plan, such continued insurance coverage will terminate.

In the case of Mr. Klein's death or if his employment is terminated as a result of his disability (as well as in the event of a termination of employment by us without "cause" or by him for "good reason"), he will be eligible to receive (i) his base salary through the date of termination, (ii) reimbursement of any unreimbursed business expenses properly incurred prior to the date of termination that are subject to reimbursement, and (iii) payment for any accrued but unused vacation time (the "Accrued Obligations"). In addition to the foregoing amounts, if his employment is terminated in the case of his death, Mr. Klein's estate or beneficiaries are eligible to receive an amount equal to a *pro rata* portion of his annual bonus for the year of termination of employment, based on actual performance for the relevant fiscal year. The Accrued Obligations also are payable to him in the event of (A) a termination of employment by us for cause or (B) a voluntary termination of employment by him.

In addition, in the event that Mr. Klein terminates his employment with us, he agrees to resign his position as a member of our board of directors (and any other positions he holds by virtue of his employment with us), at our request.

Definitions for Mr. Klein's Post-Employment Compensation Arrangements

Under Mr. Klein's employment agreement, "cause" means (i) willful misconduct or gross negligence that is materially injurious to us, any affiliated entity, or the Principal Stockholders at the time of execution of the employment agreement, (ii) any knowing or deliberate violation of any of the covenants set forth in the employment agreement, (iii) any material breach or violation of any material policy of our board of directors which is not promptly remedied following notification of such breach or violation, (iv) any deliberate and persistent failure to perform or honor an express written directive of our board of directors, or (v) the indictment for, or a plea of *nolo contendere* to, a felony or other serious crime that could reasonably be expected to result in material harm to us.

Under Mr. Klein's employment agreement, "good reason" means any of the following events which occur without his written consent: (i) any materially adverse change to his responsibilities, duties, authority, or status from those set forth in the employment agreement or any materially adverse change in his positions, titles, or reporting responsibility (provided, however, that becoming publicly-traded is expressly deemed not a material adverse change), (ii) a relocation of his principal business location to an area outside a 50 mile radius of its current location or a moving of him from our headquarters, (iii) a failure of any of our successors to assume in writing any obligations arising out of his employment agreement, (iv) a reduction of his annual base salary or target bonus or payments due under his employment agreement in connection with his employment (provided, however, that a reduction in base salary or target bonus of less than 5% that is proportionately applied to our employees generally will not constitute Good Reason), or (v) a material breach by us of his employment agreement or any other material agreement with him relating to his compensation.

Other Named Executive Officers

Under their employment agreements with us, Messrs. Simonson and Webb and Ms. Gonzalez and Ms. Kerr are eligible to receive certain payments and benefits in the event of a termination of their employment by us without "cause" or a termination of employment by the Named Executive Officer for "good reason" (as each of these terms is defined in his or her employment agreements). For these purposes, a termination of employment by us as a result of notice of non-renewal at the end of any then-current term will be deemed for all purposes as a termination of employment without "cause."

In the event of a termination of employment by us without "cause" or by a Named Executive Officer for "good reason," the Named Executive Officer, upon execution of a binding agreement and general release of claims in our favor, will be eligible to receive:

- An amount equal to 150% of the sum of his or her then-current annual base salary and target bonus opportunity (such amount to be prorated and paid in installments over a period of 18 months following the date of termination), and
- Continued medical, dental, and vision insurance coverage for him or her and his or her eligible dependents for the 18-month period following the date of termination; provided, however, that if he or she becomes re-employed and eligible to receive health insurance benefits under another employer-provided plan, such continued insurance coverage will terminate.

In the case of a Named Executive Officer's death or disability (as well as in the event of a termination of employment by us without "cause" or by a Named Executive Officer for "good reason"), he or she will be eligible to receive (i) his or her base salary through the date of termination, (ii) reimbursement of any unreimbursed business expenses properly incurred prior to the date of termination that are subject to

reimbursement, (iii) payment for any accrued but unused vacation time, and (iv) an amount equal to any accrued but unpaid annual bonus for the immediately preceding year. The same amounts, except for the amount of any accrued but unpaid annual bonus for the immediately preceding year, are payable to a Named Executive Officer in the event of (A) a termination of employment by us for cause or (B) a voluntary termination of employment by a Named Executive Officer.

Definitions for Other Named Executive Officer Post-Employment Compensation Arrangements

Under the employment agreements of Messrs. Simonson and Webb and Ms. Gonzalez and Ms. Kerr, "cause" means any of the following events: (i) a majority of our board of directors determines that the Named Executive Officer (A) was guilty of gross negligence or willful misconduct in the performance of his or her duties for us, (B) materially breached or violated any agreement between him or her and us or any material policy in our code of conduct or similar employee conduct policy, or (C) committed an act of dishonesty or breach of trust with regard to us, any of our subsidiaries or affiliates, or (ii) the Named Executive Officer is indicted for, or pleads guilty or *nolo contendere* to, a felony or other crime of moral turpitude.

Under the employment agreements of Messrs. Simonson and Webb and Ms. Gonzalez and Ms. Kerr, "good reason" means any of the following events which occur without the Named Executive Officer's consent: (i) any materially adverse change to his or her responsibilities, duties, authority, or status or materially adverse change in his or her positions, titles, or reporting responsibility (provided, however, that our becoming or ceasing to be publicly-traded is expressly deemed not to be a material adverse change), (ii) a relocation of his or her principal business location to an area outside a 50 mile radius of its current location or a moving of him or her from our headquarters, (iii) a failure of any of our successors to assume in writing any obligations arising out of his or her employment agreement, (iv) a reduction of his or her annual base salary or target bonus or payments due under his or her employment agreement in connection with his or her employment (provided, however, that a reduction in base salary or target bonus of less than 5% that is proportionately applied to our employees generally will not constitute Good Reason), or (v) a material breach by us of his or her employment agreement or any other material agreement with him or her relating to his or her compensation.

Equity Awards

Generally, under our 2007 Management Equity Incentive Plan (as amended in 2010), our 2012 Management Equity Incentive Plan and our 2014 Omnibus plan, in the event of a termination of employment:

- all outstanding unvested time-based options to purchase shares of our common stock and other unvested time-based equity awards (and awards where all restrictions have not lapsed) expire, and
- all outstanding vested and unexercised options to purchase shares of our common stock may continue to be exercised within 90 days following the date of the termination of employment, other than a termination for cause (extended to a one-year period if the termination of employment is due to disability or death).

Further, under our 2007 Management Equity Incentive Plan (as amended in 2010) and our 2012 Management Equity Incentive Plan, if following a change in control of Sabre, an executive officer's employment is terminated by us for any reason other than "cause" or he or she terminates his or her employment for "good reason":

- any outstanding and unvested time-based options to purchase shares of our common stock shall vest immediately and become exercisable or transferable in accordance with the terms of the applicable equity incentive plan, and
- any shares of our common stock subject to restricted stock unit awards granted under our 2012 Management Equity Incentive Plan that would
 have vested on the first vesting date following the executive officer's termination of employment will vest if a percentage of our EBITDA target
 for the fiscal year immediately preceding the vesting date is met, as determined by our board of directors.

In addition, performance-based options to purchase shares of our common stock may vest and become exercisable upon a change in control of Sabre, to the extent the transaction results in the achievement by our Principal Stockholders of certain specified MoM milestones on their initial investment in us and the Principal Stockholders have achieved liquidity as defined in the 2007 Management Equity Incentive Plan.

Further, under our 2014 Omnibus Plan, except as otherwise provided in the award agreement, if following a change in control of Sabre, an executive officer's employment is terminated by us for any reason other than "cause" or he or she terminates his or her employment for "good reason, or if following a change in control of Sabre, the outstanding awards are not assumed, continued or substituted by the surviving corporation, then all restrictions applicable to awards granted under the 2014 Omnibus Plan will lapse as of the time of the change in control, and any unvested award will become fully exercisable and vested as of the time of the change in control.

The terms of the 2014 grant agreements under the 2014 Omnibus Plan provide that, if awards and grants are not assumed and if following a change in control of Sabre, an executive officer's employment is terminated by us for any reason other than "cause" or he or she terminates his or her employment for "good reason":

- any outstanding and unvested time-based options to purchase shares of our common stock shall vest immediately and become exercisable or transferable in accordance with the terms of the applicable equity incentive plan,
- any shares of our common stock subject to restricted stock unit awards granted under our 2014 Omnibus Plan that would have vested on the first vesting date following the executive officer's termination of employment and that are subject to performance achievement will vest if a percentage of our revenue target for the fiscal year in which the award was granted was met, as determined by our board of directors, and
- any shares of our common stock subject to restricted stock unit awards granted under our 2014 Omnibus Plan that would have vested on the first
 vesting date following the executive officer's termination of employment based on vesting dates alone and that do not have any performance
 requirements set-forth in the award agreements will vest.

The table below provides an estimate of the value of such accelerated vesting of outstanding and unvested equity awards assuming that a change in control of Sabre and a qualifying termination of employment occurred on December 31, 2014 and assuming a stock price of \$20.27 per share, the closing price of a share of our common stock on NASDAQ as of such date. The table below also reflects the assumption that, as of December 31, 2014, based on this valuation, all three requisite MoM and liquidity milestones have been met and, consequently, all of the shares of our common stock subject to the performance-based options would have vested. The table further reflects the assumption that, as of December 31, 2014, the EBITDA target level for 2014 in respect of the restricted stock unit awards granted under our 2012 Equity Incentive Plan and the revenue target level for 2014 under our 2014 Omnibus Plan would have been met, and therefore, the next tranche of the shares of our common stock subject to such restricted stock unit awards would have vested, while the remaining unvested tranches of such shares would have been forfeited.

We have entered into certain non-competition agreements with the Named Executive Officers that restrict their ability to compete with us during a specified post-employment period.

Summary of Estimated Payments and Benefits

The following table summarizes the estimated post-employment payments and benefits that would have been payable to the current Named Executive Officers in the event that their employment had been terminated or a change in control of Sabre had occurred as of December 31, 2014. No post-employment compensation is payable to any Named Executive Officer who voluntarily terminates his or her employment with us (other than a voluntary resignation for good reason). The information set forth in the table is based on the assumption, in each

case, that termination of employment or the change in control of Sabre occurred on December 31, 2014. Pension benefits, which are described elsewhere in this registration statement of which this prospectus forms a part, are not included in the table, even though they may become payable at the times specified in the table.

Potential Payments and Benefits upon Termination of Employment or Change in Control Table

Triggering Event(1)	Mr. Klein(2)	Mr. Simonson(3)		Ms. Gonzalez(4)		Ms. Kerr(5)	Mr. Webb(6)	
Involuntary Termination of Employment Not in Connection With Change								
in Control								
Base Salary	\$ 1,840,000	\$	945,000	\$	697,500	\$ 855,000	\$ 750,000	
Annual Bonus	\$ 1,223,115	\$	756,000	\$	558,000	\$ 684,000	\$ 600,000	
Accelerated Vesting of Stock Options	_				_	_	_	
Accelerated Vesting of Restricted Stock Unit Awards	_		_		_	_	_	
Health and Welfare Benefits	\$ 29,029	\$	24,619	\$	15,089	\$ 7,942	\$ 29,029	
Outplacement Services(10)	\$ 25,000	\$	25,000	\$	25,000	\$ 25,000	\$ 25,000	
Total	\$ 3,117,144	\$	1,750,619	\$	1,295,589	\$1,571,942	\$1,404,029	
Involuntary Termination of Employment in Connection With Change in								
Control(7)(11)								
Base Salary	\$ 1,840,000	\$	945,000	\$	697,500	\$ 855,000	\$ 750,000	
Annual Bonus	\$ 1,223,115	\$	756,000	\$	558,000	\$ 684,000	\$ 600,000	
Accelerated Vesting of Stock Option(8)	\$ 7,577,431	\$	3,717,814	\$	1,134,102	\$3,689,941	\$2,111,506	
Accelerated Vesting of Restricted Stock/Restricted Stock Unit Awards(9)	\$ 1,994,242	\$	1,816,461	\$	280,431	\$1,275,535	\$ 429,278	
Health and Welfare Benefits	\$ 29,029	\$	24,619	\$	15,089	\$ 7,942	\$ 29,029	
Outplacement Services(10)	\$ 25,000	\$	25,000	\$	25,000	\$ 25,000	\$ 25,000	
Total	\$12,688,817	\$	7,284,894	\$	2,710,122	\$6,537,418	\$3,944,813	

⁽¹⁾ The calculations presented in this table illustrate the estimated payments and benefits that would have been paid to each of the Named Executive Officers had their employment been terminated on December 31, 2014 for each of the following reasons: a termination of employment without cause or a termination of employment by a Named Executive Officer for good reason (including following a change in control of Sabre). The calculations are based on the closing price of our common stock on December 31, 2014 of \$20.27 per share.

⁽²⁾ For purposes of this analysis, Mr. Klein's compensation is assumed to be as follows: base salary equal to \$920,000, 2014 target annual bonus opportunity of \$1,380,000, outstanding unvested options subject to time-based vesting requirements to purchase 474,851 shares of our common stock, the vesting of which all such shares would accelerate, outstanding unvested options subject to performance-based vesting requirements to purchase 328,500 shares of our common stock, the vesting of which all of such shares would accelerate, and outstanding unvested restricted stock unit awards subject to time-based vesting requirements covering 352,481 shares of our common stock, the vesting of which the next tranche of each such shares would accelerate. In the event of his death, Mr. Klein's heirs or estate are eligible to receive a pro rata portion of his target annual cash bonus opportunity for the year of his death, based on our actual performance for the year, which is estimated to be \$1,223,115 as of December 31, 2014.

⁽³⁾ For purposes of this analysis, Mr. Simonson's compensation is assumed to be as follows: base salary equal to \$630,000, a target annual bonus opportunity of \$504,000, outstanding unvested options to purchase

- 404,788 shares of our common stock, the vesting of which all such shares would accelerate, and outstanding unvested restricted stock unit awards covering 283,453 shares of our common stock, the vesting of which the next tranche of each such shares would accelerate.
- (4) For purposes of this analysis, Ms. Gonzalez's compensation is assumed to be as follows: base salary equal to \$465,000, a target annual bonus opportunity of \$372,000, outstanding unvested options to purchase 230,978 shares of our common stock, the vesting of which all of such shares would accelerate, and outstanding unvested restricted stock unit awards covering 55,339 shares of our common stock, the vesting of which the next tranche of each such shares would accelerate.
- (5) For purposes of this analysis, Ms. Kerr's compensation is assumed to be as follows: base salary equal to \$570,000, a target annual bonus opportunity of \$456,000, outstanding unvested options to purchase 397,024 shares of our common stock, the vesting of which all of such shares would accelerate, and outstanding unvested restricted stock unit awards covering 201,709 shares of our common stock, the vesting of which the next tranche of each such shares would accelerate.
- (6) For purposes of this analysis, Mr. Webb's compensation is assumed to be as follows: base salary equal to \$500,000, a target annual bonus opportunity of \$400,000, outstanding unvested options to purchase 218,411 shares of our common stock, the vesting of which all such shares would accelerate, and outstanding unvested restricted stock unit awards covering 75,337 shares of our common stock, the vesting of which of the next tranche of each such shares would accelerate.
- (7) The change in control calculations assume that on December 31, 2014 (i) a change-in-control of Sabre occurred and (ii) the employment of each of the Named Executive Officer's was terminated without "cause." No payments or benefits would have been payable solely as a result of a change in control of Sabre other than the vesting of some of the options subject to performance-based vesting granted under our 2007 Management Equity Incentive Plan (as amended in 2010). The value of the acceleration of the performance-based vesting options in connection with a change-in-control (absent a termination of employment) occurring on December 31, 2014, assuming all the MoM targets have been achieved is \$5,016,195 for Mr. Klein.
- (8) This amount represents the "intrinsic" value of outstanding and unvested options subject to time-based and performance-based vesting requirements to purchase shares of our common stock based on a stock price of \$20.27 per share.
- (9) This amount represents the fair market value of the next vesting tranche of the shares of our common stock subject to such restricted stock units based on a stock price of \$20.27 per share.
- (10) Pursuant to our policy, we also provide the Named Executive Officers with a one-time payment for outplacement services.
- 11) The potential payments and benefits reflect the maximum amounts that may be paid. Should the actual payments and benefits trigger an excise tax under Section 4999 of the Code, pursuant to Mr. Klein, Ms. Gonzalez's and Ms. Kerr's employment agreements, each will either (x) have his or her payments reduced to the extent necessary to avoid the excise tax or (y) receive the full payment and be subject to the excise tax, whichever results in a better net after-tax benefit to Mr. Klein, Ms. Gonzalez or Ms. Kerr, respectively.

Mr. Sparks' Post-Employment Compensation

In connection with the restructuring of Travelocity, Mr. Sparks departed Sabre on April 28, 2014. Pursuant to the terms and conditions of his employment agreement, upon his termination of employment Mr. Sparks received the following payments and benefits:

- An amount equal to 100% of the sum of his then-current annual base salary and target bonus opportunity, with such amount being paid in installments over a period of 18 months following the date of his termination of employment (\$1,080,000, of which \$720,000 was paid during 2014), and
- Continued medical, dental, and vision insurance coverage for him and his eligible dependents for the 18-month period following the date of his termination of employment (which, in view of his subsequent re-employment, resulted in a cost to us of \$10,942 in 2014).

In addition, we agreed to accelerate the vesting of his outstanding restricted stock unit awards that were scheduled to vest from June 15, 2014 to April 28, 2014, with an intrinsic value resulting from the acceleration of \$41,053. He forfeited his restricted stock unit awards that were scheduled to vest on December 15, 2014 and June 15, 2015. We also agreed to accelerate the payment of his cash award agreement, originally scheduled to be paid on September 15, 2014, to be paid within 30 days of April 28, 2014. The payment was made at the target amount of \$1,500,000. The second payment under Mr. Sparks' cash award agreement to be paid in 2015 was cancelled, as Mr. Sparks had departed the organization in 2014.

Director Compensation Program

Our board of directors has adopted a formal compensation program for the non-employee members of our board of directors (other than our Chairman) who are also not employees of TPG or Silver Lake. This compensation program consists of the following elements:

Type of Compensation	Dollar Value of Board Compensation						
Annual retainer	\$75,000, paid quarterly						
Audit Committee chairman annual retainer	additional \$20,000, paid quarterly						
Compensation Committee chairman annual retainer	additional \$10,000, paid quarterly						
Governance and Nominating Committee chairman annual retainer	additional \$10,000, paid quarterly						
Audit Committee member annual retainer	additional \$10,000, paid quarterly						

In addition, the non-employee members of our board of directors who are also not employees of TPG or Silver Lake are also eligible to receive a one-time restricted stock unit award with a grant date value of \$400,000 in connection with their appointment to the board, which vests ratably on a quarterly basis over four years from the date of grant and an annual restricted stock unit award on March 15 of each year with a grant date value of \$150,000, which will vest in full on the first anniversary of the date of grant.

Our current Chairman is compensated under a separate program. He receives an annual retainer of \$250,000, payable quarterly in arrears and receives no additional fees for being a committee chairman or member. Additionally, he received a restricted stock unit award and option grant when he joined our board of directors in August 2013. Our current Chairman did not receive the one-time restricted stock unit award being given to new directors but, in the future, is eligible for the annual restricted stock unit award with a grant date value of \$150,000.

Non-Employee Directors Compensation Deferral Plan

In October 2014, the board adopted the Sabre Corporation Non-Employee Directors Compensation Deferral Plan, a non-qualified deferred compensation plan that allows non-employee directors to defer all or a portion of their restricted stock unit awards. Each participating non-employee director has a notional account established to reflect vesting of restricted stock units and associated notional dividend equivalents. Non-employee directors are fully vested in their accounts. Deferrals are distributed in the form of Sabre common stock after the director terminates his or her service on the board or in the event of a change in control of Sabre.

2014 Director Compensation Table

The following table presents the total compensation for each person who served as a non-employee member of our board of directors during 2014. Other than as set forth in the table and described more fully below, in 2014 we did not pay any compensation to any person who served as a non-employee member of our board of directors who is affiliated with our Principal Stockholders or any fees to, reimburse any expense of, make any equity awards or non-equity awards to, or pay any other compensation to any of the other non-employee members of our board of directors. Mr. Klein, who is our President and CEO, receives no compensation for his service as a director, and is not included in this table. The compensation received by Mr. Klein as an employee is presented in the "2014 Summary Compensation Table" above.

Director_	es Earned or aid in Cash (\$)	Stock Awards (\$)(1)(2)	Option Awards (\$)(1)(2)	All Other pensation (\$)		Total (\$)
George Bravante, Jr.	\$ 3,003	\$399,998	_		\$	403,001
Lawrence W. Kellner	\$ 250,000	_	_	_	\$	250,000
Gary Kusin	\$ 107,019	\$400,003	_	_	\$	507,022
Greg Mondre	_	_	_	_		_
Judy Odom	\$ 73,361	\$400,003	_	_	\$	473,364
Joseph Osnoss			_	_		_
Karl Peterson	_	_	_	_		_
Timothy Dunn(4)	_	_	_	_		_
Michael S. Gilliland ⁽⁵⁾	\$ 62,500	_	\$1,935,288(3)	\$ 368,836	\$2	2,366,624

⁽¹⁾ The amounts reported in the Stock Awards and Option Awards columns represent the grant date fair value of the restricted stock unit award for shares of our common stock and the option to purchase shares of our common stock granted during 2014, computed in accordance with ASC Topic 718, disregarding the impact of estimated forfeitures. The grant date fair value of the stock options and restricted stock unit awards granted in 2014 is based on the grant date volume-weighted average price of our common stock as quoted by the NASDAQ Global Select Market exchange. The weighted-average assumptions used in calculating the grant date fair value of the stock options reported in the Option Awards column are the following: (i) exercise price of \$16.82, (ii) risk-free interest rate of 1.96%, (iii) expected life in years of 6.11, (iv) implied volatility of 33.3% and (v) dividend yield of 2.15%. The assumptions used in calculating the grant date fair value of the stock options and stock awards granted in 2013 are set forth in "Management's Discussion and Analysis of Financial Condition and Results of Operations—Critical Accounting Policies—Equity-Based Compensation." The amounts reported in these columns reflect the accounting cost for these stock-based awards, and do not correspond to the actual economic value that may be received by the non-employee members of our board of directors from their awards.

(2) The following table sets forth information on the restricted stock unit awards for shares of our common stock granted in 2014 and the aggregate number of shares of common stock subject to outstanding stock and option awards held at December 31, 2014 by the non-employee members of our board of directors

Director Name	Grant Date	Number of Shares Subject to Stock or Option Award	Number of Shares Underlying Stock and Option Awards Held as of December 31, 2014
George Bravante, Jr.	12/19/2014	19,950	_
Lawrence W. Kellner	08/30/2013	160,000	110,000(a)
	08/30/2013	200,000	200,000(b)
Gary Kusin	04/17/2014	23,981	20,984(c)
Greg Mondre	_	_	_
Judy Odom	04/17/2014	23,981	20,984(c)
Joseph Osnoss	_	_	_
Karl Peterson	_	_	_
Timothy Dunn	_	_	_
Michael S. Gilliland	06/11/2007	1,587,500	1,587,500(d)
	04/01/2008	62,500	62,500(b)
	04/01/2009	750,000	750,000(e)
	04/01/2009	825,000	825,000(f)
	12/03/2012	434,675	434,675(g)

- (a) As of December 31, 2014, this restricted stock unit award for shares of our common stock was unvested as to 110,000 shares of common stock.
- (b) As of December 31, 2014, this option to purchase shares of our common stock was exercisable as to 62,500 shares of common stock.
- (c) As of December 31, 2014, this restricted stock unit award for shares of our common stock was unvested as to 20,984 shares of common stock.
- (d) As of December 31, 2014, this option to purchase shares of our common stock was exercisable as to 1,587,500 shares of common stock.
- (e) As of December 31, 2014, this option to purchase shares of our common stock was exercisable as to 750,000 shares of common stock.
- (f) As of December 31, 2014, this option to purchase shares of our common stock was exercisable as to 825,000 shares of common stock.
- (g) As of December 31, 2014, this option to purchase shares of our common stock was exercisable as to 434,675 shares of common stock.
- (3) As of December 31, 2014, this option to purchase shares of our common stock was exercisable as to 434,675 shares of our common stock.
- (4) Mr. Dunn resigned from our board of directors effective December 19, 2014.
- (5) Upon his retirement as our CEO, Mr. Gilliland agreed to continue to serve as a member of our board of directors. For this service, he was eligible to receive an annual cash retainer in our board of directors effective March 24, 2014. In addition, Mr. Gilliland received a cash payment of \$368,836 as severance when he departed the Board of Directors, in accordance with the terms of his employment agreement. In addition, the value in the Option Awards column for Mr. Gilliland represents the incremental charge related to the acceleration of the vesting of Mr. Gilliland's options to March 24, 2014

The non-employee members of our board of directors are reimbursed for their reasonable travel and other out-of-pocket expenses in attending meetings of our board of directors and board committees.

PRINCIPAL AND SELLING STOCKHOLDERS

Beneficial ownership is determined in accordance with the rules and regulations of the SEC. These rules generally provide that a person is the beneficial owner of securities if such person has or shares the power to vote or direct the voting thereof, or to dispose or direct the disposition thereof or has the right to acquire such powers within 60 days. Percentage of beneficial ownership is based on 267,865,537 shares of common stock outstanding as of January 15, 2015. Except as disclosed in the footnotes to the table below and subject to applicable community property laws, we believe that each stockholder identified in the table possesses sole voting and investment power over all shares of common stock shown as beneficially owned by the stockholder.

For further information regarding material transactions between us and certain of our stockholders, see "Certain Relationships and Related Party Transactions."

In connection with this offering and depending on the applicable facts and circumstances, a Selling Stockholder may be deemed to be an "underwriter" within the meaning of such term under the Securities Act.

The following table sets forth information regarding the beneficial ownership of our common stock (i) as of January 15, 2015 and (ii) as adjusted to give effect to this offering for:

- each person or group who is known by us to own beneficially more than 5% of our outstanding shares of common stock;
- each Selling Stockholder;
- each of our named executive officers;
- each of our directors: and
- all of the executive officers and directors as a group.

Unless otherwise noted below, the address of each beneficial owner listed on the table is c/o Sabre Corporation, 3150 Sabre Drive, Southlake, TX 76092.

Shares owned

		following completion of this offering					
	of January 2015(1)	Shares Owned as of January 15, Shares offered 2015(1) in this offering		Assuming no exercise of the underwriters' option to purchase additional shares		Assuming full exercise of the underwriters' option to purchase additional shares	
Name and Address of Beneficial Owner	Number	%	Number	Number	%	Number	%
5% Stockholders:							
TPG Funds(2)	99,715,530	37.2%	9,330,371	90,385,159	33.7%	88,977,890	33.2%
Silver Lake Funds(3)	61,363,423	22.9%	5,741,769	55,621,654	20.8%	54,755,642	20.4%
Sovereign Co-Invest, LLC(4)	51,493,478	19.2%	4,818,239	46,675,239	17.4%	45,948,519	17.2%
Individual Selling Stockholders:							
Hugh W. Jones(5)	1,525,969	*	40,000	1,485,969	*	1,485,969	*
Gregory Webb(6)	822,920	*	69,621	753,299	*	753,299	*
Named Executive Officers and Directors:							
Tom Klein(7)	2,122,297	*	_	2,122,297	*	2,122,297	*
Richard Simonson(8)	364,824	*	_	364,824	*	364,824	*
Rachel Gonzalez	_	_	_	_	_	_	_
Deborah Kerr(9)	349,114	*	_	349,114	*	349,114	*
Carl Sparks**	274,931	*	_	274,931	*	274,931	*
George R. Bravante, Jr		_	_	_	_	_	_
Lawrence W. Kellner(10)	135,000	*	_	135,000	*	135,000	*
Gary Kusin(11)	4,496	*	_	4,496	*	4,496	*
Greg Mondre(12)	_	_	_	_	_	_	_
Judy Odom(13)	4,496	*	_	4,496	*	4,496	*
Joseph Osnoss(14)	_	_	_	_	_	_	_
Karl Peterson(15)		_	_	_	_	_	
All Executive Officers and Directors as a group (16							
Persons) (16)	5,811,544	2.1%	109,621	5,701,923	2.1%	5,701,923	2.1%

- Represents beneficial ownership of less than 1%
- ** Shares owned as of October 13, 2014
- (1) Shares shown in the table above include shares held in the beneficial owner's name or jointly with others, or in the name of a bank, nominee or trustee for the beneficial owner's account.
- (2) The TPG Funds hold an aggregate of 99,715,530 shares of common stock (the "TPG Shares") consisting of: (a) 7,670,253 shares of common stock held by TPG Partners IV, a Delaware limited partnership, (b) 91,612,419 shares of common stock held by TPG Partners V, a Delaware limited partnership, (c) 239,612 shares of common held by TPG FOF V-A, a Delaware limited partnership, and (d) 193,246 shares of common stock held by TPG FOF V-B, a Delaware limited partnership. The general partner of TPG Partners IV is TPG GenPar IV, L.P., a Delaware limited partnership, whose general partner is TPG GenPar IV Advisors, LLC, a Delaware limited liability company, whose sole member is TPG Holdings I, L.P., a Delaware limited partnership ("Holdings I"). The general partner of each of TPG Partners V, TPG FOF V-A and TPG FOF V-B is TPG GenPar V, L.P., a Delaware limited partnership, whose general partner is TPG GenPar V Advisors, LLC, a Delaware limited liability company, whose sole members is Holdings I. The general partner of Holdings I is TPG Holdings I-A, LLC, a Delaware limited liability company, whose sole member is TPG Group Holdings (SBS), L.P., a Delaware limited partnership, whose general partner is TPG Group Holdings (SBS) Advisors, Inc., a Delaware corporation ("Group Advisors"). David Bonderman and James G. Coulter are officers and sole shareholders of Group Advisors and may therefore be deemed to be the beneficial owners of the TPG Shares. The address of each of Group Advisors and Messrs. Bonderman and Coulter is c/o TPG Global, LLC, 301 Commerce Street, Suite 3300, Fort Worth, TX 76102.
- (3) The Silver Lake Funds hold an aggregate of 61,363,423 shares of common stock (the "Silver Lake Shares") consisting of: (a) 61,113,697 shares of common stock held by Silver Lake Partners II, L.P., a Delaware limited partnership, and (b) 249,726 shares of common stock held by Silver Lake Technology Investors II, L.P., a Delaware limited partnership. The general partner of Silver Lake Partners II, L.P. and Silver Lake Technology Investors II, L.P. is Silver Lake Technology Associates II, L.L.C., a Delaware limited liability company, whose managing member is Silver Lake Group, L.L.C., a Delaware limited liability company. The managing members of Silver Lake Group, L.L.C. are Michael Bingle, James Davidson, Egon Durban, Kenneth Hao and Greg Mondre. The address for Messrs. Bingle and Mondre is c/o Silver Lake, 9 West 57th Street, 32nd Floor, New York, NY 10019. The address for Messrs. Davidson, Durban and Hao, the Silver Lake Funds and their direct and indirect general partners is c/o Silver Lake, 2775 Sand Hill Road, Suite 100, Menlo Park, CA 94025.
- (4) Sovereign Co-Invest, LLC, a Delaware limited liability company ("Sovereign Co-Invest"), holds 51,493,478 shares of common (the "Co-Invest Shares"), which is managed by a Management Committee consisting of one manager designated by Silver Lake Partners II, L.P. and one manager designated by TPG GenPar V, L.P. Greg Mondre has been designated by

- Silver Lake Partners II, L.P., and Karl Peterson has been designated by TPG GenPar V, L.P. The managing member of Sovereign Co-Invest, LLC is Sovereign Manager Co-Invest, LLC, a Delaware limited liability company. The members of Sovereign Manager Co-Invest, LLC are TPG GenPar V, L.P. and Silver Lake Partners II, L.P. The address of Sovereign Co-Invest is c/o TPG Global, LLC, 301 Commerce Street, Suite 3300, Fort Worth, TX 76102.
- (5) Includes 1,412,742 shares of common stock underlying options that are currently exercisable or exercisable within 60 days of January 15, 2015 for shares of common stock. Does not include 14,554 performance-based restricted stock units that may vest within 60 days of January 15, 2015 because performance has not been determined.
- (6) Includes 753,299 shares of common stock underlying options that are currently exercisable or exercisable within 60 days of January 15, 2015 for shares of common stock. Does not include 21,178 performance-based restricted stock units that may vest within 60 days of January 15, 2015 because performance has not been determined.
- (7) Includes 1,892,575 shares of common stock underlying options that are currently exercisable or exercisable within 60 days of January 15, 2015 for shares of common stock. Does not include 98,384 performance-based restricted stock units that may vest within 60 days of January 15, 2015 because performance has not been determined.
- (8) Includes 316,822 shares of common stock underlying options that are currently exercisable or exercisable within 60 days of January 15, 2015 for shares of common stock. Does not include 89,613 performance-based restricted stock units that may vest within 60 days of January 15, 2015 because performance has not been determined.
- (9) Includes 314,881 shares of common stock underlying options that are currently exercisable or exercisable within 60 days of January 15, 2015 for shares of common stock. Does not include 62,927 performance-based restricted stock units that may vest within 60 days of January 15, 2015 because performance has not been determined.
- (10) Includes 75,000 shares of common stock underlying options that are currently exercisable or exercisable within 60 days of January 15, 2015 for shares of common stock and 10,000 time-base restricted stock units that vest on February 28, 2015.
- (11) Gary Kusin, who is one of our directors, is a TPG senior advisor. Mr. Kusin has no voting or investment power over and disclaims beneficial ownership of the TPG Shares. The address of Mr. Kusin is c/o TPG Global, LLC, 301 Commerce Street, Suite 3300, Fort Worth, TX 76102. Includes 1,499 time-based restricted stock units that vest on January 17, 2015.
- (12) Greg Mondre, who is one of our directors, is a Managing Partner and Managing Director of Silver Lake. Mr. Mondre has no voting or investment power over, and disclaims beneficial ownership of, the Silver Lake Shares. The address for Mr. Mondre is c/o Silver Lake, 9 West 57th Street, 32nd Floor, New York, NY 10019.
- (13) Includes 1,499 time-based restricted stock units that vest on January 17, 2015.
- (14) Joseph Osnoss, who is one of our directors, is a Managing Director of Silver Lake. Mr. Osnoss has no voting or investment power over, and disclaims beneficial ownership of, the Silver Lake Shares. The address for Mr. Osnoss is c/o Silver Lake, 9 West 57th Street, 32nd Floor, New York, NY 10019.
- (15) Karl Peterson, who is one of our directors, is a TPG Partner. Mr. Peterson has no voting or investment power over and disclaims beneficial ownership of the TPG Shares. The address of Mr. Peterson is c/o TPG Global, LLC, 301 Commerce Street, Suite 3300, Fort Worth, TX 76102.
- (16) Includes 4,953,749 shares of common stock underlying options that are currently exercisable or exercisable within 60 days of January 15, 2015 and 12,998 time-based restricted stock units that vest within 60 days of January 15, 2015. Does not include 329,675 performance-based restricted stock units that may vest within 60 days of January 15, 2015 because performance has not been determined.

CERTAIN RELATIONSHIPS AND RELATED PARTY TRANSACTIONS

The following is a summary of material provisions of various transactions we have entered into with our executive officers, board members or 5% or greater stockholders and their affiliates since January 1, 2011. We believe the terms and conditions in these agreements are reasonable and customary for transactions of these types.

In connection with our initial public offering, we adopted a written related party transaction policy. Pursuant to this policy, the audit committee of the board of directors is responsible for evaluating each related party transaction and determining whether the transaction is fair, reasonable and within our policy, and whether it should be ratified or approved. The audit committee, in evaluating a transaction, considers various factors, including the benefit of the transaction to us, the terms of the transaction and whether they are at arm's-length and in the ordinary course of our business, the direct or indirect nature of the related party's interest in the transaction, the size and expected term of the transaction and other facts and circumstances that bear on the materiality of the related party transaction under applicable law and listing standards. If less than a majority of the members of the audit committee is qualified to ratify or approve a transaction, the audit committee will submit the transaction to the disinterested directors of the board of directors, who will apply the same factors to evaluate, ratify or approve the transaction. The audit committee will review, at least annually, a summary of our transactions with our directors and officers and with firms that employ our directors, as well as any other related party transactions.

We did not have a written policy regarding the review and approval of related person transactions immediately prior to our initial public offering. Nevertheless, with respect to such transactions, it was our policy for our board of directors to consider the nature of and business reason for such transactions, how the terms of such transactions compared to those which might be obtained from unaffiliated third parties and whether such transactions were otherwise fair to and in the best interests of, or not contrary to, our best interests.

Stockholders' Agreement

On March 30, 2007, we entered into a Stockholders' Agreement with the Silver Lake Funds, the TPG Funds and Sovereign Co-Invest, which was amended and restated in connection with the completion of our initial public offering.

The Stockholders' Agreement provides that the Silver Lake Funds and the TPG Funds will have certain nomination rights to designate candidates for nomination to our board of directors and, subject to any restrictions under applicable law or the NASDAQ rules, the ability to appoint members to each board committee.

As set forth in the Stockholders' Agreement, for so long as the Silver Lake Funds collectively own at least 22 million shares of our common stock, they will be entitled to designate for nomination two of the seats on our board of directors. Thereafter, the Silver Lake Funds will be entitled to designate for nomination one director so long as they own at least 7 million shares of our common stock. Further, for so long as the TPG Funds collectively own at least 44 million shares of our common stock, they will be entitled to designate for nomination three of the seats on our board of directors. When the TPG Funds collectively own less than 44 million shares of our common stock, but at least 22 million shares of our common stock, the TPG Funds will be entitled to designate for nomination one director so long as they own at least 7 million shares of our common stock.

In addition, the Silver Lake Funds and the TPG Funds also jointly have the right to designate for nomination one additional director (the "Joint Designee"), who must qualify as independent under the NASDAQ rules and must meet the independence requirements of Rule 10A-3 of the Exchange Act, so long as the Silver Lake Funds and the TPG Funds collectively own at least 10% of their collective share of our common stock held by them at the closing of our initial public offering (the "Closing Date Shares"). However, if the Silver Lake Funds and the

TPG Funds collectively own at least 10% of their collective Closing Date Shares and either individually owns less than 5% of its individual Closing Date Shares, then the Joint Designee shall be designated for nomination solely by the entity that owns more than 5% of its individual Closing Date Shares.

We are required, to the extent permitted by applicable law, to take all necessary action (as defined in the Stockholders' Agreement) to cause the board of directors and the governance and nominating committee to include such persons designated by the Silver Lake Funds or the TPG Funds, as applicable, in the slate of director nominees recommended by the board of directors for election by the stockholders and solicit proxies and consents in favor of such director nominees. Subject to the terms of the Stockholders' Agreement, each Principal Stockholder agrees to vote its shares in favor of the election of the director nominees designated by the Silver Lake Funds and the TPG Funds.

In accordance with the Stockholders' Agreement, the TPG Funds have appointed Mr. Bravante, Mr. Kusin and Mr. Peterson to our board of directors and the Silver Lake Funds has appointed Mr. Mondre and Mr. Osnoss to our board of directors.

In addition, the Stockholders' Agreement contains agreements among the parties, including with respect to transfer restrictions, tag-along rights, drag-along rights and rights of first refusal. The Stockholders' Agreement also provides that, so long as the Silver Lake Funds and the TPG Funds collectively own at least 40% of their collective Closing Date Shares, approval of at least a majority of the board of directors, including at least one director nominated for designation by the Silver Lake Funds and one director nominated by the TPG Funds must be obtained before we are permitted to take any of the following actions:

- · any merger, consolidation or sale of all or substantially all of the assets of the company or any of its subsidiaries;
- any voluntary liquidation, winding up or dissolution of the company or any of its subsidiaries or the initiation of any actions related to a voluntary bankruptcy, reorganization or recapitalization of the company or any of its subsidiaries;
- acquisitions or dispositions, or a related series of acquisitions or dispositions, of assets with a value in excess of \$50 million or the entering into of a joint venture requiring a capital contribution in excess of \$50 million by either the company or any of its subsidiaries;
- any fundamental change in the company's or its subsidiaries' existing lines of business or the entry by the company or any of its subsidiaries into a new significant line of business;
- any amendment to the Certificate of Incorporation or Bylaws of the company or Sabre Holdings;
- incurrence by the company or any of its subsidiaries of any indebtedness or derivatives liability, or any series of indebtedness or derivative liabilities in an aggregate amount in excess of \$150 million or amending in any material respect the terms of existing or future indebtedness or derivatives liability in excess of \$150 million; and
- hiring and termination of our CEO.

In the case of a vacancy on our board of directors created by the removal or resignation of a director designated by the Silver Lake Funds or the TPG Funds, as applicable, the Stockholders' Agreement requires us to nominate an individual designated by such entity for election to fill the vacancy.

Registration Rights Agreement

On March 30, 2007, we entered into a registration rights agreement (the "Registration Rights Agreement") with the TPG Funds, the Silver Lake Funds and Sovereign Co-Invest, which was amended and restated in connection with the completion of our initial public offering in April 2014. This Registration Rights Agreement provides the Silver Lake Funds and the TPG Funds with demand and shelf registration rights following the

expiration of the 180-day lock-up period relating to the initial public offering and Sovereign Co-Invest with the right to participate in such demand and shelf registrations. In addition, the Registration Rights Agreement also provides the Principal Stockholders with piggyback registration rights on any registration statement, other than on Forms S-4, S-8 or any other successor form, to be filed by the company. These registration rights are subject to certain conditions and limitations, including the right of the underwriters to limit the number of shares to be included in a registration statement and our right to delay a registration statement under certain circumstances.

Under the Registration Rights Agreement, we have agreed to pay certain expenses related to any such registration to indemnify the Principal Stockholders against certain liabilities that may arise under the Securities Act.

Directors

Prior to our initial public offering, our directors (other than Messrs. Kellner and Kusin and Ms. Odom) were not compensated for their services as directors. For additional information on the compensation provided to our board of directors, see "Compensation Discussion and Analysis—Director Compensation Program."

Management Services Agreement

On March 30, 2007, we entered into an MSA with affiliates of TPG and Silver Lake (the "Managers") to provide us with management, advisory and consulting services. Pursuant to the MSA, we have been required to pay to the Managers management fees, payable quarterly in arrears, totaling to between \$5 million to \$7 million per year, the actual amount of which is calculated based upon 1% of Adjusted EBITDA, as defined in the MSA, earned by the company in such fiscal year up to a maximum of \$7 million. During the years ended December 31, 2013, 2012 and 2011, the annual management fee paid to the Managers was \$7 million in each year. Additionally, we reimbursed the Managers for all out-of-pocket expenses incurred by them or their affiliates in connection with services provided to us pursuant to the MSA. For the years ended December 31, 2013 and 2012 the amount reimbursed in expenses was \$2 million and \$1 million, respectively. For the year ended December 31, 2011, the amount reimbursed in expenses was not material. In connection with the completion our initial public offering in April 2014 and in contemplation of providing continued services to the company after the initial public offering, the Managers received a fee payable pursuant to the MSA in an amount equal to, in the aggregate, \$21 million plus other unpaid fees and expenses and, thereafter, the MSA was terminated. The MSA included customary exculpation and indemnification provisions in favor of the affiliates of TPG and Silver Lake

Management Stockholders' Agreement

We and certain stockholders, including certain executive officers and directors, have entered into a management stockholders agreement (the "Management Stockholders' Agreement"). The Management Stockholders' Agreement contains certain agreements among the parties including with respect to call rights in certain specified situations for shares of common stock then-currently owned, drag along rights and tag along rights. Pursuant to the Management Stockholders' Agreement, certain stockholders, which group of stockholders excludes our Principal Stockholders, have also agreed not to transfer, sell, assign, pledge, hypothecate or encumber any of the shares of common stock then-currently owned by such stockholder (which can be waived by us at our option at any time), subject to certain limited exceptions, at any time prior to the termination of such Management Stockholders' Agreement. The restrictions on transfer have been waived with effect from October 14, 2014 for certain of our former employees who are party to the Management Stockholders' Agreement holding approximately 3 million shares of common stock and 2 million stock options and with effect from November 21, 2014 for certain of our current and former employees who are party to the Management Stockholders' Agreement holding approximately 1.3 million shares of common stock and 4.2 million stock options. In addition, the Management Stockholders' Agreement provides these stockholders with piggyback registration rights to participate on a pro rata basis in any registered offering in which the TPG Funds or the Silver Lake Funds are registering shares of common stock. Except with respect to the piggyback registration

rights described immediately prior, the Management Stockholders' Agreement terminates if our common stock is registered and if at least 20% of our total outstanding common stock trades regularly in, on or through the facilities of a securities exchange and/or inter-dealer quotation system or any designated offshore securities market, which conditions are expected to be met in connection with the completion of this offering, assuming the Selling Stockholders sell at least 5,415,142 shares. If the Management Stockholders' Agreement does not terminate, the transfer restrictions contained therein would continue to be applicable except to the extent they are waived.

Tax Receivable Agreement

Immediately prior to the closing of our initial public offering, we entered into the TRA which provides the Pre-IPO Existing Stockholders the right to receive future payments from us of 85% of the amount of cash savings, if any, in U.S. federal income tax that we and our subsidiaries realize as a result of the utilization of the Pre-IPO Tax Assets.

In addition, we will pay interest on the payments we will make to the Pre-IPO Existing Stockholders with respect to the amount of this cash savings from the due date (without extensions) of our tax return where we realize this savings to the payment date at a rate equal to LIBOR plus 1.00% per annum. Different timing rules will apply to payments under the TRA to be made to Pre-IPO Award Holders. Such payments will generally be deemed invested in a notional account rather than made on the scheduled payment dates, and the account will be distributed on the fifth anniversary of the initial public offering, together with an amount equal to the net present value of such Pre-IPO Award Holder's future expected payments, if any, under the TRA. Moreover, payments to holders of stock options that were unvested prior to the completion of our initial public offering are subject to vesting on the same schedule as such holder's unvested stock options. See "Risk Factors—We are required to pay to stockholders and equity award holders that were stockholders or equity award holders immediately prior to the closing of our initial public offering 85% of certain tax benefits, and could be required to make substantial cash payments in which the stockholders purchasing shares in this offering will not participate."

For purposes of the TRA, cash savings in income tax are computed by reference to the reduction in the liability for income taxes resulting from the utilization of the tax benefits subject to the TRA. The term of the TRA commenced upon consummation of our initial public offering and continues until there is no potential for any future tax benefit payments.

Our counterparties under the TRA will not reimburse us for any payments previously made if such tax benefits are subsequently disallowed (although future payments would be adjusted to the extent possible to reflect the result of such disallowance). As a result, in such circumstances we could make payments under the TRA that are greater than our actual cash tax savings.

While the actual amount and timing of any payments under the TRA will vary depending upon a number of factors, including the amount and timing of the taxable income we and our subsidiaries generate in the future, and our and our subsidiaries' use of Pre-IPO Tax Assets, we expect that, during the term of the TRA, the payments that we may make could be material. Based on current tax laws and assuming that we and our subsidiaries earn sufficient taxable income to realize the full tax benefits subject to the TRA, (i) we expect that payments under the TRA relating to the Pre-IPO Tax Assets could aggregate to approximately \$330 million to \$380 million over the next six years (assuming no changes in current limitations on our ability to utilize our NOLs under Section 382 of the Code), which we estimate will represent approximately 85% to 95% of the total payments we will be required to make under the TRA and (ii) we do not expect material payments to occur before 2016. Payments to the recipients under the TRA are not conditioned upon the recipient continuing to be an equity holder in the Company.

We recognized a liability of \$321 million after considering the valuation allowance of \$66 million recorded against the Pre-IPO Tax Assets for the payments to be made under the TRA. The TRA liability was recorded as a reduction to additional paid-in capital and an increase to other noncurrent liabilities. No payments have been

made under the TRA during the nine months ended September 30, 2014 and we do not expect material payments to occur prior to 2016. Any payments made under the TRA will be classified as a financing activity in our statement of cash flows. Changes in the utility of the Pre-IPO Tax Assets will impact the amount of the liability that will be paid to our Pre-IPO Existing Stockholders. Changes in the utility of these Pre-IPO Tax Assets are recorded in income tax expense (benefit) and any changes in the obligation under the TRA is recorded in other income (expense). We plan to use cash flow from operations and availability under our credit facilities to fund this obligation.

If we undergo a Change of Control, the TRA will terminate and we will be required to make a payment equal to the present value of future payments under the TRA, which payment would be based on certain assumptions, including those relating to our and our subsidiaries' future taxable income. Additionally, if we sell or otherwise dispose of any of our subsidiaries in a transaction that is not a Change of Control, we will be required to make a payment equal to the present value of future payments under the TRA attributable to the Pre-IPO Tax Assets of such subsidiary that is sold or disposed of, applying the assumptions described above.

The TRA provides that in the event that we breach any of our material obligations under it, whether as a result of our failure to make any payment when due (subject to a specified cure period), failure to honor any other material obligation under it or by operation of law as a result of the rejection of it in a case commenced under the United States Bankruptcy Code or otherwise, then all our payment and other obligations under the TRA will be accelerated and will become due and payable applying the same assumptions described above. Such payments could be substantial and could exceed our actual cash tax savings under the TRA.

Certain transactions by the company could cause it to recognize taxable income (possibly material amounts of income) without a current receipt of cash. Payments under the TRA with respect to such taxable income would cause a net reduction in our available cash. For example, transactions giving rise to cancellation of debt income, the accrual of income from original issue discount or deferred payments, a "triggering event" requiring the recapture of dual consolidated losses, or "Subpart F" income would each produce income with no corresponding increase in cash. In these cases, we may use some of the Pre-IPO Tax Assets to offset income from these transactions and, under the TRA, would be required to make a payment to our Pre-IPO Existing Stockholders even though we receive no cash from such income.

Because we are a holding company with no operations of our own, our ability to make payments under the TRA is dependent on the ability of our subsidiaries to make distributions to us. To the extent that we are unable to make payments under the TRA for specified reasons, such payments will be deferred and will accrue interest at a rate of LIBOR plus 1.00% per annum until paid.

In the event that any determinations must be made under or any dispute arises involving the TRA, the Pre-IPO Existing Stockholders will be represented by a shareholder representative that is an entity controlled by the TPG Funds and the Silver Lake Funds. In any such instance, should any representatives of the TPG Funds and the Silver Lake Funds then be serving on our board of directors, such directors will be excluded from decisions of the board related to the relevant determination or dispute.

The TRA is filed as an exhibit to the registration statement of which this prospectus forms part and the foregoing description of the TRA is qualified by reference thereto.

Certain Relationships

From time to time, we do business with other companies affiliated with the Principal Stockholders. We believe that all such arrangements have been entered into in the ordinary course of business and have been conducted on an arms-length basis.

DESCRIPTION OF CAPITAL STOCK

The following is a description of the material terms of our third amended and restated certificate of incorporation (the "Certificate of Incorporation") and second amended and restated bylaws (the "Bylaws") as they are in effect as of January 23, 2015. This description may not contain all of the information that is important to you. To understand them fully, you should read our Certificate of Incorporation and Bylaws, copies of which are filed as exhibits to the registration statement of which this prospectus forms part, as well as the relevant portions of the Delaware General Corporation Law, as amended ("DGCL").

For purposes of calculating the Principal Stockholders' share ownership thresholds described under "—Anti-Takeover Effects of Provisions of Our Certificate of Incorporation and Our Bylaws", the shares of common stock owned by Sovereign Co-Invest will be deemed to be owned by the Principal Stockholders for purposes of such calculations so long as these shares are owned directly by Sovereign Co-Invest or the managing member of Sovereign Co-Invest has been granted a proxy for purposes of voting such shares.

Common Stock

General. Our Certificate of Incorporation authorizes the issuance of up to 1 billion shares of common stock, par value \$0.01. On January 15, 2015, there were 267,865,537 shares of common stock outstanding. None of our outstanding common stock has been designated as non-voting.

Voting Rights. Holders of common stock are entitled to one vote for each share held on all matters submitted to a vote of stockholders and do not have cumulative voting rights. Accordingly, holders of a majority of the shares of common stock entitled to vote in any election of directors may elect all of the directors standing for election. Except for the election of directors, if a quorum is present, an action on a matter is approved if the votes cast favoring the action or matter exceed the votes cast against the action or matter, unless the vote of a greater number is required by applicable law, the DGCL, our Certificate of Incorporation or our Bylaws. The election of directors will be determined by a plurality of the votes cast in respect of the shares present in person or represented by proxy at the meeting and entitled to vote, meaning that the nominees with the greatest number of votes cast, even if less than a majority, will be elected. The rights, preferences and privileges of holders of common stock are subject to, and may be impacted by, the rights of the holders of shares of any series of preferred stock that we may designate and issue in the future.

Dividends. Holders of our common stock are entitled to receive ratably those dividends, if any, as may be declared by the board of directors out of legally available funds.

Liquidation, *Dissolution*, *and Winding Up*. Upon our liquidation, dissolution or winding up, the holders of our common stock will be entitled to share ratably in the net assets legally available for distribution to stockholders after the payment of all of our debts and other liabilities.

Preemptive Rights. Holders of our common stock have no preemptive or conversion rights or other subscription rights, and there are no redemption or sinking funds provisions applicable to our common stock.

Assessment. All outstanding shares of our common stock are fully paid and nonassessable.

Preferred Stock

Our Certificate of Incorporation authorizes the issuance of up to 225 million shares of preferred stock. Under our Certificate of Incorporation, our board of directors may issue additional shares of preferred stock, without stockholder approval, in such series and with such designations, preferences, conversion or other rights, powers, including voting powers, and qualifications, limitations or restrictions thereof, as the board of directors

deems appropriate. While the board of directors has no current intention of doing so, it could, without stockholder approval, issue shares of preferred stock with voting, conversion and other rights that could adversely affect the voting power and impact other rights of the holders of the common stock. Our board of directors may issue shares of preferred stock as an anti-takeover measure without any further action by the holders of common stock. This may have the effect of delaying, deferring or preventing a change of control of our company by increasing the number of shares necessary to gain control of the company. Our board of directors has not authorized the issuance of any shares of preferred stock, and we have no agreements or current plans for the issuance of any shares of preferred stock.

Anti-Takeover Effects of Provisions of Our Certificate of Incorporation and Our Bylaws

Our Certificate of Incorporation and our Bylaws contain provisions that may delay, defer or discourage another party from acquiring control of us. We expect that these provisions will discourage coercive takeover practices or inadequate takeover bids. These provisions are also designed to encourage persons seeking to acquire control of us to first negotiate with the board of directors, which we believe may result in an improvement of the terms of any such acquisition in favor of our stockholders. However, they may also discourage acquisitions that some stockholders may favor. These provisions include:

Classified Board. Our Certificate of Incorporation provides that our board of directors is divided into three classes of directors, with the classes as nearly equal in number as possible. As a result, approximately one-third of our board of directors is elected each year. The classification of directors has the effect of making it more difficult for stockholders to change the composition of our board. Our Certificate of Incorporation also provides that, subject to any rights of holders of preferred stock to elect additional directors under specified circumstances, the number of directors is fixed exclusively pursuant to a resolution adopted by the board of directors, provided that, the board of directors shall consist of not fewer than five directors, nor more than eleven directors; provided, however, prior to the time when the Principal Stockholders beneficially own, collectively, less than 40% of the outstanding shares of our common stock, the board of directors shall not consist of more than nine directors. Our board of directors is currently comprised of eight directors.

Authorized but Unissued or Undesignated Capital Stock. Our authorized capital stock consists of 1 billion shares of common stock and 225 million shares of preferred stock. A large quantity of authorized but unissued shares may deter potential takeover attempts because of the ability of our board of directors to authorize the issuance of some or all of these shares to a friendly party, or to the public, which would make it more difficult for a potential acquirer to obtain control of us. This possibility may encourage persons seeking to acquire control of us to negotiate first with our board of directors. The authorized but unissued stock may be issued by the board of directors in one or more transactions. In this regard, our Certificate of Incorporation grants the board of directors broad power to establish the rights and preferences of authorized and unissued preferred stock. The issuance of shares of preferred stock pursuant to the board of directors' authority described above could decrease the amount of earnings and assets available for distribution to holders of common stock and adversely affect the rights and powers, including voting rights, of such holders and may have the effect of delaying, deferring or preventing a change of control. The preferred stock could also be used in connection with the issuance of a shareholder rights plan, sometimes referred to as a "poison pill." Our board of directors is able to implement a shareholder rights plan without further action by our stockholders. The board of directors does not currently intend to seek stockholder approval prior to any issuance of preferred stock, unless otherwise required by law.

Action by Written Consent. Our Certificate of Incorporation provides that stockholder action can be taken only at an annual meeting or special meeting of stockholders and cannot be taken by written consent in lieu of a meeting once the Principal Stockholders cease to beneficially own, collectively, more than 40% of the outstanding shares of our common stock.

Special Meetings of Stockholders. Our Certificate of Incorporation provides that special meetings of our stockholders may be called only by our board of directors or the chairman of the board of directors; provided,

however, at any time when the Principal Stockholders beneficially own, collectively, at least 40% of the outstanding shares of our common stock, special meetings of our stockholders may also be called by the board of directors, the chairman of the board of directors or the board of directors or the chairman of the board at the request of either the Silver Lake Funds or the TPG Funds. Our Bylaws prohibit the conduct of any business at a special meeting other than as specified in the notice for such meeting.

Advance Notice Procedures. Our Bylaws establish advance notice procedures with respect to stockholder proposals and the nomination of candidates for election as directors, other than nominations made by or at the direction of the board of directors. In order for any matter to be "properly brought" before a meeting, a stockholder will have to comply with advance notice requirements and provide us with certain information. Generally, to be timely, a stockholder's notice must be received at our principal executive offices not earlier than the opening of business 120 days prior, and not later than the close of business 90 days before, the first anniversary date of the immediately preceding annual meeting of stockholders. Our Bylaws also specify requirements as to the form and content of a stockholder's notice. Under our Bylaws, the board of directors may adopt by resolution the rules and regulations for the conduct of meetings. These advance notice provisions do not apply to the Silver Lake Funds or the TPG Funds so long as the Stockholders' Agreement remains in effect. Except to the extent inconsistent with such rules and regulations adopted by the board of directors, the chairman of the meeting of stockholders shall have the right to adopt rules and regulations for the conduct of meetings, which may have the effect of precluding the conduct of certain business at a meeting if the rules and regulations are not followed. These provisions may also defer, delay or discourage a potential acquirer from conducting a solicitation of proxies to elect the acquirer's own slate of directors or otherwise attempting to influence or obtain control of us.

Super Majority Approval Requirements. Our Certificate of Incorporation and Bylaws provide that the board of directors is expressly authorized to adopt, make, alter, amend or repeal our Bylaws without a stockholder vote in any matter not inconsistent with the laws of the state of Delaware. For as long as the Principal Stockholders beneficially own, collectively, at least 40% of the outstanding shares of our common stock, any adoption, alteration, amendment or repeal of our Bylaws by our stockholders requires the affirmative vote of the holders of a majority of the voting power of our outstanding common stock. At any time when the Principal Stockholders beneficially own, collectively, less than 40% of the outstanding shares of our common stock, any adoption, alteration, amendment, or repeal of our Bylaws by our stockholders requires the affirmative vote of holders of at least 75% of the voting power of our outstanding common stock.

The DGCL provides generally that the affirmative vote of a majority of the outstanding shares then entitled to vote is required to amend a corporation's certificate of incorporation, unless the certificate of incorporation requires a greater percentage. Our Certificate of Incorporation provides that at any time when the Principal Stockholders beneficially own, collectively, less than 40% of the outstanding shares of our common stock, certain specified provisions in our Certificate of Incorporation, including those relating to actions by written consent of stockholders, calling of special meetings by stockholders, a classified board, the requirements for the number and removal of directors and amendment of the Certificate of Incorporation and Bylaws, may be amended only by a vote of at least 75% of the voting power of our outstanding common stock.

The combination of the classification of our board of directors, the lack of cumulative voting and the supermajority voting requirements make it more difficult for our existing stockholders to replace our board of directors as well as for another party to obtain control of us by replacing our board of directors. Because our board of directors has the power to retain and discharge our officers, these provisions could also make it more difficult for existing stockholders or another party to effect a change in management.

These provisions may have the effect of deterring hostile takeovers or delaying or preventing changes in control of our management or of us, such as a merger, reorganization or tender offer. These provisions are intended to enhance the likelihood of continued stability in the composition of our board of directors and its policies and to discourage certain types of transactions that may involve an actual or threatened acquisition of us.

These provisions are designed to reduce our vulnerability to an unsolicited acquisition proposal. The provisions are also intended to discourage certain tactics that may be used in proxy fights. However, such provisions could have the effect of discouraging others from making tender offers for our shares and, as a consequence, they may also inhibit fluctuations in the market price of our shares of common stock that could result from actual or rumored takeover attempts.

Removal of Directors. Until the point in time at which the Principal Stockholders no longer beneficially own shares representing, collectively, at least 40% of the outstanding shares of our common stock, any director may be removed from office at any time, with or without cause, by holders of a majority of the voting power of our outstanding common stock. Our Certificate of Incorporation provides that, after the point in time at which the Principal Stockholders no longer beneficially own shares representing, collectively, at least 40% of the outstanding shares of our common stock, our directors may be removed only for cause by the affirmative vote of at least 75% of the voting power of our outstanding common stock. This requirement of a supermajority vote to remove directors could enable a minority of our stockholders to prevent a change in the composition of our board.

Business Combinations with Interested Stockholders

Pursuant to our Certificate of Incorporation, we have opted out of the provisions of Section 203 of the DGCL, which regulates business combinations with "interested stockholders," but only until the first date on which each of the Principal Stockholders and their affiliates no longer meets the requirements to be an "interested stockholder" as defined by Section 203 of the DGCL, but excluding for purposes thereof, clause (ii) of such definition of "interested stockholder."

Corporate Opportunities

Our Certificate of Incorporation provides that we renounce, to the fullest extent permitted by applicable law, any interest or expectancy in the business opportunities of our Principal Stockholders and their affiliates. In addition our Certificate of Incorporation provides that the Principal Stockholders have no obligation to offer us or even communicate to us an opportunity to participate in business opportunities presented to such Principal Stockholder or its respective affiliates even if the opportunity is one that we might reasonably have pursued (and therefore may be free to compete with us in the same business or similar businesses of which we or our affiliates now engage or propose to engage) and that, to the fullest extent permitted by applicable law, neither the Principal Stockholders nor their respective affiliates will be liable to us or our stockholders for breach of any duty by reason of any such activities described immediately above. Stockholders are deemed to have notice of and consented to this provision of our Certificate of Incorporation.

Limitation of Liability and Indemnification of Officers and Directors

Our Certificate of Incorporation provides that no director shall be personally liable to us or any of our stockholders for monetary damages for breach of fiduciary duty as a director, except to the extent such exemption from liability or limitation thereof is not permitted under the DGCL. Our Bylaws provide that we will indemnify, to the fullest extent permitted by the DGCL, any person made or threatened to be made a party to any action or is involved in a proceeding by reason of the fact that the person is or was our director or officer, or our director or officer who, while a director or officer, is or was serving at the request of the company as a director, officer, employee, agent or manager of another corporation, partnership, limited liability company, joint venture, trust or other enterprise or non-profit entity, including service with respect to an employee benefit plan. Our Bylaws also provide that, subject to applicable law, the company may, by action of its board of directors, grant rights to indemnification and advancement of expenses to persons other than its directors and officers with such scope and effect as the board of directors may then determine. We have entered into customary indemnification agreements with each of our directors that provide them, in general, with customary indemnification in connection with their service to us or on our behalf.

Choice of Forum

Our Certificate of Incorporation provides that unless we consent to the selection of an alternate forum, the Court of Chancery of the State of Delaware is the sole and exclusive forum for any derivative action or proceeding brought on our behalf; any action asserting a breach of fiduciary duty; any action asserting a claim against us arising pursuant to the DGCL, our Certificate of Incorporation or Bylaws; or any action asserting a claim against us that is governed by the internal affairs doctrine. Any person or entity purchasing or otherwise acquiring any interest in our shares of common stock shall be deemed to have notice of and consented to the forum provisions in our Certificate of Incorporation.

Transfer Agent and Registrar

American Stock Transfer & Trust Company, LLC is the transfer agent and registrar for our common stock.

Registration Rights

For a description of registration rights with respect to our common stock, see the information under the heading "Certain Relationships and Related Party Transactions—Registration Rights Agreement."

Exchange

Our common stock is listed on the NASDAQ under the symbol "SABR."

DESCRIPTION OF CERTAIN INDEBTEDNESS

The following descriptions of our indebtedness are qualified in their entirety by reference to their respective governing documents which are filed as exhibits to the registration statement of which this prospectus is a part.

Senior Secured Credit Facilities

On February 19, 2013, Sabre GLBL completed a refinancing of its former senior secured credit facilities pursuant to an amended and restated credit agreement (the "Amended and Restated Credit Agreement"). As part of this refinancing, it repaid or converted all outstanding term loans totaling \$2,177 million and obtained new senior secured credit facilities consisting of (i) a term loan facility (the "Term Loan B") in an aggregate principal amount of \$1,775 million; (ii) a term loan facility (the "Term Loan C") in an aggregate principal amount of \$425 million; and (iii) a multi-currency revolver (the "Revolver") in an aggregate principal amount of \$352 million. The Revolver includes a letter of credit sub-facility in an aggregate principal amount equal to \$350 million and a swingline loan sub-facility in an aggregate principal amount of \$75 million.

The Amended and Restated Credit Agreement also allows for the incurrence of incremental term loans and increases in the revolving commitments, subject to certain conditions and an aggregate cap of \$500 million plus an additional amount to the extent that the Senior Secured First-Lien Net Leverage Ratio (as defined in the Amended and Restated Credit Agreement) would not exceed 4.0:1.0. This ratio is calculated as senior secured first-lien debt (net of cash) to LTM Debt Covenant EBITDA (as defined in the Amended and Restated Credit Agreement).

On September 30, 2013, Sabre GLBL entered into an incremental amendment to provide for incremental term loans in an aggregate principal amount of \$350 million (the "Incremental Term Loan Facility" and together with the Term Loan B, the Term Loan C and the Revolver, the "Credit Facility") under the Amended and Restated Credit Agreement. Sabre GLBL has used a portion, and intends to use the remainder of, the proceeds of the Incremental Term Loan Facility working capital and one-time costs associated with the Expedia SMA and sale of TPN, including the payment of travel suppliers for travel consumed that originated on our technology platforms, and for general corporate purposes.

On February 20, 2014, Sabre GLBL entered into (i) an amendment to the Amended and Restated Credit Agreement to, among other things, reduce the interest rate margins applicable to the Term Loan B and to reduce the Eurocurrency rate floor and base rate floor, (ii) a revolver extension amendment to extend the maturity date of \$317 million of the Revolver and (iii) an incremental revolving credit facility amendment to provide for an revolving commitment increase of \$53 million under the extended portion of the Revolver.

In April 2014, we made partial prepayments totaling \$296 million of our outstanding indebtedness under the Term Loan C portion of our senior secured credit facilities using proceeds from our initial public offering.

As of September 30, 2014, we had \$3,102 million of indebtedness outstanding in addition to \$345 million of availability under the revolving portion of our Credit Facility, after taking into account the availability reduction of \$60 million for letters of credit issued under the revolving portion. Of this indebtedness, none will be due on or before the end of 2015.

The following is a summary of the material terms of the Amended and Restated Credit Agreement, as amended by the Incremental Term Loan Facility described above (the "Credit Agreement"). The description does not purport to be complete and is qualified in its entirety by reference to the provisions of the Credit Agreement.

Maturity. The Term Loan B and the Incremental Term Loan Facility both mature on February 19, 2019. The Term Loan C matures on February 19, 2018, but is expected to be fully repaid through quarterly repayments ending on the last business day of December 2017. A portion of the commitments under the Revolver terminate

on February 19, 2018 with the remainder terminating on February 19, 2019 (subject to an accelerated maturity of November 19, 2018 if on November 19, 2018, the Term Loan B (or permitted refinancings thereof) remains outstanding with a maturity date occurring less than one year after the maturity date of the extended portion of the Revolver).

Sabre GLBL must make quarterly repayments in an amount equal to 0.25% of the original aggregate principal amount outstanding under the Term Loan B as of February 19, 2013 and 0.25% of the original aggregate principal amount outstanding under the Incremental Term Loan Facility as of September 30, 2013. The scheduled quarterly repayments are approximately \$21 million annually and are due on the last business day of each March, June, September and December.

As a result of the April 2014 prepayment of Term Loan C, quarterly principal payments on Term Loan C are no longer required.

Guarantee. Sabre GLBL's obligations under the Credit Agreement are guaranteed on a senior secured basis by Sabre Holdings and each of Sabre GLBL's existing and future wholly owned material domestic subsidiaries, other than certain excluded subsidiaries as set forth in the Credit Agreement (such guarantors, together with Sabre GLBL, the "Loan Parties").

Security and Ranking. Sabre GLBL's obligations under the Credit Agreement are secured by a perfected first priority security interest in substantially all of each Loan Party's tangible and intangible assets, including capital stock of Sabre GLBL and capital stock of domestic subsidiaries directly held by any Loan Party and 65% of the voting capital stock of material foreign subsidiaries directly held by a Loan Party. The first-priority security interest in these assets are shared on a pari passu basis with the first priority security interest securing the 2019 Notes. For so long as the 2016 Notes (as defined below) remain outstanding, certain properties and capital stock and debt of subsidiaries that own such properties are excluded from the collateral securing Sabre GLBL's obligations under the Credit Agreement.

Interest. The term loans made under the Term Loan B bear interest at a rate equal to the adjusted Eurocurrency rate (subject to a 1.00% floor) plus 3.00% to 3.25% per annum or, at Sabre GLBL's option, the base rate (subject to a 2.00% floor) plus 2.00% to 2.25% per annum, in each case based on the Senior Secured First-Lien Net Leverage Ratio. The Credit Agreement also provides for an increase in such rates to maintain a difference of not more than 50 bps relative to future incremental term loans.

The term loans made under the Term Loan C bear interest at a rate equal to the adjusted Eurocurrency rate (subject to a 1.00% floor) plus 2.50% to 3.00% per annum or, at Sabre GLBL's option, the base rate (subject to a 2.00% floor) plus 1.50% to 2.00% per annum, in each case based on the Senior Secured First-Lien Net Leverage Ratio.

The term loans made under the Incremental Term Loan Facility bear interest at a rate equal to the adjusted Eurocurrency rate (subject to a 1.00% floor) plus 3.00% to 3.50% per annum or, at Sabre GLBL's option, the base rate (subject to a 2.00% floor) plus 2.00% to 2.50% per annum, in each case based on the Senior Secured First-Lien Net Leverage Ratio. The Credit Agreement also provides for an increase in such rates to maintain a difference of not more than 50 bps relative to future incremental term loans.

The average effective interest rates on the term loans excluding the impact of our interest rate swaps for the fiscal years ended December 31, 2013, 2012 and 2011 were 6.21%, 5.65% and 2.72%, respectively. The average effective interest rate on the term loans including the impact of our interest rate swaps for the fiscal years ended December 31, 2013, 2012 and 2011 were 6.86%, 6.53% and 4.31%, respectively.

The revolving loans made under the Revolver bear interest at a rate equal to the adjusted Eurocurrency rate plus (x) 3.25% to 3.75% per annum for the portion allocable to the non-extended portion of the Revolver and

(y) 3.00% to 2.75% per annum for the portion allocable to the extended portion of the Revolver or, at Sabre GLBL's option (in the case of U.S. dollar-denominated revolving loans only), the base rate plus (x) 2.25% to 2.75% per annum for the portion allocable to the non-extended portion of the Revolver and (y) 1.75% to 2.00% per annum for the portion allocable to the extended portion of the Revolver, in each case based on the Senior Secured First-Lien Net Leverage Ratio. In addition, the Revolver is subject to a commitment fee payable quarterly in arrears ranging from 0.375% to 0.500% per annum, based on the Senior Secured First-Lien Net Leverage Ratio, on the daily amount of the undrawn portion of the revolving commitments.

Prepayments. Sabre GLBL may, at its option, voluntarily prepay any amounts outstanding under the Credit Agreement in whole or in part without premium or penalty. However, if Sabre GLBL prepays or refinances the term loans under the Term Loan B prior to August 20, 2014 with long-term bank debt financing that is marketed or syndicated to banks and other institutional investors and is incurred for the primary purpose of reducing the effective yield, it will be required to pay a repricing premium of 1.0% of the principal amount that is refinanced.

In addition, Sabre GLBL is required to make mandatory prepayments under the Credit Agreement in certain situations, depending on the Senior Secured First-Lien Net Leverage Ratio, including but not limited to: a percentage of excess cash flow; a percentage of proceeds from certain asset dispositions; the amount of indebtedness incurred other than permitted indebtedness; and the amount of borrowings under the Revolver exceeding the commitments under such facility.

Extensions, Refinancings and Incremental Credit Extension. Sabre GLBL may, without further approval from a majority of lenders, (a) extend the revolving commitments and term loans in one or more tranches, (b) refinance the revolving commitments and term loans with one or more new facilities with secured, subordinated or unsecured notes or loans, and (c) issue incremental credit in the form of incremental term loans, revolving commitment increases or additional secured, subordinated or unsecured notes or loans; in each case upon the satisfaction of certain conditions.

Covenants. The Credit Agreement contains certain affirmative covenants, including, among others, covenants to furnish the lenders with financial statements and other financial information, to provide the lenders notice of material events and information regarding collateral, to cause certain newly formed restricted subsidiaries to guarantee and pledge their assets as security for the Credit Agreement, to correct documentation with respect to the collateral, to provide the agent with mortgages to secure real property, as necessary, and to maintain title insurance policies with respect to any such mortgaged property, and to only redesignate restricted subsidiaries as unrestricted subsidiaries and vice versa in certain situations specified in the Credit Agreement.

The Credit Agreement contains negative covenants that restrict the ability of Sabre GLBL and its restricted subsidiaries, subject to certain exceptions, to incur additional indebtedness, grant liens on assets, undergo fundamental changes, make investments, sell assets, make acquisitions, make restricted payments, engage in transactions with its affiliates, amend or modify certain agreements and charter documents and change its fiscal year. The Credit Agreement also contains negative covenants that restrict the ability of Sabre Holdings to engage in any business or operations other than those incidental to ownership of Sabre and other activities specifically permitted under the Credit Agreement, including the performance of its obligations with respect to its existing indebtedness, any public offering of equity interests and certain financing activities. Sabre Holdings is also restricted from creating or acquiring any material direct subsidiaries other than Sabre GLBL or any holding company for Sabre GLBL.

In addition, Sabre GLBL is required to maintain a Senior Secured First-Lien Net Leverage Ratio as of any fiscal quarter end if on such date the sum of (x) outstanding loans under the Revolver, (y) letters of credit issued under the Revolver that guarantee debt for borrowed money, capital leases or obligations evidenced by notes or other instruments and (z) other letters of credit issued under the Revolver in excess of \$50 million (but only to the extent of such excess), exceeds 20% of the principal amount of the Revolver. The applicable Senior Secured First-Lien Net Leverage Ratio is 5.5:1.0, declining to 5.0:1.0, 4.5:1.0 and 4.0:1.0 on March 31, 2014, March 31, 2015 and March 31, 2016, respectively.

If certain material travel event disruptions set forth in the Credit Agreement occur, the foregoing requirement is suspended from the last date of the quarter in which such disruption occurs until the last date of the second succeeding quarter; however, during such suspension period, Sabre may be subject to additional restrictions on its ability to make restricted payments, acquisitions or investments.

As of September 30, 2014, Sabre GLBL and Sabre Holdings were in compliance with all covenants under the Credit Agreement.

8.5% Senior Secured Notes due 2019

On May 9, 2012, Sabre GLBL issued \$400 million aggregate principal amount of senior secured notes due 2019 ("Initial 2019 Notes"), bearing interest at a rate of 8.5% per annum. On September 27, 2012, Sabre GLBL issued an additional \$400 million aggregate principal amount of senior secured notes due 2019, under the same indenture and bearing interest at a rate of 8.5% per annum, to be treated as a single series with the Initial 2019 Notes and with substantially the same terms as the Initial 2019 Notes (together with the Initial 2019 Notes, the "2019 Notes").

In May 2014, we exercised our contingent call option and prepaid \$320 million, or 40%, of the outstanding principal on the 2019 Notes at the redemption price of 108.5% of the principal amount. As a result of the prepayment, we recognized a loss on extinguishment of \$30 million, which included the \$27 million redemption premium.

The following is a summary of the material terms of the 2019 Notes. This description does not purport to be complete and is qualified, in its entirety, by reference to the provisions of the indenture governing the 2019 Notes.

Maturity. The 2019 Notes mature on May 15, 2019.

Guarantee. Sabre GLBL's obligations under the 2019 Notes are guaranteed on a senior secured basis by Sabre Holdings and each of Sabre GLBL's existing and future wholly owned material domestic subsidiaries, other than certain excluded subsidiaries as set forth in the Credit Agreement.

Security. The 2019 Notes and related guarantees are secured, subject to permitted liens, by a first-priority security interest in substantially all the assets of Sabre GLBL and each of the guarantors.

Interest. Interest on the 2019 Notes is payable semi-annually on May 15 and November 15 of each year, commencing November 15, 2012.

Ranking. The 2019 Notes are general senior secured obligations of Sabre GLBL and each guarantor. They rank equally in right of payment to all existing and future unsubordinated indebtedness of Sabre GLBL and senior in right of payment to all existing and future subordinated indebtedness of Sabre GLBL They are effectively senior to all unsecured indebtedness of Sabre GLBL (including Sabre GLBL's guarantee of the 2016 Notes), to the extent of the value of the collateral securing the 2019 Notes, which it shares *pari passu* with the Credit Facility. They are structurally subordinated to all existing and future indebtedness, claims of holders of preferred stock and other liabilities of subsidiaries of the Sabre GLBL that do not guarantee the 2019 Notes.

Optional Redemption. The 2019 Notes are redeemable, in whole or in part, at any time and at Sabre GLBL's option. Before May 15, 2015, the applicable redemption price is equal to 100% of the principal amount of the 2019 Notes redeemed plus accrued and unpaid interest, if any, to the redemption date and a "make-whole" premium. On or after May 15, 2015, the 2019 Notes may be redeemed at the redemption prices set forth in the indenture plus accrued and unpaid interest, if any, to the redemption date. In addition, until May 15, 2015, Sabre GLBL may, at its option, redeem up to 40% of the aggregate principal amount of the 2019 Notes at a redemption

price equal to 108.5% of the principal amount of the 2019 Notes redeemed, plus accrued and unpaid interest to the redemption date to be paid from the net proceeds received from one or more Equity Offerings (as defined in the indenture governing the 2019 Notes), provided that (i) at least 50% of the aggregate principal amount of the 2019 Notes remains outstanding immediately after each such redemption and (ii) each such redemption occurs within 120 days of the date of closing of each such Equity Offering.

Covenants. The 2019 Notes include certain non-financial covenants, including restrictions on incurring certain types of indebtedness, creation of liens on certain assets, making of certain investments, and payment of dividends. These covenants are similar in nature to those existing on the Credit Facility.

As of September 30, 2014, Sabre GLBL was in compliance with all covenants under the indenture for the 2019 Notes.

8.35% Senior Notes due 2016

On March 13, 2006, Sabre Holdings issued \$400 million aggregate principal amount of senior unsecured notes due 2016 ("2016 Notes"), that initially bore interest at a rate of 6.35% per annum. On March 16, 2007, the interest rate on the 2016 Notes increased to 8.35% per annum, due to a credit rating decline resulting from the increased indebtedness associated with the sale of Sabre Holdings to private investors.

The following is a summary of the material terms of the 2016 Notes. This description does not purport to be complete and is qualified, in its entirety, by reference to the provisions of the indenture by and between Sabre Holdings and SunTrust Bank dated as of August 7, 2001, as supplemented by a second supplemental indenture dated as of March 13, 2006, governing the 2016 Notes.

Maturity. The 2016 Notes mature on March 15, 2016.

Guarantee. Sabre Holdings' obligations under the 2016 Notes are guaranteed on a senior, unsecured basis by Sabre GLBL

Interest. Interest on the 2016 Notes is payable semi-annually on March 15 and September 15 of each year, commencing September 15, 2006. Interest on the 2016 Notes may increase by up to two percentage points per annum to a maximum rate of 8.35% per annum in the event credit ratings of the 2016 Notes decline below certain thresholds after the occurrence of a change of control (as occurred in March 2007); however, upon subsequent improvements to the credit ratings, the interest rate on the 2016 Notes could decrease to a lower rate, with a floor of 6.35% per annum.

Ranking. The 2016 Notes are general unsecured obligations of Sabre Holdings. They rank equally in right of payment with all other existing and future unsecured indebtedness of Sabre Holdings. They are effectively subordinated to all existing and future secured indebtedness, including the Credit Agreement and the 2019 Notes, to the extent of the value of the assets securing such indebtedness. They are structurally subordinated to all existing and future indebtedness and other liabilities of Sabre Holdings' subsidiaries, including Sabre GLBL's obligations under the Credit Agreement and the 2019 Notes and its subsidiaries' guarantees of obligations under the Credit Agreement, the Mortgage Facility (as defined below) and trade payables.

Optional Redemption. The 2016 Notes are redeemable, in whole or in part, at any time and at Sabre Holdings' option. The applicable redemption price is the sum of (i) the greater of (x) 100% of the principal amount outstanding and (y) the sum of the remaining principal and interest payments, reduced to present value based on the adjusted treasury rate plus 30 bps, and (ii) accrued and unpaid interest as of the redemption date.

Covenants. The 2016 Notes include certain non-financial covenants, including restrictions on incurring certain secured indebtedness without ratably securing obligations under the 2016 Notes, subject to certain exceptions; entering into certain sale and leaseback transactions; and entering into mergers, consolidations or a transfer of substantially all its assets.

As of September 30, 2014, Sabre Holdings was in compliance with all covenants under the indentures governing the 2016 Notes.

Mortgage Facility

On March 29, 2007, we purchased through Sabre Headquarters, LLC, our special purpose subsidiary, the buildings, land and furniture and fixtures located at our headquarters facilities in Southlake, Texas, which were previously financed under a capital lease facility. The total purchase price of the assets was \$104 million. The purchase was financed through \$85 million borrowed under the mortgage facility ("Mortgage Facility") and \$19 million from cash on hand. The Mortgage Facility carries an interest rate of 5.7985% per annum. The following is a summary of the material terms of the Mortgage Facility. This description does not purport to be complete and is qualified, in its entirety, by reference to the provisions of the Mortgage Facility.

Maturity. The Mortgage Facility matures on March 1, 2017 and all unpaid principal will be due at that time. As of September 30, 2014, \$82 million remained outstanding under the Mortgage Facility.

Interest. Payments on the Mortgage Facility are payable monthly on the first business day of each month. Payments made through April 1, 2012 were applied to accrued interest only. Subsequent to that date, a portion of payments is also applied to the principal balance of the note.

Security. The Mortgage Facility is secured by a perfected first priority security interest in the land and improvements located at our headquarters facilities in Southlake, Texas.

Covenants. Sabre Headquarters, LLC is subject to various customary affirmative covenants under the Mortgage Facility, including, but not limited to: payment of property taxes, granting of lender access to inspect the properties, cooperating in legal proceedings, obtaining insurance awards, providing financial statements, providing estoppel certificates, paying foreclosure costs, lender consent to any leases and lender consent to certain alterations and improvements. The Mortgage Facility also contains various customary negative covenants, including restrictions on incurring liens other than permitted liens, dissolving the borrower or changing its business, forgiving debt, changing its principal place of business and transferring the property.

As of September 30, 2014, Sabre Headquarters, LLC was in compliance with all covenants under the Mortgage Facility.

SHARES ELIGIBLE FOR FUTURE SALE

Future sales of substantial amounts of common stock, including shares issued upon exercise of options, in the public market, or the anticipation of such sales or the perception that such sales may occur, could adversely affect the market price of our common stock prevailing from time to time and could impair our ability to raise capital through sales of our equity securities. No prediction can be made as to the effect, if any, future sales of shares, or the availability of shares for future sales, will have on the market price of our common stock prevailing from time to time.

The 45,080,000 shares of common stock sold in our initial public offering are freely tradable without restriction or further registration under the Securities Act, except for any such shares which may be held or acquired by an "affiliate" of ours, as that term is defined in Rule 144 of the Securities Act ("Rule 144"), which shares are subject to the volume limitations and other restrictions of Rule 144 described below.

Sales of Restricted Shares

We expect all of the shares of common stock being sold in this offering will be freely tradable without restriction or further registration under the Securities Act, except for any such shares which may be held or acquired by an "affiliate" of ours, as that term is defined in Rule 144, which shares will be subject to the volume limitations and other restrictions of Rule 144 described below. The remaining 193,015,770 shares of common stock held by our affiliates, including our Principal Stockholders as of January 15, 2015, which are not offered in this offering, are "restricted securities," as that phrase is defined in Rule 144, and may be resold only after registration under the Securities Act or pursuant to an exemption from such registration under Rule 144 or any other applicable exemption under the Securities Act. Subject to the lock-up agreements and the transfer restrictions in the Management Stockholders' Agreement, applicable to certain stockholders, described below and the provisions of Rules 144 and 701, additional shares will be available for sale as set forth below.

Lock-up Agreements

We, each of our executive officers, directors and the Selling Stockholders have agreed with the underwriters that, subject to certain exceptions described immediately below, for a period of 90 days after the date of this prospectus, we and they will not offer, sell, contract to sell, pledge, grant any option to purchase, make any short sale, or otherwise dispose of any of the shares of common stock, or any options or warrants to purchase any shares of common stock or securities convertible into or exchangeable for shares of common stock, or that represent the right to receive shares of common stock, whether now owned or hereinafter acquired, or, in our case, cause a registration statement covering any common stock to be filed, without the prior written consent of Goldman, Sachs & Co.

With respect to the company, these restrictions do not apply to (i) any shares of common stock or securities convertible or exercisable into, exchangeable for or that represent the right to receive shares of common stock, issued by the company, in each case pursuant to the company's equity plans as described therein; (ii) the filing of a registration statement on Form S-8 (or equivalent form) with the SEC in connection with an employee stock compensation plan or agreement of the company, which plan or agreement is described herein; (iii) the issuance of shares of common stock or other securities (including securities convertible into shares of common stock) in connection with the acquisition by the company or any of its subsidiaries of the securities, businesses, properties or other assets of another person or entity or pursuant to any employee benefit plan assumed by the company in connection with any such acquisition; or (iv) the issuance of shares of common stock or other securities (including securities convertible into shares of common stock) in connection with joint ventures, commercial relationships or other strategic transactions; provided that, in the case of clauses (iii) and (iv), the aggregate number of shares of common stock issued in all such acquisitions and transactions does not exceed 10% of the issued and outstanding common stock of the company issued and outstanding immediately following the completion of this offering and any recipients of such shares of commons stock shall deliver a lock-up agreement to Goldman, Sachs & Co. consistent in scope as described above.

With respect to each of our executive officers, directors and Selling Stockholders the restrictions described above do not apply to transfers (i) as a *bona fide* gift or gifts; (ii) to any trust for the direct or indirect benefit of such person or the immediate family of such person; (iii) by way of testate or intestate succession or by operation of law; (iv) to any members of the immediate family of such person; (v) to a corporation, partnership, or limited liability company or other entity that controls or is controlled by, or is under common control with, such person and/or by members of the immediate family of such person, or to any investment fund or other entity controlled or managed by the undersigned; (vi) if the shares of common stock are held by a corporation, partnership, limited liability company or other entity, to any of its stockholders, partners, members or affiliates or any of its affiliates' directors, officers and employees; (vii) to the company in connection with the "net" or "cashless" exercise of any options outstanding as of the date of the lock-up agreement and having an expiration date during the 90-day lock-up period to acquire shares pursuant to the employee benefit plans described herein; (viii) to the company for the primary purposes of satisfying any tax or other governmental withholding obligation with respect to shares issued upon the exercise of an option or warrant (or upon the exchange of another security or securities) pursuant to a plan described in the prospectus, or issued under an employee equity or benefit plan described herein; (ix) pursuant to the underwriting agreement.

Goldman, Sachs & Co. may, in its sole discretion, waive these restrictions or release any of these shares from these restrictions at any time. See "Underwriting (Conflicts of Interest)." Approximately 72.2% of our outstanding shares of our common stock, or 71.1% of outstanding shares of our common stock if the underwriters' option to purchase additional shares from the Principal Stockholders is fully exercised, are subject to these lock-up agreements.

The 90-day restricted period described above will be automatically extended (except as described in the immediately following sentence) if (i) during the last 17 days of the 90-day restricted period we issue an earnings release or announce material news or a material event relating to us occurs or (ii) prior to the expiration of the 90-day restricted period, we announce that we will release earnings results during the 15-day period beginning on the day following the 90-day restricted period, in which case the restrictions described in the preceding paragraph will continue to apply until the expiration of the 18-day period beginning on the issuance of the earnings release or the announcement of the material news or material event, unless Goldman, Sachs & Co. provides a written waiver of such extension. The extension described in the proviso to the immediately preceding sentence shall not apply beyond the time that the representatives can publish issuer-specific research reports regarding the Company pursuant to NASD Rule 2711(f)(4) as a result of the exemption pursuant to Rule 139 of the Securities Exchange Act of 1933, as amended, (except that, for purposes of this sentence, the condition specified in Rule 139(a)(1)(iii) shall be deemed to be satisfied) so long as the Company's securities are then "actively-traded securities" as defined in Regulation M. Goldman, Sachs & Co. has no present intent or arrangement to release any of the securities subject to these lock-up agreements. The release of any lock-up is considered on a case by case basis. Factors in deciding whether to release shares may include the length of time before the lock-up expires, the number of shares involved, the reason for the requested release, market conditions, the trading price of our common stock, historical trading volumes of our common stock and whether the person seeking the release is an officer, director or affiliate of the company.

Management Stockholders' Agreement Transfer Restrictions

Pursuant to the Management Stockholders' Agreement, certain of our stockholders, which group of stockholders excludes our Principal Stockholders have agreed not to transfer, sell, assign, pledge, hypothecate or encumber any of the shares of common stock then-currently owned by such stockholder (which can be waived by us at our option at any time), subject to certain limited exceptions, at any time prior to the termination of such Management Stockholders' Agreement. The restrictions on transfer have been waived with effect from October 14, 2014 for certain of our former employees who are party to the Management Stockholders' Agreement holding approximately 3 million shares of common stock and 2 million stock options and with effect from November 21, 2014 for certain of our current and former employees who are party to the Management Stockholders' Agreement holding approximately 1.3 million shares of common stock and 4.2 million stock options. The Management Stockholders' Agreement terminates if our common stock is registered and if at least 20% of our total outstanding common stock trades regularly in, on or through the facilities of a securities exchange and/or inter-dealer quotation system or any designated offshore securities market, which conditions are

expected to be met in connection with the completion of this offering, assuming the Selling Stockholders sell at least 5,415,142 shares. If the Management Stockholders' Agreement does not terminate, the transfer restrictions contained therein would continue to be applicable except to the extent they are waived.

Rule 144

In general, under Rule 144, persons who became the beneficial owner of shares of our common stock prior to our initial public offering may not sell their shares until the earlier of (i) the expiration of a six-month holding period, if we have been subject to the reporting requirements of the Exchange Act and have filed all required reports for at least 90 days prior to the date of the sale, or (ii) a one-year holding period.

At the expiration of the six-month holding period, a person who was not one of our affiliates at any time during the three months preceding a sale is entitled to sell an unlimited number of shares of our common stock provided current public information about us is available, and a person who was one of our affiliates at any time during the 90 days preceding a sale is entitled to sell within any three-month period only a number of shares of common stock that does not exceed the greater of either of the following:

- one percent of the number of shares of common stock then outstanding; and
- the average weekly trading volume of the common stock on the NASDAQ during the four calendar weeks preceding the filing of a notice on Form 144 with respect to the sale.

At the expiration of the one-year holding period, a person who was not one of our affiliates at any time during the 90 days preceding a sale would be entitled to sell an unlimited number of shares of our common stock without restriction. A person who was one of our affiliates at any time during the 90 days preceding a sale would remain subject to the volume restrictions described above.

All sales under Rule 144 are subject to the availability of current public information about us. In addition, sales under Rule 144 by affiliates or persons who have been affiliates within the previous 90 days are also subject to manner of sale provisions and notice requirements. Upon completion of the 90-day lock-up period, subject to any extension of the lock-up period under circumstances described above, and the termination of the Management Stockholders' Agreement, which is expected to occur assuming the Selling Stockholders sell at least 5,415,142 shares, approximately 193,015,770 shares of our outstanding restricted securities will be eligible for sale under Rule 144 subject to limitations on sales by affiliates.

Rule 701

In general, under Rule 701, any of our employees, directors, officers, consultants or advisors who purchased shares from us in connection with a compensatory stock or option plan or other written agreement before the effective date of our initial public offering, or who purchased shares from us after that date upon the exercise of options granted before that date, are eligible to resell such shares in reliance upon Rule 144 beginning 90 days after the date of our initial public offering. If such person is not an affiliate, the sale may be made without compliance with the holding period or current public information requirements contained in Rule 144. If such a person is an affiliate, the sale may be made under Rule 144 without compliance with its one-year minimum holding period, but subject to the other Rule 144 restrictions.

Registration Rights

Pursuant to the amendment and restatement to our registration rights agreement, the Principal Stockholders and any other parties thereto from time to time have certain customary demand, piggyback and shelf registration rights at any time following the expiration of the 90 day lock up period described above. Upon the effectiveness of a registration statement, all shares covered by such registration statement will be freely transferable. If these registration rights are exercised and the Principal Stockholders sell a large number of shares of common stock, the market price of our common stock could decline. See "Certain Relationships and Related Party Transactions—Registration Rights Agreement" for a more detailed description of these registration rights.

MATERIAL U.S. FEDERAL INCOME AND ESTATE TAX CONSIDERATIONS TO NON-U.S. HOLDERS

The following discussion is a summary of material U.S. federal income and estate tax considerations generally applicable to the purchase, ownership and disposition of our common stock by Non-U.S. Holders. A "Non-U.S. Holder" means:

- · a nonresident alien individual,
- · a foreign corporation, or
- a person that is otherwise not subject to U.S. federal income tax on a net income basis in respect of such common stock.

This discussion deals only with common stock held as capital assets by Non-U.S. Holders who purchased common stock in this offering. This discussion does not cover all aspects of U.S. federal income taxation that may be relevant to the purchase, ownership or disposition of our common stock by prospective investors in light of their specific facts and circumstances. In particular, this discussion does not address all of the tax considerations that may be relevant to persons in special tax situations, including persons that will hold shares of our common stock in connection with a U.S. trade or business or a U.S. permanent establishment, hold more than 5% of our common stock, certain former citizens or residents of the United States, are a "controlled foreign corporation," a "passive foreign investment company" or a partnership or other pass-through entity for U.S. federal income tax purposes, or are otherwise subject to special treatment under the Code, as amended. This section does not address any other U.S. federal tax considerations (such as gift tax) or any state, local or non-U.S. tax considerations. You should consult your own tax advisors about the tax consequences of the purchase, ownership and disposition of our common stock in light of your own particular circumstances, including the tax consequences under state, local, foreign and other tax laws and the possible effects of any changes in applicable tax laws.

Furthermore, this summary is based on the tax laws of the United States, including the Code, existing and proposed regulations, administrative and judicial interpretations, all as currently in effect. Such authorities may be repealed, revoked, modified or subject to differing interpretations, possibly on a retroactive basis, so as to result in U.S. federal income tax or estate tax consequences different from those discussed below.

Dividends

As discussed in "Dividend Policy," we expect to continue to pay quarterly cash dividends on our common stock. When we make a distribution of cash or property with respect to our common stock, such distributions generally will constitute dividends for U.S. federal income tax purposes to the extent of our current or accumulated earnings and profits, as determined under U.S. federal income tax principles. If a distribution exceeds our current and accumulated earnings and profits, the excess will be treated as a tax-free return of your investment, up to your tax basis in the common stock. Any remaining excess will be treated as capital gain, subject to the tax treatment described below in "—Sale, Exchange or Other Taxable Disposition of Common Stock."

Dividends paid to you generally will be subject to U.S. federal withholding tax at a 30% rate, or such lower rate as may be specified by an applicable tax treaty. Even if you are eligible for a lower treaty rate, we and other payers will generally be required to withhold at a 30% rate (rather than the lower treaty rate) on dividend payments to you, unless:

• you have furnished to us or such other payer a valid Internal Revenue Service ("IRS") Form W-8BEN or other documentary evidence establishing your entitlement to the lower treaty rate with respect to such payments and neither we nor our paying agent (or other payer) have actual knowledge or reason to know to the contrary, and

• in the case of actual or constructive dividends, if required by the Foreign Account Tax Compliance Act or any intergovernmental agreement enacted pursuant to that law, you or any entity through which you receive such dividends, if required, have provided the withholding agent with certain information with respect to your or the entity's direct and indirect U.S. owners, and if you hold the common stock through a foreign financial institution, such institution has entered into an agreement with the U.S. government to collect and provide to the U.S. tax authorities information about its accountholders (including certain investors in such institution or entity) and you have provided any required information to such institution.

If you are eligible for a reduced rate of U.S. federal withholding tax pursuant to an applicable income tax treaty or otherwise, you may obtain a refund of any excess amounts withheld by timely filing an appropriate claim for refund with the IRS. Investors are encouraged to consult with their own tax advisors regarding the possible implications of these withholding requirements on their investment in the common stock.

Dividends that are "effectively connected" with your conduct of a trade or business within the United States will be exempt from the withholding tax described above and instead will be subject to U.S. federal income tax on a net income basis. We and other payers generally are not required to withhold tax from "effectively connected" dividends, provided that you have furnished to us or another payer a valid IRS Form W-8ECI (or an acceptable substitute form) upon which you represent, under penalties of perjury, that you are a non-U.S. person and that the dividends are effectively connected with your conduct of a trade or business within the United States and are includible in your gross income. If you are a corporate non-U.S. holder, "effectively connected" dividends that you receive may, under certain circumstances, be subject to an additional branch profits tax at a 30% rate, or at a lower rate if you are eligible for the benefits of an income tax treaty that provides for a lower rate.

Sale, Exchange or Other Taxable Disposition of Common Stock

You generally will not be subject to U.S. federal income tax with respect to gain recognized on a sale, exchange or other taxable disposition of shares of our common stock unless:

- the gain is effectively connected with your trade or business in the United States (as discussed under "—Dividends" above),
- in the case of an individual who holds the common stock as a capital asset, such holder is present in the United States for 183 days or more in the taxable year of the sale, exchange or other taxable disposition, and certain other conditions are met, or
- we are or have been a United States real property holding corporation for federal income tax purposes and you held, directly or indirectly, at any time during the five-year period ending on the date of the disposition, more than 5% of our common stock.

In the case of the sale or disposition of common stock on or after January 1, 2017, you may be subject to a 30% withholding tax on the gross proceeds of the sale or disposition unless the requirements described in the last bullet point under "—Dividends" above are satisfied. Investors are encouraged to consult with their own tax advisors regarding the possible implications of these withholding requirements on their investment in the common stock and the potential for a refund or credit in the case of any withholding tax.

We have not been, are not and do not anticipate becoming a United States real property holding corporation for U.S. federal income tax purposes.

Information Reporting and Backup Withholding

We must report annually to the IRS and to each Non-U.S. holder the amount of dividends paid to such holder and the tax withheld with respect to such dividends, regardless of whether withholding was required.

Copies of the information returns reporting such dividends and withholding may also be made available to the tax authorities in the country in which you reside under the provisions of an applicable income tax treaty.

You may be subject to backup withholding for dividends paid to you unless you certify under penalty of perjury that you are a Non-U.S. holder or otherwise establish an exemption. Any amounts withheld under the backup withholding rules may be allowed as a refund or a credit against your U.S. federal income tax liability provided the required information is timely furnished to the IRS.

U.S. Federal Estate Tax

Shares of our common stock held (or deemed held) by an individual Non-U.S. Holder at the time of his or her death will be included in such Non-U.S. Holder's gross estate for U.S. federal estate tax purposes, unless an applicable estate tax treaty provides otherwise.

UNDERWRITING (CONFLICTS OF INTEREST)

Under the terms and subject to the conditions contained in an underwriting agreement dated the date of this prospectus, Goldman, Sachs & Co. and Merrill Lynch, Pierce, Fenner & Smith Incorporated are acting as the representatives of the underwriters and as joint book-running managers. The underwriters have severally agreed to purchase, and the Selling Stockholders have agreed to sell to them, severally the number of shares indicated below:

	Name	Number of Shares
Goldman, Sachs & Co.	_	
Merrill Lynch, Pierce, Fenner & Smith Incorporated		
Morgan Stanley & Co. LLC		
Deutsche Bank Securities Inc		
Evercore Group L.L.C.		
Jefferies LLC		
Foros Securities LLC		
TPG Capital BD, LLC		
Cowen and Company, LLC		
Sanford C. Bernstein & Co., LLC		
William Blair & Company, L.L.C.		
Mizuho Securities USA Inc.		
Natixis Securities Americas LLC		
The Williams Capital Group, L.P.		
Total		20,000,000

The underwriters and the representatives are collectively referred to as the "underwriters" and the "representatives," respectively. The underwriters are offering the shares of common stock subject to their acceptance of the shares from the Selling Stockholders and subject to prior sale. The underwriting agreement provides that the obligations of the several underwriters to pay for and accept delivery of the shares of common stock offered by this prospectus are subject to the approval of certain legal matters by their counsel and to certain other conditions. The underwriters are obligated to take and pay for all of the shares of common stock offered by this prospectus if any such shares are taken. However, the underwriters are not required to take or pay for the shares covered by the underwriters' option to purchase additional shares described below. The offering of the shares by the underwriters is subject to receipt and acceptance and subject to the underwriters' right to reject any order in whole or in part.

The underwriters initially propose to offer part of the shares of common stock directly to the public at the public offering price listed on the cover page of this prospectus and part to certain dealers at a price that represents a concession not in excess of \$ a share under the public offering price. After the initial offering of the shares of common stock, the offering price and other selling terms may from time to time be varied by the representatives, including in connection with sales of unsold allotments of common stock or subsequent sales of common stock purchased by the representatives in stabilizing and related transactions.

The underwriters have an option to buy up to an additional 3,000,000 shares from the Principal Stockholders to cover sales by the underwriters of a greater number of shares than the total number set forth in the table above. They may exercise that option for 30 days from the date of this prospectus. To the extent the option is exercised, each underwriter will become obligated, subject to certain conditions, to purchase about the same percentage of the additional shares of common stock as the number listed next to the underwriter's name in the preceding table bears to the total number of shares of common stock listed next to the names of all underwriters in the preceding table.

Commissions and expenses

The following table shows the per share and total underwriting discounts and commissions to be paid to the underwriters by the Selling Stockholders at the public offering price listed on the cover page of this prospectus, less underwriting discounts and commissions. Such amounts are shown assuming both no exercise and full exercise of the underwriters' option to purchase additional shares from the Principal Stockholders.

	No Exercise	Full Exercise
Per Share	\$	\$
Total	\$	\$

We will bear the costs, other than underwriting discounts and commissions and transfer taxes, associated with this offering in accordance with the Management Stockholders' Agreement and the Registration Rights Agreement, as applicable. The estimated offering expenses of this offering are approximately \$1 million, which includes legal, accounting and printing costs and various other fees associated with the registration of the common stock to be sold pursuant to this prospectus. In addition, we have agreed to reimburse the underwriters for certain expenses of approximately \$50,000.

Discretionary Sales

The underwriters have informed us that they do not intend sales to discretionary accounts to exceed 5% of the total number of shares of common stock offered by them.

Lock-Up Agreements

We, each of our executive officers, directors and the Selling Stockholders have agreed that, without the prior written consent of Goldman, Sachs & Co. on behalf of the underwriters, we and they will not, during the period ending 90 days after the date of this prospectus:

- offer, sell, contract to sell, pledge, grant any option to purchase, make any short sale or otherwise transfer or dispose of, directly or indirectly, any shares of common stock, or any options or warrants to purchase any shares of common stock, or any securities convertible into, exchangeable for or that represent the right to receive shares of common stock; or
- in our case, file any registration statement with the SEC relating to the offering of any shares of common stock or any securities convertible into or exercisable or exchangeable for common stock;

whether any such transaction described in the first two bullet points above is to be settled by delivery of common stock or such other securities, in cash or otherwise.

With respect to the company, the restrictions described in the preceding paragraphs do not apply to:

- any shares of common stock or securities convertible or exercisable into, exchangeable for or that represent the right to receive shares of common stock, issued by the company, in each case pursuant to the company's equity plans as described therein;
- the filing of a registration statement on Form S-8 (or equivalent form) with the SEC in connection with an employee stock compensation plan or agreement of the company, which plan or agreement is described herein;
- the issuance of shares of common stock or other securities (including securities convertible into shares of common stock) in connection with the acquisition by the company or any of its subsidiaries of the securities, businesses, properties or other assets of another person or entity or pursuant to any employee benefit plan assumed by the company in connection with any such acquisition; or

• the issuance of shares of common stock or other securities (including securities convertible into shares of common stock) in connection with joint ventures, commercial relationships or other strategic transactions;

provided that, in the case of the last two bullet points above, the aggregate number of shares of common stock issued in all such acquisitions and transactions does not exceed 10% of the issued and outstanding common stock of the company issued and outstanding immediately following the completion of this offering and any recipients of such shares of commons stock shall deliver a lock-up agreement to Goldman, Sachs & Co. consistent in scope and length as described in the preceding paragraphs above.

With respect to each of our executive officers, directors and the Selling Stockholders, the restrictions described in the preceding paragraphs do not apply to transfers:

- as a *bona fide* gift or gifts;
- to any trust for the direct or indirect benefit of such person or the immediate family of such person;
- by way of testate or intestate succession or by operation of law;
- to any members of the immediate family of such person;
- to a corporation, partnership, or limited liability company or other entity that controls or is controlled by, or is under common control with, such person and/or by members of the immediate family of such person, or to any investment fund or other entity controlled or managed by the undersigned;
- if the shares of common stock are held by a corporation, partnership, limited liability company or other entity, to any of its stockholders, partners, members or affiliates or any of its affiliates' directors, officers and employees;
- to the company in connection with the "net" or "cashless" exercise of any options outstanding as of the date of the lock-up agreement and having an expiration date during the 90-day lock-up period to acquire shares pursuant to the employee benefit plans described herein;
- to the company for the primary purposes of satisfying any tax or other governmental withholding obligation with respect to shares issued upon the exercise of an option or warrant (or upon the exchange of another security or securities) pursuant to a plan described in the prospectus, or issued under an employee equity or benefit plan described herein; or
- pursuant to the underwriting agreement.

The 90-day restricted period described in the preceding paragraphs will be extended if:

- during the last 17 days of the 90-day restricted period, we issue an earnings release or material news or a material event relating to us occurs; or
- prior to the expiration of the 90-day restricted period, we announce that we will release earnings results during the 15-day period beginning on the day following the 90-day period;

in which case the restrictions described in the preceding paragraphs will continue to apply until the expiration of the 18-day period beginning on the issuance of the earnings release or the occurrence of the material news or material event. The extension described in the proviso to the immediately preceding sentence shall not apply beyond the time that the representatives can publish issuer-specific research reports regarding the Company pursuant to NASD Rule 2711(f)(4) as a result of the exemption pursuant to Rule 139 of the Securities Exchange Act of 1933, as amended, (except that, for purposes of this sentence, the condition specified in Rule 139(a)(1)(iii) shall be deemed to be satisfied) so long as the Company's securities are then "actively-traded securities" as defined in Regulation M.

Goldman, Sachs & Co., in its sole discretion, may release the common stock and other securities subject to the lock-up agreements described above in whole or in part at any time with or without notice.

Stabilization, Short Positions and Penalty Bids

In order to facilitate this offering of the common stock, the underwriters may engage in transactions that stabilize, maintain or otherwise affect the price of the common stock. Specifically, the underwriters may sell more shares than they are obligated to purchase under the underwriting agreement, creating a short position. A short sale is covered if the short position is no greater than the number of shares available for purchase by the underwriters under their option to purchase additional shares from the Principal Stockholders. The underwriters can close out a covered short sale by exercising their option to purchase additional shares or purchasing shares in the open market. In determining the source of shares to close out a covered short sale, the underwriters will consider, among other things, the open market price of shares compared to the price available under their option to purchase additional shares. The underwriters may also sell shares in excess of their option to purchase additional shares, creating a naked short position. The underwriters must close out any naked short position by purchasing shares in the open market. A naked short position is more likely to be created if the underwriters are concerned that there may be downward pressure on the price of the common stock in the open market after pricing that could adversely affect investors who purchase in this offering. In addition, to stabilize the price of common stock, the underwriters may bid for, and purchase, shares of common stock in the open market. Finally, the underwriting syndicate may reclaim selling concessions allowed to an underwriter or a dealer for distributing the common stock in this offering, if the syndicate repurchases previously distributed common stock to cover syndicate short positions or to stabilize the price of the common stock. These activities may raise or maintain the market price of the common stock above independent market levels or prevent or retard a decline in the market price of the common stock. The underwrit

The underwriters may also impose a penalty bid. This occurs when a particular underwriter repays to the underwriters a portion of the underwriting discount received by it because the representatives have repurchased shares sold by or for the account of such underwriter in stabilizing or short covering transactions.

Indemnification

We, the Selling Stockholders and the several underwriters have agreed to indemnify each other against certain liabilities, including liabilities under the Securities Act.

Relationships

The underwriters and their respective affiliates are full-service financial institutions engaged in various activities, which may include securities trading, commercial and investment banking, financial advisory, investment management, investment research, principal investment, hedging, financing and brokerage activities.

From time to time, certain of the underwriters and/or their respective affiliates may provide investment banking services to us. In the ordinary course of their various business activities, the underwriters and their respective affiliates may make or hold a broad array of investments and actively trade debt and equity securities (or related derivative securities) and financial instruments (including bank loans) for their own account and for the accounts of their customers, and such investment and securities activities may involve securities and/or instruments of Sabre, including the 2016 Notes and the 2019 Notes. The underwriters and their respective affiliates may also make investment recommendations and/or publish or express independent research views in respect of such securities or instruments and may at any time hold, or recommend to clients that they acquire, long and/or short positions in such securities and instruments. Certain of the underwriters and their affiliates have in the past engaged, currently engage and may in the future engage, in transactions with and perform services for, including commercial banking, financial advisory and investment banking services, us and our affiliates in the ordinary course of business for which they have received or will receive customary fees and expenses. We also have, and expect to continue to have, economic hedges, cash management relationships and/or other swaps and hedges in place with certain of the underwriters or their affiliates on customary economic terms.

Goldman, Sachs & Co., Merrill Lynch, Pierce, Fenner & Smith Incorporated, Deutsche Bank Securities Inc., Morgan Stanley & Co. LLC, Natixis Securities Americas LLC and Mizuho Securities USA Inc. were initial purchasers in connection with our May 2012 and September 2012 offerings of the 2019 Notes.

Affiliates of Goldman, Sachs & Co., Merrill Lynch, Pierce, Fenner & Smith Incorporated, Deutsche Bank Securities Inc., Morgan Stanley & Co. LLC, Mizuho Securities USA Inc. and Natixis Securities Americas LLC, each an underwriter of this offering, are lenders under our \$405 million Revolver. Furthermore, affiliates of Goldman, Sachs & Co., Merrill Lynch, Pierce, Fenner & Smith Incorporated, Deutsche Bank Securities Inc. and Jefferies LLC, each an underwriter of this offering, are lenders under our \$1,775 million Term Loan B. In addition, affiliates of Goldman, Sachs & Co. and Merrill Lynch, Pierce, Fenner & Smith Incorporated, are lenders under our \$425 million Term Loan C. Lastly, affiliates of Goldman, Sachs & Co., Merrill Lynch, Pierce, Fenner & Smith Incorporated and Deutsche Bank Securities Inc., each an underwriter of this offering, are lenders under our \$350 Incremental Term Loan Facility.

Goldman, Sachs & Co., Merrill Lynch, Pierce, Fenner & Smith Incorporated, Deutsche Bank Securities Inc., Morgan Stanley & Co. LLC, Evercore Group L.L.C., Jefferies LLC, TPG Capital BD, LLC, Cowen and Company, LLC, Sanford C. Bernstein & Co., LLC, William Blair & Company, L.L.C., Mizuho Securities USA Inc., Natixis Securities Americas LLC and The Williams Capital Group, L.P. acted as underwriters in connection with our initial public offering in April 2014.

Conflicts of Interest

Certain affiliates of TPG Capital BD, LLC, an underwriter in this offering, will own in excess of 10% of our issued and outstanding common stock following this offering. In addition, the TPG Funds are affiliates of TPG Capital BD, LLC and, as selling stockholders, will receive more than 5% of the net proceeds of this offering, based upon an assumed public offering price of \$20.43 per share, the last reported closing price of our common stock on NASDAQ on January 30, 2015. See "Use of Proceeds." As a result of the foregoing relationships, TPG Capital BD, LLC is deemed to have a "conflict of interest" within the meaning of FINRA Rule 5121. Accordingly, this offering will be made in compliance with the applicable provisions of FINRA Rule 5121. Pursuant to that rule, the appointment of a qualified independent underwriter is not necessary in connection with this offering. In accordance with FINRA Rule 5121(c), no sales of the shares will be made to any discretionary account over which TPG Capital BD, LLC exercises discretion without the prior specific written approval of the account holder.

Electronic Distribution

A prospectus in electronic format may be made available on websites maintained by one or more underwriters, or selling group members, if any, participating in this offering. The representatives may agree to allocate a number of shares of common stock to underwriters for sale to their online brokerage account holders. Internet distributions will be allocated by the representatives to underwriters that may make Internet distributions on the same basis as other allocations.

Selling Restrictions

European Economic Area

In relation to each Member State of the European Economic Area which has implemented the Prospectus Directive (each referred to as a "Relevant Member State"), each underwriter has represented and agreed that with effect from and including the date on which the Prospectus Directive is implemented in that Relevant Member State (the "Relevant Implementation Date"), it has not made and will not make an offer of shares to the public which are the subject of the offering contemplated by this prospectus in that Relevant Member State, except that an offer to the public in that Relevant Member State of any shares may be made at any time with effect from and

including the Relevant Implementation Date under the following exemptions under the Prospectus Directive, if they have been implemented in that Relevant Member State:

- (a) to any legal entity which is a qualified investor as defined in the Prospectus Directive.
- (b) to fewer than 100 or, if the Relevant Member State has implemented the relevant provision of the 2010 PD Amending Directive, 150, natural or legal persons (other than qualified investors as defined in the Prospectus Directive), as permitted under the Prospectus Directive subject to obtaining the prior consent of the relevant Dealer or Dealers nominated by the Issuer for any such offer; or
 - (c) in any other circumstances falling within Article 3(2) of the Prospectus Directive,

provided that no such offer of shares shall require the company or any underwriter to publish a prospectus pursuant to Article 3 of the Prospectus Directive.

For the purposes of this provision, the expression an "offer of shares to the public" in relation to any shares in any Relevant Member State means the communication in any form and by any means of sufficient information on the terms of the offer and the shares to be offered so as to enable an investor to decide to purchase or subscribe for the shares, as the same may be varied in that Member State by any measure implementing the Prospectus Directive in that Member State, the expression "Prospectus Directive" means Directive 2003/71/EC (and amendments thereto, including the 2010 PD Amending Directive, to the extent implemented in the Relevant Member State), and includes any relevant implementing measure in the Relevant Member State and the expression "2010 PD Amending Directive" means Directive 2010/73/EU.

This EEA selling restriction is in addition to any other selling restrictions set out in this prospectus.

United Kingdom

Each underwriter has represented, warranted and agreed that:

- (a) it has only communicated or caused to be communicated and will only communicate or cause to be communicated an invitation or inducement to engage in investment activity (within the meaning of Section 21 of the FSMA) received by it in connection with the issue or sale of the shares in circumstances in which Section 21(1) of the FSMA does not apply to the Issuer or the Guarantors; and
- (b) it has complied and will comply with all applicable provisions of the FSMA with respect to anything done by it in relation to the shares in, from or otherwise involving the United Kingdom.

France

Neither this prospectus nor any other offering material relating to the shares described in this prospectus has been submitted to the clearance procedures of the Autorité des Marchés Financiers or of the competent authority of another member state of the European Economic Area and notified to the Autorité des Marchés Financiers and to the company. The shares have not been offered or sold and will not be offered or sold, directly or indirectly, to the public in France. Neither this prospectus nor any other offering material relating to the shares has been or will be:

- released, issued, distributed or caused to be released, issued or distributed to the public in France; or
- used in connection with any offer for subscription or sale of the shares to the public in France.

Such offers, sales and distributions have been and will only be made in France:

• to qualified investors (investisseurs qualifiés), other than individuals, and/or to a restricted circle of investors (cercle restreint d'investisseurs), other than individuals, in each case investing for their own account, all as defined in, and in accordance with articles L.411-2, D.411-1, D. 411-4, D.734-1, D.754-1 and D.764-1 of the French Code monétaire et financier;

- · to investment services providers authorized to engage in portfolio management on behalf of third parties; or
- in a transaction that, in accordance with article L.411-2-I-1°-or-2°-or 3° of the French Code monétaire et financier and article 211-2 of the General Regulations (Règlement Général) of the Autorité des Marchés Financiers, does not constitute a public offer.

The shares may be resold directly or indirectly, only in compliance with articles L.411-1, L.411-2, L.412-1 and L.621-8 through L.621-8-3 of the French Code monétaire et financier and applicable regulations thereunder.

Hong Kong

The shares may not be offered or sold in Hong Kong by means of any document other than (i) in circumstances which do not constitute an offer to the public within the meaning of the Companies Ordinance (Cap.32, Laws of Hong Kong), or (ii) to "professional investors" within the meaning of the Securities and Futures Ordinance (Cap.571, Laws of Hong Kong) and any rules made thereunder, or (iii) in other circumstances which do not result in the document being a "prospectus" within the meaning of the Companies Ordinance (Cap.32, Laws of Hong Kong), and no advertisement, invitation or document relating to the shares may be issued or may be in the possession of any person for the purpose of issue (in each case whether in Hong Kong or elsewhere), which is directed at, or the contents of which are likely to be accessed or read by, the public in Hong Kong (except if permitted to do so under the laws of Hong Kong) other than with respect to shares which are or are intended to be disposed of only to persons outside Hong Kong or only to "professional investors" within the meaning of the Securities and Futures Ordinance (Cap. 571, Laws of Hong Kong) and any rules made thereunder.

Singapore

This prospectus has not been registered as a prospectus with the Monetary Authority of Singapore. Accordingly, this prospectus and any other document or material in connection with the offer or sale, or invitation for subscription or purchase, of the shares may not be circulated or distributed, nor may the shares be offered or sold, or be made the subject of an invitation for subscription or purchase, whether directly or indirectly, to persons in Singapore other than (i) to an institutional investor under Section 274 of the Securities and Futures Act, Chapter 289 of Singapore (the "SFA"), (ii) to a relevant person pursuant to Section 275(1), or any person pursuant to Section 275(1A), and in accordance with the conditions, specified in Section 275 of the SFA or (iii) otherwise pursuant to, and in accordance with the conditions of, any other applicable provision of the SFA.

Where the shares are subscribed or purchased under Section 275 by a relevant person which is: (a) a corporation (which is not an accredited investor (as defined in Section 4A of the SFA)) the sole business of which is to hold investments and the entire share capital of which is owned by one or more individuals, each of whom is an accredited investor; or (b) a trust (where the trustee is not an accredited investor) whose sole purpose is to hold investments and each beneficiary is an accredited investor, shares, debentures and units of shares and debentures of that corporation or the beneficiaries' rights and interest in that trust shall not be transferable for 6 months after that corporation or that trust has acquired the shares under Section 275 except: (1) to an institutional investor under Section 274 of the SFA or to a relevant person, or any person pursuant to Section 275(1A), and in accordance with the conditions, specified in Section 275 of the SFA; (2) where no consideration is given for the transfer; or (3) by operation of law.

Japan

The shares offered in this prospectus have not been and will not be registered under the Financial Instruments and Exchange Act of Japan (the "Financial Instruments and Exchange Act"). Each underwriter has agreed that the shares have not been offered or sold and will not be offered or sold, directly or indirectly, in Japan or to or for the account of any resident of Japan, (which term as used herein means any person resident in Japan,

including any corporation or other entity organized under the laws of Japan) or to others for re-offering or resale, directly or indirectly, in Japan or to a resident of Japan, except (i) pursuant to an exemption from the registration requirements of the Financial Instruments and Exchange Act and (ii) in compliance with any other applicable requirements of the Financial Instruments and Exchange Act and any other applicable laws, regulations and ministerial guidelines of Japan.

Switzerland

This document as well as any other offering or marketing material relating to the shares which are the subject of the offering contemplated by this prospectus has been prepared without regard to the disclosure standards for issuance prospectuses under art. 652a or art. 1156 of the Swiss Code of Obligations. The shares will not be listed on the SIX Swiss Exchange and, therefore, the documents relating to the shares, including, but not limited to, this document, do not claim to comply with the disclosure standards of the listing rules of SIX Swiss Exchange and corresponding prospectus schemes annexed to the listing rules of the SIX Swiss Exchange.

Neither this document nor any other offering or marketing material relating to the shares which are the subject of the offering contemplated by this prospectus will be filed with or approved by any Swiss regulatory authority. In particular, this document will not be filed with, and the offer of shares will not be supervised by, the Swiss Financial Market Supervisory Authority FINMA, and the offer of shares has not been and will not be authorized under the Swiss Federal Act on Collective Investment Schemes ("CISA"). The investor protection afforded to acquirers of interests in collective investment schemes under the CISA does not extend to acquirers of shares.

The shares are being offered in Switzerland by way of a private placement, i.e., to a small number of selected investors only, without any public offer and only to investors who do not purchase the shares with the intention to distribute them to the public. The investors will be individually approached by the company from time to time.

This document as well as any other material relating to the shares is personal and confidential and do not constitute an offer to any other person. This document may only be used by those investors to whom it has been handed out in connection with the offering described herein and may neither directly nor indirectly be distributed or made available to other persons without express consent of the company. It may not be used in connection with any other offer and shall in particular not be copied and/or distributed to the public in (or from) Switzerland.

Dubai International Financial Centre

This document relates to an Exempt Offer in accordance with the Offered Securities Rules of the Dubai Financial Services Authority. This document is intended for distribution only to persons of a type specified in those rules. It must not be delivered to, or relied on by, any other person. The Dubai Financial Services Authority has no responsibility for reviewing or verifying any documents in connection with Exempt Offers. The Dubai Financial Services Authority has not approved this document nor taken steps to verify the information set out in it, and has no responsibility for it. The shares which are the subject of the offering contemplated by this prospectus may be illiquid and/or subject to restrictions on their resale.

Prospective purchasers of the shares offered should conduct their own due diligence on the shares. If you do not understand the contents of this document you should consult an authorised financial adviser.

Australia

No placement document, prospectus, product disclosure statement or other disclosure document has been lodged with the Australian Securities and Investments Commission ("ASIC"), in relation to the offering. This prospectus does not constitute a prospectus, product disclosure statement or other disclosure document under the

Corporations Act 2001 (the "Corporations Act"), and does not purport to include the information required for a prospectus, product disclosure statement or other disclosure document under the Corporations Act.

Any offer in Australia of the shares may only be made to persons (the "Exempt Investors") who are "sophisticated investors" (within the meaning of section 708(8) of the Corporations Act), "professional investors" (within the meaning of section 708(11) of the Corporations Act) or otherwise pursuant to one or more exemptions contained in section 708 of the Corporations Act so that it is lawful to offer the shares without disclosure to investors under Chapter 6D of the Corporations Act.

The shares applied for by Exempt Investors in Australia must not be offered for sale in Australia in the period of 12 months after the date of allotment under the offering, except in circumstances where disclosure to investors under Chapter 6D of the Corporations Act would not be required pursuant to an exemption under section 708 of the Corporations Act or otherwise or where the offer is pursuant to a disclosure document which complies with Chapter 6D of the Corporations Act. Any person acquiring shares must observe such Australian on-sale restrictions.

This prospectus contains general information only and does not take account of the investment objectives, financial situation or particular needs of any particular person. It does not contain any securities recommendations or financial product advice. Before making an investment decision, investors need to consider whether the information in this prospectus is appropriate to their needs, objectives and circumstances, and, if necessary, seek expert advice on those matters.

People's Republic of China

The shares may not be offered or sold directly or indirectly in the People's Republic of China (the "PRC") (which, for such purposes, does not include the Hong Kong or Macau Special Administrative Regions or Taiwan), except pursuant to applicable laws and regulations of the PRC. Neither this prospectus nor any material or information contained herein relating to the shares, which have not been and will not be submitted to or approved/verified by or registered with the China Securities Regulatory Commission (the "CSRC"), or other relevant governmental authorities in the PRC pursuant to relevant laws and regulations, may be supplied to the public in the PRC or used in connection with any offer for the subscription or sale of the shares in the PRC. The material or information contained herein relating to the shares does not constitute an offer to sell or the solicitation of an offer to buy any securities in the PRC. The shares may only be offered or sold to the PRC investors that are authorized to engage in the purchase of securities of the type being offered or sold. PRC investors are responsible for obtaining all relevant government regulatory approvals/licenses, verification and/or registrations themselves, including, but not limited to, any which may be required from the CSRC, the State Administration of Foreign Exchange and/or the China Banking Regulatory Commission, and complying with all relevant PRC regulations, including, but not limited to, all relevant foreign exchange regulations and/or foreign investment regulations.

LEGAL MATTERS

Young Conaway Stargatt & Taylor, LLP will pass on the legality of the shares of common stock to be sold in this offering. Certain legal matters in connection with this offering will be passed upon for us by Cleary Gottlieb Steen & Hamilton LLP. Certain legal matters in connection with this offering will be passed upon for the underwriters by Ropes & Gray LLP.

EXPERTS

The consolidated financial statements and schedule of Sabre Corporation at December 31, 2013 and 2012, and for each of the three years in the period ended December 31, 2013 appearing in this prospectus and registration statement have been audited by Ernst & Young LLP, independent registered public accounting firm, as set forth in their report thereon appearing elsewhere herein, and are included in reliance upon such report given on the authority of such firm as experts in accounting and auditing.

The combined balance sheets of PRISM Group, Inc. and Affiliate as of December 31, 2011 and 2010, and the related combined statements of income, changes in stockholder's/member's equity, and cash flows for the years then ended included in this prospectus, have been so included in reliance on the report of REDW LLC, independent auditors, given on the authority of that firm as experts in auditing and accounting.

WHERE YOU CAN FIND MORE INFORMATION

We have filed with the SEC a registration statement on Form S-1 under the Securities Act, with respect to our common stock offered by this prospectus. This prospectus, which forms part of the registration statement, does not contain all of the information set forth in the registration statement and the exhibits to the registration statement. Some items are omitted in accordance with the rules and regulations of the SEC. For further information about us and our common stock, we refer you to the registration statement and the exhibits to the registration statement filed as part of the registration statement. You may read and copy the registration statement, including the exhibits to the registration statement, at the SEC's Public Reference Room at 100 F Street, N.E., Washington, D.C. 20549. You can also request copies of those documents, upon payment of a duplicating fee, by writing to the SEC. For further information on the operation of the Public Reference Room, please call the SEC at 1-800-SEC-0330. In addition, the SEC maintains an Internet site at www.sec.gov, from which you can electronically access the registration statement, including the exhibits to the registration statement.

We are subject to the full informational requirements of the Exchange Act. We have fulfilled and will continue to fulfill our obligations with respect to such requirements by filing periodic reports and other information with the SEC. We intend to furnish our stockholders with annual reports containing financial statements that have been examined and reported on, with an opinion expressed by an independent registered public accounting firm. We also maintain an Internet site at www.sabre.com. The information contained on our website or that can be accessed through our website will not be deemed to be incorporated into this prospectus or the registration statement of which this prospectus forms a part, and investors should not rely on any such information in deciding whether to purchase our common stock.

INDEX TO FINANCIAL STATEMENTS

F-2

F-110 F-111

Consolidated Statements of Operations for the Three and Nine Months Ended September 30, 2014 and 2013

Combined Statements of Cash Flows for the years ended December 31, 2011 and 2010

SABRE CORPORATION

Unaudited Consolidated Financial Statements

Notes to Combined Financial Statements

Consolidated Statements of Comprehensive Loss for the Three and Nine Months Ended September 30, 2014 and 2013	
Consolidated Balance Sheets as of September 30, 2014 and December 31, 2013	F-4
Consolidated Statements of Cash Flows for the Nine Months Ended September 30, 2014 and 2013	F-5
Notes to Consolidated Financial Statements	F-6
Audited Consolidated Financial Statements	
Report of Independent Registered Public Accounting Firm	F-35
Consolidated Statements of Operations for the years ended December 31, 2013, 2012 and 2011	F-36
Consolidated Statements of Comprehensive Loss for the years ended December 31, 2013, 2012 and 2011	F-37
Consolidated Balance Sheets as of December 31, 2013 and 2012	F-38
Consolidated Statements of Cash Flows for the years ended December 31, 2013, 2012, and 2011	F-39
Consolidated Statements of Temporary Equity and Stockholders' Equity (Deficit) for the years ended December 31, 2013, 2012, and 2011	F-40
Notes to Consolidated Financial Statements	F-41
Schedule II—Valuation and Qualifying Accounts	F-105
PRISM GROUP, INC. AND AFFILIATE	
Audited Combined Financial Statements	
Independent Auditors' Report	F-106
Combined Balance Sheets December 31, 2011 and 2010	F-107
Combined Statements of Income for the years ended December 31, 2011 and 2010	F-108
Combined Statements of Changes in Stockholder's/Member's Equity for the years ended December 31, 2011 and 2010	F-109

PART I – FINANCIAL INFORMATION

ITEM 1. FINANCIAL STATEMENTS

SABRE CORPORATION CONSOLIDATED STATEMENTS OF OPERATIONS (In thousands, except per share amounts) (Unaudited)

		Three Months Ended September 30,		ths Ended ber 30,
	2014	2013	2014	2013
Revenue	\$756,303	\$775,823	\$2,229,286	\$2,303,399
Cost of revenue (1) (2)	465,689	474,090	1,399,919	1,423,242
Selling, general and administrative (2)	169,183	208,033	575,413	620,226
Impairment	_	2,837	_	138,435
Restructuring charges	4,735	15,889	2,325	15,889
Operating income	116,696	74,974	251,629	105,607
Other income (expense):				
Interest expense, net	(50,153)	(63,454)	(167,332)	(209,653)
Loss on extinguishment of debt	_	_	(33,538)	(12,181)
Joint venture equity income	2,867	1,841	9,367	7,873
Other, net	565	(2,429)	760	(1,099)
Total other expense, net	(46,721)	(64,042)	(190,743)	(215,060)
Income (loss) from continuing operations before income taxes	69,975	10,932	60,886	(109,453)
Provision (benefit) for income taxes	30,956	7,861	27,878	(5,229)
Income (loss) from continuing operations	39,019	3,071	33,008	(104,224)
(Loss) income from discontinued operations, net of tax	(1,736)	3,015	(8,017)	(20,895)
Net income (loss)	37,283	6,086	24,991	(125,119)
Net income attributable to noncontrolling interests	720	714	2,168	2,135
Net income (loss) attributable to Sabre Corporation	36,563	5,372	22,823	(127,254)
Preferred stock dividends	_	9,242	11,381	27,219
Net income (loss) attributable to common shareholders	\$ 36,563	\$ (3,870)	\$ 11,442	\$ (154,473)
Basic net income (loss) per share attributable to common shareholders:				
Income (loss) from continuing operations	\$ 0.14	\$ (0.04)	\$ 0.08	\$ (0.75)
(Loss) income from discontinued operations	(0.01)	0.02	(0.03)	(0.12)
Net income (loss) per common share	\$ 0.14	\$ (0.02)	\$ 0.05	\$ (0.87)
Diluted net income (loss) per share attributable to common shareholders:				
Income (loss) from continuing operations	\$ 0.14	\$ (0.04)	\$ 0.08	\$ (0.75)
(Loss) income from discontinued operations	(0.01)	0.02	(0.03)	(0.12)
Net income (loss) per common share	\$ 0.13	\$ (0.02)	\$ 0.05	\$ (0.87)
Weighted average common shares outstanding:				
Basic	264,768	178,140	229,405	178,051
Diluted	273,330	178,140	237,994	178,051
Dividends per common share	\$ 0.09	\$ —	\$ 0.09	\$ —
(1) Includes amortization of upfront incentive consideration	\$ 10,388	\$ 9,385	\$ 33,177	\$ 28,736
(2) Includes stock-based compensation as follows:				
Cost of revenue	\$ 2,172	\$ 544	\$ 5,618	\$ 816
Selling, general and administrative	3,300	2,142	16,816	4,630

SABRE CORPORATION CONSOLIDATED STATEMENTS OF COMPREHENSIVE INCOME (LOSS) (In thousands) (Unaudited)

	Three Months Ended September 30,			nths Ended nber 30,
	2014	2013	2014	2013
Net income (loss)	\$37,283	\$ 6,086	\$24,991	\$(125,119)
Other comprehensive (loss) income, net of tax:				
Foreign currency translation adjustments ("CTA"):				
Foreign CTA gains (losses), net of tax	1,522	(612)	3,711	(276)
Reclassification adjustment for realized losses on foreign CTA, net of tax				8,162
Net change in foreign CTA gains (losses), net of tax	1,522	(612)	3,711	7,886
Retirement-related benefit plans:				
Amortization of prior service credits, net of taxes of \$129 and \$1,041 for the three				
months ended September 30, 2014 and 2013, respectively, and \$386 and \$3,740 for the				
nine months ended September 30, 2014 and 2013, respectively	(229)	(2,405)	(686)	(6,596)
Amortization of actuarial losses, net of taxes of \$(454) and \$(414) for the three months				
ended September 30, 2014 and 2013, respectively, and \$(1,299) and \$(1,482) for the				
nine months ended September 30, 2014 and 2013, respectively	803	955	2,292	2,615
Total retirement-related benefit plans	574	(1,450)	1,606	(3,981)
Derivatives:				
Unrealized gains (losses), net of taxes of \$1,096 and \$(1,311) for the three months ended				
September 30, 2014 and 2013, respectively, and \$666 and \$(484) for the nine months				
ended September 30, 2014 and 2013, respectively	(3,799)	2,752	(3,181)	564
Reclassification adjustment for realized losses, net of taxes of \$(1,057) and \$(1,615) for				
the three months ended September 30, 2014 and 2013, respectively, and \$(2,607) and				
\$(4,079) for the nine months ended September 30, 2014 and 2013, respectively	1,684	2,703	2,747	6,312
Net change in unrealized (losses) gains on derivatives, net of tax	(2,115)	5,455	(434)	6,876
Share of other comprehensive income of joint venture	_	_	3,420	_
Other comprehensive (loss) income	(19)	3,393	8,303	10,781
Comprehensive income (loss)	37,264	9,479	33,294	(114,338)
Less: Comprehensive income attributable to noncontrolling interests	(720)	(714)	(2,168)	(2,135)
Comprehensive income (loss) attributable to Sabre Corporation	\$36,544	\$ 8,765	\$31,126	\$(116,473)
<u>.</u>				

SABRE CORPORATION CONSOLIDATED BALANCE SHEETS (In thousands, except share amounts) (Unaudited)

			December 31, 2013	
Assets			_	
Current assets				
Cash and cash equivalents	\$	157,747	\$	308,236
Restricted cash		755		2,359
Accounts receivable, net		466,753		434,288
Prepaid expenses and other current assets		56,315		53,378
Current deferred income taxes		39,184		41,431
Other receivables, net		28,902		29,511
Assets of discontinued operations		9,364		13,624
Total current assets		759,020		882,827
Property and equipment, net of accumulated depreciation of \$824,146 and \$722,916		526,722		498,523
Investments in joint ventures		142,639		132,082
Goodwill		2,152,590		2,138,175
Trademarks and brandnames, net of accumulated amortization of \$554,286 and \$545,597		307,445		323,035
Other intangible assets, net of accumulated amortization of \$956,606 and \$889,904		261,581		311,523
Other assets, net		522,397		469,543
Total assets	\$	4,672,394	\$	4,755,708
Liabilities, temporary equity and stockholders' equity (deficit)	<u>-</u>	,,,,,,,,,,,,,,,,,,,,,,,,,,,,,,,,,,,,,,,	-	1,100,100
Current liabilities				
Accounts payable	\$	129,555	\$	111,386
Travel supplier liabilities and related deferred revenue		107,409		213,504
Accrued compensation and related benefits		91,700		117,689
Accrued subscriber incentives		168,019		142,767
Deferred revenues		176,990		136,380
Litigation settlement liability and related deferred revenue		75,409		38,920
Other accrued liabilities		210,196		267,867
Current portion of debt		22,418		86,117
Liabilities of discontinued operations		23,881		41,788
Total current liabilities		1,005,577		1,156,418
Deferred income taxes		8,601		10,253
Other noncurrent liabilities		523,728		263,182
Long-term debt		3,065,440		3,643,548
Commitments and contingencies (Note 14)		_,,		-,,-
Temporary equity				
Series A Redeemable Preferred Stock: \$0.01 par value; 225,000,000 authorized shares; no shares issued and outstanding at				
September 30, 2014; 87,229,703 shares issued and 87,184,179 outstanding at December 31, 2013		_		634,843
Stockholders' equity (deficit)				
Common Stock: \$0.01 par value; 450,000,000 authorized shares; 265,224,958 and 178,633,409 shares issued, 264,787,572 and				
178,491,568 outstanding at September 30, 2014 and December 31, 2013, respectively		2,652		1,786
Additional paid-in capital		1,911,172		880,619
Treasury Stock, at cost, 437,386 shares at September 30, 2014		(5,297)		<u></u>
Retained deficit		(1,797,944)		(1,785,554)
Accumulated other comprehensive loss		(41,592)		(49,895)
Noncontrolling interest		57		508
Total stockholders' equity (deficit)		69,048		(952,536)
Total liabilities, temporary equity and stockholders' equity (deficit)	\$	4,672,394	\$	4,755,708
20th months, temporary equity and stockholders equity (deficit)	Ψ	.,072,007	<u> </u>	.,,,,,,,,,

SABRE CORPORATION CONSOLIDATED STATEMENTS OF CASH FLOWS

(In thousands) (Unaudited)

		nths Ended nber 30,
	2014	2013
Operating Activities	ф. 24.001	¢ (105.110)
Net income (loss)	\$ 24,991	\$ (125,119)
Adjustments to reconcile net income (loss) to cash provided by operating activities: Depreciation and amortization	230,461	230,277
Impairment	230,401	138,435
Restructuring charges		4.089
Amortization of upfront incentive consideration	33.177	28,736
Litigation related (gains) charges	(6,132)	6,117
Stock-based compensation expense	22,434	5,446
Allowance for doubtful accounts	6,371	7,583
Deferred income taxes	6,232	(19,357)
Joint venture equity income	(9,367)	(7,873)
Dividends received from joint venture investments	2,205	`_ `
Amortization of debt issuance costs	4,779	5,323
Debt modification costs	3,290	14,003
Loss on extinguishment of debt	33,538	12,181
Other	3,658	(10,210)
Loss from discontinued operations	8,017	20,895
Changes in operating assets and liabilities:		
Accounts and other receivables	(58,435)	(46,394)
Prepaid expenses and other current assets	(10,612)	7,314
Capitalized implementation costs	(27,602)	(48,686)
Upfront incentive consideration	(31,633)	(26,634)
Other assets Accrued compensation and related benefits	(58,120)	(63,389) 7,361
	(23,104)	109,778
Accounts payable and other accrued liabilities Pension and other postretirement benefits	(31,516) (4,200)	2,186
	121,679	252,062
Cash provided by operating activities Investing Activities	121,079	252,062
Additions to property and equipment	(160,385)	(168,744)
Acquisition, net of cash acquired	(31,799)	(30,476)
Proceeds from sale of business	(51,755)	10,000
Other investing activities	235	
Cash used in investing activities	(191,949)	(189,220)
Financing Activities	(131,343)	(103,220)
Proceeds of borrowings from lenders	148.307	2,540,063
Payments on borrowings from lenders	(797,028)	(2,239,538)
Proceeds from issuance of common stock in initial public offering, net	672.137	
Prepayment fee and debt modification and issuance costs	(30,490)	(19,116)
Acquisition-related contingent consideration paid	(27,000)	` _ ′
Dividends paid to common shareholders	(23,831)	_
Other financing activities	(1,384)	(6,692)
Cash (used in) provided by financing activities	(59,289)	274,717
Cash Flows from Discontinued Operations		, in the second
Net cash (used in) provided by operating activities	(25,424)	6,352
Net cash provided by investing activities	3,760	20,502
Net cash (used in) provided by discontinued operations	(21,664)	26,854
Effect of exchange rate changes on cash and cash equivalents	734	480
(Decrease) increase in cash and cash equivalents	(150,489)	364,893
Cash and cash equivalents at beginning of period	308,236	126,695
Cash and cash equivalents at end of period	\$ 157,747	\$ 491,588
	,	, , , , , , , , , , , , , , , , , , , ,

SABRE CORPORATION

NOTES TO CONSOLIDATED FINANCIAL STATEMENTS (Unaudited)

1. General Information

Sabre Corporation is a Delaware corporation formed in December 2006. On March 30, 2007, Sabre Corporation acquired Sabre Holdings Corporation ("Sabre Holdings"). Sabre Holdings is the sole subsidiary of Sabre Corporation. Sabre GLBL Inc. is the principal operating subsidiary and sole direct subsidiary of Sabre Holdings. Sabre GLBL Inc. or its direct or indirect subsidiaries conduct all of our businesses. In these consolidated financial statements, references to "Sabre", the "Company", "we", "our", "ours" and "us" refer to Sabre Corporation and its consolidated subsidiaries unless otherwise stated or the context otherwise requires.

We are a leading technology solutions provider to the global travel and tourism industry. We operate through three business segments: (i) Travel Network, our global travel marketplace for travel suppliers and travel buyers, (ii) Airline and Hospitality Solutions, an extensive suite of travel industry leading software solutions primarily for airlines and hotel properties, and (iii) Travelocity, our portfolio of online consumer travel e-commerce businesses through which we provide travel content and booking functionality primarily for leisure travelers.

Initial Public Offering and Share-based Compensation—On April 23, 2014, we closed our initial public offering of our common stock in which we sold 39,200,000 shares, and on April 25, 2014, the underwriters exercised in full their overallotment option which resulted in the sale of an additional 5,880,000 shares of our common stock. Our shares of common stock were sold at an initial public offering price of \$16.00 per share, which generated \$672 million of net proceeds from the offering after deducting underwriting discounts and commissions and offering expenses. Upon closing of our initial public offering, we redeemed all of our outstanding shares of Series A Cumulative Preferred Stock in exchange for 40,343,529 shares of our common stock.

We used the net proceeds from this offering to repay (i) \$296 million aggregate principal amount of our term loans and (ii) \$320 million aggregate principal amount of our senior secured notes due in 2019 at a redemption price of 108.5% of the principal amount, which represents the maximum amount of the contingent call option exercisable in the event of an equity offering (see Note 8, Debt). The term loan prepayment occurred in two installments: the first prepayment of \$207 million occurred on April 24, 2014 and the second prepayment of \$90 million occurred on April 29, 2014. The redemption of \$320 million of our senior secured notes due in 2019 occurred on May 7, 2014. We also used the net proceeds from our offering to pay the \$27 million redemption premium and \$13 million in accrued but unpaid interest on the senior secured notes due in 2019. We used the remaining portion of the net proceeds from our offering to pay a \$21 million fee, in the aggregate, to TPG Global, LLC ("TPG") and Silver Lake Management Company ("Silver Lake") pursuant to a management services agreement (the "MSA"), which was thereafter terminated.

On March 20, 2014, our board of directors adopted the Sabre Corporation 2014 Omnibus Incentive Compensation Plan (the "2014 Omnibus Plan"), which permits the grant of cash and equity and equity-based incentive awards. Our employees and the non-employee members of our board of directors and those of our subsidiaries are eligible to receive awards under the 2014 Omnibus Plan. On the effective date of our initial public offering, under the 2014 Omnibus Plan, we granted time-based options to purchase 1,541,627 shares of common stock at an exercise price of \$16.68 per share and a total of 2,298,478 shares of performance-based and time-based restricted stock units.

In April 2014, we cancelled all outstanding stock-based awards issued under the Travelocity.com LLC Stock Option Grant Agreements, the Travelocity Equity 2012 Plan and the Sovereign Holdings, Inc. Amended and Restated Stock Incentive Plan for Travelocity's CEO—Stock Settled SARs with Respect to Travelocity

Equity, terminated all related plans and award agreements, and recorded stock compensation expense of \$7 million, representing the remaining unrecognized compensation expense of the awards at the cancellation date.

Basis of Presentation—The accompanying unaudited consolidated financial statements have been prepared in accordance with U.S. generally accepted accounting principles ("GAAP") for interim financial information. Accordingly, they do not include all of the information and footnotes required by GAAP for complete financial statements. In the opinion of management, these financial statements contain all adjustments, consisting of normal recurring accruals, necessary to present fairly the financial position, results of operations and cash flows for the periods indicated. Operating results for the three and nine months ended September 30, 2014 are not necessarily indicative of results that may be expected for any other interim period or for the year ended December 31, 2014. The accompanying interim financial statements should be read in conjunction with our annual audited financial statements and related notes thereto for the year ended December 31, 2013 included in our prospectus filed with the SEC pursuant to Rule 424(b) under the Securities Act on April 17, 2014.

We consolidate all of our majority-owned subsidiaries and companies over which we exercise control through majority voting rights. No entities are currently consolidated due to control through operating agreements, financing agreements, or as the primary beneficiary of a variable interest entity.

The consolidated financial statements include our accounts after elimination of all significant intercompany balances and transactions.

Use of Estimates—The preparation of these interim financial statements in conformity with GAAP requires that certain amounts be recorded based on estimates and assumptions made by management. Actual results could differ from these estimates and assumptions. Our accounting policies, which include significant estimates and assumptions, include, among other things, estimation of the collectability of accounts receivable, amounts for future cancellations of bookings processed through the Sabre global distribution system ("GDS"), revenue recognition for software development, determination of the fair value of assets and liabilities acquired in a business combination, determination of the fair value of derivatives, the evaluation of the recoverability of the carrying value of intangible assets and goodwill, assumptions utilized in the determination of pension and other postretirement benefit liabilities, assumptions made in the calculation of restructuring liabilities and the evaluation of uncertainties surrounding the calculation of our tax assets and liabilities. These policies are discussed in our annual audited consolidated financial statements and related notes thereto for the year ended December 31, 2013 included in our prospectus filed with the SEC pursuant to Rule 424(b) under the Securities Act on April 17, 2014.

2. Acquisitions

On September 11, 2014, we acquired certain assets and liabilities of Genares Worldwide Reservation Services, Ltd. ("Genares"), a provider of central reservation systems, revenue management and marketing solutions to more than 2,300 independent and chain hotel properties worldwide. Under the transaction, we acquired the assets of Genares for cash consideration of \$32 million. The operating results of Genares have been included in our consolidated statement of operations and results of operations of our Airline and Hospitality Solutions segment from the date of the acquisition. The assets acquired and liabilities assumed have been recorded in our consolidated balance sheet based on preliminary fair value estimates. The final allocation of the purchase price will be based on a complete evaluation of the assets acquired and liabilities assumed. Accordingly, the information presented in our consolidated balance sheet and elsewhere in this report may differ from the final purchase price allocation. The preliminary allocation of the purchase price includes \$14 million to goodwill, which is deductible for tax purposes, \$17 million to other intangible assets and \$1 million to net assets acquired. The other intangible assets consist primarily of \$14 million of acquired customer relationships with a useful life of ten years and \$2 million of non-compete agreements with a useful life of five years.

3. Discontinued Operations and Dispositions

We have disposed of or discontinued certain businesses or operations in order to further align Travelocity with its core strategies of focusing on product and customer experiences in profitable locations, and displaying and promoting highly relevant content. We believe these decisions will allow us to reduce our technological complexity by reducing the number of supported business platforms and operations.

Discontinued Operations

The results for the following Travelocity operations are presented in (loss) income from discontinued operations in our consolidated statements of operations:

Holiday Autos—On June 25, 2013, we sold certain assets of our Holiday Autos operations to a third party and, in November 2013, completed the closing of the remainder of the Holiday Autos operations such that it represented a discontinued operation. Holiday Autos was a leisure car hire broker that offered pre-paid, low-cost car rentals in various markets, largely in Europe. In the second quarter of 2013, we recognized an \$11 million loss, net of tax, on the sale of Holiday Autos. The loss includes the write-off of \$39 million of goodwill and intangible assets attributed to Holiday Autos, with the goodwill portion determined based on Holiday Autos' relative fair value to the Travelocity Europe reporting unit. The sale provides for us to receive two earn-out payments measured during the 12 month periods ending September 30, 2014 and 2015, totaling up to \$12 million, based upon the purchaser exceeding certain booking thresholds as defined in the sale agreement. We recognized \$6 million relative to these earn-out provisions and the resulting receivable is reviewed for recovery on a periodic basis. Any earn-out payments received in excess of the \$6 million recognized will be recorded as a gain in the period received.

Zuji—In December 2012, we entered into an agreement to sell our shares of Zuji Properties A.V.V. and Zuji Pte Ltd along with its operating subsidiaries (collectively "Zuji"), a Travelocity Asia Pacific-based Online Travel Agency ("OTA"). At that time, the assets were recorded at the lower of the carrying amount or fair value less cost to sell. We recorded an estimated loss on the sale of approximately \$14 million, net of tax during 2012. We sold Zuji on March 21, 2013 and recorded an additional \$11 million loss on sale, net of tax during the three months ended March 31, 2013. We have continuing cash flows from Zuji due to reciprocal agreements between us and Zuji to provide hotel reservations services over a three year period. The agreements include commissions to be paid to the respective party based on qualifying bookings. The continuing cash flows associated with Zuji were not material to our results of operations for the nine months ended September 30, 2014.

Results of Discontinued Operations—We have reported the results of operations of Holiday Autos and Zuji as discontinued operations. As part of the Zuji sale agreement, we had retained the rights to receive refunds of certain disputed income taxes outstanding as of the sale date. During the third quarter of 2014, we received a \$2 million tax refund associated with the operations of Zuji prior to its disposal which is included in (benefit) provision for income taxes of discontinued operations. The following table summarizes the results of our discontinued operations (in thousands):

	Three Months Ended September 30,		Nine Mon Septem	
	2014	2013	2014	2013
Revenue	\$ —	\$12,806	\$ —	\$ 48,549
Cost of revenue	146	2,882	1,257	14,668
Selling, general and administrative	680	469	3,023	31,030
Operating (loss) income	(826)	9,455	(4,280)	2,851
Other income (expense):				
Interest expense, net	(2,559)	3,613	(5,917)	1,493
Loss on sale of businesses, net	_	_	_	(27,708)
Other, net	(392)	(4,283)	(2,044)	(880)
Total other expense, net	(2,951)	(670)	(7,961)	(27,095)
(Loss) income from discontinuing operations before income taxes	(3,777)	8,785	(12,241)	(24,244)
(Benefit) provision for income taxes	(2,041)	5,770	(4,224)	(3,349)
Net (loss) income from discontinued operations	\$(1,736)	\$ 3,015	\$ (8,017)	\$(20,895)

Dispositions

Disposition of Certain Assets of Travelocity—In February 2014, as a further step in our restructuring plans for Travelocity, we completed a sale of assets associated with Travelocity Partner Network ("TPN"), a business-to-business private white label website offering, for \$10 million in upfront proceeds. Pursuant to the sale agreement, we will receive two annual earn-out payments, totaling up to \$10 million, if the purchaser exceeds certain revenue thresholds during the calendar years ending December 31, 2014 and 2015. In connection with the sale, Travelocity entered into a Transition Services Agreement ("TSA") with the acquirer to provide services to maintain the websites and certain technical and administrative functions for the acquirer until a complete transition occurs or the TSA terminates. Consideration received under both agreements has been allocated to the disposition and the services provided under the TSA; therefore, a significant portion of the upfront proceeds have been deferred, based on fair value of the TSA services. At the time of sale, we recognized no net gain or loss which was comprised of a \$3 million loss on disposition, offset by a \$3 million receivable for earn-out proceeds. During the third quarter of 2014, we determined that receipt of the earn-out proceeds was no longer probable and therefore fully impaired the receivable. The \$3 million loss is included in restructuring charges for the three and nine months ended September 30, 2014 in our consolidated statements of operations.

On June 18, 2013, we completed the sale of certain assets of Travelocity ("TBiz") operations to a third party for proceeds of \$10 million. TBiz provided managed travel services for corporate customers. In the second quarter of 2013, we recognized a pre-tax gain on the sale of TBiz of \$1 million which included the write-off of \$9 million of goodwill attributed to TBiz based on the relative fair value to the Travelocity North America reporting unit. On an after tax basis, we recognized a loss of \$3 million on the sale of TBiz.

4. Restructuring Charges

Travelocity Restructuring—In the third quarter of 2013, we initiated plans to restructure Travelocity, shifting Travelocity in the United States and Canada away from a fixed-cost model to a lower-cost,

performance-based shared revenue structure. On August 22, 2013 we entered into an exclusive, long-term strategic marketing agreement with Expedia ("Expedia SMA"), in which Expedia powers the technology platforms for Travelocity's existing U.S. and Canadian websites, as well as provides Travelocity with access to Expedia's supply and customer service platforms. In connection with the Expedia SMA, we also entered into a put/call agreement with Expedia (the "Put/Call Agreement"). The Expedia SMA represents a strategic decision to reduce direct costs associated with Travelocity and provide our customers with the benefit of Expedia's long term investment in its technology platform as well as its supply and customer service platforms. Both parties began development and implementation after signing the Expedia SMA. Substantially all supplier offerings have been migrated to the Expedia platform which has resulted in increased conversion and operational efficiency and has allowed us to shift our focus to Travelocity's marketing strengths. Based on the terms of the Expedia SMA, Expedia earned an incentive payment of \$8 million in January 2014 and an additional \$3 million in March 2014. We are amortizing these payments over the non-cancellable term of the Expedia SMA as a reduction to revenue.

Expedia pays us a performance-based marketing fee that varies based on the amount of travel booked through Travelocity-branded websites powered by Expedia under this collaborative arrangement. The marketing fee we receive is recorded as marketing fee revenue and the cost we incur to promote the Travelocity brand and for marketing is recorded as selling, general and administrative expense in our results of operations. Correspondingly, we are winding down certain internal processes, including back office functions, as substantially all transactions have moved from our technology platforms to those of Expedia.

Pursuant to the Put/Call Agreement, Expedia may acquire, or we may sell to Expedia, assets relating to the Travelocity-branded portions of our Travelocity business, which primarily include the assets subject to the Expedia SMA. Our put right may be exercised during the first 24 months of the Expedia SMA only upon the occurrence of certain triggering events primarily relating to implementation, which are outside of our control. The occurrence of these events is not considered probable. During this period, the exercise price of the put right is fixed. After the initial 24 month period, the put right is only exercisable for a limited period of time in 2016 and 2017 at a discount to fair market value as defined in the Put/Call Agreement. The call right held by Expedia is exercisable at any time during the term of the Put/Call Agreement. If the call right is exercised, although we expect the amount paid will be fair value, the call right provides for a floor for a limited time that may be higher than fair value and a ceiling for the duration of the Put/Call Agreement that may be lower than fair value.

In the fourth quarter of 2013, we also initiated a plan to restructure lastminute.com, the European portion of the Travelocity business. This plan involved establishing lastminute.com as a stand-alone operation, separating processes from the North America operations, while adding efficiencies to streamline the European operations. Travelocity continues to be managed as one reportable segment.

During the three months ended September 30, 2014, we recorded restructuring charges of \$5 million which includes a \$3 million loss on the sale of TPN, \$1 million in additional severance costs and \$1 million in other costs. During the nine months ended September 30, 2014, we recorded restructuring charges of \$2 million which includes a \$3 million loss on the sale of TPN, \$2 million in additional severance costs and \$2 million in other costs, net of adjustments to our original estimates of employee termination benefits of \$4 million. The adjustments to our original estimates are primarily the result of certain employees transferring to the acquirer of the TPN business without a required severance payment. We estimate that we will incur additional charges for the remainder of 2014 of approximately \$3 million consisting of contract termination and other related costs.

Technology Restructuring—Our corporate expenses include a technology organization that provides development and support activities to our business segments. Costs associated with our technology organization are charged to the business segments primarily based on its usage of development resources. For the year ended December 31, 2013, the majority of costs associated with the technology organization were incurred by Travel Network and Airline and Hospitality Solutions. In the fourth quarter of 2013, we initiated a restructuring plan to simplify our technology organization, better align costs with our current business, reduce our spending on

third-party resources, increase focus on product development and reduce our employee base by approximately 350 employees. The majority of this plan was completed in the first half of 2014 and we do not expect to record material charges in 2014 related to this action.

The change in our restructuring accruals, included in other current liabilities, is as follows (in thousands):

	Emp	Employee Termination Benefits			
		Technology			
	<u>Travelocity</u>	Org	<u>anization</u>	Total	
Balance as of December 31, 2013	\$ 17,731	\$	8,163	\$ 25,894	
Charges	2,102			2,102	
Adjustments	(3,938)		(914)	(4,852)	
Payments	(9,261)		(6,877)	(16,138)	
Balance as of September 30, 2014	\$ 6,634	\$	372	\$ 7,006	
Balance as of September 30, 2014	\$ 6,634	\$	372	\$ 7,006	

The charges included in our restructuring accruals do not include items charged directly to expense (e.g., asset impairments) and other periodic costs recognized as incurred, as those items are not reflected in the restructuring reserve in our consolidated balance sheet. Restructuring charges are not allocated to the segments for segment reporting purposes (see Note 15, Segment Information).

5. Equity Method Investments

We have an investment in Abacus International Pte Ltd ("Abacus") and have entered into a service agreement with Abacus related to data processing services, development labor and other services as requested. The primary revenue generated from Abacus is data processing fees associated with bookings on the Sabre GDS. Development labor and ancillary services are provided upon request. Additionally, in accordance with an agreement with Abacus, we collect booking fees on behalf of Abacus and record a payable, or economic benefit transfer, to Abacus for amounts collected but unremitted at any period end, net of any associated costs we incur.

A summary of Abacus' income statement information is as follows (in thousands):

		Three Months Ended September 30,				
	2014	2013	2014	2013		
Revenue	\$87,039	\$83,237	\$263,536	\$248,814		
Operating income	12,876	15,946	42,961	41,683		
Net income	10,793	8,887	34,863	30,575		

6. Pension and Other Postretirement Benefit Plans

We sponsor the Sabre Inc. Legacy Pension Plan ("LPP"), which is a tax-qualified defined benefit pension plan for employees meeting certain eligibility requirements. The LPP was amended to freeze pension benefit accruals as of December 31, 2005, so that no additional pension benefits are accrued after that date. We also sponsor a defined benefit pension plan for certain employees in Canada.

We previously provided retiree life insurance benefits to certain employees who retired prior to January 1, 2001, and we subsidized a portion of the cost of retiree medical benefits for certain retirees and eligible employees hired prior to October 1, 2000. In February 2009, we amended our retiree medical plan to reduce the subsidies received by participants by 20% per year over five years, with no further subsidies beginning January 1, 2014. This amendment resulted in \$57 million of prior service credit recorded in other comprehensive income that was amortized to operating expense over the remaining term which concluded in December 2013. The

following table provides the components of net periodic benefit costs associated with our pension and other postretirement benefit plans for the three and nine months ended September 30, 2014 and 2013 (in thousands):

		Three Months Ended September 30,		hs Ended ber 30,
	2014	2013	2014	2013
Pension Benefits:				
Interest cost	\$ 4,886	\$ 4,483	\$ 14,686	\$ 13,448
Expected return on plan assets	(5,909)	(5,908)	(17,959)	(17,726)
Amortization of prior service credit	(358)	(359)	(1,074)	(1,075)
Amortization of actuarial loss	1,290	1,846	3,690	5,537
Net periodic (credit) cost	\$ (91)	\$ 62	\$ (657)	\$ 184
Other Benefits:				
Interest cost	_	10	2	30
Amortization of prior service credit	_	(3,087)	_	(9,261)
Amortization of actuarial gain	(33)	(477)	(99)	(1,439)
Net periodic credit	\$ (33)	\$(3,554)	<u>\$ (97)</u>	\$(10,670)

We made contributions of \$4 million to fund our defined benefit pension plans during the nine months ended September 30, 2014. No contributions were made during the nine months ended September 30, 2013. Annual contributions to our defined benefit pension plans in the United States and Canada are based on several factors that may vary from year to year. Thus, past contributions are not always indicative of future contributions. Based on current assumptions, we do not expect to make additional contributions to our defined benefit pension plans for the remainder of 2014.

7. Income Taxes

Our effective tax rates for the nine months ended September 30, 2014 and 2013 were 46% and 5%, respectively. The increase in the effective tax rate for the nine months ended September 30, 2014 as compared to the same period in 2013 was primarily due to the impairment of nondeductible goodwill in the prior year, the amount of current year losses for which no tax benefit can be recognized relative to the amount of pre-tax income and the impact of other discrete items, partially offset by the increase in forecasted earnings in lower tax jurisdictions.

The differences between our effective tax rates and the U.S. federal statutory income tax rate primarily result from our geographic mix of taxable income in various tax jurisdictions as well as the discrete tax items referenced above.

We recognize liabilities when we believe that an uncertain tax position may not be fully sustained upon examination by the tax authorities. This requires significant judgment, the use of estimates, and the interpretation and application of complex tax laws. When facts and circumstances change, we reassess these probabilities and record any changes in the consolidated financial statements as appropriate. Our net unrecognized tax benefits, excluding interest and penalties, included in our consolidated balance sheets, were \$69 million and \$61 million as of September 30, 2014 and December 31, 2013, respectively.

Tax Receivable Agreement

Immediately prior to the closing of our initial public offering, we entered into an income tax receivable agreement ("TRA") that provides those stockholders and equity award holders that were our stockholders and equity award holders, respectively, immediately prior to the closing of our initial public offering (collectively, the "Existing Stockholders") the right to receive future payments from us of 85% of the amount of cash savings, if

any, in U.S. federal income tax that we and our subsidiaries realize as a result of the utilization of certain tax assets attributable to periods prior to our initial public offering, including federal net operating losses, capital losses and the ability to realize tax amortization of certain intangible assets (collectively, the "Pre-IPO Tax Assets"). We recognized an initial liability of \$321 million after considering the valuation allowance of \$66 million recorded against the Pre-IPO Tax Assets. The TRA liability was recorded as a reduction to additional paid-in capital and an increase to other noncurrent liabilities. No payments have been made under the TRA during the nine months ended September 30, 2014 and we do not expect material payments to occur prior to 2016. Any payments made under the TRA will be classified as a financing activity in our statement of cash flows.

8. Debt

In April 2014, we completed an initial public offering of our common stock and utilized the net proceeds to repay (i) \$296 million aggregate principal amount of our Term Loan C (as defined below) and (ii) \$320 million aggregate principal amount of our 2019 Notes (as defined below) at a redemption price of 108.5% of the principal amount, which represents the maximum amount of the contingent call option exercisable in the event of an equity offering. As a result of the prepayments on Term Loan C and the 2019 Notes, we recorded an extinguishment loss of \$31 million which includes a \$27 million redemption premium on the 2019 Notes.

As of September 30, 2014 and December 31, 2013, our outstanding debt included in our consolidated balance sheets totaled \$3,088 million and \$3,730 million, respectively, net of unamortized discounts of \$15 million and \$20 million, respectively. The following table sets forth the face values of our outstanding debt as of September 30, 2014 and December 31, 2013 (in thousands):

	Rate	Maturity	September 30, 2014	December 31, 2013
Senior secured credit facilities:				
Term Loan B	L+3.00%	February 2019	\$ 1,743,938	\$1,757,250
Incremental term loan facility	L+3.00%	February 2019	346,500	349,125
Term Loan C	L+2.50%	December 2017	49,313	361,250
Revolver, \$370 million	L+2.75%	February 2019	_	_
Revolver, \$35 million	L+3.25%	February 2018	_	_
Senior unsecured notes due 2016	8.35%	March 2016	400,000	400,000
Senior secured notes due 2019	8.50%	May 2019	480,000	800,000
Mortgage facility	5.80%	March 2017	82,457	83,286
Face value of total debt outstanding			3,102,208	3,750,911
Less current portion of debt outstanding			(22,418)	(86,117)
Face value of long-term debt outstanding			\$ 3,079,790	\$3,664,794

Senior Secured Credit Facilities

On February 19, 2013, Sabre GLBL Inc. entered into an agreement that amended and restated its existing senior secured credit facilities (the "Amended and Restated Credit Agreement"). The new agreement replaced (i) the existing initial term loans with new classes of term loans of \$1,775 million (the "Term Loan B") and \$425 million (the "Term Loan C") and (ii) the existing revolver with a new revolver of \$352 million (the "Revolver").

On September 30, 2013, we entered into an agreement for an incremental term loan facility to Term Loan B (the "Incremental Term Loan Facility"), having a face value of \$350 million and providing total net proceeds of \$350 million. We have used a portion, and intend to use the remainder of the proceeds of the Incremental Term Loan Facility, for working capital, general corporate purposes and ongoing and future strategic actions related to Travelocity. The Incremental Term Loan Facility matures on February 19, 2019 and initially bore interest at a

rate equal to the LIBOR rate, subject to a 1.00% floor, plus 3.50% per annum. It includes a provision for increases in interest rates to maintain a difference of not more than 50 basis points relative to future term loan extensions or refinancing of amounts under the Amended and Restated Credit Agreement.

On February 20, 2014, we entered into a series of amendments to our Amended and Restated Credit Agreement (the "Repricing Amendments") the first of which reduced the Term Loan B's applicable margin for Eurocurrency and Base rate borrowings to 3.25% and 2.25%, respectively, with a step down to 3.00% and 2.00%, respectively, if the Senior Secured Leverage Ratio (as defined in the Amended and Restated Credit Agreement) is less than or equal to 3.25 to 1.00. It also reduced the Eurocurrency rate floor to 1.00% and the Base rate floor to 2.00%.

The Repricing Amendments extended the maturity date of \$317 million of the \$352 million Revolver to February 19, 2019. The Repricing Amendments also provided for an incremental revolving commitment due February 19, 2019 of \$53 million, increasing the Revolver from \$352 million to \$405 million. The extended and incremental revolving commitments, totaling \$370 million (the "Extended Revolver"), reduced the applicable margins to 3.00% for Eurocurrency and 2.00% for Base rate borrowings, with a step down to 2.75% and 1.75%, respectively, if the Senior Secured Leverage Ratio is less than or equal to 3.25 to 1.00. There were no changes in the maturity date and applicable margins of the unextended revolving commitments of \$35 million ("Unextended Revolver"). The Extended Revolver also includes an accelerated maturity date of November 19, 2018 if, as of that date, borrowings under the Term Loan B (or permitted refinancing thereof) remain outstanding and mature before February 18, 2020.

Sabre GLBL Inc.'s obligations under the Amended and Restated Credit Agreement are guaranteed by Sabre Holdings and each of Sabre GLBL Inc.'s wholly-owned material domestic subsidiaries, except unrestricted subsidiaries. We refer to these guarantors together with Sabre GLBL Inc., as the Loan Parties. The Amended and Restated Credit Agreement is secured by (i) a first priority security interest on the equity interests in Sabre GLBL Inc. and each other Loan Party that is a direct subsidiary of Sabre GLBL Inc. or another Loan Party, (ii) 65% of the issued and outstanding voting (and 100% of the non-voting) equity interests of each wholly-owned material foreign subsidiary of Sabre GLBL Inc. that is a direct subsidiary of Sabre GLBL Inc. or another Loan Party, and (iii) a blanket lien on substantially all of the tangible and intangible assets of the Loan Parties.

Under the Amended and Restated Credit Agreement, the Loan Parties are subject to certain customary non-financial covenants, as well as a maximum Senior Secured Leverage Ratio, which applies if our Revolver utilization exceeds certain thresholds and is calculated as Senior Secured Debt (net of cash) to EBITDA, as defined by the agreement. This ratio was 5.5 to 1.0 for 2013 and is 5.0 to 1.0 for 2014. The definition of EBITDA is based on a trailing twelve months EBITDA adjusted for certain items including non-recurring expenses and the pro forma impact of cost saving initiatives. As of September 30, 2014, we are in compliance with all covenants under the Amended and Restated Credit Agreement.

As of September 30, 2014 and December 31, 2013, we had no outstanding balance under the Extended and Unextended Revolver. As of September 30, 2014, we had outstanding letters of credit totaling \$60 million, which reduces our overall credit capacity under the Revolver. As of December 31, 2013, we had outstanding letters of credit totaling \$67 million, of which \$66 million reduced our overall credit capacity under the Revolver and \$1 million was collateralized with restricted cash.

Principal Payments

Term Loan B and the Incremental Term Loan Facility mature on February 19, 2019, and require principal payments in equal quarterly installments of 0.25%. Term Loan C matures on December 31, 2017. As a result of the April 2014 prepayment, quarterly principal payments on Term Loan C are no longer required. We are obligated to pay \$17 million on September 30, 2017 and the remaining balance on December 31, 2017. The Extended Revolver matures on February 19, 2019 and the Unextended Revolver matures on February 19, 2018.

For the nine months ended September 30, 2014, we made \$328 million of principal payments of which \$296 million was the prepayment on Term Loan C. We are scheduled to make \$22 million in principal payments over the next twelve months.

We are also required to pay down the term loans by an amount equal to 50% of annual excess cash flow, as defined in our Amended and Restated Credit Agreement. This percentage requirement may decrease or be eliminated if certain leverage ratios are achieved. As a result of the Amended and Restated Credit Agreement, no excess cash flow payment was required in 2013 with respect to our results for the year ended December 31, 2012. Additionally, based on our results for the year ended December 31, 2013, we are not required to make an excess cash flow payment in 2014. In the event of certain asset sales or borrowings, the Amended and Restated Credit Agreement requires that we pay down the term loans with the resulting proceeds. Subject to the repricing premium discussed above, we may repay the indebtedness at any time prior to the maturity dates without penalty.

Interest

Borrowings under the Amended and Restated Credit Agreement bear interest at a rate equal to either, at our option: (i) the Eurocurrency rate plus an applicable margin for Eurocurrency borrowings as set forth below, or (ii) a base rate determined by the highest of (1) the prime rate of Bank of America, (2) the federal funds effective rate plus 1/2% or (3) LIBOR plus 1.00%, plus an applicable margin for base rate borrowings as set forth below. The Eurocurrency rate is based on LIBOR for all U.S. dollar borrowings and has a floor.

	Eurocurrency borrowings		Base rate borrowings	
	Applicable Margin (1)	Floor	Applicable Margin (1)	Floor
Term Loan B, prior to Repricing Amendments	4.00%	1.25%	3.00%	2.25%
Term Loan B, subsequent to Repricing Amendments	3.25%	1.00%	2.25%	2.00%
Incremental term loan facility	3.50%	1.00%	2.50%	2.00%
Term Loan C	3.00%	1.00%	2.00%	2.00%
Revolver, \$370 million	3.00%	N/A	2.00%	N/A
Revolver, \$35 million	3.75%	N/A	2.75%	N/A

 Applicable margins do not reflect potential step downs which are determined by the Senior Secured Leverage Ratio. See below for additional information.

Applicable margins for Term Loan B and the Extended Revolver step down 25 basis points for any quarter if the Senior Secured Leverage Ratio is less than or equal to 3.25 to 1.00. Applicable margins for all other borrowings under the Amended and Restated Credit Agreement step down by 50 basis points for any quarter if the Senior Secured Leverage Ratio is less than or equal to 3.0 to 1.0. Applicable margins increase to maintain a difference of not more than 50 basis points relative to future term loan extensions or refinancings. In addition, we are required to pay a quarterly commitment fee of 0.375% per annum for unused revolving commitments. The commitment fee may increase to 0.5% per annum if the Senior Secured Leverage Ratio is greater than 4.0 to 1.0.

We have elected the three-month LIBOR as the floating interest rate on all \$2,140 million of our outstanding term loans. As of September 30, 2014, the interest rate, including applicable margin, is 4.0% for the Term Loan B of \$1,744 million; 4.0% for the Incremental Term Loan Facility of \$347 million; and 3.5% for the Term Loan C of \$49 million. Interest payments are due on the last day of each quarter. Interest on a portion of the outstanding loan is hedged with interest rate swaps (see Note 9, Derivatives).

In connection with the prepayment on Term Loan C and the Repricing Amendments, we recognized losses on extinguishment of debt of \$1 million and \$3 million, respectively. In addition, we incurred costs totaling \$3 million as a result of the Repricing Amendments which were recorded as interest expense. In 2013, we incurred costs totaling \$19 million associated with the Amended and Restated Credit Agreement and the Incremental

Term Loan Facility. We charged \$14 million to interest expense during the first quarter of 2013, and capitalized \$3 million and \$2 million as debt issuance costs during the first and third quarter of 2013, respectively. We also recognized a loss on extinguishment of debt of \$12 million for the nine months ended September 30, 2013 as a result of the Amended and Restated Credit Agreement. As of September 30, 2014, we had \$24 million of unamortized debt issuance costs included in other assets in our consolidated balance sheets associated with all debt transactions under the Amended and Restated Credit Agreement and the previous senior secured credit agreement. These costs are being amortized to interest expense over the maturity period of the Amended and Restated Credit Agreement. Our effective interest rates for the three and nine months ended September 30, 2014 and 2013, inclusive of amounts charged to interest expense as described above, are as follows:

	Three Months September		Nine Months September	
	2014	2013	2014	2013
Including the impact of interest rate swaps	5.25%	6.26%	5.64%	7.15%
Excluding the impact of interest rate swaps	4.50%	5.51%	4.94%	6.43%

Senior Unsecured Notes

As of September 30, 2014, we have, at face value, \$400 million in senior unsecured notes currently bearing interest at a rate of 8.35% and maturing on March 15, 2016 ("2016 Notes"). The 2016 Notes include certain non-financial covenants, including restrictions on incurring certain types of debt, entering into certain sale and leaseback transactions and entering into mergers, consolidations or a transfer of substantially all our assets. As of September 30, 2014, we are in compliance with all covenants under the 2016 Notes.

Senior Secured Notes

We have, at face value, \$480 million in senior secured notes bearing interest at a rate of 8.50% and maturing on May 15, 2019 ("2019 Notes"). The 2019 Notes include certain non-financial covenants, including certain restrictions on incurring certain types of indebtedness, creation of liens on certain assets, making of certain investments, and payment of dividends. These covenants are similar in nature to those existing in the Amended and Restated Credit Agreement. As of September 30, 2014, we are in compliance with all covenants under the 2019 Notes.

The indenture to the 2019 Notes allowed us, at our option, to redeem up to 40% of the principal amount of the notes outstanding in the event of an equity offering, such as an initial public offering, until May 15, 2015. The contingent call option was at a price of 108.50%, plus accrued and unpaid interest, if any, to the date of redemption. In May 2014, we exercised our contingent call option and prepaid \$320 million, or 40%, of the outstanding principal on the 2019 Notes at the redemption price of 108.5% of the principal amount. As a result of the prepayment, we recognized a loss on extinguishment of \$30 million, which included the \$27 million redemption premium.

Mortgage Facility

We have \$82 million outstanding under a mortgage facility for the buildings, land and furniture and fixtures located at our headquarters facilities in Southlake, Texas. The mortgage facility bears interest at a rate of 5.7985% per annum and matures on April 1, 2017. The mortgage facility includes certain customary non-financial covenants, including restrictions on incurring liens other than permitted liens, dissolving the borrower or changing our business, forgiving debt, changing our principal place of business and transferring the property. As of September 30, 2014, we are in compliance with all covenants under the mortgage facility.

Aggregate Maturities

As of September 30, 2014, aggregate maturities of our long-term debt were as follows (in thousands):

	Α	mount
Three months ending December 31, 2014	\$	5,601
2015		22,435
2016		422,493
2017		150,303
2018		21,250
Thereafter	2,	480,125
Total	\$3,	102,208

9. Derivatives

Hedging Objectives—We are exposed to certain risks relating to ongoing business operations. The primary risks managed by using derivative instruments are foreign currency exchange rate risk and interest rate risk. Forward contracts on various foreign currencies are entered into to manage the foreign currency exchange rate risk on operational exposure denominated in foreign currencies. Interest rate swaps are entered into to manage interest rate risk associated with our floating-rate borrowings. In accordance with authoritative guidance on accounting for derivatives and hedging, we designate foreign currency forward contracts as cash flow hedges on operational exposure and interest rate swaps as cash flow hedges of floating-rate borrowings.

Cash Flow Hedging Strategy—To protect against the reduction in value of forecasted foreign currency cash flows, we have instituted a foreign currency cash flow hedging program. We hedge portions of our expenses denominated in foreign currencies with forward contracts. When the dollar strengthens significantly against the foreign currencies, the decline in present value of future foreign currency revenue is offset by gains in the fair value of the forward contracts designated as hedges. Conversely, when the dollar weakens, the increase in the present value of future foreign currency cash flows is offset by losses in the fair value of the forward contracts.

We enter into interest rate swap agreements to manage interest rate risk exposure. The interest rate swap agreements modify our exposure to interest rate risk by converting floating-rate debt to a fixed rate basis, thus reducing the impact of interest rate changes on future interest expense and net earnings. These agreements involve the receipt of floating rate amounts in exchange for fixed rate interest payments over the life of the agreements without an exchange of the underlying principal amount.

For derivative instruments that are designated and qualify as cash flow hedges, the effective portion of the gain or loss on the derivative instrument is reported as a component of other comprehensive income (loss) and reclassified into earnings in the same line item associated with the forecasted transaction and in the same period or periods during which the hedged transaction affects earnings. The remaining gain or loss on the derivative instrument in excess of the cumulative change in the present value of future cash flows of the hedged item, if any (ineffective portion), and hedge components excluded from the assessment of effectiveness, are recognized in the consolidated statements of operations during the current period.

Our interest rate swaps were not designated in a cash flow hedging relationship because we no longer qualified for hedge accounting treatment following the amendment and restatement of our senior secured credit facility in February of 2013 (see Note 8, Debt). Derivatives not designated as hedging instruments are carried at fair value with changes in fair value reflected in the consolidated statement of operations.

Forward Contracts—In order to hedge our operational exposure to foreign currency movements, we are a party to certain foreign currency forward contracts that extend until September 2015. We have designated these instruments as cash flow hedges. No hedging ineffectiveness was recorded in earnings relating to the forward contracts during the three and nine months ended September 30, 2014 and 2013. As the outstanding contracts

settle, it is estimated that \$4 million in losses will be reclassified from other comprehensive income (loss) to earnings. We have also entered into short-term forward contracts to hedge a portion of our foreign currency exposure related to travel supplier liability payments. As part of our risk management strategy, these derivatives were not designated for hedge accounting at inception; therefore, the change in fair value of these contracts is recorded in our consolidated statements of operations. The adjustments to fair value of our foreign currency forward contracts for the three and nine months ended September 30, 2014 were not material to our results of operations.

As of September 30, 2014 and December 31, 2013, we had the following unsettled purchased foreign currency forward contracts that were entered into to hedge our operational exposure to foreign currency movements (in thousands, except for average contract rates):

September 30, 2014 Outstanding Notional Amount						
Buy Currency	Sell Currency	Foreign Amount	USD Amount	Average Contract Rate		
US Dollar	Australian Dollar	6,950	\$ 6,195	0.8914		
Euro	US Dollar	22,750	30,323	1.3329		
British Pound Sterling	US Dollar	21,950	36,239	1.6510		
Indian Rupee	US Dollar	1,074,000	16,680	0.0155		
Polish Zloty	US Dollar	193,800	61,376	0.3167		

	December 31, 2013 Outstanding Notional Amount					
Buy Currency	Sell Currency	Foreign Amount	USD Amount	Average Contract Rate		
US Dollar	Australian Dollar	5,625	\$ 5,041	0.8962		
Australian Dollar	US Dollar	975	996	1.0215		
Euro	US Dollar	12,800	16,624	1.2988		
British Pound Sterling	US Dollar	18,450	28,908	1.5668		
Indian Rupee	US Dollar	1,174,000	18,593	0.0158		
Polish Zloty	US Dollar	170,400	52,748	0.3096		

Interest Rate Swap Contracts—In April 2007, in connection with our then existing senior secured credit facilities, we entered into six interest rate swaps, four of which matured prior to 2013. The table below sets forth the remaining two interest rate swaps which matured on September 30, 2014.

Notional Amount	Interest Rate Received	Interest Rate Paid	Effective Date	Maturity Date
\$400 million	1 month LIBOR	2.03%	July 29, 2011	September 30, 2014
\$350 million	1 month LIBOR	2.51%	April 30, 2012	September 30, 2014
\$750 million				

The objective of the swaps was to hedge the interest payments associated with floating-rate liabilities on the notional amounts of a portion of our senior secured debt as summarized in the table above. Our interest rate swaps were not designated in a cash flow hedging relationship because we no longer qualified for hedge accounting treatment following the amendment and restatement of our senior secured credit facility in February 2013 (see Note 8, Debt). Derivatives not designated as hedging instruments are carried at fair value with changes in fair value recognized in the consolidated statements of operations. The adjustments to fair value of our interest rate swap agreements for the three and nine months ended September 30, 2014 were not material to our results of operations.

The estimated fair values of our derivatives designated as hedging instruments as of September 30, 2014 and December 31, 2013 are as follows (in thousands):

	De	Derivative Assets (Liabilities)					
Derivatives designated as			Fair Val	ue as of			
hedging instruments	Balance Sheet Location	Septen	ıber 30, 2014	Decem	ber 31, 2013		
Foreign exchange contracts	Prepaid expenses	\$	_	\$	5,374		
	Other accrued liabilities	\$	(4.079)	\$			

The effects of derivative instruments, net of taxes, on other comprehensive income (loss) ("OCI") for the three and nine months ended September 30, 2014 and 2013 are as follows (in thousands):

		Amount of Gain (Loss) Recognized in OCI on Derivative (Effective Portion)				
Derivatives in Cash Flow	Three Mon Septem	Nine Months Ended September 30.				
Hedging Relationships	2014	2013	2014	2013		
Foreign exchange contracts	\$ (3,799)	\$ 2,752	\$ (3,181)	\$ 564		

			from Accumulated OCI into Income (Effective Portion)						
Derivatives in Cash Flow	Income Statement	Three Months Ended September 30,				Nine Months Ended September 30,		:d	
Hedging Relationships	Location	- 2	2014		2013		2014		2013
Foreign exchange contracts	Cost of revenue	\$	646	\$	(370)	\$	4,242	\$	685

Amount of Gain (Loss) Reclassified

As described in Note 8, Debt, on February 19, 2013 we entered into an agreement that amended and restated our existing senior secured credit facilities. As a result, a critical term of the interest rate swap agreements no longer matched the senior secured debt, and we no longer qualified for hedge accounting as of January 1, 2013. For the three and nine months ended September 30, 2014, we reclassified \$4 million (\$2 million, net of tax) and \$11 million (\$7 million, net of tax), respectively, from OCI to interest expense related to the derivatives that no longer qualify for hedge accounting. The interest rate swaps matured on September 30, 2014.

Embedded Derivative Related to Senior Secured Notes—The 2019 Notes included a contingent call option to redeem up to 40% of the notes in the event of an equity offering at a rate of 108.50%, until May 15, 2015. This contingent call option was not clearly and closely related to the hybrid indenture and therefore required separate accounting. In May 2014, we exercised our contingent call option and prepaid 40%, or \$320 million, of our 2019 Notes. In conjunction with the prepayment, the fair value of the contingent call option of \$2 million was charged to loss on debt extinguishment for the nine months ended September 30, 2014.

10. Fair Value Measurements

Fair value is defined as the price that would be received to sell an asset or paid to transfer a liability in an orderly transaction between market participants at the measurement date in the principal or most advantageous market for that asset or liability. Guidance on fair value measurements and disclosures establishes a valuation hierarchy for disclosure of inputs used in measuring fair value defined as follows:

Level 1—Inputs are unadjusted quoted prices that are available in active markets for identical assets or liabilities.

Level 2—Inputs include quoted prices for similar assets and liabilities in active markets and quoted prices in non-active markets, inputs other than quoted prices that are observable, and inputs that are not directly observable, but are corroborated by observable market data.

Level 3—Inputs that are unobservable and are supported by little or no market activity and reflect the use of significant management judgment.

A financial asset's or liability's classification within the hierarchy is determined based on the least reliable level of input that is significant to the fair value measurement. In determining fair value, we utilize valuation techniques that maximize the use of observable inputs and minimize the use of unobservable inputs to the extent possible. We also consider the counterparty and our own non-performance risk in our assessment of fair value.

Assets and Liabilities that are Measured at Fair Value on a Recurring Basis

Foreign Currency Forward Contracts—The fair value of the foreign currency forward contracts was estimated based upon pricing models that utilize Level 2 inputs derived from or corroborated by observable market data such as currency spot and forward rates.

Interest Rate Swaps—The fair value of our interest rate swaps was estimated using a combined income and market-based valuation methodology based upon Level 2 inputs including credit ratings and forward interest rate yield curves obtained from independent pricing services reflecting broker market quotes. Our outstanding interest rate swaps matured during the third quarter of 2014 and we had no interest rate swaps outstanding as of September 30, 2014.

Contingent Consideration—On August 1, 2012, we acquired all of the outstanding stock and ownership interest of PRISM. Included in the purchase price is contingent consideration, based on management's best estimate of fair value and future performance results on the acquisition date and is to be paid in 24 months following the acquisition date. Fair value of this payment was estimated considering the timing of the payments and discounted at 4.75%, representing our short-term borrowing rate based on our revolving credit facility at the time of the acquisition, a Level 3 input. For the three and nine months ended September 30, 2014 and 2013, the expense recognized related to the change in fair value was not material. In August 2014, we paid the remaining contingent consideration and contingent employment payments associated with our acquisition of PRISM which totaled \$30 million.

Embedded Derivative—As part of the 2019 Notes, we acquired a contingent call option to redeem a portion of the 2019 Notes in the event of an equity offering (see Note 8, Debt). We determined the fair value of this call option by evaluating the difference in fair value of the hybrid instrument with and without the call option requiring separate accounting. We calculated the fair value using Level 3 unobservable inputs such as management's estimate of the probability of an equity offering, credit spreads and the expected future volatility of interest rates based on historical trends. In May 2014, we exercised our contingent call option and prepaid 40%, or \$320 million, of our 2019 Notes.

As of September 30, 2014, we had \$4 million of liabilities associated with foreign currency forward contracts classified as Level 2. We had no other assets or liabilities required to be measured at fair value on a recurring basis as of September 30, 2014.

The following table presents the fair value of our assets (liabilities) that are required to be measured at fair value on a recurring basis as of December 31, 2013 (in thousands):

			Fai	ir Value at Reportin Using	g Date
	Decen	nber 31, 2013	Level 1	Level 2	Level 3
Contingent consideration	\$	(26,303)	\$ —	\$ —	\$(26,303)
Derivatives					
Foreign currency forward contracts (see Note 9)		5,374	_	5,374	_
Interest rate swap contracts (see Note 9)		(11,533)	_	(11,533)	_
Contingent call option, 2019 Notes (see Note 8)		1,657	_	_	1,657
Total derivatives		(4,502)		(6,159)	1,657
Total	\$	(30,805)	\$ —	\$ (6,159)	\$(24,646)

Other Financial Instruments

Notes Payable—The fair values of our 2016 Notes, 2019 Notes and term loans under our Amended and Restated Credit Agreement are determined based on quoted market prices for the identical liability when traded as an asset in an active market, a Level 1 input. The outstanding principal balance of our mortgage facility approximated its fair value as of September 30, 2014 and December 31, 2013. The fair values of the mortgage facility were determined based on estimates of current interest rates for similar debt, a Level 2 input.

The following table presents the fair value and carrying value of our 2016 Notes, 2019 Notes and term loans under our Amended and Restated Credit Agreement as of September 30, 2014 and December 31, 2013 (in thousands):

	Fair V	alue at	Carrying Value at		
Financial Instrument	September 30, 2014	December 31, 2013	September 30, 2014	December 31, 2013	
Term Loan B	\$ 1,722,138	\$1,777,107	\$ 1,736,119	\$ 1,747,378	
Incremental term loan facility	342,602	349,334	346,500	349,125	
Term Loan C	49,189	363,056	49,061	360,477	
Senior unsecured notes due 2016	433,000	448,320	392,767	389,321	
Senior secured notes due 2019	520,500	886,000	480,779	799,823	

11. Comprehensive Income (Loss)

At September 30, 2014 and December 31, 2013, the components of accumulated other comprehensive income (loss), net of related deferred income taxes were as follows (in thousands):

	September 30, 2014		Decen	nber 31, 2013
Retirement-related benefit plans	\$ ((62,156)	\$	(63,762)
Unrealized loss on foreign currency forward contracts and interest				
rate swaps		(3,118)		(2,684)
Unrealized foreign currency translation gain		18,761		15,050
Other (1)		4,921		1,501
Total accumulated other comprehensive loss, net of tax	\$ ((41,592)	\$	(49,895)

⁽¹⁾ Primarily relates to our share of Abacus' accumulated other comprehensive income. See Note 5, Equity Method Investments.

In the nine months ended September 30, 2013, we reclassified \$8 million, net of tax, of foreign currency translation losses from accumulated other comprehensive income into loss from discontinued operations as a result of the disposition of Zuji (see Note 3, Discontinued Operations and Dispositions). The amortization of actuarial losses and periodic service credits associated with our retirement-related benefit plans are included in selling, general and administrative expenses. See Note 9, Derivatives, for information on the income statement line items affected as the result of reclassification adjustments associated with derivatives.

12. Redeemable Preferred Stock

Prior to the closing of our initial public offering, we amended our Certificate of Incorporation and exercised our right to redeem all of our Series A Cumulative Preferred Stock. The amendment to our Certificate of Incorporation modified the redemption feature of the Series A Cumulative Preferred Stock to allow for settlement using cash, shares of our common stock or a mix of cash and shares of our common stock. On April 23, 2014, we redeemed all of our outstanding shares of Series A Cumulative Preferred Stock in exchange for 40,343,529 shares of our common stock, which were delivered pro rata to the holders thereof concurrently with the closing of our initial public offering.

13. Earnings Per Share

The following table reconciles the numerators and denominators used in the computations of basic and diluted earnings per share (in thousands, expect per share data):

	Three Months Ended September 30,			nths Ended nber 30,
	2014	2013	2014	2013
Numerator:				
Income (loss) from continuing operations	\$ 39,019	\$ 3,071	\$ 33,008	\$(104,224)
Net income attributable to noncontrolling interests	720	714	2,168	2,135
Preferred stock dividends	_	9,242	11,381	27,219
Net income (loss) from continuing operations available to common shareholders,				
basic and diluted	\$ 38,299	\$ (6,885)	\$ 19,459	\$(133,578)
Denominator:				
Basic weighted-average common shares outstanding	264,768	178,140	229,405	178,051
Dilutive effect of stock awards	8,562		8,589	_
Diluted weighted-average common shares outstanding	273,330	178,140	237,994	178,051
Basic earnings per share	\$ 0.14	\$ (0.04)	\$ 0.08	\$ (0.75)
Diluted earnings per share	\$ 0.14	\$ (0.04)	\$ 0.08	\$ (0.75)

Basic earnings per share are based on the weighted-average number of common shares outstanding during each period. Diluted earnings per share are based on the weighted-average number of common shares outstanding plus the effect of all dilutive common stock equivalents during each period. The calculation of diluted weighted-average shares excludes the impact of 2 million and 21 million common stock equivalents for the three months ended September 30, 2014 and 2013, respectively, and 1 million and 21 million common stock equivalents for the nine months ended September 30, 2014 and 2013, respectively. As we recorded net losses from continuing operations available to common shareholders in the three and nine months ended September 30, 2013, all common stock equivalents were excluded from the calculation of diluted earnings per share as its inclusion would have been antidilutive.

14. Contingencies

Value Added Tax Receivables

We generate Value Added Tax ("VAT") refund claims, recorded as receivables, in multiple jurisdictions through the normal course of our business. Audits related to these claims are in various stages of investigation. If the results of the audit or litigation were to become unfavorable, the uncollectible amounts could be material to our results of operations. In previous years, the right to recover certain VAT receivables associated with European businesses has been questioned by tax authorities. We believe that our claims are valid under applicable law and as such we will continue to pursue collection, possibly through litigation. We assess VAT receivables for collectability and may be required to record reserves in the future. Our VAT receivables totaled \$24 million and \$23 million as of September 30, 2014 and December 31, 2013, respectively, and are included in other receivables in our consolidated balance sheets.

Litigation and Risks Relating to Value Added Taxes

Holiday Autos, a discontinued operation (see Note 3, Discontinued Operations and Dispositions), conducted a cross border car rental brokering business that involved substantial sums of VAT receivables and payable from the period 2007 to 2009. Certain of the VAT receivables were challenged by tax authorities and successfully defended. In France, however, the Court of Appeal ruled against us on June 18, 2013 in respect of outstanding VAT refund claims of \$4 million made for the periods 2007 through 2009. We believe our claims are valid and have appealed the decision to the Supreme Court in France. Due to litigation, significant delays and other factors impacting our settlement of these claims, we have recorded an allowance for losses relating to such events in assets of discontinued operations in our consolidated balance sheets. The allowances recorded as of September 30, 2014 and December 31, 2013, in respect of the French claims subject to litigation, were \$4 million. Our VAT receivables, net of reserves, associated with Holiday Autos totaled \$5 million and \$6 million as of September 30, 2014 and December 31, 2013, respectively, and are included in assets of discontinued operations in our consolidated balance sheets.

As we dissolve subsidiaries associated with discontinued operations, tax authorities may or have initiated audits that could result in challenges to our refund claims and assessments of additional taxes. We believe the merits of our claims are valid and will aggressively defend any denial of our claims.

In the United Kingdom, the Commissioners for Her Majesty's Revenue & Customs ("HMRC") had asserted that our subsidiary, Secret Hotels2 Limited (formerly Med Hotels Limited), failed to account for United Kingdom VAT on margins relating to hotels located within the European Union ("EU"). This business was sold in February 2009 to a third-party and we account for it as a discontinued operation. Because the sale was structured as an asset sale, we retained the potential tax liabilities of Secret Hotels2 Limited. HMRC issued assessments of tax totaling approximately \$11 million. We appealed the assessments and as a result of an unfavorable ruling against us in the penultimate appeal court, we accrued \$17 million of expense included in discontinued operations in the fourth quarter of 2012. On March 5, 2014 judgment was given in favor of Secret Hotels2 Limited. This judgment cannot be further appealed. We therefore reversed our reserve in 2013 in discontinued operations.

HMRC had started a review of other parts of our lastminute.com business in the United Kingdom. Following the favorable judgment in March 2014 associated with Secret Hotels2 Limited, HMRC ceased its review activity and withdrew its VAT claims against lastminute.com.

Legal Proceedings

While certain legal proceedings and related indemnification obligations to which we are a party specify the amounts claimed, these claims may not represent reasonably possible losses. Given the inherent uncertainties of litigation, the ultimate outcome of these matters cannot be predicted at this time, nor can the amount of possible loss or range of loss, if any, be reasonably estimated, except in circumstances where an aggregate litigation

accrual has been recorded for probable and reasonably estimable loss contingencies. A determination of the amount of accrual required, if any, for these contingencies is made after careful analysis of each matter. The required accrual may change in the future due to new information or developments in each matter or changes in approach such as a change in settlement strategy in dealing with these matters.

Litigation and Administrative Audit Proceedings Relating to Hotel Occupancy Taxes

Over the past ten years, various state and local governments in the United States have filed approximately 70 lawsuits against us and other OTAs pertaining primarily to whether Travelocity and other OTAs owe sales or occupancy taxes on some or all of the revenues they earn from facilitating hotel reservations using the merchant revenue model. In the merchant revenue model, the customer pays us an amount at the time of booking that includes (i) service fees, which we collect, and (ii) the price of the hotel room and amounts for occupancy or other local taxes, which we pass along to the hotel supplier. The complaints generally allege, among other things, that the defendants failed to pay to the relevant taxing authority hotel accommodations taxes on the service fees. Courts have dismissed approximately 30 of these lawsuits, some for failure to exhaust administrative remedies and some on the basis that we are not subject to the sales or occupancy tax at issue based on the construction of the language in the ordinance. The Fourth, Sixth and Eleventh Circuits of the United States Courts of Appeals each have ruled in our favor on the merits, as have state appellate courts in Missouri, Alabama, Texas, California, Kentucky, Florida, Colorado and Pennsylvania, and a number of state and federal trial courts. The remaining lawsuits are in various stages of litigation. We have also settled some cases individually, most for nuisance value, and with respect to these settlements, have generally reserved our rights to challenge any effort by the applicable tax authority to impose occupancy taxes in the future.

We have received recent favorable decisions pertaining to cases in North Carolina, California, Montana, Arizona and Colorado. On August 19, 2014, the North Carolina Court of Appeals affirmed a judgment in favor of Travelocity and other OTAs after concluding they are not operators of hotels, motel or similar-type businesses and therefore are not subject to hotel occupancy tax. The plaintiffs have filed a petition for discretionary review with the North Carolina Supreme Court. On May 28, 2014, an administrative hearing officer in Arizona ruled that Travelocity is not responsible for collecting or remitting local hotel taxes and set aside assessments made by twelve municipalities in Arizona, including Phoenix, Scottsdale, Tempe, and Tucson. On March 27, 2014, a California court of appeals upheld a trial court ruling that OTAs, including Travelocity, are not subject to the City of San Diego's transient occupancy tax because they are not hotel operators or managing agents. The City of San Diego has filed a petition asking the Supreme Court of California to review the case. This marked the third time that a California appellate court has ruled in favor of Travelocity on the question of whether OTAs are subject to transient occupancy taxes in California, the prior two cases being brought by the City of Anaheim and City of Santa Monica. Travelocity also has prevailed at the trial court level in cases brought by San Francisco and Los Angeles, both of which are being appealed by the cities. On March 6, 2014, a Montana trial court ruled by summary judgment that Travelocity and other OTAs are not subject to the State of Montana's lodging facility use tax or its sales tax on accommodations and vehicles. The lawsuit had been brought by the Montana Department of Revenue, which has appealed the decision. On July 3, 2014, the Colorado Court of Appeals affirmed a final judgment that Travelocity and OTAs are not liable for lodging taxes as claimed by the City of Denver. The City of Denver has petitioned the Supreme Court of Color

Although we have prevailed in the majority of these lawsuits and proceedings, there have been several adverse judgments or decisions on the merits, some of which are subject to appeal. On April 3, 2014, the Supreme Court of Wyoming affirmed a decision by the Wyoming State Board of Equalization that Travelocity and other OTAs are subject to sales tax on lodging. Similarly, on March 4, 2014, a trial court in Washington D.C. entered final judgment in favor of the District of Columbia on its claim that Travelocity and other OTAs are subject to the District's hotel occupancy tax. Travelocity has appealed the trial court's decision. We did not record material charges associated with these cases during the three and nine months ended September 30, 2014 and 2013. As of September 30, 2014, our reserve for these cases totaled \$6\$ million and is included in other accrued liabilities in our consolidated balance sheets.

On November 21, 2013, the New York State Court of Appeals ruled against Travelocity and other OTAs, holding that New York City's hotel occupancy tax, which was amended in 2009 to capture revenue from fees charged to customers by third-party travel companies, is constitutional because such fees constitute rent as they are a condition of occupancy. Travelocity had been collecting and remitting taxes under the statute, so the ruling did not impact its financial results in that regard.

On June 21, 2013, a state trial court in Cook County, Illinois granted summary judgment in favor of the City of Chicago and against Travelocity and other OTAs, ruling that Chicago's hotel tax applies to the fees retained by the OTAs because, according to the trial court, OTAs act as hotel "managers" when facilitating hotel reservations. Travelocity subsequently settled the lawsuit prior to the entry of final judgment or any ruling on damages for an amount not material to our results of operations.

On April 4, 2013, the United States District Court for the Western District of Texas ("W.D.T.") entered a final judgment against Travelocity and other OTAs in a class action lawsuit filed by the City of San Antonio. The final judgment was based on a jury verdict from October 30, 2009 that the OTAs "control" hotels for purposes of city hotel occupancy taxes. Following that jury verdict, on July 1, 2011, the W.D.T. concluded that fees charged by the OTAs are subject to city hotel occupancy taxes and that the OTAs have a duty to assess, collect and remit these taxes. We disagree with the jury's finding that we "control" hotels, and with the W.D.T.'s conclusions based on the jury finding, and intend to appeal the final judgment to the United States Court of Appeals for the Fifth Circuit. The verdict against us, including penalties and interest, is \$4 million which we do not believe we will ultimately pay and therefore have not accrued any loss related to this case.

We believe the Fifth Circuit's resolution of the San Antonio appeal may be affected by a separate Texas state appellate court decision in our favor. On October 26, 2011, the Fourteenth Court of Appeals of Texas affirmed a trial court's summary judgment ruling in favor of the OTAs in a case brought by the City of Houston and the Harris County-Houston Sports Authority on a similarly worded tax ordinance as the one at issue in the San Antonio case. The Texas Supreme Court denied the City of Houston's petition to review the case. We believe this decision should provide persuasive authority to the Fifth Circuit in its review of the San Antonio case.

In late 2012, the Tax Appeal Court of the State of Hawaii granted summary judgment in favor of Travelocity and other OTAs on the issue of whether Hawaii's transient accommodation tax applies to the merchant revenue model. However, in January 2013, the same court granted summary judgment in favor of the State of Hawaii and against Travelocity and other OTAs on the issue of whether the state's general excise tax, which is assessed on all business activity in the state, applies to the merchant revenue model for the period from 2002 to 2011.

We recorded charges of \$1 million and \$17 million in cost of revenue for the nine months ended September 30, 2014 and 2013, respectively, which represents the amount we would owe to the State of Hawaii, prior to appealing the Tax Appeal Court's ruling, in back excise taxes, penalties and interest based on the court's interpretation of the statute. As of September 30, 2014, we maintained an accrued liability of \$9 million for this case and have not made material payments in the nine months ended September 30, 2014. Payment of such amount is not an admission that we believe we are subject to the taxes in question.

The State of Hawaii has appealed the Tax Appeal Court's decision that Travelocity is not subject to transient accommodation tax, and Travelocity has likewise appealed the Tax Appeal Court's determination that we are subject to general excise tax, as we believe the decision is incorrect and inconsistent with the same court's prior rulings. If any excise tax is in fact owed (which we dispute), we believe the correct amount should be under \$10 million. The ultimate resolution of these contingencies may differ from the liabilities recorded. To the extent our appeal is successful in reducing or eliminating the assessed excise tax amounts, the State of Hawaii would be required to refund such amounts, plus interest. On May 20, 2013, the State of Hawaii issued additional

assessments of general excise tax and hotel occupancy tax for the calendar year 2012. Travelocity has appealed these assessments to the Tax Appeal Court, and these assessments have been stayed pending a final appellate decision on the original assessments.

On December 9, 2013, the State of Hawaii also issued assessments of general excise tax for merchant rental car bookings facilitated by Travelocity and other OTAs for the period 2001 to 2012 for which we recorded a \$2 million reserve in the fourth quarter of 2013. Travelocity has appealed the assessment to the Tax Appeal Court, which ordered a stay of the assessment pending a final appellate decision on the original assessments.

On July 18, 2014, the State of Hawaii also issued additional assessments of general excise tax and hotel occupancy tax for the calendar year 2013. Travelocity has appealed those assessments to the Tax Appeal Court and intends to request a stay of the assessments pending a final appellate decision on the original assessments.

As of September 30, 2014, we have a reserve of \$20 million, included in other accrued liabilities in the consolidated balance sheet, for the potential resolution of issues identified related to litigation involving hotel sales, occupancy or excise taxes, which includes the \$11 million liability for the remaining payments to the State of Hawaii. As of December 31, 2013, the reserve for litigation involving hotel sales, occupancy or excise taxes was \$18 million. Our estimated liability is based on our current best estimate but the ultimate resolution of these issues may be greater or less than the amount recorded and, if greater, could adversely affect our results of operations.

In addition to the actions by the tax authorities, four consumer class action lawsuits have been filed against us in which the plaintiffs allege that we made misrepresentations concerning the description of the fees received in relation to facilitating hotel reservations. Generally, the consumer claims relate to whether Travelocity provided adequate notice to consumers regarding the nature of our fees and the amount of taxes charged or collected. One of these lawsuits was dismissed by the trial court and this dismissal was subsequently affirmed by the Texas Supreme Court; one was voluntarily dismissed by the plaintiffs; one is pending in Texas state court, where the court is currently considering the plaintiffs' motion to certify a class action; and the last is pending in federal court, but has been stayed pending the outcome of the Texas state court action. We believe the notice we provided was appropriate.

In addition to the lawsuits, a number of state and local governments have initiated inquiries, audits and other administrative proceedings that could result in an assessment of sales or occupancy taxes on fees. If we do not prevail at the administrative level, those cases could lead to formal litigation proceedings.

Pursuant to our Expedia SMA, we continue to be liable for fees, charges, costs and settlements relating to litigation arising from hotels booked on the Travelocity platform operated by Travelocity prior to the full implementation of the Expedia SMA. However, fees, charges, costs and settlements relating to litigation from hotels booked subsequent to the Expedia SMA will be shared with Expedia according to the terms of the Expedia SMA. Under the Expedia SMA, we are also required to guarantee Travelocity's indemnification obligations to Expedia for any liabilities arising out of historical claims with respect to this type of litigation.

US Airways Antitrust Litigation and DOJ Investigation

US Airways Antitrust Litigation

In April 2011, US Airways sued us in federal court in the Southern District of New York, alleging violations of the Sherman Act Section 1 (anticompetitive agreements) and Section 2 (monopolization). The complaint was filed two months after we entered into a new distribution agreement with US Airways. In September 2011, the court dismissed all claims relating to Section 2. The claims that were not dismissed are claims brought under Section 1 of the Sherman Act that relate to our contracts with airlines, especially US Airways itself, which US Airways says contain anticompetitive content-related provisions, and an alleged conspiracy with the other GDSs, allegedly to maintain the industry structure and not to implement US Airways' preferred system of distributing

its Choice Seats product. We strongly deny all of the allegations made by US Airways. US Airways quantifies its damages at either \$317 million or \$482 million (before trebling), depending on certain assumptions. We believe both estimates are based on faulty assumptions and analysis and therefore are highly overstated. In the event US Airways were to prevail on the merits of its claim, we believe any monetary damages awarded (before trebling) would be significantly less than either of US Airways' proposed damage amounts.

Document, fact and expert witness discovery are complete. Summary judgment motions were filed in April 2014 and we are awaiting a ruling. No trial date has been set and we anticipate the most likely trial date would be in the first half of 2015, assuming no delays with the court's schedule and that we do not prevail completely with our summary judgment motions.

We have and will incur significant fees, costs and expenses for as long as the litigation is ongoing. In addition, litigation by its nature is highly uncertain and fraught with risk, and it is therefore difficult to predict the outcome of any particular matter. If favorable resolution of the matter is not reached, any monetary damages are subject to trebling under the antitrust laws and US Airways would be eligible to be reimbursed by us for its costs and attorneys' fees. Depending on the amount of any such judgment, if we do not have sufficient cash on hand, we may be required to seek financing through the issuance of additional equity or from private or public financing. Additionally, US Airways can and has sought injunctive relief, though we believe injunctive relief for US Airways is precluded by the settlement agreement we reached with American Airlines in 2012, which covers affiliates, including through merger, of American Airlines. If injunctive relief were granted, depending on its scope, it could affect the manner in which our airline distribution business is operated and potentially force changes to the existing airline distribution business model. Any of these consequences could have a material adverse effect on our business, financial condition and results of operations.

Department of Justice Investigation

On May 19, 2011, we received a civil investigative demand ("CID") from the U.S. Department of Justice ("DOJ") investigating alleged anticompetitive acts related to the airline distribution component of our business. We are fully cooperating with the DOJ investigation and are unable to make any prediction regarding its outcome. The DOJ is also investigating other companies that own GDSs, and has sent CIDs to other companies in the travel industry. Based on its findings in the investigation, the DOJ may (i) close the file, (ii) seek a consent decree to remedy issues it believes violate the antitrust laws, or (iii) file suit against us for violating the antitrust laws, seeking injunctive relief. If injunctive relief were granted, depending on its scope, it could affect the manner in which our airline distribution business is operated and potentially force changes to the existing airline distribution business model. Any of these consequences would have a material adverse effect on our business, financial condition and results of operations.

Insurance Carriers

We have disputes against two of our insurance carriers for failing to reimburse defense costs incurred in the American Airlines antitrust litigation, which we settled in October 2012. Both carriers admitted there is coverage, but reserved their rights not to pay should we be found liable for certain of American Airlines' allegations. Despite their admission of coverage, the insurers have only reimbursed us for a small portion of our significant defense costs. We filed suit against the entities in New York state court alleging breach of contract and a statutory cause of action for failure to promptly pay claims. If we prevail, we may recover some or all amounts already tendered to the insurance companies for payment within the limits of the policies and may be entitled to 18% interest on such amounts. To date, settlement discussions have been unsuccessful. We are currently in the discovery process. The court has not yet scheduled a trial date though we anticipate trial to begin in the second half of 2015.

Hotel Related Antitrust Proceedings

On August 20, 2012, two individuals alleging to represent a putative class of bookers of online hotel reservations filed a complaint against Sabre Holdings, Travelocity.com LP, and several other online travel companies and hotel chains in the U.S. District Court for the Northern District of California, alleging federal and state antitrust and related claims. The complaint alleges generally that the defendants conspired to enter into illegal agreements relating to the price of hotel rooms. Over 30 copycat suits were filed in various courts in the United States. In December 2012, the Judicial Panel on Multi-District Litigation centralized these cases in the U.S. District Court in the Northern District of Texas, which subsequently consolidated them. The proposed class period is January 1, 2003 through May 1, 2013. On June 15, 2013, the court granted Travelocity's motion to compel arbitration of claims involving Travelocity bookings made on or after February 4, 2010. While all claims from February 4, 2010 through May 1, 2013 are now excluded from the lawsuit and must be arbitrated if pursued at all, the lawsuit still covers claims from January 1, 2003 through February 3, 2010. Together with the other defendants, Travelocity and Sabre filed a motion to dismiss. On February 18, 2014, the court granted the motion and dismissed the plaintiff's claims without prejudice. The plaintiffs had moved for leave to file an amended complaint but the judge denied the motion on October 27, 2014. The plaintiffs will have an opportunity to appeal. We deny any conspiracy or any anti-competitive actions and we intend to aggressively defend against the claims.

Even if we are ultimately successful in defending ourselves in this matter, we are likely to incur significant fees, costs and expenses for as long as it is ongoing. In addition, litigation by its nature is highly uncertain and fraught with risk, and it is difficult to predict the outcome of any particular matter. If favorable resolution of the matter is not reached, we could be subject to monetary damages, including treble damages under the antitrust laws, as well as injunctive relief. If injunctive relief were granted, depending on its scope, it could affect the manner in which our Travelocity business is operated and potentially force changes to the existing business model. Any of these consequences could have a material adverse effect on our business, financial condition and results of operations.

Litigation Relating to Patent Infringement

In April 2010, CEATS, Inc. ("CEATS") filed a patent infringement lawsuit against several ticketing companies and airlines, including JetBlue, in the Eastern District of Texas. CEATS alleged that the mouse-over seat map that appears on the defendants' websites infringes certain of its patents. JetBlue's website is provided by our Airline Solutions business under the SabreSonic Web service. On June 11, 2010, JetBlue requested that we indemnify and defend it for and against the CEATS lawsuit based on the indemnification provision in our agreement with JetBlue, and we agreed to a conditional indemnification. CEATS claimed damages of \$0.30 per segment sold on JetBlue's website during the relevant time period which totaled \$10 million. A jury trial began on March 12, 2012, which resulted in a jury verdict invalidating the CEATS' patents. Final judgment was entered and the plaintiff appealed. The Federal Circuit affirmed the jury's decision in our favor on April 26, 2013. CEATS did not appeal the Federal Circuit's decision, and its deadline to do so has passed. On June 28, 2013, the Eastern District denied CEATS' previously filed motion to vacate the judgment based on an alleged conflict of interest with a mediator. CEATS appealed that decision and the Federal Circuit heard the appeal on May 5, 2014, and subsequently denied the appeal. On July 22, 2014, CEATS filed a motion for rehearing en banc before the Federal Circuit which was denied on September 5, 2014. CEATS has ninety days from the denial to file a petition for a review with the Supreme Court.

Indian Income Tax Litigation

We are currently a defendant in income tax litigation brought by the Indian Director of Income Tax ("DIT") in the Supreme Court of India. The dispute arose in 1999 when the DIT asserted that we have a permanent establishment within the meaning of the Income Tax Treaty between the United States and the Republic of India and accordingly issued tax assessments for assessment years ending March 1998 and March 1999, and later issued further tax assessments for assessment years ending March 2000 through March 2006. We appealed the tax assessments and the Indian Commissioner of Income Tax Appeals returned a mixed verdict. We filed further appeals with the Income Tax Appellate Tribunal, or the ITAT. The ITAT ruled in our favor on June 19, 2009 and

July 10, 2009, stating that no income would be chargeable to tax for assessment years ending March 1998 and March 1999, and from March 2000 through March 2006. The DIT appealed those decisions to the Delhi High Court, which found in our favor on July 19, 2010. The DIT has appealed the decision to the Supreme Court of India and no trial date has been set.

We intend to continue to aggressively defend against these claims. Although we do not believe that the outcome of the proceedings will result in a material impact on our business or financial condition, litigation is by its nature uncertain. If the DIT were to fully prevail on every claim, we could be subject to taxes, interest and penalties of approximately \$26 million as of September 30, 2014, which could have a material adverse effect on our business, financial condition and results of operations. We do not believe this outcome is probable and therefore have not made any provisions or recorded any liability for the potential resolution of this matter.

Litigation Relating to Routine Proceedings

We are also engaged from time to time in other routine legal and tax proceedings incidental to our business. We do not believe that any of these routine proceedings will have a material impact on the business or our financial condition.

15. Segment Information

Our reportable segments are based upon: our internal organizational structure; the manner in which our operations are managed; the criteria used by our Chief Executive Officer, who is our Chief Operating Decision Maker ("CODM"), to evaluate segment performance; the availability of separate financial information; and overall materiality considerations.

Our business has three reportable segments: Travel Network, Airline and Hospitality Solutions, and Travelocity. Airline and Hospitality Solutions aggregates the Airline Solutions and Hospitality Solutions operating segments as these operating segments have similar economic characteristics, generate revenues on transaction-based fees, incur the same types of expenses and use our SaaS based and hosted applications and platforms to market to the travel industry.

Our CODM utilizes Adjusted Gross Margin and Adjusted EBITDA as the measures of profitability to evaluate performance of our segments and allocate resources. Segment results do not include unallocated expenses or interest expenses which are centrally managed costs. Benefits expense, including pension expense, postretirement benefits, medical insurance and workers' compensation are allocated to the segments based on headcount. Depreciation expense on the corporate headquarters building and related facilities costs are allocated to the segments through a facility fee based on headcount. Corporate includes certain shared expenses such as accounting, human resources, legal, corporate systems, and other shared technology costs. Corporate also includes all amortization of intangible assets and any related impairments that originate from purchase accounting, as well as stock based compensation expense, restructuring charges, legal reserves, occupancy taxes and other items not identifiable with one of our segments.

We account for significant intersegment transactions as if the transactions were with third parties, that is, at estimated current market prices. The majority of the intersegment revenues and cost of revenues are between Travelocity and Travel Network, consisting mainly of incentive consideration provided, net of data processing fees incurred, by Travel Network to Travelocity for transactions processed through the Sabre GDS, transaction fees paid by Travel Network for transactions facilitated through the Sabre GDS in which the travel supplier pays Travelocity directly, and fees paid by Travel Network to Travelocity for corporate trips booked through the Travelocity online booking technology. During the second quarter of 2014, Travel Network charged Travelocity a fee of approximately \$7 million for not meeting certain minimum booking level requirements. This fee was recorded as revenue on Travel Network and expensed on Travelocity in our segment results and is eliminated in consolidation. In addition, Airline and Hospitality Solutions pay fees to Travel Network for airline trips booked through our GDS.

Our CODM does not review total assets by segment as operating evaluations and resource allocation decisions are not made on the basis of total assets by segment. Our CODM uses Adjusted Capital Expenditures in making product investment decisions and determining development resource requirements.

The performance of our segments is evaluated primarily on Adjusted Revenue, Adjusted Gross Margin and Adjusted EBITDA which are not recognized terms under GAAP. Our uses of Adjusted Revenue, Adjusted Gross Margin and Adjusted EBITDA have limitations as analytical tools, and should not be considered in isolation or as a substitute for analysis of our results as reported under GAAP. We define Adjusted Revenue as revenue adjusted for the amortization of Expedia SMA incentive payments, which are recorded as a reduction to revenue and are being amortized over the non-cancellable term of the Expedia SMA (see Note 4, Restructuring Charges). We define Adjusted Gross Margin as operating income (loss) adjusted for selling, general and administrative expenses, impairment, depreciation and amortization, amortization of upfront incentive consideration, restructuring and other costs, litigation and taxes, including penalties, stock-based compensation and amortization of Expedia SMA incentive payments. The definition of Adjusted Gross Margin was revised in the first quarter of 2014 to adjust for restructuring and other costs, litigation and taxes, including penalties and stock-based compensation included in cost of revenue which differs from Adjusted Gross Margin presented in our prospectus filed with the SEC pursuant to Rule 424(b) under the Securities Act on April 17, 2014. Adjusted Gross Margin for the prior year period has been recast to conform to our revised definition. We define Adjusted EBITDA as income (loss) from continuing operations adjusted for impairment, depreciation and amortization of property and equipment, amortization of capitalized implementation costs, acquisition related amortization, amortization of upfront incentive consideration, interest expense, net, loss on extinguishment of debt, other, net, restructuring and other costs, litigation and taxes including penalties, stock-based compensation, management fees, amortization of Expedia SMA incentive payments and income taxes. We define Adjusted Capital

Segment information for the three and nine months ended September 30, 2014 and 2013 is as follows (in thousands):

		Three Months Ended September 30, 2014 2013		ths Ended ber 30, 2013
Adjusted Revenue			2014	
Travel Network	\$466,278	\$449,562	\$1,420,341	\$1,381,105
Airline and Hospitality Solutions	208,685	182,505	571,975	522,794
Travelocity	88,853	160,811	268,848	457,518
Eliminations	(4,638)	(17,055)	(24,253)	(58,018)
Total Adjusted Revenue	759,178	775,823	2,236,911	2,303,399
Amortization of Expedia SMA incentive payments	(2,875)	_	(7,625)	_
Total revenue	\$756,303	\$775,823	\$2,229,286	\$2,303,399
Adjusted Gross Margin(a)				
Travel Network	\$216,214	\$207,506	\$ 670,023	\$ 652,568
Airline and Hospitality Solutions	94,747	64,539	235,546	183,237
Travelocity	66,013	102,710	184,124	277,895
Eliminations	(41)	(123)	(7,498)	(514)
Corporate	(18,579)	(5,578)	(38,119)	(28,651)
Total	\$358,354	\$369,054	\$1,044,076	\$1,084,535
Adjusted EBITDA(b)				
Travel Network	\$193,823	\$183,728	\$ 606,637	\$ 582,268
Airline and Hospitality Solutions	81,671	56,940	197,686	145,485
Travelocity	15,954	7,403	(18,116)	7,528
Total segments	291,448	248,071	786,207	735,281
Corporate	(61,522)	(46,722)	(168,857)	(151,318)
Total	\$229,926	\$201,349	\$ 617,350	\$ 583,963
Depreciation and amortization				
Travel Network	\$ 14,788	\$ 13,225	\$ 46,597	\$ 37,810
Airline and Hospitality Solutions	26,031	19,853	79,729	57,225
Travelocity	1,122	1,237	3,585	8,826
Total segments	41,941	34,315	129,911	103,861
Corporate	29,771	42,051	100,550	126,416
Total	\$ 71,712	\$ 76,366	\$ 230,461	\$ 230,277
Adjusted Capital Expenditures(c)				
Travel Network	\$ 13,238	\$ 19,542	\$ 43,858	\$ 51,593
Airline and Hospitality Solutions	39,994	38,993	117,784	132,563
Travelocity	2,685	3,571	6,810	14,367
Total segments	55,917	62,106	168,452	198,523
Corporate	3,890	5,174	19,535	18,907
Total	\$ 59,807	\$ 67,280	\$ 187,987	\$ 217,430

(a) The following tables set forth the reconciliation of Adjusted Gross Margin to operating income in our statement of operations (in thousands):

	Three Months Ended September 30,			onths Ended ember 30,	
	2014	2013	2014	2013	
Adjusted Gross Margin	\$358,354	\$369,054	\$1,044,076	\$ 1,084,535	
Less adjustments:					
Selling, general and administrative	169,183	208,033	575,413	620,226	
Impairment	_	2,837	_	138,435	
Restructuring charges	4,735	15,889	2,325	15,889	
Cost of revenue adjustments:					
Depreciation and amortization(1)	47,252	49,421	157,146	150,441	
Amortization of upfront incentive consideration(2)	10,388	9,385	33,177	28,736	
Restructuring and other costs(4)	4,865	2,582	10,016	4,521	
Litigation and taxes, including penalties ⁽⁵⁾	188	5,389	1,127	19,864	
Stock-based compensation	2,172	544	5,618	816	
Amortization of Expedia SMA incentive payments	2,875	_	7,625	_	
Operating income	\$116,696	\$ 74,974	\$ 251,629	\$ 105,607	

(b) The following tables set forth the reconciliation of Adjusted EBITDA to loss from continuing operations in our statement of operations (in thousands):

	Septem	Three Months Ended September 30,		Nine Months Ended September 30,		
Adjusted EBITDA	2014 \$229,926	2013 \$201,349	2014 \$617,350	\$ 583,963		
Less adjustments:	4 === ,= ==	4 = 0 = 0	4021,000	4 000,000		
Impairment	_	2,837	_	138,435		
Depreciation and amortization of property and equipment(1a)	39,524	32,936	122,409	97,687		
Amortization of capitalized implementation costs(1b)	9,084	8,437	27,111	27,038		
Acquisition related amortization ^(1c)	23,905	35,794	83,344	107,955		
Amortization of upfront incentive consideration(2)	10,388	9,385	33,177	28,736		
Interest expense, net	50,153	63,454	167,332	209,653		
Loss on extinguishment of debt	_	_	33,538	12,181		
Other, net(3)	(565)	2,429	(760)	1,099		
Restructuring and other costs(4)	14,482	21,754	24,056	26,296		
Litigation and taxes, including penalties(5)	4,440	8,579	12,497	31,543		
Stock-based compensation	5,472	2,686	22,434	5,446		
Management fees(6)	193	2,126	23,701	7,347		
Amortization of Expedia SMA incentive payments	2,875	_	7,625	_		
Provision (benefit) for income taxes	30,956	7,861	27,878	(5,229)		
Income (loss) from continuing operations	\$ 39,019	\$ 3,071	\$ 33,008	\$(104,224)		

- (1) Depreciation and amortization expenses:
 - Depreciation and amortization of property and equipment includes software developed for internal use.
 - Amortization of capitalized implementation costs represents amortization of upfront costs to implement new customer contracts under our SaaS and hosted revenue model.
 - c. Acquisition related amortization represents amortization of intangible assets from the take-private transaction in 2007 as well as intangibles associated with acquisitions since that date and amortization of the excess basis in our underlying equity in joint ventures.
- (2) Our Travel Network business at times makes upfront cash payments or other consideration to travel agency subscribers at the inception or modification of a service contract, which are capitalized and amortized over an average expected life of the service contract, generally over three to five years. Such consideration is made with the objective of increasing the number of clients or to ensure or improve customer loyalty. Such service contract terms are established such that the supplier and other fees generated over the life of the contract will exceed the cost of the incentive consideration provided up front. Such service contracts with travel agency subscribers require that the customer commit to achieving certain economic objectives and generally have terms requiring repayment of the upfront incentive consideration if those objectives are not met.
- (3) Other, net primarily represents foreign exchange gains and losses related to the remeasurement of foreign currency denominated balances included in our consolidated balance sheets into the relevant functional currency.
- (4) Restructuring and other costs represents charges associated with business restructuring and associated changes implemented which resulted in severance benefits related to employee terminations, integration and facility opening or closing costs and other business reorganization costs.
- (5) Litigation and taxes, including penalties represents charges or settlements associated with airline antitrust litigation as well as payments or reserves taken in relation to certain retroactive hotel occupancy and excise tax disputes (see Note 14, Contingencies).
- (6) We paid an annual management fee to TPG and Silver Lake in an amount between (i) \$5 million and (ii) \$7 million, the actual amount of which is calculated based upon 1% of Adjusted EBITDA, earned by the company in such fiscal year up to a maximum of \$7 million. In addition, the MSA provided for reimbursement of certain costs incurred by TPG and Silver Lake, which are included in this line item. The MSA was terminated in connection with our initial public offering.
- (c) Includes capital expenditures and capitalized implementation costs as summarized below (in thousands):

		Three Months Ended September 30,		Nine Months Ended September 30,		
	2014	2013	2014	2013		
Additions to property and equipment	\$49,802	\$57,257	\$160,385	\$168,744		
Capitalized implementation costs	10,005	10,023	27,602	48,686		
Adjusted Capital Expenditures	\$59,807	\$67,280	\$187,987	\$217,430		

16. Subsequent Events

Divestiture of the Travelocity Segment

In the fourth quarter of 2014, we committed to a plan to divest of our Travelocity business. As a result of the actions described below, the Travelocity segment will be included in discontinued operations in our Annual Report on Form 10-K for the year ended December 31, 2014.

Sale of Travelocity.com

On January 23, 2015, we announced the sale of our global online travel business operated under the Travelocity brand ("Travelocity.com") to Expedia, Inc., pursuant to the terms of an Asset Purchase Agreement

(the "Purchase Agreement"), dated January 23, 2015, by and among Sabre GLBL Inc. and Travelocity.com LP, and Expedia. The signing and closing of the Purchase Agreement occurred contemporaneously. Expedia purchased Travelocity.com pursuant to the Purchase Agreement for cash consideration of \$280 million. The Purchase Agreement contains customary representations and warranties, covenants and indemnities for a transaction of this nature. We expect to utilize the cash proceeds for general corporate purposes.

As a result of the sale of Travelocity.com pursuant to the Purchase Agreement, the previously disclosed strategic marketing agreement, pursuant to which Expedia powered the technology platforms of Travelocity's existing U.S. and Canadian websites, and the related put/call arrangement, pursuant to which Expedia could have acquired, or we could have sold to Expedia, assets relating to Travelocity.com, have been terminated.

Binding offer for lastminute.com

On December 16, 2014, we announced that we had received a binding offer from Bravofly Rumbo Group to acquire lastminute.com, the European portion of our Travelocity business. The transaction will be completed through the transfer of net liabilities and is expected to close during first quarter of 2015. We will not receive any cash proceeds or any other significant consideration in the transaction. We cannot provide any assurance that this transaction will occur on the terms described herein or at all.

The acquirer of Travelocity.com has signed, and the acquirer of lastminute.com has committed to sign as part of its binding offer, a long term agreement with our Travel Network business to continue to utilize our GDS for bookings which will generate incentive consideration to be paid by us to the acquirers.

US Airways Antitrust Litigation

In January 2015, the court issued a summary judgment opinion, which has not yet been published in full in order to preserve some of the confidential information of the parties and other parties. Based on the ruling, the judge eliminated the claims related to a majority of the alleged damages as well as rejected a request that would require us to modify language in our customer contracts. Based on the ruling, the potential remaining range of single damages has been significantly reduced. In respect of all of the remaining claims, US Airways claims damages (before trebling) of either \$45 million or \$73 million. US Airways has filed a motion for reconsideration on two issues decided in our favor. If the motion for reconsideration is granted in full, US Airways' damages claim would, per US Airways' calculations, be either \$184 million or \$274 million. With respect to all of the remaining claims in this case, we believe that our business practices and contract terms are lawful and fair, and we will continue to vigorously defend against the remaining claims. The claims that have been dismissed to date are subject to appeal.

Report of Independent Registered Public Accounting Firm

The Board of Directors and Stockholders of Sabre Corporation

We have audited the accompanying consolidated balance sheets of Sabre Corporation as of December 31, 2013 and 2012, and the related consolidated statements of operations, comprehensive loss, temporary equity and stockholders' equity (deficit), and cash flows for each of the three years in the period ended December 31, 2013. Our audits also included the financial statement schedule listed in the Index at Item 16(b). These financial statements and schedule are the responsibility of the Company's management. Our responsibility is to express an opinion on these financial statements and the schedule based on our audits.

We conducted our audits in accordance with the standards of the Public Company Accounting Oversight Board (United States). Those standards require that we plan and perform the audit to obtain reasonable assurance about whether the financial statements are free of material misstatement. We were not engaged to perform an audit of the Company's internal control over financial reporting. Our audits included consideration of internal control over financial reporting as a basis for designing audit procedures that are appropriate in the circumstances, but not for the purpose of expressing an opinion on the effectiveness of the Company's internal control over financial reporting. Accordingly, we express no such opinion. An audit also includes examining, on a test basis, evidence supporting the amounts and disclosures in the financial statements, assessing the accounting principles used and significant estimates made by management, and evaluating the overall financial statement presentation. We believe that our audits provide a reasonable basis for our opinion.

In our opinion, the financial statements referred to above present fairly, in all material respects, the consolidated financial position of Sabre Corporation at December 31, 2013 and 2012, and the consolidated results of its operations and its cash flows for each of the three years in the period ended December 31, 2013, in conformity with U.S. generally accepted accounting principles. Also, in our opinion, the related financial statement schedule, when considered in relation to the basic financial statements taken as a whole, presents fairly in all material respects the information set forth therein.

/s/ ERNST & YOUNG LLP

Dallas, Texas March 10, 2014

SABRE CORPORATION CONSOLIDATED STATEMENTS OF OPERATIONS

	Year Ended December 31,					
	2013 2012 (Amounts in thousands, except per			,	2011	
Revenue	\$3	(Amounts 11 3,049,525		ands, except per 2,974,364		data) .,855,961
Cost of revenue(1)(2)		,904,850		1,819,235		,736,041
Selling, general and administrative(2)	_	792,929		1,188,248		806,435
Impairment		138,435		573,180		185,240
Restructuring charges		36,551		_		_
Operating income (loss)	_	176,760	_	(606,299)		128,245
Other income (expense):						
Interest expense, net		(274,689)		(232,450)		(174,390)
Loss on extinguishment of debt		(12,181)		_		_
Gain on sale of business		_		25,850		_
Joint venture equity income		15,554		24,487		26,701
Joint venture goodwill impairment and intangible amortization		(3,204)		(27,000)		(3,200)
Other, net		(6,724)		(1,385)		1,156
Total other expense, net		(281,244)		(210,498)		(149,733)
Loss from continuing operations before income taxes		(104,484)		(816,797)		(21,488)
(Benefit) provision for income taxes		(14,029)		(195,071)		57,806
Loss from continuing operations		(90,455)		(621,726)		(79,294)
Loss from discontinued operations, net of tax		(7,176)		(48,947)		(23,461)
Net loss		(97,631)		(670,673)		(102,755)
Net income (loss) attributable to noncontrolling interests		2,863		(59,317)		(36,681)
Net loss attributable to Sabre Corporation		(100,494)		(611,356)		(66,074)
Preferred stock dividends		36,704		34,583		32,579
Net loss attributable to common shareholders	\$	(137,198)	\$	(645,939)	\$	(98,653)
Basic and diluted loss per share:	_		_		_	
Continuing operations	\$	(0.73)	\$	(3.37)	\$	(0.43)
Discontinued operations		(0.04)		(0.28)		(0.13)
Basic and diluted loss per share attributable to common shareholders		(0.77)		(3.65)		(0.56)
Basic and diluted weighted average common shares outstanding		178,125		177,206		176,703
(1) Includes amortization of upfront incentive consideration	\$	36,649	\$	36,527	\$	37,748
(2) Includes stock-based compensation as follows:						
Cost of revenue	\$	1,702	\$	1,715	\$	1,454
Selling, general and administrative		7,384		8,119		5,880

SABRE CORPORATION CONSOLIDATED STATEMENTS OF COMPREHENSIVE LOSS

	Year Ended December 31,			
	2013	2012	2011	
	(1	Amounts in thousand	ls)	
Net loss	\$(97,631)	\$(670,673)	\$(102,755)	
Other comprehensive income (loss), net of tax		·	·	
Change in foreign currency translation adjustments	13,116	(2,125)	1,681	
Change in defined benefit pension and other post retirement benefit plans	22,396	(33,521)	(28,366)	
Change in unrealized gain (loss) on foreign contracts and interest rate swaps currency forward	11,538	19,465	(3,927)	
Change in other	(1,415)	(2,794)	(3,353)	
Other comprehensive income (loss)	45,635	(18,975)	(33,965)	
Comprehensive loss	(51,996)	(689,648)	(136,720)	
Less: Comprehensive (income) loss attributable to noncontrolling interests	(2,863)	59,317	36,681	
Comprehensive loss attributable to Sabre Corporation	\$(54,859)	\$(630,331)	\$(100,039)	

SABRE CORPORATION CONSOLIDATED BALANCE SHEETS

		ember 31,
	2013	2012
		n thousands, nare data)
Assets	51154	,
Current assets		
Cash and cash equivalents	\$ 308,236	\$ 126,695
Restricted cash	2,359	4,440
Accounts receivable, net	434,288	417,240
Prepaid expenses and other current assets	53,378	46,020
Current deferred income taxes	41,431	32,938
Other receivables, net	29,511	42,334
Assets of discontinued operations	13,624	87,003
Total current assets	882,827	756,670
Property and equipment, net	498,523	408,396
Investments in joint ventures	132,082	131,708
Goodwill	2,138,175	2,282,671
Trademarks and brandnames, net	323,035	343,233
Acquired customer relationships, net	221,266	286,532
Other intangible assets, net	90,257	145,489
Other assets, net	469,543	356,546
Total assets	\$ 4,755,708	\$ 4,711,245
Liabilities, temporary equity and stockholders' equity (deficit)	+ 1,700,700	<u> </u>
Current liabilities		
	\$ 111,386	\$ 124,893
Accounts payable Travel complies liabilities and related deferred revenue.	* /	
Travel supplier liabilities and related deferred revenue	213,504	218,023
Accrued compensation and related benefits Accrued incentive consideration	117,689	89,439 127,099
	142,767	
Deferred revenues	136,380	137,614
Litigation settlement liability and related deferred revenue	38,920	117,873
Other accrued liabilities	267,867	245,633
Current portion of debt	86,117	23,232
Liabilities of discontinued operations	41,788	101,433
Total current liabilities	1,156,418	1,185,239
Deferred income taxes	10,253	13,653
Other noncurrent liabilities	263,182	370,162
Long-term debt	3,643,548	3,420,927
Commitments and contingencies (See Note 20)		
Temporary equity		
Series A Redeemable Preferred Stock: \$0.01 par value; 225,000,000 authorized shares; 87,229,703 shares issued; 87,184,179		
outstanding at December 31, 2013 and 2012	634,843	598,139
Stockholders' equity (deficit)		
Common Stock: \$0.01 par value; 450,000,000 authorized shares; 178,633,409 and 177,911,922 shares issued, 178,491,568 and		
177,789,402 outstanding at December 31, 2013 and 2012, respectively	1,786	1,779
Additional paid-in capital	880,619	865,144
Retained deficit	(1,785,554)	(1,648,356)
Accumulated other comprehensive loss	(49,895)	(95,530)
Noncontrolling interest	508	88
Total stockholders' equity (deficit)	(952,536)	(876,875)
Total liabilities, temporary equity and stockholders' equity (deficit)	\$ 4,755,708	\$ 4,711,245

See Notes to Consolidated Financial Statements.

SABRE CORPORATION CONSOLIDATED STATEMENTS OF CASH FLOWS

		Year Ended December 31,		
	2013	2012 Amounts in thousands	2011	
Operating Activities		Amounts in mousands	,	
Net loss	\$ (97,631)	\$ (670,673)	\$ (102,755	
Adjustments to reconcile net loss to cash provided by operating activities:	205 505	245 522	202.44	
Depreciation and amortization	307,595	315,733	293,117	
Litigation related charges, net	8,156 138,435	345,048	105.240	
Impairment Restructuring charges	138,435 4,089	573,180	185,240	
Gain on sale of business	4,005	(25,850)		
Stock-based compensation for employees	9,086	9,834	7,334	
Allowance for doubtful accounts	9,439	4,328	3,467	
Deferred income taxes	(64,690)	(232,273)	34,409	
Joint venture equity income	(15,554)	(24,487)	(26,701	
Joint venture goodwill impairment and intangible amortization	3,204	27,000	3,200	
Distributions of income from joint venture investments	10,560	21,076	13,343	
Amortization of debt issuance costs	7,104	23,265	12,539	
Third-party fees expensed in connection with the debt modification	14,003	7,600		
Loss on extinguishment of debt	12,181	-,000	_	
Other	(5,619)	(9,866)	(22,173	
Loss from discontinued operations	7,176	48,947	23,461	
Changes in operating assets and liabilities:	, -	- /-	-, -	
Accounts and other receivables	(29,150)	(2,691)	(49,220	
Prepaid expenses and other current assets	(4,480)	(3,374)	8,680	
Capitalized implementation costs	(58,814)	(78,543)	(59,109	
Other assets	(64,259)	(8,704)	(52,817	
Accounts payable and other accrued liabilities	(31,064)	13,022	93,735	
Pensions and other postretirement benefits	(2,579)	(20,236)	(9,306	
Cash provided by operating activities	157,188	312,336	356,444	
Investing Activities				
Additions to property and equipment	(226,026)	(193,262)	(164,638	
Acquisitions, net of cash acquired	(30,200)	(72,441)	(11,338	
Proceeds from sale of assets and businesses	10,000	27,915	(11,550	
Proceeds from sale of equity securities		6,355	_	
Other investing activities	(276)	(4,601)	(284	
Cash used in investing activities	(246,502)	(236,034)	(176,260	
Financing Activities				
Proceeds of borrowings from lenders	2,540,063	2,225,082		
Payments on borrowings from lenders	(2,261,061)	(2,924,745)	(30,150	
Proceeds from borrowings on revolving credit facility	(2,201,001)	518,200	1,007,100	
Payments on borrowings under revolving credit facility	<u>_</u>	(600,200)	(925,100	
Proceeds of borrowings under secured notes	<u> </u>	801,500	(525,100	
Payments on borrowings under unsecured notes	_		(324,188	
Debt issuance costs	(19,116)	(43,275)	(01.),100	
Proceeds from exercise of stock options	3,073	2,696	1,202	
Dividends paid	(2,443)	(2,214)	(1,843	
Decrease (increase) in restricted cash	2,081	4,346	(5,342	
Other financing activities	(425)	(6,510)	6,781	
Cash provided by (used in) financing activities	262,172	(25,120)	(271,540	
Cash Flows from Discontinued Operations		•		
Net cash provided by (used in) operating activities	(14,096)	(6,582)	(25,241	
Net cash provided by (used in) operating activities Net cash provided by (used in) investing activities	(6)	270	(4,550	
Proceeds from sale, net of cash sold	20,502	19,157	(4,550	
	6.400	12.845	(29,791	
Net cash provided by (used in) discontinued operations	2,283	12,845 4,318		
Effect of exchange rate changes on cash and cash equivalents Increase (decrease) in cash and cash equivalents	2,283 181,541	4,318 68,345	2,976 (118,171	
Cash and cash equivalents at beginning of period	126,695	58,350	176,521	
Cash and cash equivalents at end of period	<u>\$ 308,236</u>	\$ 126,695	\$ 58,350	
Cash payments for income taxes	\$ 4,224	\$ 20,177	\$ 32,491	
Cash payments for interest	\$ 255,620	\$ 264,990	\$ 184,449	
Capitalized interest	\$ 10,966	\$ 8,705	\$ 6,899	
Preferred shares dividend	\$ 36,704	\$ 34,583	\$ 32,579	

See Notes to Consolidated Financial Statements.

SABRE CORPORATION CONSOLIDATED STATEMENTS OF TEMPORARY EQUITY AND STOCKHOLDERS' EQUITY (DEFICIT)

	Temporar	y Equity	Stockholders' Equity (Deficit)								
	Serie Redeen Preferred	nable	Common S		Additional Paid in	Retained Earnings	Com	cumulated Other prehensive	Non	controlling	Total Stockholders' Equity
	Shares	Amount	Shares	Amount	Capital	(Deficit)		ome (loss)]	Interest	(Deficit)
		* - 2 2 2 - - - - - - - - - -	4=0.000.404	A . =00		unts in thousands, e			•	10.001	
Balance at December 31, 2010	87,229,703	\$530,977	176,633,134	\$ 1,766	\$ 890,016	\$ (903,764)	\$	(42,590)	\$	19,831	\$ (34,741)
Comprehensive loss						(66,074)		(33,965)		(36,681)	(136,720)
Issuances pursuant to:											
Accrued preferred shares dividend		32,579		_		(32,579)		_			(32,579)
Amortization of stock-based compensation	_	_			7,334	_		_		_	7,334
Settlement of stock-based awards	_	_	255,686	3	1,199	_		_		_	1,202
Dividends paid to noncontrolling interest on											
subsidiary common stock	_	_	_	_	_	_		_		(1,843)	(1,843)
Other					428						428
Balance at December 31, 2011	87,229,703	\$563,556	176,888,820	\$ 1,769	\$ 898,977	\$(1,002,417)	\$	(76,555)	\$	(18,693)	\$ (196,919)
Comprehensive loss	_	_		_		(611,356)		(18,975)		(59,317)	(689,648)
Issuances pursuant to:											
Accrued preferred shares dividend	_	34,583	_	_	_	(34,583)		_		_	(34,583)
Amortization of stock-based compensation	_	_	_	_	6,859	· — ·		_		_	6,859
Settlement of stock-based awards	_	_	828,311	8	2,688	_		_		_	2,696
Re-acquisition of non- controlling interest	_	_	194,791	2	(41,941)	_		_		40,203	(1,736)
Other	_	_	_	_	(1,439)	_		_		_	(1,439)
Dividends paid to noncontrolling interest on											
subsidiary common stock	_	_	_	_	_	_		_		(2,214)	(2,214)
Sale of controlling interest in Sabre Pacific	_	_	_	_	_	_		_		40,109	40,109
Balance at December 31, 2012	87,229,703	\$598,139	177,911,922	\$ 1,779	\$ 865,144	\$(1,648,356)	\$	(95,530)	\$	88	\$ (876,875)
Comprehensive loss						(100,494)	-	45,635	-	2,863	(51,996)
Issuances pursuant to:						(11, 1		-,		,	(- //
Accrued preferred shares dividend	_	36,704	_	_	_	(36,704)		_		_	(36,704)
Amortization of stock-based compensation	_	_	_	_	7,564	_		_		_	7,564
Settlement of stock-based awards	_	_	721,487	7	7,911	_		_		_	7,918
Dividends paid to noncontrolling interest on			,		,,,,,						.,0_0
subsidiary common stock	_	_	_	_	_	_		_		(2,443)	(2,443)
Balance at December 31, 2013	87,229,703	\$634,843	178,633,409	\$ 1,786	\$ 880,619	\$(1,785,554)	\$	(49,895)	\$	508	\$ (952,536)

See Notes to Consolidated Financial Statements

SABRE CORPORATION

NOTES TO CONSOLIDATED FINANCIAL STATEMENTS

1. General Information

Sabre Corporation is a Delaware corporation formed in December 2006. On March 30, 2007, Sabre Corporation acquired Sabre Holdings Corporation ("Sabre Holdings"). Sabre Holdings is the sole subsidiary of Sabre Corporation. Sabre GLBL Inc. is the principal operating subsidiary and sole direct subsidiary of Sabre Holdings. Sabre GLBL Inc. or its direct or indirect subsidiaries conduct all of our businesses. In these consolidated financial statements, references to the "Company", "we", "our", "ours" and "us" refer to Sabre Corporation and its consolidated subsidiaries unless otherwise stated or the context otherwise requires.

We are a leading technology solutions provider to the global travel and tourism industry. We operate through three business segments: (i) Travel Network, our global travel marketplace for travel suppliers and travel buyers, (ii) Airline and Hospitality Solutions, an extensive suite of travel industry leading software solutions primarily for airlines and hotel properties, and (iii) Travelocity, our portfolio of online consumer travel e-commerce businesses through which we provide travel content and booking functionality primarily for leisure travelers.

Travel Network

Travel Network is our global business-to-business travel marketplace and consists primarily of our global distribution system ("GDS"), which serves the role of a transaction processor for the travel industry, and a broad set of solutions that integrate with our GDS to add value for travel supplies and travel buyers. Our GDS facilitates travel by efficiently bringing together travel content such as inventory, prices, and availability from a broad array of travel suppliers, including airlines, hotels, car rental brands, rail carriers, cruise lines and tour operators, with a large network of travel buyers, including online and offline travel agencies, travel management companies, and corporate travel departments. Travel Network primarily generates revenue through transaction-based fees.

Airline and Hospitality Solutions

Our Airline and Hospitality Solutions business offers a broad portfolio of software technology products and solutions, through the software-as-a-service ("SaaS") and hosted delivery model. Our Airline Solutions business provides comprehensive software solutions that help our airline customers better market, sell, serve and operate. We offer customizable reservations software that supports the essentials of a passenger service system. Our other airline software solutions help airline customers make decisions around marketing and planning, merchandising offering and managing network operations. Our Hospitality Solutions business provides distribution, operations and marketing solutions to hotel suppliers. Our offerings include reservations systems, property management systems, marketing services through our customers' various distribution channels and consulting services. Our Airline and Hospitality Solutions primarily generates transaction-based fees for the usage of our software pursuant to contracts with terms that typically range between three and ten years and generally include minimum annual volume requirements.

Travelocity

Travelocity is our family of online consumer travel e-commerce businesses that serves primarily leisure travelers. We connect these travelers with travel products and services across well-known and trusted global brands. Through our websites, travelers can research, shop and book airlines, hotels, car rental companies, cruise lines, vacation and last-minute travel packages Travelocity is comprised primarily of (i) Travelocity.com, an online travel agency focusing on the United States and Canada, (ii) lastminute.com, an OTA focusing on Europe,

and (iii) Travel Partner Network ("TPN"), our business-to-business offering that provides travel content and booking functionality to, as well as market and sell products and services through, private label websites for suppliers and distribution partners. In the third quarter of 2013, we initiated plans to shift our Travelocity businesses in the United States and Canada away from a high fixed-cost model to a lower-cost, performance-based revenue structure. See Note 5, Restructuring Charges. In February 2014, we sold the assets associated with TPN. See Note 22, Subsequent Events.

2. Summary of Significant Accounting Policies

Basis of Presentation—The consolidated financial statements have been prepared in accordance with accounting principles generally accepted in the United States ("GAAP"). We consolidate all of our majority-owned subsidiaries and companies over which we exercise control through majority voting rights. Other than as discussed in the following paragraphs, no other entities are currently consolidated due to control through operating agreements, financing agreements, or as the primary beneficiary of a variable interest entity. The consolidated financial statements include our accounts after elimination of all significant intercompany balances and transactions. All dollar amounts in the financial statements and the tables in the notes, except per-share amounts, are stated in thousands of U.S. dollars unless otherwise indicated. All amounts in the notes reference results from continuing operations unless otherwise indicated.

In December 2009, our wholly-owned subsidiary Travelocity.com Inc. was converted into Travelocity.com LLC, a Delaware limited liability company, pursuant to Delaware law, and the capital structure of Travelocity.com LLC was split into common and preferred units. On December 31, 2009, 95% of the common units of Travelocity.com LLC were distributed as a dividend to a newly-formed Delaware corporation, TVL Common, Inc., which is owned by the holders of record of Sabre Corporation's preferred stock. We retained the remaining 5% of the common units and 100% of the preferred units. On December 31, 2012, we implemented a series of transactions which resulted in the merger of TVL Common, Inc. back into our capital structure. The owners of 95% of the common units of TVL Common, Inc. received shares of Sabre Corporation in exchange. For so long as any preferred units remained outstanding, the holder(s) of the preferred units had full voting rights and control of Travelocity.com LLC and the holder(s) of common units had no voting rights or control. As such, we, as the holder of all of the preferred units, consolidated the results of Travelocity.com LLC and presented a noncontrolling interest for the portion of the common units distributed through the dividend. Profits and losses were allocated in accordance with the limited liability company agreement and securities held by each party. This merger was a reacquisition of a noncontrolling interest from an entity under common control and has been recorded as an equity transaction.

Equity Method Investments—We utilize the equity method to account for our interests in joint ventures and investments in stock of other companies that we do not control but over which we exert significant influence. Investments in the common stock of other companies over which we do not exert significant influence are accounted for at cost. We periodically evaluate equity and debt investments in entities accounted for at cost or under the equity method for impairment by reviewing updated financial information provided by the investee, including valuation information from new financing transactions by the investee and information relating to competitors of investees when available. If we determine that a cost method investment is other than temporarily impaired, the carrying value of the investment is reduced to its estimated fair value through earnings. For the year ended December 31, 2012, joint venture equity income included a \$24 million impairment of goodwill recorded by one of our investees. For the years ended December 31, 2013, 2012 and 2011, impairments of investments carried at cost were not material to our results of operations.

The following table displays the name of each of those investees that we do not control but over which we exert significant influence, and our voting interest in their stock held at December 31, 2013:

Joint Venture	Voting Interest
Auto Holidays (Pty) Limited (South Africa)	50 %
ESS Elektroniczne Systemy Spzedazy Sp. zo.o	40%
ABACUS International PTE Ltd	35%
Sabre Bulgaria AD	20%

Our investments in joint ventures on the consolidated balance sheets includes \$93 million and \$97 million, as of December 31, 2013 and 2012, respectively, of excess basis over our underlying equity in joint ventures. This differential represents goodwill in addition to identifiable intangible assets which are being amortized to joint venture intangible amortization over their estimated lives.

Reclassifications—Certain reclassifications have been made to the prior years' consolidated financial statements to conform to the 2013 presentation. Other than as described below, these reclassifications are not material, either individually or in the aggregate, to our consolidated financial statements.

In 2013, we have removed the presentation of gross margin from our consolidated statement of operations. Additionally, we have reclassified depreciation and amortization from a single line in our consolidated statement of operations to be reflected as a part of cost of revenues or selling, general and administrative expenses based on the nature of the expense. The impact to cost of revenue and selling, general and administrative, considering the impact of discontinued operations, for the year ended December 31, 2012 was an increase to cost of revenue of \$198 million and an increase to selling, general and administrative of \$118 million. The impact for the year ended December 31, 2011 was an increase to cost of revenue of \$173 million and an increase to selling, general and administrative of \$120 million. The amount of depreciation and amortization reclassified to discontinued operations was \$2 million for each of the years ended December 31, 2012 and 2011.

In addition, certain amounts previously reported in our December 31, 2012 and 2011 financial statements have been reclassified to conform to December 31, 2013 presentation, as a result of discontinued operations. See Note 4, Discontinued Operations and Dispositions.

Use of Estimates—The preparation of these financial statements in conformity with GAAP requires that certain amounts be recorded based on estimates and assumptions made by management. Actual results could differ from these estimates and assumptions. Our accounting policies, which include significant estimates and assumptions, include, among other things, estimation of the collectability of accounts receivable, amounts for future cancellations of bookings processed through the Sabre global distribution system ("GDS"), revenue recognition for software development, determination of the fair value of assets and liabilities acquired in a business combination, determination of the fair value of derivatives, the evaluation of the recoverability of the carrying value of intangible assets and goodwill, assumptions utilized in the determination of pension and other postretirement benefit liabilities, determination of the fair value of our litigation settlement payable, assumptions made in the calculation of restructuring liabilities and the evaluation of uncertainties surrounding the calculation of our tax assets and liabilities. These policies are discussed in greater detail below.

Revenue Recognition—We employ a number of revenue models across our businesses, depending on the dynamics of the industry segment and the technology on which the revenue is based. Some revenue models are used in multiple businesses. Travel Network primarily employs the transaction revenue model. Airline and Hospitality Solutions primarily employs the SaaS and hosted and consulting revenue models, as well as the software licensing fee model to a lesser extent. Travelocity has primarily employed two revenue models: the merchant model, which we refer to as our "Net Rate Program," under which we recognize a majority of our hotel revenues, and the agency model, under which we recognize most of our airline, car and cruise revenues and a small portion of hotel revenues. Beginning in the fourth quarter of 2013, Travelocity in the U.S. and Canada

began shifting to the marketing fee revenue model while Travelocity—Europe continues to primarily employ the merchant model and agency model. Both Travel Network and Travelocity derive some of their revenues from the media model, earning advertising revenues from travel suppliers and other entities that advertise their products to travelers and travel agencies using our networks. We report revenue net of any revenue-based taxes assessed by governmental authorities that are imposed on and concurrent with specific revenue-producing transactions.

Transaction Revenue Model—This model accounts for substantially all of Travel Network's revenues. We define a direct billable booking as any booking that generates a fee directly to Travel Network. Transaction fees include, but are not limited to, transaction fees paid by travel suppliers for selling their inventory through the Sabre GDS and transaction fees paid by travel agency subscribers related to their use of the Sabre GDS.

Pursuant to this model, a transaction occurs when a travel agency or corporate travel department books, or reserves, a travel supplier's product on the Sabre GDS. We receive revenue from a travel supplier, travel agency, or corporate travel department depending upon the commercial arrangement represented in each of their contracts.

Transaction revenue for airline travel reservations is recognized at the time of the booking of the reservation, net of estimated future cancellations. Our transaction fee cancellation reserve was \$8 million at December 31, 2013 and 2012. Transaction revenue for car rental, hotel bookings and other travel providers is recognized at the time the reservation is used by the customer.

Software-as-a-Service and Hosted Revenue Model—SaaS and hosted is the primary revenue model employed by Airline and Hospitality Solutions. In this revenue model, we host software solutions on our own secure platforms, or deploy it through our SaaS solutions and we maintain the software as well as the infrastructure it employs. Our customers, which include airlines, airports and hotel companies, pay us an implementation fee and a recurring usage-based fee for the use of the software pursuant to contracts with terms that typically range between three and ten years and generally include minimum annual volume requirements. This usage-based fee arrangement allows our customers to pay for software normally on a monthly basis, to the extent that it is used. Similar contracts with the same customer which are entered into at or around the same period are analyzed for revenue recognition purposes on a combined basis. Revenue from implementation fees is generally recognized over the term of the agreement. The amount of periodic usage fees is typically based on a metric relevant to the software's purpose. We recognize revenue from recurring usage-based fees in the period earned, which typically fluctuates based on a real-time metric, such as the actual number of passengers boarded or the actual number of hotel bookings made in a given month.

Consulting Revenue Model—Our SaaS and hosted offerings can be sold as part of multiple-element agreements for which we also provide consulting services. Our consulting services are primarily focused on helping customers achieve better utilization of and return on their software investment. Often we provide consulting services during the implementation phase of our SaaS solutions. In such cases, we account for consulting service revenue separately from implementation and recurring usage-based fees, with value assigned to each element based on its relative selling price to the total selling price. We perform a market analysis on a periodic basis to determine the range of selling prices for each product and service. Estimated selling prices are set for each product and service delivered to customers. The revenue for consulting services is generally recognized over the period the services are performed.

Software Licensing Fee Revenue Model—The software licensing fee revenue model is utilized by Airline and Hospitality Solutions. Under this model, we generate revenue by charging customers for the installation and use of our software products. Some contracts under this model generate additional revenue for the maintenance of the software product. When software is sold without associated customization or implementation services, revenue from software licensing fees is recognized when all of the following are met: (i) the software is delivered, (ii) fees are fixed or determinable, (iii) no undelivered elements are essential to the functionality of delivered software, and (iv) collection is probable. When software is sold with customization or implementation services, revenue from software licensing fees is recognized based on the percentage of completion of the

customization and implementation services. Fees for software maintenance are recognized ratably over the life of the contract. We are unable to determine vendor-specific objective evidence of fair value for software maintenance fees. Therefore, when fees for software maintenance are included in software license agreements, revenue from the software license, customization, implementation and the maintenance are recognized ratably over the related contract term.

Marketing Fee Revenue Model—In the third quarter of 2013, we initiated plans to shift Travelocity in the U.S. and Canada away from a fixed-cost model to a lower-cost, performance based shared revenue structure. We entered into an exclusive, long-term strategic marketing agreement with Expedia Inc., in which Expedia will power the technology for Travelocity's existing U.S. and Canadian websites, as well as provide Travelocity with access to Expedia's supply and customer service platforms. As part of the agreement, Expedia is required to pay us a performance-based marketing fee that will vary based on the amount of travel booked through Travelocity-branded websites powered by Expedia. The marketing fee we receive is recorded as revenue and the costs we incur for marketing and that are to promote the Travelocity brand are recorded as selling, general and administrative expense in our results of operations. The revenue recognized under this model was not material to our results of operations for the year ended December 31, 2013. See Note 5, Restructuring Charges.

Merchant Revenue Model—Pursuant to this Travelocity model, which we refer to as our "Net Rate Program," we are the merchant of record for credit card processing for travel accommodations. We primarily use this model for revenue from hotel reservations and dynamically packaged combinations. We are the merchant of record for these transactions, but we do not purchase and resell travel accommodations and do not have any obligations with respect to travel accommodations offered online that we do not sell. Instead, we act as an intermediary by entering into agreements with travel suppliers for the right to market their products, services and other content offerings at pre-determined net rates. We market net rate offerings to travelers at prices that include an amount sufficient to pay the travel supplier for providing the travel accommodations and any occupancy and other local taxes, as well as additional amounts representing our service fees. Under this revenue model, we require pre-payment by the traveler at the time of booking.

Travelocity recognizes net rate revenue for stand-alone air travel at the time the travel is booked with a reserve for estimated future canceled bookings. Vacation packages, car rentals and hotel net rate revenues are recognized at the date of consumption.

For Travelocity's net rate and dynamically packaged combinations, we record net rate revenues based on the total amount paid by the customer for products and services, minus our payment to the travel supplier. At the time a customer makes and prepays a reservation, we accrue a supplier liability based on the amount we expect to be billed by our travel suppliers. In some cases, a portion of Travelocity's prepaid net rate and travel package transactions goes unused by the traveler. In those circumstances, Travelocity may not be billed the full amount of the accrued supplier liability. We reduce the accrued supplier liability for amounts aged more than six months and record it as revenue if certain conditions are met. Our process for determining when aged amounts may be recognized as revenue includes consideration of key factors such as the age of the supplier liability, historical billing and payment information, among others.

Agency Revenue Model—This model is employed by Travelocity only and generates revenues via transaction fees and commissions from travel suppliers for reservations made by travelers through our websites. Under this model, we act as an agent in the transaction by passing reservations booked by travelers to the relevant airline, hotel, car rental company, cruise line or other travel supplier, while the travel supplier serves as merchant of record and processes the payment from the traveler.

Under the agency revenue model, Travelocity recognizes commission revenue for stand-alone air travel at the time the travel is booked with a reserve for estimated future canceled bookings. Commissions from car and hotel travel suppliers are recognized upon the scheduled date of travel consumption. We record car and hotel commission revenue net of an estimated reserve for cancellations, no-shows, and uncollectable commissions. As of December 31, 2013 and 2012, our reserve was approximately \$2 million and \$3 million, respectively.

Travelocity also generates revenues from fees for offline bookings for air and packages, which are generally booked through call center agents. These fees, net of tax recovery charges collected, are recognized as revenue at the time the related travel is booked or when the travel is canceled or changed. Travelocity also charges service fees to its customers for certain types of transactions booked through its consumer-facing websites, including processing service fees on Travelocity.com hotel bookings, as well as miscellaneous service fees including cancellation fees, credit card fees, change fees and delivery fees. These fees, net of tax recovery charges collected, are recognized as revenue at the time the related travel is booked or when the travel is canceled or changed.

Travelocity also generates insurance-related revenue from third party insurance providers whose air, total trip and cruise insurance is made available on our websites. Insurance revenue is recognized at the time the travel is booked.

Media Revenue Model—The media revenue model is used to record advertising revenue from travel suppliers and other entities that advertise their products to travelers on Travelocity's sites and to a lesser extent, on our GDS. Advertisers use two types of advertising metrics: display advertising and action advertising. In display advertising, advertisers usually pay based on the number of customers who view the advertisement, and are charged based on cost per thousand impressions. In action advertising, advertisers usually pay based on the number of customers who perform a specific action, such as click on the advertisement, or other meaningful variable, and are charged based on the cost per action. Advertising revenues are recognized in the period that the advertising impressions are delivered or the click-through or other specific action occurs.

Advertising Costs—Advertising costs are expensed as incurred. Advertising costs expensed in the years ended December 31, 2013, 2012 and 2011 totaled approximately \$153 million, \$163 million and \$191 million, respectively. From time to time, we enter into advertising barter transactions which are recorded based on the fair value of the advertising surrendered. For the years ended December 31, 2013, 2012 and 2011, we recognized revenue associated with advertising barter transactions of \$2 million, \$9 million and \$16 million, respectively, and expense of \$2 million, \$9 million and \$16 million, respectively.

Research and Development—We define research and development costs as costs incurred up to the point of technological feasibility for software developed to be sold, leased, or marketed to others. Research and development costs are expensed as incurred. We expensed approximated \$6 million, \$4 million and \$3 million of research and development costs for the years ended December 31, 2013, 2012 and 2011, respectively.

Foreign Currency Risk—We are exposed to foreign exchange rate fluctuations as we remeasure foreign currency transactions in the financial statements into the relevant functional currency. If there is a change in foreign currency exchange rates, the conversion of the foreign currency transactions into its functional currency will lead to transaction gains or losses, which are recorded in our consolidated statements of operations as a component of other, net.

We are also exposed to foreign exchange rate fluctuations as we translate the financial statements of our non-U.S. dollar functional currency foreign subsidiaries into U.S. dollars in consolidation. If there is a change in foreign currency exchange rates, the conversion of the foreign subsidiaries' financial statements into U.S. dollars will lead to translation gains or losses, which are recorded net as a component of other comprehensive income (loss).

Statements of Cash Flows—We use the "cumulative earnings" approach for determining the cash flow presentation of distributions from our joint ventures. Distributions received on the investments are included in our consolidated statements of cash flows in operating activities, unless the cumulative distributions exceed our portion of cumulative equity in earnings of the joint venture, in which case the excess distributions are deemed to be returns of the investment and are included in our consolidated statements of cash flows in investing activities. During the periods presented, there were no distributions from joint ventures classified as investing cash flows.

Cash and Cash Equivalents—We classify all highly liquid instruments, including money market funds and money market securities with original maturities of three months or less, as cash equivalents.

Restricted Cash—Restricted cash balances relate to security provided for certain bank guarantees and banking services for specific subsidiaries in Europe within the Travelocity segment.

Financial Instruments—The carrying value of our financial instruments including cash and cash equivalents, and accounts receivable approximate their fair values. Our derivative financial instruments are carried at their estimated fair values. Our debt instruments are recorded at carrying value; the fair value of our senior unsecured notes issued in March 2006 ("2016 Notes"), our senior unsecured notes issued in May 2012 ("2019 Notes"), and term loan were determined based on quoted market prices for the identical liability when traded as an asset in an active market.

Derivatives—We recognize all derivatives, including embedded derivatives, on the consolidated balance sheets at fair value. If the derivative is designated as a hedge, depending on the nature of the hedge, changes in the fair value of derivatives are offset against the change in fair value of the hedged item through earnings (a "fair value hedge") or recognized in other comprehensive income until the hedged item is recognized in earnings (a "cash flow hedge"). The ineffective portion of the change in fair value of a derivative designated as a hedge is immediately recognized in earnings. For derivative instruments not designated as hedging instruments, the gain or loss resulting from the change in fair value is recognized in current earnings during the period of change. No hedging ineffectiveness was recorded in earnings during the periods presented.

Income Taxes—Deferred income tax assets and liabilities are determined based on differences between financial reporting and income tax basis of assets and liabilities and are measured using the tax rates and laws in effect at the time of such determination. We regularly review our deferred tax assets for recoverability and a valuation allowance is provided when it is more likely than not that some portion or all of a deferred tax asset will not be realized. In assessing the need for a valuation allowance, we make estimates and assumptions regarding projected future taxable income, our ability to carry back operating losses to prior periods, the reversal of deferred tax liabilities and implementation of tax planning strategies. We reassess these assumptions regularly which could cause an increase or decrease to the valuation allowance resulting in an increase or decrease in the effective tax rate, and could materially impact our results of operations.

We recognize liabilities when we believe that an uncertain tax position may not be fully sustained upon examination by the tax authorities. Liabilities are recognized for uncertain tax positions that do not pass a two-step approach for recognition and measurement. First, we evaluate the tax position for recognition by determining if based solely on its technical merits, it is more likely than not to be sustained upon examination. Secondly, for positions that pass the first step, we measure the tax benefit as the largest amount which is more than 50% likely of being realized upon ultimate settlement. It is our policy to recognize penalties and interest accrued related to income taxes as a component of the provision (benefit) for income taxes. See Note 10, Income Taxes.

Operating Leases—We lease certain facilities under long-term, non-cancelable operating leases. Certain of our lease agreements contain renewal options and/or payment escalations based on fixed annual increases, local consumer price index changes or market rental reviews. We recognize rent expense on a straight-line basis over the term of the lease.

Property and Equipment—Property and equipment are stated at cost less accumulated depreciation, which is calculated on the straight-line basis. Our depreciation and amortization policies are as follows:

Buildings Leasehold improvements Furniture and fixtures Equipment, general office and computer Software developed for internal use Lesser of lease term or 35 years Lesser of lease term or useful life 5 to 15 years 3 to 5 years 3 to 7 years

We also capitalize certain costs related to applications, infrastructure and graphics development for the Sabre System and our websites under authoritative guidance on internal-use software intangibles. Capitalizable costs consist of (a) certain external direct costs of materials and services incurred in developing or obtaining internal-use computer software and (b) payroll and payroll-related costs for employees who are directly associated with and who devote time to the Sabre System and web-related development projects. Costs incurred during the preliminary project stage or costs incurred for data conversion activities and training, maintenance and general and administrative or overhead costs are expensed as incurred. Costs that cannot be separated between maintenance of, and relatively minor upgrades and enhancements to, internal-use software are also expensed as incurred. Depreciation and amortization for property and equipment totaled \$131 million, \$136 million and \$123 million for the years ended December 31, 2013, 2012 and 2011, respectively.

Property and equipment is evaluated for impairment whenever events or changes in circumstances indicate that the carrying amount of the assets used in combination to generate cash flows largely independent of other assets may not be recoverable.

Goodwill and Intangible Assets—Upon the acquisition of a business, we record goodwill and intangible assets at fair value. Additionally, we capitalize the costs incurred to renew or extend the term of our patents. Goodwill and intangible assets determined to have indefinite useful lives are not amortized. Definite-lived intangible assets are amortized on a straight-line basis and assigned useful economic lives of four to thirty years, depending on classification. The useful economic lives are evaluated on an annual basis.

We evaluate goodwill for impairment on an annual basis or if impairment indicators exist. We begin with the qualitative assessment of whether it is more likely than not that a reporting unit's fair value is less than its carrying value before applying the two-step goodwill impairment model described below. If it is determined through the qualitative assessment that a reporting unit's fair value is more likely than not greater than its carrying value, the remaining impairment steps are unnecessary. Otherwise, we perform a comparison of the estimated fair value of the reporting unit to which the goodwill has been assigned to the sum of the carrying value of the assets and liabilities of that unit. If the sum of the carrying value of the assets and liabilities of a reporting unit exceeds the estimated fair value of that reporting unit, the carrying value of the reporting unit's goodwill is reduced to its implied fair value through an adjustment to the goodwill balance, resulting in an impairment charge. We have identified six reporting units, including Travelocity—North America, Travelocity—Europe, Travelocity—Asia Pacific, Sabre Travel Network, Sabre Airline Solutions and Sabre Hospitality Solutions. The Travelocity—Asia Pacific reporting unit was held for sale as of December 31, 2012 and was sold in March 2013 (see Note 4, Discontinued Operations and Dispositions).

The fair values used in our evaluation are estimated using a combined approach based upon discounted future cash flow projections and observed market multiples for comparable businesses. The cash flow projections are based upon a number of assumptions, including risk-adjusted discount rates, future booking and transaction volume levels, future price levels, rates of growth in our consumer and corporate direct booking businesses, rates of increase in operating expenses, cost of revenue and taxes. Additionally, in accordance with authoritative guidance on fair value measurements, we made a number of assumptions including market participants, the principal markets and highest and best use of the reporting units.

Definite-lived intangible assets are evaluated for impairment whenever events or changes in circumstances indicate that the carrying amount of definite-lived intangible assets used in combination to generate cash flows largely independent of other assets may not be recoverable. If impairment indicators exist for definite-lived intangible assets, the undiscounted future cash flows associated with the expected service potential of the assets are compared to the carrying value of the assets. If our projection of undiscounted future cash flows is in excess of the carrying value of the intangible assets, no impairment charge is recorded. If our projection of undiscounted cash flows is less than the carrying value of the intangible assets, an impairment charge is recorded to reduce the intangible assets to fair value. We also evaluate the need for additional impairment disclosures based on our Level 3 inputs. For fair value measurements categorized within Level 3 of the fair value hierarchy, we disclose the valuation processes used.

Capitalized Implementation Costs—We incur up-front costs to implement new customer contracts under our software-as-a-service revenue model. We capitalize these costs, including (a) certain external direct costs of materials and services incurred to implement a customer contract and (b) payroll and payroll related costs for employees who are directly associated with and devote time to implementation activities.

Capitalized costs are amortized on a straight-line basis over the related contract term, ranging from three to ten years, as they are recoverable through deferred or future revenues associated with the relevant contract.

Deferred Customer Discounts—Deferred advances to customers and customer discounts are amortized in future periods as the related revenue is earned. The assets are reviewed for recoverability based on future contracted revenues. Contracts are priced to generate total revenues over the life of the contract that exceed any discounts or advances provided and any upfront costs incurred to implement the customer contract.

Travel Supplier Liabilities and Related Deferred Revenue—Our travel suppliers provide content, including air travel, hotel stays, car rentals and dynamically packaged combinations of these components, on either a fee-based or a net-rate basis. Under our fee-based arrangements, we collect the full price of the travel from the consumer and remit the payment to the travel supplier, after withholding our service fee. Under our net-rate agreements, suppliers provide content to us at pre-determined net rates. We market net-rate offerings to travelers at a price that includes an amount sufficient to pay the travel supplier for providing the travel accommodations and any occupancy and other local taxes, as well as additional amounts representing our service fees. We record amounts due to travel suppliers and our service fees in Travel supplier liabilities and related deferred revenue on the consolidated balance sheets until these amounts are paid to the suppliers or recognized as revenue upon consumption of the travel.

Incentive Consideration—Certain service contracts with significant travel agency customers contain booking productivity clauses and other provisions that allow travel agency customers to receive cash payments or other consideration. We establish liabilities for these commitments and recognize the related expense as these travel agencies earn incentive consideration based on the applicable contractual terms. Periodically, we make cash payments to these travel agencies at inception or modification of a service contract which are capitalized and amortized to cost of revenue over the expected life of the service contract, which is generally three to five years. Deferred charges related to such contracts are recorded in Other assets, net on the consolidated balance sheets. The service contracts are priced so that the additional airline and other booking fees generated over the life of the contract will exceed the cost of the incentive consideration provided. Incentive consideration paid to the travel agency represents a commission paid to the travel agency for booking travel on our GDS and the amounts paid to travel agencies represent fair value for the services provided.

Equity-Based Compensation—We account for our stock awards and options by recognizing compensation expense, measured at the grant date based on the fair value of the award, on a straight-line basis over the award vesting period, giving consideration as to whether the amount of compensation cost recognized at any date is equal to the portion of grant-date value that is vested at that date. We account for our liability awards by remeasuring the fair value of our awards at each reporting date. Changes in fair value of our liability awards are recognized in earnings. Stock-based compensation expense, including liability awards, totaled \$9 million, \$10 million and \$7 million for the years ended December 31, 2013, 2012 and 2011, respectively.

Concentration of Credit Risk—Our customers are primarily located in the United States, Canada, Europe, Latin America and Asia, and are concentrated in the travel industry. We generate a significant portion of our revenues and corresponding accounts receivable from services provided to the commercial air travel industry. As of December 31, 2013 and 2012, approximately \$178 million or 58% and \$189 million or 58%, respectively, of our trade accounts receivable was attributable to these customers. Our other accounts receivable are generally due from other participants in the travel and transportation industry. Substantially all of our accounts receivable, net represents trade balances. We generally do not require security or collateral from our customers as a condition of sale.

We regularly monitor the financial condition of the air transportation industry and have noted the financial difficulties faced by several air carriers. We believe the credit risk related to the air carriers' difficulties is mitigated by the fact that we collect a significant portion of the receivables from these carriers through the Airline Clearing House ("ACH") and other similar clearing houses. As of December 31, 2013, approximately 57% of our air customers make payments through the ACH which accounts for approximately 94% of our air revenue. For these carriers, we believe the use of ACH mitigates our credit risk with respect to airline bankruptcies. For those carriers from which we do not collect payments through the ACH or other similar clearing houses, our credit risk is higher. However, we monitor these carriers and account for the related credit risk through our normal reserve policies.

We evaluate the collectability of our accounts receivable based on a combination of factors. In circumstances where we are aware of a specific customer's inability to meet its financial obligations to us (e.g., bankruptcy filings, failure to pay amounts due to us or others), we record a specific reserve for bad debts against amounts due to reduce the recorded receivable to the amount we reasonably believe will be collected. For all other customers, we record reserves for bad debts based on past write-off history (average percentage of receivables written off historically) and the length of time the receivables are past due. We maintained an allowance for losses of approximately \$22 million and \$28 million at December 31, 2013 and 2012, respectively, based upon the amount of accounts receivable expected to prove uncollectible.

3. Acquisitions

Pro forma information related to acquisitions occurring during 2013, 2012 and 2011 has not been included, as the effect would not be material to our consolidated financial statements.

2012

Acquisition of PRISM—On August 1, 2012, we acquired all of the outstanding stock and ownership interests of PRISM Group Inc. and PRISM Technologies LLC (collectively "PRISM"), a leading provider of end-to-end airline contract business intelligence and decision support software. The acquisition added to our portfolio of products within Airline and Hospitality Solutions, allows for new relationships with airlines and added to our existing business intelligence capabilities. The purchase price was \$116 million, \$66 million of which was paid on August 1, 2012. Contingent consideration totaled \$54 million on an undiscounted basis and is to be paid in two installments of \$27 million each, due 12 and 24 months following the acquisition date. The first \$27 million installment represented a holdback payment primarily for indemnification purposes and the second \$27 million payment represents contingent consideration which is based on contractually determined performance measures, which have been met. Additionally, \$6 million is also due in two installments of \$3 million each at 12 and 24 months, which is contingent upon employment of key employees and is being expensed over the relevant periods of employment and therefore is not considered a part of the purchase price consideration. We made the first holdback and contingent employment payments totaling \$30 million in August 2013.

The results of operations of PRISM are included in our consolidated statements of operations and the results of operations of Airline and Hospitality Solutions from the date of acquisition. The impact to our revenue and net loss from the acquisition of PRISM is not material for all periods presented. Assets acquired and liabilities assumed were recorded at their estimated fair values using management's best estimates, based in part on an independent valuation of the net assets acquired. The following table summarizes the allocation of the purchase price and the amounts allocated to goodwill (in thousands):

\$ 59,400
10,700
800
35,737
8,059
1,458
\$116,154

Other Acquisitions—During 2012, we completed one additional acquisition which was not individually material to our financial statements for a total purchase price of \$6 million.

During 2011, we completed two acquisitions which individually were not material to our consolidated financial statements. In the first quarter of 2011, we completed the acquisition of Zenon N.D.C., Limited, a provider of GDS services to travel agents in Cyprus. In the second quarter of 2011, we completed the acquisition of SoftHotel, Inc., a provider of web-based property management solutions for the hospitality industry. The results of operations of these 2011 acquisitions have been included in our consolidated statements of operations from the dates of the acquisitions. The total purchase price for these acquisitions was \$11 million.

4. Discontinued Operations and Dispositions

During the periods presented, we disposed of or discontinued certain businesses or operations in order to further align Travelocity with its core strategies of focusing on product and customer experiences in profitable locations, and displaying and promoting highly relevant content. We believe these decisions will allow us to reduce our technological complexity by reducing the number of supported business platforms and operations.

Discontinued Operations

The results for the following Travelocity operations are presented in income (loss) from discontinued operations in our consolidated statements of operations:

Holiday Autos—On June 25, 2013, we sold certain assets of our Holiday Autos operations to a third party and, in November 2013, completed the closing of the remainder of the Holiday Autos operations such that it represented a discontinued operation. Holiday Autos was a leisure car hire broker that offered pre-paid, low-cost car rental in various markets, largely in Europe. We recognized an \$11 million loss, net of tax, on the sale of Holiday Autos. The loss includes the write-off of \$39 million of goodwill and intangible assets attributed to Holiday Autos, with the goodwill portion determined based on Holiday Autos' relative fair value to the Travelocity Europe reporting unit. The sale provides for us to receive two earn-out payments measured 12 and 24 months following the date of the sale, totaling up to \$12 million, based upon the purchaser exceeding certain booking thresholds as defined in the sale agreement. We recognized \$6 million relative to these earn-out provisions and the resulting receivable is reviewed for recovery on a periodic basis. Any earn-out payments received in excess of the \$6 million recognized will be recorded as a gain in the period received.

Travelocity—Asia Pacific—In July 2012, we completed the sale of two of our subsidiaries in India (collectively "TravelGuru"). These businesses offered a wide array of travel related services and operated a hotel reservations system. We recorded a gain on the sale of approximately \$11 million, net of tax, in the third quarter of 2012.

Further, in December 2012, we entered into an agreement to sell our shares of Zuji Properties A.V.V. and Zuji Pte Ltd along with its operating subsidiaries (collectively "Zuji"), a Travelocity Asia Pacific-based Online Travel Agency ("OTA"). At that time, the assets were recorded at the lower of the carrying amount or fair value less cost to sell. We recorded an estimated loss on the sale of approximately \$14 million, net of tax during 2012. We sold Zuji on March 21, 2013 and recorded an additional \$11 million loss on sale, net of tax during the year ended December 31, 2013. We have continuing cash flows from Zuji due to reciprocal agreements between us and Zuji to provide hotel reservations services over a three year period. The agreements include commissions to be paid to the respective party based on qualifying bookings. The continuing cash flows associated with Zuji were not material to our results of operations for the year ended December 31, 2013.

The operations of Zuji and TravelGuru represented our Travelocity—Asia Pacific reporting unit; Travelocity no longer has operations in the Asia Pacific region.

Travelocity Nordics—In December 2012, we sold certain assets of Travelocity's Nordics business to a third party. The Nordics business is comprised of an online travel agency and event and ticket sales in Sweden, Norway and Denmark. Travelocity no longer has operations in this region.

Results of Discontinued Operations—The results of discontinued operations for the year ended December 31, 2013 include \$33 million of gains associated with the reversals of allowances for uncollectable value-added tax ("VAT") receivables related to Holiday Autos (see Note 20, Commitments and Contingencies) and \$4 million of other income related to the resolution of a legal contingency that existed at the close of the sale of TravelGuru. The reversals of the VAT receivable allowances were a result of payments received in 2013 and are reflected as a reduction to selling, general and administrative expenses in the table below. The results of discontinued operations for the year ended December 31, 2012 includes \$17 million of accrued expenses in cost of revenue for VAT assessments and related penalties and interest associated with our Secret Hotels 2 Limited (formerly Med Hotels Limited) entity which was discontinued in 2008. The \$17 million accrued liability was reversed during the year ended December 31, 2013 and is reflected as a reduction to cost of revenue in the below table (see Note 20, Commitments and Contingencies).

The following table summarizes the results of our discontinued operations:

	Year Ended December 31,		
	2013	2012	2011
		(Amounts in thousands)	
Revenue	\$ 49,124	\$107,189	\$124,763
Cost of revenue	(2,176)	26,694	36,502
Selling, general and administrative	23,542	107,808	101,873
Impairment expense	516	11,250	
Depreciation and amortization	2,599	4,412	5,440
Operating income (loss)	24,643	(42,975)	(19,052)
Other income (expense):			
Interest expense, net	(1,217)	(8,898)	(6,368)
Loss on sale of businesses, net	(27,709)	(8,266)	_
Other, net	1,988	(2,607)	(2,161)
Total other expense, net	(26,938)	(19,771)	(8,529)
Loss from discontinuing operations before income taxes	(2,295)	(62,746)	(27,581)
Provision (benefit) for income taxes	4,881	(13,799)	(4,120)
Net loss from discontinued operations	\$ (7,176)	\$ (48,947)	\$ (23,461)

Dispositions

Certain Assets of Travelocity—On June 18, 2013, we completed the sale of certain assets of Travelocity ("TBiz") operations to a third party. TBiz provides managed corporate travel services for corporate customers. We recorded proceeds of \$10 million and a loss on the sale of \$3 million, net of tax, including the write-off of \$9 million of goodwill attributed to TBiz based on the relative fair value to the Travelocity North America reporting unit, in our consolidated statement of operations.

Sabre Pacific—On February 24, 2012, we completed the sale of our 51% stake in Sabre Australia Technologies I Pty Ltd ("Sabre Pacific"), an entity jointly owned by a subsidiary of Sabre (51%) and ABACUS International PTE Ltd ("Abacus") (49%), to Abacus for \$46 million of proceeds. Of the proceeds received, \$9 million was for the sale of stock, \$18 million represented the repayment of an intercompany note receivable from Sabre Pacific, which was entered into when the joint venture was originally established, and the remaining \$19 million represented the settlement of operational intercompany receivable balances with Sabre Pacific and associated amounts we owed to Abacus. We recorded \$25 million as gain on sale of business in our consolidated statements of operations. We have also entered into a license and distribution agreement with Sabre Pacific under which it will market, sub-license, distribute, provide access to and support for the Sabre GDS in Australia, New Zealand and surrounding territories. Sabre Pacific will pay us an ongoing transaction fee based on booking volumes under this agreement.

5. Restructuring Charges

Travelocity Restructuring—In the third quarter of 2013, we initiated plans to restructure Travelocity, shifting Travelocity in the United States and Canada away from a fixed-cost model to a lower-cost, performance-based shared revenue structure. On August 22, 2013 we entered into an exclusive, long-term strategic marketing agreement with Expedia ("Expedia SMA"), in which Expedia will power the technology platforms for Travelocity's existing U.S. and Canadian websites, as well as provide Travelocity with access to Expedia's supply and customer service platforms. The Expedia SMA represents a strategic decision to reduce direct costs associated with Travelocity and provide our customers with the benefit of Expedia's long term investment in its technology platform as well as its supply and customer service platforms, which we expect to increase conversion and operational efficiency and allows us to shift our focus to Travelocity's marketing strengths. Both parties began development and implementation after signing the Expedia SMA. As of December 31, 2013, the majority of the online hotel and air offering has been migrated to the Expedia platform, and a launch of the majority of the remainder is expected in early 2014. Based on the terms of the agreement, Expedia has earned an incentive payment of \$8 million in January 2014, which could increase to \$11 million depending on the timing of the full launch in 2014. We plan to amortize this payment over the non-cancellable term of the marketing agreement as a reduction to revenue

Under the terms of the agreement, Expedia will pay us a performance-based marketing fee that will vary based on the amount of travel booked through Travelocity-branded websites powered by Expedia under this collaborative arrangement. The marketing fee we receive is recorded as marketing fee revenue and the cost we incur to promote the Travelocity brand and for marketing is recorded as selling, general and administrative expense in our results of operations. Correspondingly, we are winding down certain internal processes, including back office functions, as transactions move from our technology platforms to those of Expedia.

We also agreed to a put/call arrangement ("Expedia Put/Call") whereby Expedia may acquire, or we may sell to Expedia, certain assets relating to the Travelocity business. Our put right may be exercised during the first 24 months of the Expedia SMA only upon the occurrence of certain triggering events primarily relating to implementation, which are outside of our control. The occurrence of such events is not considered probable. During this period, the exercise price of the put right is fixed. After the 24 month period, the put right is only exercisable for a limited period of time in 2016 at a discount to fair market value. The call right held by Expedia is exercisable at any time during the term of the Expedia SMA. If the call right is exercised, it provides for a floor for a limited time that may be higher than fair value and a ceiling for the duration of the agreement that may be lower than fair value.

In the fourth quarter of 2013, we initiated a plan to restructure the European portion of the Travelocity business. This plan involves establishing Travelocity Europe as a stand-alone operational entity, separating processes from the North America operations, while adding efficiencies to streamline the European operations. Travelocity will continue to be managed as one reportable segment.

As a result of the Travelocity restructuring actions, we recorded charges totaling \$28 million which included \$4 million of asset impairments, \$18 million of employee termination benefits, and \$6 million of other related costs. We estimate that we will incur additional charges of approximately \$11 million in 2014 consisting of \$6 million in contract termination costs, \$2 million in employee termination benefits, and \$3 million of other related costs.

Technology Restructuring—Our corporate expenses include a technology organization that provides development and support activities to our business segments. Costs associated with our technology organization are charged to the business segments primarily based on its usage of development resources. For the year ended December 31, 2013, the majority of costs associated with the technology organization were incurred by Travel Network and Airline and Hospitality Solutions. In the fourth quarter of 2013, we initiated a restructuring plan to simplify our technology organization, better align costs with our current business, reduce our spend on third-party resources, and to increase focus on product development. The majority of this plan will be completed in 2014. As a part of this restructuring plan, we will reduce our employee base by approximately 350 employees. We recorded a charge of \$8 million associated with employee termination benefits in the fourth quarter of 2013 and do not expect to record material charges in 2014 related to this action.

The roll forward of our restructuring accruals, included in other current liabilities, is as follows:

	Er	Employee Termination Benefits			
	Travelocity	Technology velocity Organization			
		(Amounts in thousands)	Total		
Charges	\$ 17,956	\$ 8,163	\$26,119		
Payments	225	_	225		
Restructuring liability at December 31, 2013	\$ 17,731	\$ 8,163	\$25,894		

The charges recognized in the roll forward of our reserve for restructuring charges do not include items charged directly to expense (e.g. asset impairments) and other periodic costs recognized as incurred, as those items are not reflected in our restructuring reserve in our consolidated balance sheet. Restructuring charges are not allocated to the segments for segment reporting purposes (see Note 21, Segment Information).

6. Equity Method Investments

We have an investment in Abacus and have entered into a service agreement with them relative to data processing services, development labor and other services as requested. The primary revenue generated from Abacus is data processing fees associated with bookings on the Sabre GDS. In accordance with a data processing agreement signed in late 2012, Abacus prepaid for data processing fees which will be amortized over the term of the agreement. Development labor and ancillary services are provided upon request. Additionally, in accordance with an agreement with Abacus, we collect booking fees on behalf of Abacus and record a payable, or economic benefit transfer, to them for amounts collected but unremitted at any period end, net of any associated costs we incur.

For the year ended December 31, 2012, Abacus recorded an impairment of goodwill associated with its acquisition of Sabre Pacific, of which our share was \$24 million.

Prior to 2012, we held an equity interest in Axess jointly with Abacus. We recorded an amount due to Abacus for its economic share of the equity interest. Our interest in Axess was sold in 2012.

The condensed consolidated financial information below has been presented in conformity with GAAP.

Abacus' Condensed Consolidated Statements of Comprehensive Income are as follows:

	Year Ended December 31,			
	2013	2012	2011	
	(1	Amounts in thousands	5)	
Net income (loss)	\$42,368	\$(20,366)	\$79,452	
Other comprehensive loss	(4,043)	(9,379)	(3,588)	
Comprehensive loss	38,325	(29,745)	75,864	
Less: Comprehensive income (loss) attributable to noncontrolling interests	88	(76)	(81)	
Comprehensive loss attributable to Abacus	\$38,413	\$(29,821)	\$75,783	

Abacus' Condensed Consolidated Statements of Operations are as follows:

		Year Ended December 31,		
	2013	2012	2011	
		(Amounts in thousand	,	
Revenue	\$335,255	\$320,069	\$261,952	
Cost of sales	205,505	200,212	123,227	
General and administrative costs	43,157	42,219	25,382	
Other expenses	37,306	32,367	19,497	
Operating income	49,287	45,271	93,846	
Impairment losses, net	_	_	(3,057)	
Gain on disposal of an associate	_	5,656	_	
Impairment of goodwill	(100)	(65,809)		
Other non-operating costs	3,127	6,174	7,214	
Income before taxes	52,314	(8,708)	98,003	
Income tax expense	9,946	11,658	18,551	
Net income (loss)	\$ 42,368	\$ (20,366)	\$ 79,452	
Noncontrolling interest	(75)	130	103	
Net income (loss) attributable to Abacus	\$ 42,443	\$ (20,496)	\$ 79,349	

Abacus' Condensed Consolidated Balance Sheets are as follows:

	Decen	nber 31,
	2013	2012
	(Amounts	in thousands)
Assets		
Current assets		
Cash and cash equivalents	\$107,729	\$ 96,194
Accounts receivable, net	43,679	51,746
Other receivables, net	61,481	53,219
Total current assets	212,889	201,159
Property and equipment, net	32,167	28,130
Goodwill and intangible assets, net	2,505	2,505
Other assets, net	41,647	46,788
Total assets	\$289,208	\$278,582

	Decem	ıber 31,
	2013	2012
* 1 100 1 1 1 1 1 1 1 1 1 1 1 1 1 1 1 1	(Amounts i	n thousands)
Liabilities and stockholders' equity		
Current liabilities		
Accounts payable	\$ 19,820	\$ 30,463
Other accrued liabilities	103,887	91,270
Provision for taxation	47,073	48,277
Total current liabilities	170,780	170,010
Deferred income taxes	7,474	5,733
Stockholders' equity		
Share capital	56,580	56,580
Retained earnings	54,159	45,746
Noncontrolling interest	215	513
Total stockholders' equity	110,954	102,839
Total liabilities and stockholders' equity	\$289,208	\$278,582

Abacus' Condensed Consolidated Statements of Cash Flows are as follows:

	Year Ended December 31,		
	2013	2012	2011
		(Amounts in thousands)	
Operating Activities			
Cash provided by operating activities	\$ 57,899	\$ 9,214	\$ 48,833
Investing Activities			
Cash used in investing activities	(16,154)	(29,183)	(8,560)
Financing Activities			
Dividends paid	(30,000)	(60,486)	(35,000)
Other financing activities	(210)	(156)	(109)
Cash used in financing activities	(30,210)	(60,642)	(35,109)
Increase (decrease) in cash and cash equivalents	11,535	(80,611)	5,164
Cash and cash equivalents at beginning of period	96,194	176,805	171,641
Cash and cash equivalents at end of period	\$107,729	\$ 96,194	\$176,805

Our related party transactions with Abacus are summarized and presented in the table below.

		<u>Year Ended December 31</u>	,
	2013	2012	2011
		(Amounts in thousands)	
Revenue earned from Abacus	\$91,998	\$71,957	\$52,073

	Decem	ber 31,
	2013	2012
	(Amounts in	thousands)
Receivable from Abacus	\$ 29,377	\$ 13,939
Payable to Abacus for Economic Benefit Transfer	(8,648)	(8,452)
Current deferred revenue related to Abacus data processing	(2,571)	(2,571)
Long-term deferred revenue related to Abacus data processing	(12,857)	(15,428)
Related party receivable (liability), net	\$ 5,301	\$(12,512)

7. Goodwill and Intangible Assets

Impairment Assessments—We perform our annual assessment of possible impairment of goodwill and indefinite-lived intangible assets as of October 1, or more frequently if events and circumstances indicate that impairment may have occurred.

2013—In conjunction with the disposal of TBiz (part of our Travelocity North America reporting unit) and Holidays Autos (part of our Travelocity Europe reporting unit) in the second quarter of 2013, we were required to allocate goodwill to these businesses. We allocated \$9 million and \$36 million in goodwill to TBiz and Holiday Autos, respectively. In connection with the dispositions, we initiated an impairment analysis as of June 30, 2013 on the remainder of the goodwill and long-lived assets associated with these reporting units. Further declines in our projections of the discounted future cash flows of these reporting units and current market participant considerations led to a \$96 million impairment in Travelocity—North America and a \$40 million impairment in Travelocity—Europe goodwill, which has been recorded in our results of operations. As a result of these impairments, the Travelocity segment had no remaining goodwill as of June 30, 2013.

We also recorded a \$2 million impairment of Travelocity—Europe software developed for internal use and \$1 million impairment of other definite lived intangible assets related to Holiday Autos which is included in our net loss on the sale of that business in discontinued operations.

Based on our annual assessment of possible impairment of goodwill and indefinite-lived intangible assets as of October 1, 2013, we concluded that no additional impairment was necessary.

2012—In the third quarter of 2012, certain competitors of Travelocity announced plans to move towards offering hotel customers a choice of payment options which could adversely affect hotel margins over time. Travelocity's move to this new revenue model could have additionally impacted its working capital as it would collect less cash up front, reducing the existing supplier liability over time. We therefore initiated an impairment analysis as of September 30, 2012. The expected change in the competitive business environment and the resulting impact on our projections of the discounted future cash flows led to a \$58 million goodwill impairment in Travelocity—North America and a \$5 million goodwill impairment in Travelocity—Europe.

In the fourth quarter of 2012, we continued to see further weakness in Travelocity's business performance resulting in lower projected revenues and declining margins for Travelocity—North America and Europe thus requiring further impairment assessment as of December 31, 2012 of goodwill and long-lived intangible assets. We recorded an additional goodwill impairment charge for Travelocity Europe for \$65 million and identified long-lived intangible assets were not deemed recoverable in both North America and Europe. As a result, we recorded impairments on long lived assets of \$281 million for Travelocity—North America, of which \$30 million pertained to software developed for internal use, \$7 million pertained to computer equipment, \$6 million related to capitalized implementation costs (see Note 2, Summary of Significant Accounting Policies) and the remainder related to definite-lived intangible assets. We also recorded impairments of \$154 million for Travelocity—Europe, of which \$11 million pertained to software developed for internal use, \$4 million pertained to computer equipment and the remainder related to definite lived intangible assets. The total impairment for Travelocity in 2012 was \$564 million.

2011—During 2011, Travelocity was impacted by weakness in the macroeconomic environment and experienced a decline in margins due to pressure in the industry driven by competitive pricing and reduced bookings which negatively impacted our projections of the discounted future cash flows. These factors led to impairment charges of \$173 million for Travelocity North America and \$12 million for Travelocity Europe, respectively.

For the purposes of performing the impairment assessment in all periods, we determined that the lowest level of identifiable cash flows is at the reporting unit level for the primary asset in the asset group being the trade name Travelocity.com and lastminute.com related to Travelocity North America and Travelocity Europe,

respectively. We used an income based valuation approach at the reporting unit level to fair value the asset group and compared those estimates to the respective carrying values. The key assumptions used in determining the estimated fair value of our long lived assets were the terminal growth rates, forecasted revenues, assumed royalty rates and discount rates. Significant judgment was required to select these inputs based on observed market data. Impairments related to continuing operations are recorded in "Impairment" in the consolidated statements of operations. We believe the assumptions used to project future cash flows for the evaluations described above were reasonable. However, if future actual results do not meet our expectations, we may be required to record an additional impairment charge, the amount of which could be material to our results of operations.

There was no impairment charge on definitive-lived intangible assets in 2011.

Goodwill—Changes in the carrying amount of goodwill during the year ended December 31, 2013 and December 31, 2012 are as follows:

		Continuing Operations			Discontinued Operations			
	Travel Network	Airline and Hospitality Solutions	Travelocity	Total	Gross	Accumulated Impairment	Total	Total Goodwill
				(Amounts in	thousands)			
Balance as of December 31, 2011	\$1,813,215	\$ 285,754	\$ 273,406	\$2,372,375	\$ 94,555	\$ (39,573)	\$ 54,982	\$2,427,357
Acquired	_	39,713	_	39,713	_	_	_	39,713
Adjustments ⁽¹⁾	(153)	22	_	(131)	595	_	595	464
Impairment	_	_	(128,708)	(128,708)	_	_	_	(128,708)
Held for Sale	(578)	_	_	(578)	_	(7,420)	(7,420)	(7,998)
Balance as of December 31, 2012	1,812,484	325,489	144,698	2,282,671	95,150	(46,993)	48,157	2,330,828
Acquired	399	_	_	399	_	_	_	399
Adjustments(1)	(197)	_	_	(197)	_	_	_	(197)
Impairment	_	_	(135,598)	(135,598)	_	_	_	(135,598)
Disposals			(9,100)	(9,100)	(48,157)		(48,157)	(57,257)
Balance as of December 31, 2013	\$1,812,686	\$ 325,489	\$ —	\$2,138,175	\$ 46,993	\$ (46,993)	\$ —	\$2,138,175

⁽¹⁾ Includes net foreign currency effects during the year.

Accumulated goodwill impairment charges totaled \$1,383 million and \$1,247 million as of December 31, 2013 and 2012, respectively. All accumulated goodwill impairment charges are associated with Travelocity.

Intangible Assets—The following table presents our intangible assets at December 31, 2013 and 2012. The impairments discussed above are reflected in accumulated amortization as of December 31, 2013 and 2012.

	December 31, 2013					December 31, 2012				
		Gross Carrying Amount		ccumulated nortization	Net Carrying Amount		Gross Carrying Amount		.ccumulated mortization	Net Carrying Amount
					(Amounts i	n tho	usands)			
Trademarks and brandnames	\$	868,632	\$	(545,597)	\$ 323,035	\$	868,591	\$	(525,358)	\$ 343,233
Acquired customer relationships		692,863		(471,597)	221,266		693,863		(407,331)	286,532
Purchased technology		468,639		(392,013)	76,626		468,389		(338,635)	129,754
Non-compete agreements		13,325		(12,894)	431		13,325		(12,390)	935
Acquired contracts, supplier and distributor agreements		26,600		(13,400)	13,200		25,600		(10,800)	14,800
Total intangible assets		2,070,059	\$	(1,435,501)	\$ 634,558	\$	2,069,768	\$	(1,294,514)	\$ 775,254

Amortization expense relating to intangible assets subject to amortization totaled \$140 million for the year ended December 31, 2013 and \$159 million for each of the years ended December 31, 2012 and 2011. Estimated amortization expense related to intangible assets subject to amortization for each of the five succeeding years and beyond is as follows (in thousands):

2014	\$104,399
2015	92,452
2016	92,474
2017	47,111
2018	31,310
2019 and thereafter	266,812
Total	\$634,558

8. Balance Sheet Components

Other Receivables, Net

Other receivables consisted of the following:

	Dec	ember 31,
	2013	2012
	(Amount	ts in thousands)
Value added tax receivable, net	\$23,237	\$18,795
Federal income tax receivable	2,024	16,634
Other	4,250	6,905
Other receivables, net	\$29,511	\$42,334
Other receivables, net		

Property and Equipment, Net

Our property and equipment consists of the following items:

	Decembe	December 31,			
	2013	2012			
	(Amounts in t	housands)			
Buildings & leasehold improvements	\$ 156,086	\$ 150,424			
Furniture, fixtures & equipment	25,749	24,558			
Computer equipment	275,378	253,336			
Software developed for internal use	764,226	583,051			
	1,221,439	1,011,369			
Accumulated depreciation and amortization	(722,916)	(602,973)			
Property and equipment, net	\$ 498,523	\$ 408,396			

Other Assets, Net

Other assets consisted of the following:

	Decem	ıber 31,
	2013	2012
	(Amounts in	n thousands)
Capitalized implementation costs, net	\$175,886	\$152,837
Long-term deferred income taxes	34,794	3,360
Deferred customer discounts	90,476	47,711
Deferred upfront incentive consideration	81,581	69,660
Other	86,806	82,978
Other assets, net	\$469,543	\$356,546

Other Noncurrent Liabilities

Other noncurrent liabilities consisted of the following:

	Dec	December 31,		
	2013	2012		
	(Amount	ts in thousands)		
Litigation settlement liability and related deferred revenue	\$ 98,311	\$127,176		
Deferred revenue	50,576	60,041		
Pension and other postretirement benefits	55,032	109,170		
Other	59,263	73,775		
Other noncurrent liabilities	\$263,182	\$370,162		

9. Pension and Other Postretirement Benefit Plans

We sponsor the Sabre Inc. 401(k) Savings Plan ("401(k) Plan"), which is a tax-qualified defined contribution plan that allows tax-deferred savings by eligible employees to provide funds for their retirement. We make a matching contribution equal to 100% of each pre-tax dollar contributed by the participant on the first 6% of eligible compensation. We have recorded expenses related to the 401(k) Plan of approximately \$21 million, \$20 million and \$17 million for the years ended December 31, 2013, 2012 and 2011, respectively.

We also sponsor personal pension plans for eligible staff at lastminute.com, a Travelocity entity. lastminute.com contributed 5% of eligible pay on behalf of these employees to the plan. We contributed and expensed approximately \$1 million for each of the years December 31, 2013, 2012 and 2011.

Additionally, we sponsor the Sabre Inc. Legacy Pension Plan ("LPP"), which is a tax-qualified defined benefit pension plan for employees meeting certain eligibility requirements. The LPP was amended to freeze pension benefit accruals as of December 31, 2005, so that no additional pension benefits are accrued after that date. In April 2008, we amended the LPP to add a lump sum optional form of payment which participants may elect when their plan benefits commence. The effect of the amendment was to decrease the projected benefit obligation by \$34 million, which is being amortized over 23.5 years, representing the weighted average of the lump sum benefit period and the life expectancy of all plan participants. We also sponsor a defined benefit pension plan for certain employees in Canada.

We provide retiree life insurance benefits to certain employees who retired prior to January 1, 2001, and we subsidize a portion of the cost of retiree medical benefits for certain retirees and eligible employees hired prior to October 1, 2000. In February 2009, we amended our retiree medical plan to reduce the subsidies received by

participants by 20% per year over the next 5 years, with no further subsidies beginning January 1, 2014. This amendment resulted in \$57 million of negative prior service cost recorded in other comprehensive income that was amortized to operating expense over the remaining term which concluded in December 2013.

Pursuant to a Travel Privileges Agreement with American Airlines Group ("AAG"), formerly AMR Corporation, we are entitled to purchase personal travel for certain retirees. Eligible employees were required to retire from the Company on or before June 30, 2008 to receive this benefit, unless they met the requirements to dual-retire from AAG and Sabre Holdings. These dual-retirees will receive these benefits upon retiring from Sabre Holdings. To pay for the provision of flight privileges for eligible retired employees, we make a lump-sum payment to AAG in the year the employees retire.

The following tables provide a reconciliation of the changes in the plans' benefit obligations, fair value of assets and the funded status as of December 31, 2013 and December 31, 2012:

	Pension	Benefits	Other Benefits		
	2013 2012		2013	2012	
		ousands)			
Change in benefit obligation:					
Benefit obligation at January 1	\$(440,752)	\$(381,506)	\$(3,045)	\$(5,723)	
Service cost	_	_	_	_	
Interest cost	(17,930)	(19,744)	(41)	(91)	
Actuarial gains (losses), net	37,416	(59,434)	607	(100)	
Benefits paid	24,805	19,932	1,665	2,869	
Benefit obligation at December 31	\$(396,461)	\$(440,752)	\$ (814)	\$(3,045)	
Change in plan assets:					
Fair value of assets at January 1	\$ 334,701	\$ 293,255	\$ —	\$ —	
Actual return on plan assets	30,007	41,143	_	_	
Employer contributions	2,579	20,235	1,665	2,869	
Benefits paid	(24,805)	(19,932)	(1,665)	(2,869)	
Fair value of assets at December 31	\$ 342,482	\$ 334,701	\$ —	\$ —	
Funded status at December 31	\$ (53,979)	\$(106,051)	\$ (814)	\$(3,045)	

The cumulative amounts recognized in the consolidated balance sheets as of December 31, 2013 and December 31, 2012, consist of:

	Pension Benefits December 31,		Other Benefits		Total	
			Decen	nber 31,	Decen	ıber 31,
	2013	2012	2013	2012	2013	2012
			(Amounts	in thousands)		
Current liabilities	\$ —	\$ —	\$ (743)	\$ (1,913)	\$ (743)	\$ (1,913)
Noncurrent liabilities	(53,979)	(106,051)	(71)	(1,132)	(54,050)	(107,183)
Total	\$ (53,979)	\$ (106,051)	\$(814)	\$ (3,045)	\$ (54,793)	\$ (109,096)

The current and noncurrent liabilities are presented in other accrued liabilities and other noncurrent liabilities, respectively, in the consolidated balance sheets.

The amounts recognized in accumulated other comprehensive income (loss), net of deferred taxes, as of December 31, 2013 and December 31, 2012 consists of:

	Pension Benefits		Other Benefits		Total		
	Decem	December 31,		ember 31,	Decem	ber 31,	
	2013	2012	2013	2012	2013	2012	
			(Amount	s in thousands)		<u> </u>	
Net actuarial gain (loss)	\$ (79,959)	\$ (113,697)	\$ 50	\$ 2,589	\$ (79,909)	\$ (111,108)	
Prior service credit	16,092	17,009	55	7,941	16,147	24,950	
Accumulated other comprehensive income (loss)	\$ (63,867)	\$ (96,688)	\$105	\$ 10,530	\$ (63,762)	\$ (86,158)	

The discount rate used in the measurement of our benefit obligations as of December 31, 2013 and December 31, 2012 is as follows:

		Pension Benefits		enefits
	Decemb	December 31,		er 31,
	2013	2012	2013	2012
Weighted-average discount rate	5.10%	4.19%	0.55%	2.07%

Due to the freeze of pension benefit accruals under the LPP as of December 31, 2005, no assumption for future rate of compensation increase is necessary.

The following table provides the components of net periodic benefit costs associated with our pension and other postretirement benefit plans for the years ended December 31, 2013, 2012 and 2011:

	Y	<u>ear Ended December 3</u>	81,
Pension Benefits	2013	2012	2011
	·	(Amounts in thousands))
Interest cost	\$ 17,930	\$ 19,744	\$ 20,447
Expected return on plan assets	(23,635)	(24,323)	(23,820)
Amortization of prior service credit	(1,432)	(1,432)	(1,432)
Amortization of actuarial loss	7,383	4,269	2,195
Net benefit	\$ 246	\$ (1,742)	\$ (2,610)

	,	Year Ended December	31,
Other Benefits	2013	2012	2011
		(Amounts in thousand	s)
Service cost	\$ —	\$ —	\$ 1
Interest cost	42	91	176
Amortization of prior service credit	(12,348)	(11,397)	(11,397)
Amortization of actuarial gain	(3,932)	(1,929)	(745)
Net benefit	\$(16,238)	\$(13,235)	\$(11,965)

Obligations Recognized in		Pension	Benefits			Other	Benefits	
Other Comprehensive Income	Year Ended December 31,				Year Ended	31,		
		2013		2012		2013		2012
				(Amounts i	n thousand	s)		
Net actuarial (gain) loss	\$	(43,787)	\$	42,614	\$	(42)	\$	187
Amortization of actuarial gain (loss)		(7,383)		(4,269)		3,932		1,929
Amortization of prior service credit		1,432		1,432		12,348		11,397
Total recognized in other comprehensive income	\$	(49,738)	\$	39,777	\$	16,238	\$	13,513
Total recognized in net periodic benefit cost and other								
comprehensive income	\$	(49,492)	\$	38,035	\$	_	\$	278

We estimate that \$3 million of prior service credit and actuarial loss for the defined benefit pension plans will be amortized from accumulated other comprehensive income (loss) into net periodic benefit cost in 2014.

Income related to pensions and other postretirement benefits totaled approximately \$16 million for the year ended December 31, 2013, and \$15 million for each of the years ended December 31, 2012 and 2011.

The principal assumptions used in the measurement of our net benefit costs for the three years ended December 31, 2013, 2012 and 2011 are as follows:

	P	Pension Benefits			Other Benefits		
	2013	2012	2011	2013	2012	2011	
Discount rate	4.19%	5.32%	5.88%	1.16%	2.32%	2.69%	
Expected return on plan assets	7.75%	7.75%	7.75%	_		_	

Due to a cap on our retiree medical plan cost, a one-percentage point change in the assumed health care cost trend rates would not have a significant impact on service and interest cost or on our postretirement benefit obligation as of December 31, 2013 and 2012.

Our overall investment strategy for the LPP is to provide and maintain sufficient assets to meet pension obligations both as an ongoing business, as well as in the event of termination, at the lowest cost consistent with prudent investment management, actuarial circumstances, and economic risk, while minimizing the earnings impact. Diversification is provided by using an asset allocation primarily between equity and debt securities in proportions expected to provide opportunities for reasonable long-term returns with acceptable levels of investment risk. Fair values of the applicable assets are determined as follows:

Mutual Fund—The fair value of our mutual funds are estimated by using market quotes as of the last day of the period.

Common Collective Trusts—The fair value of our common collective trusts are estimated by using market quotes as of the last day of the period, quoted prices for similar securities and quoted prices in non-active markets.

Real Estate—The fair value of our real estate funds are derived from the fair value of the underlying real estate assets held by the funds. These assets are initially valued at cost and are reviewed periodically utilizing available market data to determine if the assets held should be adjusted.

The basis for the selected target asset allocation included consideration of the demographic profile of plan participants, expected future benefit obligations and payments, projected funded status of the plan and other factors. The target allocations for LPP assets are 25% U.S. equities, 25% non-U.S. equities, 43% long duration

fixed income, 5% real estate and 2% cash equivalents. It is recognized that the investment management of the LPP assets has a direct effect on the achievement of its goal. As defined in Note 13, Fair Value Measurements, the following tables present the fair value of the LPP assets as of December 31, 2013 and 2012:

	Fair Value Measurements at December 31, 2013				
	Active Iden	ted Prices in Markets for utical Assets Level 1)	Significant Observable Inputs (Level 2)	Significant Unobservable Inputs (Level 3)	Total
Mutual funds:			(Amounts in the	ousands)	
Foreign large value	\$	42,635	\$ —	\$ —	\$ 42,635
Large blend		43,222	_	_	43,222
Large growth		21,433	_	_	21,433
Money market		6,437	_	_	6,437
Common collective trusts:					
Fixed income securities		_	142,289	_	142,289
Foreign equity securities		_	43,107	_	43,107
U.S. equity securities		_	21,645	_	21,645
Real estate		_	_	21,714	21,714
Total assets at fair value	\$	113,727	\$ 207,041	\$ 21,714	\$342,482

	Fair Value Measurements at December 31, 2012				
	Active Iden	ed Prices in Markets for tical Assets Level 1)	Significant Observable Inputs (Level 2) (Amounts in the	Significant Unobservable Inputs (Level 3)	Total
Mutual funds:			(rimounts in the	Justinus	
Foreign large value	\$	43,183	\$ —	\$ —	\$ 43,183
Large blend		40,944	_	_	40,944
Large growth		20,790	_	_	20,790
Money market		4,474	_	_	4,474
Common collective trusts:					
Fixed income securities		_	142,186	_	142,186
Foreign equity securities		_	43,429	_	43,429
U.S. equity securities		_	20,207	_	20,207
Real estate		<u> </u>		19,488	19,488
Total assets at fair value	\$	109,391	\$ 205,822	\$ 19,488	\$334,701

The following table provides a rollforward of plan assets valued using significant unobservable inputs (level 3), in thousands:

	Real Estate
Beginning balance at December 31, 2011	\$ 17,755
Contributions	265
Net distributions	(265)
Advisory fee	(200)
Net investment income	961
Change in unrealized gain (loss)	936
Net realized gain (loss)	36
Ending balance at December 31, 2012	19,488
Contributions	282
Net distributions	(282)
Advisory fee	(220)
Net investment income	1,045
Change in unrealized gain (loss)	1,382
Net realized gain (loss)	19
Ending balance at December 31, 2013	\$ 21,714

We contributed \$3 million, \$20 million and \$9 million to fund the LPP during the years ended December 31, 2013, 2012 and 2011, respectively. Annual contributions to our defined benefit pension plans in the United States and Canada are based on several factors that may vary from year to year. Our funding practice with respect to the LPP is to contribute the minimum required contribution as defined by law while also maintaining an 80% funded status as defined by the Pension Protection Act of 2006. Thus, past contributions are not always indicative of future contributions. Based on current assumptions, we expect to make \$11 million in contributions to our defined benefit pension plans in 2014.

The expected long-term rate of return on plan assets for each measurement date was selected after giving consideration to historical returns on plan assets, assessments of expected long-term inflation and market returns for each asset class and the target asset allocation strategy. We do not anticipate the return of any plan assets to us in 2014.

We expect to make the following estimated future benefit payments under the plans as follows (in thousands):

	Pension	Othe	r Benefits
2014	\$ 25,000	\$	1,000
2015	26,000		_
2016	27,000		_
2017	27,000		_
2018	28,000		_
2019-2023	147.000		_

10. Income Taxes

The components of pre-tax income, generally based on the jurisdiction of the legal entity, were as follows:

		Year Ended December 31,			
	2013	2013 2012			
		(Amounts in thousands)			
Components of pre-tax income					
Domestic	\$(185,391)	\$(1,077,917)	\$(42,530)		
Foreign	80,907	261,120	21,042		
	\$(104,484)	\$ (816,797)	\$(21,488)		

The Company's domestic pre-tax loss of \$1,078 million in 2012 was due to the pre-tax impact of the litigation settlement with AMR (see Note 20, Commitments and Contingencies), impairment charges (see Note 7, Goodwill and Intangible Assets) and the write-off of intercompany debt. The Company's foreign pre-tax income of \$261 million in 2012 was driven by the pre-tax impact of cancellation of intercompany debt income, partially offset by impairment charges.

The provision for income taxes relating to continuing operations consists of the following:

2012		
2013	2012	2011
(Amoun	ts in thousands)	
19,822 \$	7,383	\$ 1,812
10,902	6,757	2,772
19,937	23,062	18,813
50,661	37,202	23,397
52,557)	(224,424)	30,780
(2,772)	(10,364)	889
639	2,515	2,740
64,690)	(232,273)	34,409
14,029) \$	(195,071)	\$57,806
1	(Amount) 19,822 \$ 10,902 19,937 50,661 62,557) (2,772) 639 64,690)	(Amounts in thousands) 19,822 \$ 7,383 10,902 6,757 19,937 23,062 50,661 37,202 52,557) (224,424) (2,772) (10,364) 639 2,515 54,690) (232,273)

The provision for income taxes relating to continuing operations differs from amounts computed at the statutory federal income tax rate as follows:

	Year Ended December 31,		
	2013	2012	2011
	(1	Amounts in thousands)	
Income tax provision at statutory federal income tax rate	\$(36,569)	\$(285,879)	\$ (7,521)
State income taxes, net of federal benefit	5,340	(246)	2,445
Impact of non U.S. taxing jurisdictions, net	5,565	(119)	(2,690)
Goodwill impairment	33,454	28,630	64,203
Impact of sale of business	(11,798)	(15,209)	_
Write off of Intercompany Debt	_	(16,315)	_
Tax loss attributable to non controlling interest	_	19,694	2,570
Excise tax penalties	4,333		_
Valuation allowance	(16,010)	72,261	_
Other, net	1,656	2,112	(1,201)
Total (benefit) provision for income taxes	\$(14,029)	\$(195,071)	\$57,806

The components of our deferred tax assets and liabilities are presented in the table below. Certain deferred tax balances as of December 31, 2012 have been revised to reflect actual amounts included in our return; such revisions were not material.

	As of Dec	As of December 31,		
	2013	2012		
	(Amounts in	n thousands)		
Deferred tax assets:				
Accrued expenses	\$ 34,686	\$ 97,743		
Employee benefits other than pension	23,932	10,496		
Deferred revenue	67,601	69,991		
Pension obligations	18,613	39,720		
Tax loss carryforwards	376,427	714,175		
Non U.S. operations	33,315	10,236		
Unrealized gains and losses	(6,794)	8,408		
Incentive consideration	(1,101)	(791)		
Tax credit carryforwards	29,312	8,341		
TVL Common suspended loss	24,718	24,400		
Other	14,531	15,277		
Total deferred tax assets	615,240	997,996		
Deferred tax liabilities:				
Depreciation and amortization	(7,844)	(4,901)		
Software developed for internal use	(190,362)	(149,242)		
Intangible assets	(89,895)	(119,585)		
Write off of Intercompany Debt	<u> </u>	(410,289)		
Currency translation adjustment	(8,085)	(9,243)		
Total deferred tax liabilities	(296,186)	(693,260)		
Valuation allowance	(253,082)	(282,091)		
Net deferred tax asset	\$ 65,972	\$ 22,645		

We pay United States ("U.S.") income taxes on the earnings of non-U.S. subsidiaries unless the subsidiaries' earnings are considered permanently reinvested outside the United States. To the extent that the non-U.S. earnings previously treated as permanently reinvested are repatriated, the related U.S. tax liability may be reduced by any non-U.S. income taxes paid on these earnings. As of December 31, 2013, no provision has been made for the United States federal and state income taxes on certain outside basis differences, which primarily relate to accumulated un-repatriated foreign earnings of approximately \$157 million. It is not practical to estimate the unrecognized deferred tax liability for these earnings, as this liability is dependent upon future tax planning strategies.

As of December 31, 2013, we had U.S. federal net operating loss carryforwards ("NOLs") of approximately \$632 million, which will expire between 2021 and 2032 and research tax credit carryforwards of approximately \$15 million, which will expire between 2019 and 2032. Additionally, we have a \$20 million Alternative Minimum Tax ("AMT") credit carry forward that does not expire. Approximately \$17 million of NOLs and \$1 million of research tax credit carryforwards are subject to an annual limitation on their ability to be utilized under Section 382 of the Code. We fully expect that Section 382 will not limit our ability to fully realize the benefit. We had \$167 million of deferred tax assets for NOL carryforwards related to certain non-U.S. taxing jurisdictions that are primarily from countries with indefinite carryforward periods.

We regularly review our deferred tax assets for recoverability and a valuation allowance is provided when it is more likely than not that some portion or all of a deferred tax asset will not be realized. The ultimate realization of deferred tax assets is dependent upon future taxable income during the periods in which those

temporary differences become deductible. In assessing the need for a valuation allowance for our deferred tax assets, we considered all available positive and negative evidence, including our ability to carry back operating losses to prior periods, the reversal of deferred tax liabilities, tax planning strategies and projected future taxable income. In assessing the need for a valuation allowance against our U.S. deferred tax assets, we also gave specific consideration to goodwill and intangible impairment charges recorded in the last three years (see Note 7, Goodwill and Intangible Assets) and the charges for the settlement of the litigation with AMR (see Note 20, Commitments and Contingencies). Considering these factors, we established a valuation allowance of approximately \$86 million against our U.S. deferred tax assets as of December 31, 2013. In addition, we have an allowance on the U.S. deferred tax assets of TVL Common, Inc. that was merged into our capital structure on December 31, 2012 of \$5 million at December 31, 2013 on the non-U.S. deferred tax assets of our lastminute.com subsidiaries of \$163 million and \$177 million as of December 31, 2013 and 2012, respectively. We reassess these assumptions regularly which could cause an increase or decrease to the valuation allowance resulting in an increase or decrease in the effective tax rate, and could materially impact our results of operations.

It is our policy to recognize penalties and interest accrued related to income taxes as a component of the provision (benefit) for income taxes. During the years ended December 31, 2013 and 2011, we recognized an expense of \$1 million and a benefit of \$1 million, respectively. During the year ended December 31, 2012, amounts recognized for penalties and interest were not material to our results of operations. As of December 31, 2013 and 2012, we had cumulative accrued interest and penalties of approximately \$5 million and \$1 million, respectively.

A reconciliation of the beginning and ending amount of unrecognized tax benefits, excluding interest and penalties, is as follows:

	Year Ended December 31,		
	2013	2012	2011
		(Amounts in thousands)	
Balance at beginning of year	\$54,016	\$39,080	\$38,072
Additions for tax positions taken in the current year	10,874	16,367	3,016
Additions for tax positions of prior years	5,572	3,584	1,050
Reductions for tax positions of prior years	(196)	(3,113)	(1,691)
Reductions for tax positions of expired statute of limitations	(3,573)	(1,902)	(1,367)
Settlements	(5,452)		
Balance at end of year	\$61,241	\$54,016	\$39,080

As of December 31, 2013, 2012 and 2011, the amount of unrecognized tax benefits that, if recognized, would impact the effective tax rate was \$58 million, \$54 million and \$39 million, respectively.

We are subject to U.S. federal income tax as well as income tax of multiple state, local, and non-U.S. jurisdictions. In the normal course of business, we are subject to examination by taxing authorities throughout the world. In February of 2014, the Internal Revenue Service notified us that they would soon begin examination of our federal income tax returns for the 2011 and 2012 tax years. We do not expect that the results of this examination will have a material effect on our financial condition or results of operations. The U.S. federal statute of limitations is closed for years prior to 2007. With few exceptions, we are no longer subject to state, local, or non-U.S. tax examinations by tax authorities for years prior to 2008.

The Company believes that it is reasonably possible that \$9 million in unrecognized tax benefits may be resolved in the next twelve months.

11. Debt

The following table sets forth our outstanding debt:

			December 31,	
	Rate	Maturity	2013	2012
Senior secured credit facilities:			(Amounts in	thousands)
Term Loan B	L+4.00%	February 2019	\$ 1,747,378	\$ —
Incremental term loan facility	L+3.50%	February 2019	349,125	_
Term Loan C	L+3.00%	December 2017	360,477	_
Revolving credit facility	L+3.75%	February 2018	_	_
Initial term loan facility	L+2.00%	September 2014	_	238,335
First extended term loan facility	L+5.75%	September 2017	_	1,162,622
Second extended term loan facility	L+5.75%	December 2017	_	401,515
Incremental term loan facility	L+6.00%	December 2017	_	370,536
Senior unsecured notes due 2016	8.350%	March 2016	389,321	385,099
Senior secured notes due 2019	8.500%	May 2019	799,823	801,712
Mortgage facility	5.800%	March 2017	83,541	84,340
Total debt			\$ 3,729,665	\$ 3,444,159
Current portion of debt			86,117	23,232
Long-term debt			3,643,548	3,420,927
Total debt			\$ 3,729,665	\$ 3,444,159

Amended and Restated Senior Secured Credit Facilities

On February 19, 2013, Sabre GLBL Inc. amended and restated the previous credit agreement with a new agreement (the "Amended and Restated Credit Agreement"). The new agreement replaced (i) the existing initial term loans with new classes of term loans of \$1,775 million (the "Term Loan B") and \$425 million (the "Term Loan C") and (ii) the existing revolver with a new revolver of \$352 million (the "Revolver"). We used \$14 million of term loan proceeds and \$2 million of cash on hand to pay debt issuance and third-party debt modification costs resulting from this transaction.

The Amended and Restated Credit Agreement includes provisions that require us to pay a 1% fee (the "Repricing Premium") to the respective lenders if we pay off or refinance all or a portion of the Term Loan B within one year —and the Term Loan C within six months— of February 19, 2013. This Repricing Premium is applicable only to the portion paid off or refinanced and does not apply to the scheduled quarterly amortization payments.

On September 30, 2013, we entered into an agreement for an incremental term loan facility to Term Loan B (the "Incremental Term Loan Facility"), having a face value of \$350 million and providing total net proceeds of \$350 million. We have used a portion, and intend to use the remainder, of the proceeds of the Incremental Term Loan Facility for working capital and one-time costs associated with the Expedia SMA and sale of TPN, including the payment of travel suppliers for travel consumed that originated on our technology platforms, and for general corporate purposes. The Incremental Term Loan Facility matures on February 19, 2019 and includes a 1% Repricing Premium if we pay off or refinance all or a portion of the loan with incurrence of long term bank debt before February 19, 2014. This loan currently bears interest at a rate equal to the LIBOR rate, subject to a 1.00% floor, plus 3.50% per annum. It includes a provision for increases in interest rates to maintain a difference of not more than 50 basis points relative to future term loan extensions or refinancing of amounts under the Amended and Restated Credit Agreement.

Sabre GLBL Inc.'s obligations under the Amended and Restated Credit Agreement are guaranteed by Sabre Holdings and each of Sabre GLBL Inc.'s wholly-owned material domestic subsidiaries, except unrestricted subsidiaries. We refer to these guarantors together with Sabre GLBL Inc., as the Loan Parties. The Amended and Restated Credit Agreement is secured by (i) a first priority security interest on the equity interests in Sabre GLBL Inc. and each other Loan Party that is a direct subsidiary of Sabre GLBL Inc. or another Loan Party, (ii) 65% of the issued and outstanding voting (and 100% of the non-voting) equity interests of each wholly-owned material foreign subsidiary of Sabre GLBL Inc. that is a direct subsidiary of Sabre GLBL Inc. or another Loan Party, and (iii) a blanket lien on substantially all of the tangible and intangible assets of the Loan Parties.

Under the Amended and Restated Credit Agreement, the loan parties are subject to certain customary non-financial covenants, as well as a maximum Senior Secured Leverage Ratio, which applies if our Revolver utilization exceeds certain thresholds and is calculated as Senior Secured Debt (net of cash) to EBITDA, as defined by the agreement. This ratio was 5.5 to 1.0 for 2013 and is 5.0 to 1.0 for 2014. The definition of EBITDA is based on a trailing twelve months EBITDA adjusted for certain items including non-recurring expenses and the pro forma impact of cost saving initiatives. As of December 31, 2013, we are in compliance with all covenants under the Amended and Restated Agreement.

As of December 31, 2013 and 2012, we had no outstanding balance on the revolving credit facilities. As of December 31, 2013, we had outstanding letters of credit totaling \$67 million, of which \$66 million reduces our overall credit capacity under the Revolver and \$1 million is collateralized with restricted cash. As of December 31, 2012, we had outstanding letters of credit totaling \$114 million of which \$112 million reduces our overall credit capacity under the revolver and \$2 million is collateralized with restricted cash.

Principal Payments

Term Loan B and the Incremental Term Loan Facility mature on February 19, 2019, and require principal payments in equal quarterly installments of 0.25%. Term Loan C matures on December 31, 2017 and requires principal payments in equal quarterly installments of 3.75% in 2014, increasing to 4.375%, 5.625% and 7.5% in 2015, 2016 and 2017, respectively. The Revolver matures on February 19, 2018. For the year ended December 31, 2013, we made \$82 million of scheduled quarterly principal payments. We are scheduled to make \$85 million in principal payments over the next twelve months.

We are also required to pay down the term loans by an amount equal to 50% of excess cash flow, as determined by leverage ratios in our Amended and Restated Credit Agreement, each fiscal year end after our annual consolidated financial statements are delivered. This percentage requirement may decrease or be eliminated if certain leverage ratios are achieved. As a result of the Amended and Restated Credit Agreement, no excess cash flow payment was required in 2013 with respect to our results for the year ended December 31, 2012. Additionally, based on our results for the year ended December 31, 2013, we are not required to make an excess cash flow payment in 2014. In the event of certain asset sales or borrowings, the Amended and Restated Credit Agreement requires that we pay down the term loan with the resulting proceeds. Subject to the Repricing Premium discussed above, we may repay the indebtedness at any time prior to the maturity dates without penalty.

Interest

Through February 27, 2012 our initial term loan facility bore interest at London Interbank Offered Rate ("LIBOR") plus an applicable margin of 2%. After this date and until February 18, 2013, the applicable margin on the first extended portion of our initial term loan facility increased to 5.75% in connection with an amendment and restatement of our previous credit agreement completed on February 28, 2012. On May 9, 2012, we amended and restated the previous credit agreement for a second extended portion of our initial term loan facility to increase the applicable margin on those borrowings to 5.75% which we retained until February 18, 2013. The \$371 million of our incremental term loan entered into on August 15, 2012 bore interest at a rate equal to LIBOR, subject to a 1.25% floor, plus 6.00% per annum. The remaining \$238 million of our initial term loan

facility outstanding at December 31, 2012 continued with a 2.00% applicable margin until February 18, 2013. We elected the one-month LIBOR as the floating interest rate on all \$2,173 million of our initial term loan facility outstanding at December 31, 2012, and interest payments were due on the last day of each month. Interest on the outstanding loan was subject to interest rate swaps in a cash flow hedging relationship (see Note 12, Derivatives).

Beginning February 19, 2013, borrowings under the term loan agreement bear interest at a rate equal to either, at our option: (i) the Eurocurrency rate plus an applicable margin for Eurocurrency borrowings as set forth below, or (ii) a base rate determined by the highest of (1) the prime rate of Bank of America, (2) the federal funds effective rate plus 1/2% or (3) a LIBOR rate plus 1.00%, plus an applicable margin for base rate borrowings as set forth below. The Eurocurrency rate is based on LIBOR for all U.S. dollar borrowings and has a floor.

	Eurocurrency bor	Eurocurrency borrowings		Base rate borrowings	
	Applicable Margin	Floor	Applicable Margin	Floor	
Term Loan B	4.00%	1.25%	3.00%	2.25%	
Incremental term loan facility	3.50%	1.00%	2.50%	2.00%	
Term Loan C	3.00%	1.00%	2.00%	2.00%	
Revolving credit facility	3.75%	N/A	2.75%	N/A	

Applicable margins step down by 50 basis points for any quarter if the Senior Secured Leverage Ratio is less than or equal to 3.0 to 1.0. Applicable margins increase to maintain a difference of not more than 50 basis points relative to future term loan extensions or refinancings. In addition, we are required to pay a quarterly commitment fee of 0.375% per annum for unused revolving commitments. The commitment fee may increase to 0.500% per annum if the Senior Secured Leverage Ratio is greater than 4.0 to 1.0.

We have elected the three-month LIBOR as the floating interest rate on all \$2,457 million of our outstanding term loans. As of December 31, 2013, the interest rate on these borrowings is 5.25% including an applicable margin of 4.00% for \$1,747 million; 4.50% including an applicable margin of 3.50% for \$349 million; and 4.00% including an applicable margin of 3.00% for \$360 million of our outstanding term loans. Interest payments are due on the last day of each quarter. Interest on a portion of the outstanding loan is hedged with interest rate swaps (see Note 12, Derivatives).

In 2013, we incurred costs totaling \$19 million associated with the Amended and Restated Credit Agreement and the Incremental Term Loan Facility of which \$14 million was charged to interest expense during the year ended December 31, 2013 and \$5 million was capitalized as debt issuance costs. We also recognized a loss on extinguishment of debt of \$12 million as a result of the Amended and Restated Credit Agreement. In 2012, we incurred costs totaling \$38 million associated with the amendment and extension of certain facilities under our previous credit agreement of which \$8 million was charged to interest expense during the year ended December 31, 2012 and \$30 million was capitalized as debt issuance costs. In addition, as a result of prepayments under our previous credit agreement, we recognized a charge of \$10 million to interest expense related to accelerated amortization of debt issuance costs during the year ended December 31, 2012. As of December 31, 2013, we had \$31 million of unamortized debt issuance costs included in other assets in our consolidated balance sheet associated with all debt transactions under the Amended and Restated Credit Agreement and the previous credit agreement. These costs are being amortized to interest expense over the maturity period of the Amended and Restated Credit Agreement.

Our effective interest rates for the years ended December 31, 2013, 2012 and 2011, inclusive of the accelerated amortization described above, are as follows:

	Tear Ended December 31,		
	2013	2012	2011
Including the impact of interest rate swaps	6.86%	6.53%	4.31%
Excluding the impact of interest rate swaps	6.21%	5.65%	2.72%

Vear Ended December 31

On February 20, 2014, we modified our Amended and Restated Credit Agreement to reduce Term Loan B's applicable margin for both Eurocurrency and Base rate borrowings, including the related floors. The modification also provides for an incremental revolving commitment of \$53 million due February 19, 2019 and extends the maturity date of \$317 million of the Revolver to the same date with a provision for earlier maturity on November 19, 2018 if certain conditions are met. See Note 22, Subsequent Events.

Publicly Issued Senior Unsecured Notes

In March 2006, Sabre Holdings issued \$400 million in 2016 Notes, bearing interest at a rate of 6.35% and maturing March 15, 2016, in an underwritten public offering resulting in net cash proceeds after expenses of approximately \$397 million. The 2016 Notes include certain non-financial covenants, including restrictions on incurring certain types of debt or entering into certain sale and leaseback transactions. We used all of the net proceeds plus available cash and cash equivalents and marketable securities to prepay \$400 million of a bridge facility used to finance the acquisition of our subsidiary lastminute.com. Under the terms of the 2016 Notes, we paid \$29 million in interest charges in 2007 and are obligated to pay \$34 million per year afterwards until 2016. Interest payments are due in March and September each year. The interest rate payable on the 2016 Notes increased to 8.35% effective March 16, 2007 due to a credit rating decline resulting from the acquisition of Sabre Holdings. As of December 31, 2013, we are in compliance with all covenants under the indenture for the 2016 Notes.

In August 2001, Sabre Holdings issued \$400 million in 2011 Notes, bearing interest at a rate of 7.35% and maturing August 1, 2011, in an underwritten public offering resulting in net cash proceeds to us of approximately \$397 million. The interest payments were due in February and August each year. The 2011 Notes included certain non-financial covenants, including restrictions on incurring certain types of debt or entering into certain sale and leaseback transactions. In April 2009, we reduced our debt obligations by \$76 million for the 2011 Notes. During the quarter ended September 30, 2011, we paid down the remaining \$324 million of principal and \$12 million of accrued interest on our unsecured notes which matured on August 1, 2011.

On March 30, 2007, in connection with the acquisition of Sabre Holdings by Sabre Corporation, Sabre Holdings filed Form 15 with the Securities and Exchange Commission and terminated its reporting obligations with respect to its common stock, the 2011 Notes and the 2016 Notes under the Securities Exchange Act of 1934, as amended. In connection with the acquisition of Sabre Holdings, we also amended and restated the guarantee by Sabre GLBL of the 2011 Notes and the 2016 Notes in response to a request from the rating agencies so that the 2011 Notes and the 2016 Notes would not be structurally subordinated to Sabre GLBL's obligations under its senior secured credit facilities. Sabre Corporation has not assumed this guarantee and is not otherwise guaranteeing the 2011 Notes, which have since been repaid, or the 2016 Notes.

Senior Secured Notes

On May 9 and September 20, 2012, Sabre GLBL Inc. issued a total of \$800 million in senior secured notes (\$400 million each) bearing interest at a rate of 8.50% and maturing on May 15, 2019, pursuant to Rule 144A under the Securities Act of 1933, as amended, ("Securities Act"), resulting in net proceeds of approximately \$796 million after capitalized expenses of \$5 million. The May 9 and September 20, 2012 offerings (collectively "2019 Notes") include certain non-financial covenants, including restrictions on incurring certain types of indebtedness, creation of liens on certain assets, making of certain investments, and payment of dividends. These covenants are similar in nature to those existing on the senior secured credit facilities. The 2019 Notes have not and will not be registered under the Securities Act. We used \$679 million of the net proceeds to pay off certain lenders under our previous senior secured credit facilities, and retained the remainder for general corporate purposes. A portion of the retained funds was subsequently used for funding the acquisition of PRISM (See Note 3, Acquisitions).

Interest is calculated from the date of the original issuance, or May 9, 2012, on the 2019 Notes. We are obligated to pay \$68 million in interest per year until 2019. Payments are due in May and November each year. Additionally, capitalized costs related to these transactions are being amortized to interest expense over the 2019 Notes maturity period.

The indenture to the senior secured notes allows the Company, at its option, to redeem up to 40% of the principal amount of the notes outstanding in the event of an equity offering, such as an initial public offering, until May 15, 2015. The contingent call option is at a price of 108.50%, plus accrued and unpaid interest, if any, to the date of redemption. In order to exercise the contingent call option, at least 50% of the aggregate principal originally issued must remain outstanding after the option is exercised, and the redemption must occur within 120 days of the equity offering closing date. The fair value of the contingent call option that met the definition of an embedded derivative was a gain of \$2 million at December 31, 2013, and was not material as of December 31, 2012. The call option is recorded as a component of long term debt, with an offsetting unrealized gain in other, net. See Note 12, Derivatives and Note 13, Fair Value Measurements.

Mortgage Facility

On March 29, 2007, we purchased the buildings, land and furniture and fixtures located at our headquarter facilities in Southlake, Texas, which were previously financed under a capital lease facility. The total purchase price of the assets was \$104 million. The purchase was financed through \$85 million raised by a mortgage facility that we entered into and \$19 million from cash on hand. The \$85 million mortgage facility carries an interest rate of 5.8% and is secured by the headquarters building which had a net book value of \$83 million as of December 31, 2013. Payments made through March 1, 2012 were applied to accrued interest only. Subsequent to that date, payments are also applied to the principal balance of the facility. Payments are due on the first business day of each month. The facility matures on March 1, 2017 and all unpaid principal will be due at that time. As of December 31, 2013 we are in compliance with all covenants set forth in the facility agreement.

Note Payable to a Joint Venture Partner

On March 31, 2002 we entered into a promissory note with one of our joint venture partners. The note carried an interest rate of 8.0% and matured on March 31, 2012, having a zero balance as of December 31, 2013 and 2012.

12. Derivatives

Hedging Objectives—We are exposed to certain risks relating to ongoing business operations. The primary risks managed by using derivative instruments are foreign currency exchange rate risk and interest rate risk. Forward contracts on various foreign currencies are entered into to manage the foreign currency exchange rate risk on operational exposure denominated in foreign currencies. Interest rate swaps are entered into to manage interest rate risk associated with our floating-rate borrowings. In accordance with authoritative guidance on accounting for derivatives and hedging, we designate foreign currency forward contracts as cash flow hedges on operational exposure and interest rate swaps as cash flow hedges of floating-rate borrowings.

Cash Flow Hedging Strategy—For derivative instruments that are designated and qualify as cash flow hedges, the effective portion of the gain or loss on the derivative instrument is reported as a component of other comprehensive income (loss) and reclassified into earnings in the same line item associated with the forecasted transaction and in the same period or periods during which the hedged transaction affects earnings. The remaining gain or loss on the derivative instrument in excess of the cumulative change in the present value of future cash flows of the hedged item, if any (ineffective portion) or hedge components excluded from the assessment of effectiveness, are recognized in the consolidated statements of operations during the current period.

To protect against the reduction in value of forecasted foreign currency cash flows resulting from export sales over the next year, we have instituted a foreign currency cash flow hedging program. We hedge portions of our expenses denominated in foreign currencies with forward contracts. When the dollar strengthens significantly against the foreign currencies, the decline in present value of future foreign currency revenue is offset by gains in the fair value of the forward contracts designated as hedges. Conversely, when the dollar weakens, the increase in the present value of future foreign currency cash flows is offset by losses in the fair value of the forward contracts.

We have entered into interest rate swap agreements to manage interest rate risk exposure. The interest rate swap agreements utilized effectively modify our exposure to interest rate risk by converting floating-rate debt to a fixed rate basis, thus reducing the impact of interest rate changes on future interest expense and net earnings. These agreements involve the receipt of floating rate amounts in exchange for fixed rate interest payments over the life of the agreements without an exchange of the underlying principal amount.

Our interest rate swaps are not designated in a cash flow hedging relationship because we no longer qualified for hedge accounting treatment following the amendment and restatement of our Senior Secured Credit Facility in February of 2013 (see Note 11, Debt). Derivatives not designated as hedging instruments are carried at fair value with changes in fair value reflected in the consolidated statement of operations.

Forward Contracts—In order to hedge our operational exposure to foreign currency movements, we are a party to certain foreign currency forward contracts that extend until December 1, 2014. We have designated these instruments as cash flow hedges. No hedging ineffectiveness was recorded in earnings relating to the forwards during the years ended December 31, 2013, 2012, or 2011. As the outstanding contracts settle, it is estimated that \$5 million in gains will be reclassified from other comprehensive income (loss) to earnings. We have also entered into short-term forward contracts to hedge a portion of our foreign currency exposure related to travel supplier liability payments. As part of our risk management strategy, these derivatives were not designated for hedge accounting at inception; therefore, the change in fair value of these contracts is recorded in our consolidated statements of operations.

As of December 31, 2013 and 2012, we had the following unsettled purchased foreign currency forward contracts that were entered into to hedge our operational exposure to foreign currency movements:

		Foreign	USD	Average Contract
Buy Currency	Sell Currency	Amount	Amount	Rate
	(Amounts in thousands, excluding	average contract rates)		
US Dollar	Australian Dollar	5,625	\$ 5,041	0.8962
Australian Dollar	US Dollar	975	996	1.0215
Euro	US Dollar	12,800	16,624	1.2988
British Pound Sterling	US Dollar	18,450	28,908	1.5668
Indian Rupee	US Dollar	1,174,000	18,593	0.0158
Polish Zloty	US Dollar	170,400	52,748	0.3096

		December 31, 2012 Outstand	ling Notional Amount		
Buy C	urrency	Sell Currency	Foreign Amount	USD Amount	Average Contract Rate
		(Amounts in thousands, excludir	ng average contract rates)		
Australi	an Dollar	US Dollar	4,400	\$ 4,433	1.0074
Eı	iro	US Dollar	20,005	26,168	1.3081
British Pou	ınd Sterling	US Dollar	15,850	25,418	1.6036
Indian	Rupee	US Dollar	1,236,000	21,899	0.0177
Polish	ı Zloty	US Dollar	158,450	48,503	0.3061

Interest Rate Swap Contracts—During April 2007, in connection with our senior secured credit facilities (see Note 11, Debt) with a three-month LIBOR as the floating interest rate, we entered into six interest rate swaps. Under the terms of the swaps, the interest rate payments and receipts are quarterly on the last day of January, April, July and October. The reset dates on the swaps are also the last day of January, April, July and October each year until maturity.

The table below includes the outstanding and matured interest rate swaps relevant to the years ended December 31, 2013, 2012 and 2011:

	Notional Amount	Interest Rate Received	Interest Rate Paid	Effective Date	Maturity Date
Outstanding:	\$ 400 million	1 month LIBOR	2.03%	July 29, 2011	September 30, 2014
	\$ 350 million	1 month LIBOR	2.51%	April 30, 2012	September 30, 2014
	\$ 750 million				
Matured:	\$ 800 million	3 month LIBOR	5.04%	April 30, 2007	April 30, 2012
	\$ 350 million	3 month LIBOR	4.99%	April 30, 2007	April 30, 2011
	\$ 125 million	3 month LIBOR	5.04%	April 30, 2007	April 28, 2011
	\$ 125 million	3 month LIBOR	5.03%	April 30, 2007	April 28, 2011
	\$ 1,400 million				

The objective of the swaps is to hedge the interest payments associated with floating-rate liabilities on the notional amounts of our Senior Secured Debt as summarized above. The effectiveness of the swaps is periodically assessed throughout the life of the swaps using the "hypothetical derivative method." The hypothetical swap has terms that identically match the terms of the floating rate liability, and is therefore presumed to perfectly offset the hedged cash flows. We review the critical terms of the swaps and the hedged instrument quarterly to validate that the terms continue to match and that there has been no deterioration in the creditworthiness of the counterparties. Hedge ineffectiveness is calculated quarterly based upon the excess of the cumulative change in the fair value of the actual swap over the cumulative change in the fair value of the "perfect" hypothetical swap. The amount of ineffectiveness, if any, is recorded in earnings. For the years ended December 31, 2012 and 2011, no hedge ineffectiveness has been incurred.

The estimated fair values of our derivatives designated as hedging instruments as of December 31, 2013 and 2012 are provided below:

Derivative Assets (Liabilities)					
Derivatives designated as			Fair Value a	s of Decemb	er 31,
hedging instruments	Balance Sheet Location		2013		2012
		-	(Amount	s in thousand	ls)
Foreign exchange contracts	Prepaid expenses	\$	5,374	\$	2,568
Interest rate swaps	Other accrued liabilities		_		(15,111)
	Other noncurrent liabilities		_		(10,461)
Total		\$	5,374	\$	(23,004)

The effects of derivative instruments, net of taxes, on other comprehensive income (loss) ("OCI") for the years ended December 31, 2013, 2012 and 2011 are provided below:

		Recognized in OCI on		
	De	Derivative (Effective Portion)		
Derivatives in Cash Flow		Year Ended December 31,		
Hedging Relationships	2013	2012	2011	
		(Amounts in thousan	ds)	
Foreign exchange contracts	\$2,999	\$ 4,593	\$ (577)	
Interest rate swaps		(3,924)	(24,092)	
Total	\$2,999	\$ 669	\$ (24,669)	

Amount of Gain (Loss)

Amount of Gain (Loss) Reclassified

		from Accumulated OCI into		
		I	ncome (Effective Port	tion)
Derivatives in Cash Flow		7	Year Ended December	r 31 ,
Hedging Relationships	Location	2013	2012	2011
	·		(Amounts in thousand	ls)
Foreign exchange contracts	Cost of revenue	\$ 915	\$ (2,890)	\$ 8,508
Interest rate swaps	Interest expense		(15,906)	(29,250)
Total		\$ 915	\$(18,796)	\$(20,742)

As described in Note 11, Debt, on February 19, 2013 we entered into an agreement that amended and restated our existing senior secured credit facilities. As a result, a critical term of the interest rate swap agreements no longer matched the senior secured debt, and we no longer qualified for hedge accounting as of January 1, 2013. For the year ended December 31, 2013, we reclassified \$15 million, or \$9 million, net of tax, from OCI to interest expense related to the derivatives that no longer qualify for hedge accounting. As of December 31, 2013, the estimated fair value of interest rate swaps not designated as hedging instruments was a \$12 million liability and included in other accrued liabilities in our consolidated balance sheet. The accumulated unrealized loss related to these derivatives was \$11 million at December 31, 2013 and will be amortized from other comprehensive income (loss) into interest expense through the maturity date of the respective swap agreements. The adjustment to fair value of these interest rate swap agreements for the year ended December 31, 2013 was not material to our results of operations. We had no other derivatives not designated as hedging instruments as of December 31, 2013 and 2012. See "—Forward Contracts" for additional information on our purpose for entering into derivatives not designated as hedging instruments and our overall risk management strategies.

Embedded Derivative Related to Senior Secured Notes—On May 9, 2012 Sabre GLBL Inc. issued \$400 million in senior secured notes which included a contingent call option to redeem up to 40% of the notes in the event of an equity offering at a rate of 108.50%, until May 15, 2015. This contingent call option is not clearly and closely related to the hybrid indenture and therefore requires separate accounting. We recognized a change in the fair value of the option as a gain of \$2 million in other, net in our results of operations for the year ended December 31, 2013. The change in fair value of the option was not material for the year ended December 31, 2012.

13. Fair Value Measurements

Fair value is defined as the price that would be received to sell an asset or paid to transfer a liability in an orderly transaction between market participants at the measurement date in the principal or most advantageous market for that asset or liability. Guidance on fair value measurements and disclosures establishes a valuation hierarchy for disclosure of inputs used in measuring fair value defined as follows:

Level 1—Inputs are unadjusted quoted prices that are available in active markets for identical assets or liabilities.

Level 2—Inputs include quoted prices for similar assets and liabilities in active markets and quoted prices in non-active markets, inputs other than quoted prices that are observable, and inputs that are not directly observable, but are corroborated by observable market data.

Level 3—Inputs that are unobservable and are supported by little or no market activity and reflect the use of significant management judgment.

A financial asset's or liability's classification within the hierarchy is determined based on the least reliable level of input that is significant to the fair value measurement. In determining fair value, we utilize valuation techniques that maximize the use of observable inputs and minimize the use of unobservable inputs to the extent possible. We also consider the counterparty and our own non-performance risk in our assessment of fair value.

Fair values of applicable assets and liabilities are estimated as follows:

Foreign Currency Forward Contracts—The fair value of the foreign currency forward contracts were estimated based upon pricing models that use inputs derived from or corroborated by observable market data such as currency spot and forward rates.

Interest Rate Swaps—The fair value of our interest rate swaps were estimated using a combined income and market-based valuation methodology based upon credit ratings and forward interest rate yield curves obtained from independent pricing services reflecting broker market quotes.

Contingent Consideration—On August 1, 2012, we acquired all of the outstanding stock and ownership interest of PRISM (see Note 3, Acquisitions). Included in the purchase price is contingent consideration, based on management's best estimate of fair value and future performance results on the acquisition date and is to be paid in 24 months following the acquisition date. Fair value of this payment was estimated considering the timing of the payments and discounted at 4.75%, representing our short-term borrowing rate based on our revolving credit facility at the time of the acquisition. For the year ended December 31, 2013, we recognized \$1 million in expense related to the change in fair value of the contingent consideration. The expense recognized during the year ended December 31, 2012 related to the change in fair value was not material. A 1% increase or decrease in our discount rate will result in a 1.4% change in fair value.

Embedded Derivative—On May 15, 2012, we acquired a contingent call option to redeem a portion of our senior secured notes in the event of an equity offering (see Note 11, Debt). We modeled the fair value of this call option by evaluating the difference in fair value of the hybrid instrument with and without the call option requiring separate accounting. We calculated the fair value using Level 3 unobservable inputs such as management's estimate of the probability of an equity offering, credit spreads and the expected future volatility of interest rates based on historical trends. When other inputs are held constant, the higher our expectation of future interest rate volatility, the lower the fair value of the call option. Changes to the unobservable inputs could result in a significantly higher or lower fair value measurement.

Total

Total derivatives

Assets and Liabilities Measured at Fair Value on a Recurring Basis—The following tables present the fair value of our assets (liabilities) that are required to be measured at fair value on a recurring basis as of December 31, 2013 and 2012:

Fair Value at Reporting Date Using				
Decei	mber 31, 2013	Level 1	Level 2	Level 3
		(Amounts in the	nousands)	
\$	(26,303)	\$ —	\$ —	\$(26,303)
	5,374	_	5,374	_
	(11,533)	_	(11,533)	_
	1,657	<u> </u>		1,657
	(4,502)	_	(6,159)	1,657
\$	(30,805)	\$ <u></u>	\$ (6,159)	\$(24,646)
				
	Fa	air Value at Repor	ting Date Using	
Decei	mber 31, 2012	Level 1	Level 2	Level 3
			nousands)	
\$	(25,193)	\$ —	\$ —	(25,193)
	2,568	_	2,568	_
	(25,572)		(25,572)	
	\$	December 31, 2013 \$ (26,303) \$ 5,374 (11,533) 1,657 (4,502) \$ (30,805) Pecember 31, 2012 \$ (25,193) \$ 2,568	December 31, 2013 Level 1 (Amounts in the state of	December 31, 2013 Level 1 Level 2 (Amounts in thousands)

Assets and Liabilities Measured at Fair Value on a Nonrecurring Basis—Fair values of applicable assets and liabilities which are re-measured on a nonrecurring basis are estimated as follows:

\$

(48, 197)

\$(23,004)

\$(25,193)

Goodwill and Intangible Assets—As described in Note 2, Summary of Significant Accounting Policies, our assessment of non-financial assets that are required to be measured at fair value on a non-recurring basis is performed annually, as of October 1, or more frequently if events and circumstances indicate that impairment may have occurred. As of June 2013, we initiated an impairment analysis on the Travelocity North America and Europe reporting units following the allocation of goodwill to TBiz and Holiday Autos. The fair values of these reporting units' goodwill and intangible assets were estimated using discounted future cash flow projections in 2013, a Level 3 input. Based on the results of the analysis, the goodwill for Travelocity—North America was written down by \$96 million and the goodwill for Travelocity—Europe was written down by \$40 million. As of June 30, 2013, Travelocity had no goodwill remaining. During the three months ended September 30, 2013, we impaired software developed for internal use for Travelocity—Europe by \$2 million. Certain other definite lived intangible assets were impaired by \$1 million to a fair value of zero. Our Travelocity—Europe trade name was not impaired as a result of this assessment. Additionally, we measured the goodwill associated with our remaining operating units: Travel Network, Airline Solutions and Hospitality Solutions, as of October 1, 2013 in connection with the annual impairment tests, which did not lead to an impairment charge in 2013.

In 2012, certain competitors of Travelocity announced plans to move towards offering hotel customers a choice of payment options which could adversely affect margins earned on hotel room sales over time. Travelocity's move to this new revenue model could additionally impact its working capital as it would collect less cash up front, reducing the size of existing supplier liability over time. We also saw continued weakness in

the business performance of Travelocity in the fourth quarter of 2012. We therefore completed multiple impairment analyses of goodwill and long-lived assets in 2012. The fair value of our Travelocity reporting units' goodwill and long lived assets were estimated using discounted future cash flow projections, a Level 3 input. The goodwill for Travelocity—North America was written down by \$58 million to its implied fair value of \$105 million, and long-lived assets, including definite lived intangible assets, software developed for internal use, computer equipment and capitalized implementation costs, were written down by \$281 million to \$87 million. In 2012, the goodwill for Travelocity—Europe was written down by \$70 million to its implied fair value of \$76 million and long lived assets, including definite lived intangible assets, software developed for internal use and computer equipment, were written down by \$154 million to their fair value of \$16 million.

In 2011, goodwill for Travelocity—North America was written down by \$173 million to its implied fair value of \$163 million based on an analysis performed in June 30, 2011 as a result of triggering events that led to an interim assessment. Additionally, we measured the goodwill associated with Travelocity—North America and Europe as of October 1, 2011 in connection with the annual impairment tests we performed on our goodwill. As a result of the annual testing performed, goodwill for our Travelocity—Europe reporting unit was written down by \$12 million to its implied fair value of \$151 million. The fair values of the reporting units' goodwill and long-lived assets were estimated using discounted future cash flow projections in 2011, a Level 3 input.

Litigation Settlement Payable—On October 30, 2012, we reached a settlement agreement with AMR with respect to breach of contract and antitrust claims brought against us in 2011. We denied AMR's allegations and aggressively defended against these claims and pursued our own legal rights as warranted. The settlement liability is considered a multiple-element arrangement and the components included in the settlement have been recorded at fair value. The net charge recorded in 2012 consists of several elements, including cash and future cash to be paid directly to AMR, payment credits to pay for future technology services that we provide (as defined in the agreements), and an estimate of the fair value of other agreements entered into concurrently with the settlement agreement, Level 3 inputs. See Note 20, Commitments and Contingencies—Legal Proceedings for additional information on the litigation charges. As of December 31, 2013 and 2012 the remaining obligations were \$39 million and \$118 million, in litigation settlement liability and related deferred revenue and \$98 million and \$127 million in other noncurrent liabilities, respectively, on our consolidated balance sheets.

Notes Payable—The fair value of our 2016 Notes, 2019 Notes and term loan are determined based on quoted market prices for the identical liability when traded as an asset in an active market, a Level 1 input. The outstanding principal balance of our mortgage facility approximated its fair value as of December 31, 2013 and 2012. The fair values of the mortgage facility were determined based on estimates of current interest rates for similar debt, a Level 2 input.

The following table presents the fair value and carrying value of our 2016 Notes, 2019 Notes and term loans as of December 31, 2013 and 2012:

Financial Instrument	Fair Value at December 31, 2013	Carrying Value at December 31, 2013
\$400 million 2016 notes	\$ 448 million	\$ 389 million
\$800 million 2019 notes	\$ 886 million	\$ 800 million
\$1,775 million Term Loan B	\$1,777 million	\$1,747 million
\$350 million Incremental Term Facility	\$ 349 million	\$ 349 million
\$425 million Term Loan C	\$ 363 million	\$ 360 million
Financial Instrument	Fair Value at December 31, 2012	Carrying Value at December 31, 2012
\$400 million 2016 notes	\$ 429 million	\$ 385 million
\$800 million 2019 notes	\$ 854 million	\$802 million
\$1,802 million Term Loan B	\$1,812 million	\$1,802 million
\$375 million incremental term loan	\$ 380 million	\$ 371 million

14. Comprehensive Income (Loss)

At December 31, 2013 and 2012, the components of accumulated other comprehensive income (loss), net of related deferred income taxes were as follows:

	Decemb	ber 31,
	2013	2012
	(Amounts in	thousands)
Defined benefit pension & other post retirement benefit plans	\$(63,762)	\$(86,158)
Unrealized loss on foreign currency forward contracts and interest rate swaps	(2,684)	(14,222)
Unrealized foreign currency translation gain	15,050	1,934
Other(1)	1,501	2,916
Total accumulated other comprehensive loss, net of tax	\$(49,895)	\$(95,530)

(1) Primarily relates to our share of Abacus' accumulated other comprehensive income. See Note 6, Equity Method Investments.

The change in defined benefit pension and other postretirement benefit plans is net of deferred tax effects of approximately \$12 million, \$19 million, and \$16 million for the years ended December 31, 2013, 2012, and 2011 respectively.

The change in unrealized gain (loss) on foreign currency forward contracts and interest rate swaps is net of deferred tax effects of approximately \$6 million, \$9 million and \$1 million for the years ended December 31, 2013, 2012, and 2011, respectively.

The change in unrealized foreign currency translation gain (loss) is net of deferred tax effects of approximately \$3 million for the year ended December 31, 2013 and \$1 million for each of the years ended December 31, 2012 and 2011.

The tax effects allocated to the other components of accumulated other comprehensive income during the years ended December 31, 2013, 2012, and 2011 were not material.

Reclassification adjustments, net of tax, for (gains) losses included in net income were as follows:

		Year Ended December 31,			
	2013	2013 2012			
		(Amounts in thousa	ands)		
Foreign currency translation(1)	\$ 8,162	\$ 888	\$ —		
Foreign exchange contracts	(915) 2,890	(8,508)		
Interest rate swaps	9,453	15,906	29,250		
Prior service costs and actuarial gains	(5,409	(6,716)	(7,285)		
Total	\$11,291	\$12,968	\$13,457		

¹⁾ Relates to the dispositions of Zuji in 2013 and TravelGuru and Sabre Pacific in 2012. See Note 4, Discontinued Operations and Dispositions.

15. Redeemable Preferred Stock

Our authorized preferred stock consists of 225 million shares with a par value of \$0.01 per share of which 87.5 million shares of preferred stock have been designated as Series A Preferred Stock with a stated value of \$5.7468681218772 per share. As of December 31, 2013, and 2012, there were 87,229,703 preferred shares issued and 87,184,178 preferred shares outstanding, all of which were Series A Preferred Stock.

Voting

Holders of the Series A Preferred Stock have no voting rights except with respect to the creation of any class or series of capital stock having any preference or priority over Series A Preferred Stock or the amendment or repeal of any provision of the constituent documents of the Company that adversely changes the powers, preferences or special rights of the Series A Preferred Stock.

Dividends

Each share of Series A Preferred Stock accumulates dividends at an annual rate of 6%. Accumulated but unpaid dividends totaled \$134 million and \$97 million at December 31, 2013 and 2012, respectively. The Series A Preferred Shares were recorded at fair value at the date of issuance and have been adjusted each period to the current redemption value which includes accumulated but unpaid dividends. On December 31, 2009, we declared and paid a \$90 million in-kind dividend through the conversion of our wholly-owned subsidiary Travelocity.com Inc. into Travelocity.com LLC (see Note 2, Summary of Significant Accounting Policies). No cash dividends have been paid since the inception of the Series A Preferred Shares.

Liquidation

The holders of the Series A Preferred Stock have the right to require us to repurchase their shares in the form of cash in the amount of the stated value per share plus accrued and unpaid dividends upon the occurrence of a liquidation event as described in the Certificate of Correction of the Second Amended and Restated Certificate of Incorporation of Sabre Corporation ("Liquidation Events"). Liquidation Events are: (a) a consolidation or merger in which the Company is not the surviving entity to the extent that holders of common stock of the Company receive cash, indebtedness, or preferred stock of the surviving entity and holders of Series A Preferred Stock do not receive preferred stock of the surviving entity with rights, powers, and preferences equal to or more favorable than those of the Series A Preferred Stock; (b) a disposition of all or substantially all of the assets of the Company; (c) any person or group of persons acquiring beneficial ownership of more than 50% of the total voting power or equity interest in the Company; (d) the first underwritten public offering and sale of the equity securities of the Company for cash; or (e) the 30th anniversary of the date of issuance of the Series A Preferred Stock. At the time of repurchase, the Series A Preferred Stock must be presented in units, each of which is to consist of two restricted shares of currently outstanding common stock and five shares of Series A Preferred Stock. For each unit presented for repurchase, the holders will receive back two unrestricted shares of common stock in addition to the cash in the amount of the stated value per share of Series A Preferred Stock plus accrued and unpaid dividends.

Redemption

The Series A Preferred Stock are redeemable for cash in the amount of the stated value per share plus accrued and unpaid dividends. At our option, we may redeem all or part of the Series A Preferred Stock at any time. The majority holders of the Series A Preferred Stock are TPG and Silver Lake which have the right to elect the board of directors in their capacity as owners. Therefore, the Series A Preferred Shares are also redeemable at the option of the holders of the Preferred Stock. As such, the Series A Preferred Stock is presented outside of permanent equity as temporary equity in our consolidated balance sheet. At the time of redemption, the Series A Preferred Stock must be presented in units, each of which is to consist of two restricted shares of currently outstanding common stock and five shares of Series A Preferred Stock. For each unit presented for redemption, the holders will receive back two unrestricted shares of common stock in addition to the cash in the amount of the stated value per share of Series A Preferred Stock plus accrued and unpaid dividends.

16. Stockholders' Equity

Common Stock—Our authorized common stock consists of 450 million shares with a par value of \$0.01 per share. As of December 31, 2013 and 2012, there were 178,633,408 and 177,911,922 shares issued, respectively,

and 178,491,568 and 177,789,402 shares outstanding, respectively. No dividend or distribution can be declared or paid with respect of the common stock, and we cannot redeem, purchase, acquire, or retire for value the common stock, unless and until the full amount of unpaid dividends accrued on the Series A Preferred Stock has been paid.

17. Options and Other Equity-Based Awards

As of December 31, 2013, our outstanding equity based compensation plans and agreements include:

- · Sovereign Holdings, Inc. Management Equity Incentive Plan
- TVL Common, Inc. Restricted Stock Grant Agreement
- · Travelocity.com LLC Stock Option Grant Agreement
- Sovereign Holdings, Inc. Restricted Stock Grant Agreement
- Sovereign Holdings, Inc. Stock Incentive Plan Stock Settled SARs with Respect to Travelocity Equity
- Sovereign Holdings, Inc. Amended and Restated Stock Incentive Plan for Travelocity's CEO Stock Settled SARs with Respect to Travelocity
 Equity
- Sovereign Holdings, Inc. Restricted Stock Unit Grant Agreement
- Sovereign Holdings, Inc. 2012 Management Equity Incentive Plan

Under these plans, the Company has granted stock options, stock appreciation rights, restricted stock and restricted stock units. Sabre Corporation was formerly Sovereign Holdings, Inc.

Our Plans

Sovereign Holdings, Inc. Management Equity Incentive Plan—Under the Sovereign Holdings, Inc. Management Equity Incentive Plan ("Sovereign MEIP"), adopted June 11, 2007, as amended in April 22, 2010, key employees and, in certain circumstances, the directors, service providers and consultants, of the Company and its affiliates may be granted stock options. Under the Sovereign MEIP:

- the total number of shares of common stock of Sabre Corporation reserved and available for issuance is limited to an aggregate of 22,318,298;
- the exercise price must be at least equal to the fair market value of a share of common stock of Sabre Corporation;
- time-based and performance-based stock options may be granted; time-based stock options generally vest over five years (25% vests after the first anniversary of the grant date, and the remaining 75% vests ratably on a quarterly basis thereafter); performance-based options will vest upon a liquidity event, as determined by the Board, subject to achievement of certain performance measures and events as defined in the Sovereign MEIP; and
- generally, a liquidity event is defined as the occurrence of (i) a transaction or series of transactions that results, directly or indirectly, in the sale, transfer or other disposition of (a) the shares of common stock of Sabre Corporation or TVL Common, Inc. held by TPG or Silver Lake (the "the Majority Stockholder"), or (b) the assets of Sabre Corporation or TVL Common, Inc. or (ii) any other transaction or series of transactions determined by the Board, in its sole discretion, to constitute a liquidity event.

Effective September 14, 2012, all shares available for future grants were transferred to the Sovereign Holdings, Inc. 2012 Management Equity Incentive Plan. Additionally, shares that were covered by prior awards of stock options granted under the Sovereign MEIP that were forfeited or otherwise expire unexercised or

without the issuance of shares of Sabre Corporation common stock are also transferred to the Sovereign Holdings, Inc. 2012 Management Equity Incentive Plan. Therefore, as of December 31, 2013, no shares remained available for future grants under the Sovereign MEIP.

TVL Common, Inc. Restricted Stock Grant Agreement—In 2010, we adopted the TVL Common, Inc. Restricted Stock Grant Agreement ("TVL Common RSA"). Under the TVL Common RSA, any employee who had an outstanding grant of stock options under the Sovereign MEIP as of December 31, 2009 received a grant of restricted shares under the TVL Common RSA. Under the TVL Common RSA:

- the total number of restricted shares of TVL Common, Inc. reserved and available for issuance under the TVL Common RSA is limited to 17,828,085;
- the restricted shares vest on the same terms and conditions as the corresponding grant of stock options under the Sovereign MEIP, subject to the occurrence of a liquidity event (as defined above), or earlier termination of employment and achievement of certain performance measures.

In connection with the dividend of the noncontrolling interest in Travelocity.com LLC (see Note 2, Summary of Significant Accounting Policies) in December 2009, each holder of outstanding time-based and performance-based options under the Sovereign MEIP was granted restricted shares in TVL Common, Inc. in 2010.

Effective December 31, 2012, our majority shareholders approved a merger transaction in which all available and outstanding shares under the TVL Common RSA were cancelled. Therefore, as of December 31, 2012, no shares were outstanding or remained available for future grants under the TVL Common RSA.

Travelocity.com LLC Stock Option Grant Agreement—In 2010, pursuant to the terms of the Travelocity.com LLC limited liability company agreement ("TVL.com LLC Agreement"), we issued stock options using the Travelocity.com LLC Stock Option Grant Agreement ("TVL.com SOA"). Pursuant to the TVL.com LLC Agreement, key employees and, in certain circumstances, the directors, service providers and consultants, of the Company and its affiliates could be granted stock options to purchase common units of Travelocity.com LLC. Under the terms of the TVL.com LLC Agreement, as set forth in the TVL.com SOA:

- the total number of common units of Travelocity.com LLC reserved and available for issuance is limited to an aggregate of 4,286,418;
- the exercise price may not be less than the fair market value of a common unit of Travelocity.com LLC on the grant date;
- the exercise price will increase quarterly at 6.0% per annum until the date of exercise; and
- the options vest over five years (25% vests after the first anniversary of the grant date, the remaining 75% vests ratably on a quarterly basis thereafter).

At December 31, 2013, 2,801,888 options remained available for future grants pursuant to the TVL.com LLC Agreement, using the TVL.com SOA.

Sovereign Holdings, Inc. Restricted Stock Grant Agreement—In 2011, we granted 354,191 shares of Sabre Corporation restricted common stock as an employment inducement award, and not under any equity incentive plan adopted by the Company. The shares of Sabre Corporation restricted common stock vest ratably over three years from the date of grant, one-third on each anniversary of the grant date.

Sovereign Holdings, Inc. Stock Incentive Plan for Travelocity's CEO Stock Settled SARs With Respect to Travelocity Equity; and Sovereign Holdings, Inc. Stock Incentive Plan—Stock Settled SARs with Respect to Travelocity Equity—In 2011, we adopted the Sovereign Holdings, Inc. Stock Incentive Plan—Stock Settled SARs With Respect to Travelocity Equity ("Travelocity Equity 2011") and in 2012, we adopted the Sovereign Holdings, Inc. Stock Incentive Plan—Stock-Settled SARs with Respect to Travelocity

Equity ("Travelocity Equity 2012"). Under the Travelocity Equity 2011 plan, Travelocity's CEO was granted stock-settled SARs relating to Travelocity Holdings, Inc. ("THI") common stock and Travelocity.com LLC common units. Under the Travelocity Equity 2012 plan, key employees and, in certain circumstances, directors, service providers and consultants, of the Company and its affiliates may be granted stock-settled SARs relating to THI common stock and Travelocity.com LLC common units. Under the terms of these plans:

- SARs with respect to THI common stock and Travelocity.com LLC common units (collectively "Tandem SARs") must be exercised in tandem in the same proportion of SARs granted, and may be settled, at our option, in shares of the underlying common stock and common units, interests in Sabre Corporation or any successor to Sabre Corporation, THI or Travelocity.com LLC, or in cash.
- The SARs vest over four years (25% vests after the first anniversary of the grant date, the remaining 75% vests on a quarterly basis thereafter).
- Generally, vested Tandem SARs are only exercisable in connection with a liquidity event and at any time thereafter prior to their expiration.
- Generally, a liquidity event is defined as the occurrence of (i) a transaction or series of transactions that results, directly or indirectly, in the sale, transfer or other disposition of substantially all of the economic interest in Sabre Corporation or THI or any of its subsidiaries held by the Majority Stockholder, (ii) a change in control (as defined in the Travelocity Equity 2011 or Travelocity Equity 2012 plan, respectively), (iii) any other transaction or series of transactions determined by the Board, in its sole discretion, to constitute a liquidity event or (iv) an initial public offering of equity interests in Sabre Corporation or THI or any of its subsidiaries.

In 2012, the Travelocity Equity 2011 plan was amended and any outstanding Tandem SARs were cancelled and a new award of Tandem SARs was issued under the amended plan with an exercise price equal to the fair market value of THI common stock and THI common units on the date of grant. The terms of this amended plan and the vesting schedule of the new award of Tandem SARs were consistent with the original plan and the initial grant of Tandem SARs. The new award of Tandem SARs vests 25% after the first anniversary of the grant date and the remainder vests quarterly thereafter. The grant of tandem SARs is accounted for as a modification and resulted in \$1 million of additional expense for the year ended December 31, 2012.

The total number of SARs reserved and available for issuance under the Travelocity Equity 2012 plan is limited to an aggregate of 16,565,408 shares of THI common stock and 16,565,408 Travelocity.com LLC common units.

At December 31, 2013, a total of 7,505,466 shares of THI common stock and 7,505,466 Travelocity.com LLC common units remained available for future grants under both plans.

Sovereign Holdings, Inc. Restricted Stock Unit Grant Agreement—In 2012, we granted an award of time-based RSUs to the Chief Executive Officer of Travelocity that, due to the nature of these RSUs, are accounted for as liability awards and have an aggregate fixed value of \$3 million using the Sovereign Holdings, Inc. Restricted Stock Unit Grant Agreement (the Sovereign RSU Agreement") and not under any equity incentive plan adopted by the Company. The Sovereign RSU Agreement vests as to certain fixed dollar amounts ratably each six months starting on December 15, 2012 through June 15, 2015 and is settled in shares of Sabre Corporation common stock or the prescribed cash amount. The number of shares of Sabre Corporation common stock to be delivered at each vesting date is determined by dividing these prescribed amounts by the current fair market value of Sabre Corporation common stock on each vesting date, with any residual value to be delivered in cash. As a condition to settlement of the Sovereign RSU Agreement, the Chief Executive Officer of Travelocity would forfeit up to 30% of the shares of THI and common units of Travelocity.com LLC underlying his Tandem SAR award under the Travelocity Equity 2011 plan on certain specified dates.

Sovereign Holdings, Inc. 2012 Management Equity Incentive Plan—Under the Sovereign Holdings, Inc. 2012 Management Equity Incentive Plan ("Sovereign 2012 MEIP"), adopted September 14, 2012, key

employees and, in certain circumstances, the directors, service providers and consultants, of the Company and its affiliates may be granted stock options, restricted shares, RSUs, performance-based awards and other stock-based awards. Under the Sovereign 2012 MEIP:

- the total number of shares of common stock of Sabre Corporation reserved and available for issuance is currently limited to the aggregate of 1,800,000 shares of Sabre Corporation common stock, 2,568,561 shares of Sabre Corporation common stock that were available for issuance under the Sovereign MEIP as of the effective date of the Sovereign 2012 MEIP, 2,160,000 shares were added per the Compensation Committee resolution, and, as of December 31, 2013, 4,150,967 shares that were covered by prior awards of stock options granted under the Sovereign MEIP that were forfeited or otherwise expire unexercised or without the issuance of shares of Sabre Corporation common stock;
- the exercise price of any stock options granted under the Sovereign 2012 MEIP must be at least equal to the fair market value of a share of common stock of Sabre Corporation on the grant date; and
- time-based options typically vest over four or five years (25% vests after the first anniversary of the grant date, the remaining 75% vests ratably on a quarterly basis thereafter); performance-based awards will vest based on achievement of certain performance measures and events as defined in the Sovereign 2012 MEIP and the grant agreement.

At December 31, 2013, 2,384,558 shares remained available for future grants of equity awards under the Sovereign 2012 MEIP.

Grants of Equity-Based Awards

All grants of stock options have an exercise price equal to the estimated fair market value of our common stock on the date of grant. Because we are privately held and there is no public market for our common stock, the fair market value of our common stock is determined utilizing factors such as our actual and projected financial results, valuations of the Company performed by third parties and other information obtained from public, financial and industry sources.

Performance-Based Stock Options—In 2008, we issued performance-based stock options under the Sovereign MEIP. The granted options shall vest and become exercisable upon the occurrence of a liquidity event which triggers certain performance measures. Because the performance condition is contingent on a liquidity event, no expense will be recognized in connection with these options until such an event is probable.

The fair value of the performance-based stock options granted was estimated at the date of grant using the Black-Scholes option pricing model with the following weighted-average assumptions:

	Ended er 31, 2008
Exercise price	\$ 5.00
Average risk-free interest rate	4.15%
Expected life (in years)	6.85
Implied volatility	36.40%
Weighted-average fair value	\$ 1.81

As of December 31, 2013, there was approximately \$2 million unrecognized compensation expense that will be recognized at the time the criteria for recognition are met. Performance-based share activities for the year ended December 31, 2013 were as follows:

Sovereign MEIP Performance-based Stock Options	Options	d-Average ise Price
Outstanding and Nonvested at December 31, 2012	776,037	\$ 5.00
Granted	_	_
Cancelled	_	_
Outstanding and Nonvested at December 31, 2013	776,037	\$ 5.00

Time-Based Equity Awards—We issue, or have issued, time-based equity awards in the form of SARs and stock options under the Sovereign MEIP, TVL.com SOA, Travelocity Equity 2011, Travelocity Equity 2012, and the Sovereign 2012 MEIP. Generally, these awards vest over five years, or immediately upon a liquidity event, and are not exercisable more than ten years after the date of grant.

The fair value of the stock options granted was estimated at the date of grant using the Black-Scholes option pricing model with the following weighted-average assumptions:

		ecember 31, 2013
	Sovereign	1 2012 MEIP
Exercise price	\$	11.91
Average risk-free interest rate		1.53%
Expected life (in years)		6.11
Implied volatility		30.75%
Weighted-average estimated fair value	\$	3.89

		Year Ended December 31, 2012							
	Sovereig	n 2012 MEIP	TVL	.com SOA	Tandem SARs(1)		Sovere	eign MEIP	
Exercise price	\$	9.96	\$	0.12	\$	1.45	\$	8.41	
Average risk-free interest rate		0.93%		1.53%		1.02%		1.41%	
Expected life (in years)		6.44		6.44		6.11		6.44	
Implied volatility		31.42%		45.00%		45.02%		35.45%	
Weighted-average estimated fair value	\$	3.29	\$	0.04	\$	0.64	\$	3.17	

	Year Ended December 31, 2011							
	TVL.com SOA		Tan	dem SARs(1)	Sover	Sovereign MEIP		
Exercise price	\$	0.16	\$	1.74	\$	8.59		
Average risk-free interest rate		2.07%		2.57%		1.88%		
Expected life (in years)		6.44		6.44		6.44		
Implied volatility		42.82%		42.50%		35.90%		
Weighted-average estimated fair value	\$	0.06	\$	0.61	\$	3.36		

⁽¹⁾ Represents the weighted average of Tandem SARs granted under the Travelocity Equity 2011 and Travelocity Equity 2012 plans.

We expensed \$4 million in the year ended December 31, 2013 and \$7 million in each of the years ended December 31, 2012 and 2011 related to time-based stock options. As of December 31, 2013, we have approximately \$21 million in unrecognized compensation expense that will be recognized over a weighted-average period of 2.0 years. Time-based share activities for the year ended December 31, 2013 were as follows:

		overeign MEI Stock Options		Sovereign 2012 MEIP Stock Options		
		Weight	ed-Average		Weight	ed-Average
	Quantity	Exercise Price	Remaining Contractual Term (years)	Quantity	Exercise Price	Remaining Contractual Term (years)
Outstanding at December 31, 2012	17,235,250	\$ 4.84	5.68	1,505,225	\$ 9.96	8.92
Granted	_	_	_	2,910,621	11.91	_
Exercised	(596,285)	4.92	_	_	_	_
Cancelled	(987,896)	5.14	_	(153,500)	10.18	_
Outstanding at December 31, 2013	15,651,069	4.81	4.66	4,262,346	11.29	8.18
Vested and exercisable at December 31, 2013	14,170,926	\$ 4.59	4.63	485,546	\$ 10.98	9.14

		TVL.com SOA Time-based Stock Options			velocity Equity Tandem SARs	
		Weight	ed-Average		Weight	ed-Average
	Quantity	Exercise Price	Remaining Contractual Term (years)	Quantity	Exercise Price	Remaining Contractual Term (years)
Outstanding at December 31, 2012	1,960,231	\$ 0.43	7.59	21,607,122	\$ 1.45	7.38
Cancelled	(475,701)	0.48	_	(3,487,238)	1.45	_
Outstanding at December 31, 2013	1,484,530	0.41	6.66	18,119,884	1.45	6.38
Vested and exercisable at December 31, 2013	1,009,904	\$ 0.52	6.56		\$ —	_

The total intrinsic value of stock options exercised was \$5 million, \$4 million and \$1 million for the years ended December 31, 2013, 2012 and 2011, respectively. As of December 31, 2013, the aggregate intrinsic value for outstanding options under the Sovereign MEIP and Sovereign 2012 MEIP plans totaled \$232 million and \$34 million, respectively; and the aggregate intrinsic value for vested and exercisable options under the Sovereign MEIP and Sovereign 2012 MEIP plans totaled \$213 million and \$4 million, respectively.

In 2013 and in 2012, the Board of Directors approved modifications of Sovereign MEIP stock options held by six employees by extending the exercise period following their termination. This change was accounted for as a modification and resulted in less than \$1 million of stock compensation expense in each of the years ended December 31, 2013 and 2012. There were no modifications during the year ended December 31, 2011.

Restricted Stock—In 2011, we granted restricted shares of Sabre Corporation's common stock which vest ratably over three years. In the event of a dissolution or liquidation of Sabre Corporation, sale of all or substantially all of Sabre Corporation's assets, or merger of Sabre Corporation, the Board may exchange the restricted shares of Sabre Corporation's common stock for restricted shares of common stock in the new or surviving entity or settle in cash.

Restricted stock is measured based on the fair market value of the underlying stock on the date of the grant. Shares of Sabre Corporation common stock are delivered on the vesting dates with the applicable statutory tax withholding requirements to be satisfied per the terms of the Sovereign Holdings, Inc. Restricted Stock Grant Agreement.

For the year ended December 31, 2013, we recorded approximately \$1 million in compensation expense related to the grant of restricted stock. As of December 31, 2013, we have a negligible amount in unrecognized compensation expense that will be recognized over the associated vesting periods.

Restricted stock activities for the year ended December 31, 2013 were as follows:

Sabre Corporation Restricted Stock	Quantity	Fair V	ed-Average Value Per ward
Restricted stock, beginning of year	236,127	\$	8.47
Granted	_		_
Vested	(118,063)		8.47
Restricted stock, end of year	118,064	\$	8.47

Restricted Stock Units—In November 2012, the Board approved a grant of time-based RSUs with an aggregate fixed value of \$3 million. The RSUs are able to be settled at the Board's discretion in shares of our common stock or cash and are accounted for as liability awards. Expense associated with this grant of RSUs is being recognized over the associated vesting period as stock compensation expense. As of December 31, 2013, we have a negligible amount recorded in other noncurrent liabilities on our consolidated balance sheets related to these RSUs.

Our performance-based RSUs vest evenly over a four year period dependent upon certain company-based performance measures being achieved. On the date of grant, we determine the fair value of the performance-based awards, taking into account the probability of achieving the performance measures. Each reporting period, we re-assess the probability assumption and, if there is an adjustment, record the cumulative effect of the adjustment in the current reporting period. For the year ended December 31, 2013 we expensed \$4 million in stock compensation expense related to 1,304,063 performance-based RSUs.

18. Earnings Per Share

The following table reconciles the numerators and denominators used in the computations of basic and diluted earnings per share:

	Year Ended December 31,			
	2013	2011		
	(Amounts in	thousands, except per	share data)	
Net loss from continuing operations	\$ (90,455)	\$ (621,726)	\$ (79,294)	
Net income (loss) attributable to noncontrolling interests	2,863	(59,317)	(36,681)	
Preferred stock dividends	36,704	34,583	32,579	
Net loss from continuing operations available to common shareholders	\$ (130,022)	\$ (596,992)	\$ (75,192)	
Basic and diluted weighted-average number of shares outstanding	178,125	177,206	176,703	
Basic and diluted loss per share available to common shareholders	\$ (0.73)	\$ (3.37)	\$ (0.43)	

Basic earnings per share are based on the weighted average number of common shares outstanding during each period. Diluted earnings per share are based on the weighted average number of common shares outstanding and the effect of all dilutive common stock equivalents during each period. For the years ended December 31, 2013, 2012 and 2011, we had 22 million, 20 million and 21 million common stock equivalents, respectively,

primarily associated with our stock-options. As we recorded net losses for each period presented, all common stock equivalents were excluded from the calculation of diluted earnings per share as its inclusion would have been antidilutive. As a result, basic and diluted earnings per share are equal for each period.

Tandem SARs issued with respect to the Travelocity Equity 2012 plan may be settled in shares of the underlying stock and units, interests in Sabre Corporation or any successor to Sabre Corporation, THI or Travelocity.com LLC, or in cash. If we elect to settle in shares of Sabre Corporation, the quantity issued is based on the intrinsic value of the Tandem SARs at the time of settlement and the fair value of Sabre Corporation shares at the time of settlement. For the years ended December 31, 2013, 2012 and 2011, no shares were issuable under this calculation and therefore there were no common stock equivalents associated with the Tandem SARs.

19. Related Party Transactions

On March 30, 2007, we entered into a Management Services Agreement (the "MSA") with affiliates of TPG and Silver Lake to provide us with management services. Pursuant to the agreement, we are required to pay monitoring fees of \$5 million to \$7 million each year which are dependent on consolidated earnings before interest, taxes, depreciation and amortization for these services. We recognized \$7 million in expense related to the annual monitoring fee for each of the years ended December 31, 2013, 2012 and 2011, respectively, in our consolidated statements of income. Additionally, we reimburse affiliates of TPG and Silver Lake for out-of-pocket expenses incurred by them or their affiliates in connection with services provided pursuant to the MSA. For the year ended December 31, 2013, these expenses were \$1 million. For the years ended December 31, 2012 and 2011, these expenses were not material. In connection with the completion of an offering or sale of the company, we will be required to pay to TPG and Silver Lake, in the aggregate, a \$21 million fee pursuant to the MSA and the MSA will be terminated.

For related party transactions with Abacus, an equity method investment, refer to Note 6, Equity Method Investments.

20. Commitments and Contingencies

Future Minimum Payments under Contractual Obligations

At December 31, 2013, future minimum payments required under the Amended and Restated Credit Agreement, 2016 Notes and 2019 Notes, the mortgage facility, operating lease agreements with terms in excess of one year for facilities, equipment and software licenses and other significant contractual cash obligations were as follows:

	Payments Due by Period							
Contractual Obligations	2014	2015	2016	2017	2018	Thereafter	Total	
		(Amounts in thousands)						
Total debt(1)	\$320,662	\$315,929	\$726,845	\$360,459	\$244,391	\$ 2,855,934	\$ 4,824,220	
Headquarters mortgage(2)	5,984	5,984	5,984	80,895			98,847	
Operating lease obligations(3)	31,450	27,217	23,363	15,435	9,668	25,789	132,922	
IT outsourcing agreement(4)	165,983	156,492	135,307	99,305	_	_	557,087	
Purchase orders(5)	137,456	2,146	1,565	_	_	_	141,167	
Letters of credit(6)	65,238	128	1,621		_	151	67,138	
WNS agreement(7)	23,777	24,910	_	_	_	_	48,687	
Other purchase obligations(8)	39,175	_	_	_	_	_	39,175	
Unrecognized tax benefits(9)							66,620	
Total contractual cash obligations ⁽¹⁰⁾	\$ 789,725	\$532,806	\$894,685	\$556,094	\$254,059	\$ 2,881,874	\$ 5,975,863	

⁽¹⁾ Includes all interest and principal related to the 2016 Notes and 2019 Notes. Also includes all interest and principal related to borrowings under the Amended and Restated Credit Agreement, which will mature in

2017 and 2019 and the Incremental Term Facility, which will mature in 2017. We are required to pay a percentage of the excess cash flow generated each year to our lenders which is not reflected in the table above. Interest on the term loan is based on the LIBOR rate plus a base margin and includes the effect of interest rate swaps. For purposes of this table, we have used projected LIBOR rates for all future periods (see Note 11, Debt).

- (2) Includes all interest and principal related to \$85 million mortgage facility, which matures on March 1, 2017 (see Note 11, Debt).
- (3) We lease approximately two million square feet of office space in 97 locations in 48 countries. Lease payment escalations are based on fixed annual increases, local consumer price index changes or market rental reviews. We have renewal options of various term lengths at 65 locations, and we have no purchase options and no restrictions imposed by our leases concerning dividends or additional debt.
- (4) Represents minimum amounts due to Hewlett-Packard under the terms of an outsourcing agreement through which HP manages a significant portion of our information technology systems.
- (5) Purchase obligations represent an estimate of all open purchase orders and contractual obligations in the ordinary course of business for which we have not received the goods or services as of December 31, 2013. Although open purchase orders are considered enforceable and legally binding, the terms generally allow us the option to cancel, reschedule and adjust our requirements based on our business needs prior to the delivery of goods or performance of services.
- (6) Our letters of credit consist of stand-by letters of credit, underwritten by a group of lenders, which we primarily issue for certain regulatory purposes as well as to certain hotel properties to secure our payment for hotel room transactions. The contractual expiration dates of these letters of credit are shown in the table above. There were no claims made against any stand-by letters of credit during the years ended December 31, 2013, 2012 and 2011.
- (7) Represents expected payments to WNS Global Services, an entity to which we outsource a portion of our Travelocity contact center operations and back-office fulfillment though 2015. The expected payments are based upon current and historical transactions.
- (8) Consists primarily of minimum payments due under various marketing agreements, management services monitoring fees and media strategy, planning and placement agreements.
- (9) Unrecognized tax benefits include associated interest and penalties. The timing of related cash payments for substantially all of these liabilities is inherently uncertain because the ultimate amount and timing of such liabilities is affected by factors which are variable and outside our control.
- (10) Excludes pension obligations; see Note 9, Pension and Other Postretirement Benefit Plans.

The following table presents rent expense for continuing operations for each of the three years ended December 31, 2013, 2012, and 2011:

	•	Year Ended December 31,				
	2013	2013 2012				
		(Amounts in thousands)				
Rent expense	\$40,474	\$36,385	\$39,846			
Less:						
Sublease rent	-	_	(3,574)			
Total rent expense	\$40,474	\$36,385	\$36,272			

Value Added Tax Receivables—We generate Value Added Tax ("VAT") refund claims, recorded as receivables, in multiple jurisdictions through the normal course of our business. Audits related to these claims are in various stages of investigation. If the results of certain audits or litigation were to become unfavorable or if some of the countries owing a VAT refund default on their obligation due to deterioration in their credit, the uncollectible amounts could be material to our results of operations. In previous years, the right to recover certain VAT receivables associated with our European businesses has been questioned by tax authorities. We believe that our claims are valid under applicable law and as such we will continue to pursue collection, possibly through litigation. Other receivables in our consolidated balance sheets include net VAT receivables totaling \$23 million

and \$19 million as of December 31, 2013 and December 31, 2012, respectively. Although we believe these amounts are collectable, several European countries have recently experienced significantly weakening credit which could impact our future collections from these countries. We continue to assess VAT receivables for collectability and may be required to record reserves in the future.

In addition to the normal course of business receivables, substantial sums of VAT are due in respect of cross border supplies of rental cars by Holiday Autos, a discontinued operation (see Note 4, Discontinued Operations and Dispositions), from the period 2004 to 2009. A number of European Community countries challenged these claims and litigation has been ongoing for several years. Due to significant delays and other factors impacting our settlement of these claims, we have recorded an allowance for losses relating to such events in assets of discontinued operations in the consolidated balance sheets. The allowances recorded as of December 31, 2013 and December 31, 2012 were \$4 million and \$37 million, respectively. In December 2013, we received payment of approximately \$12 million in respect to claims from Italy related to Holiday Autos VAT, enabling an equivalent amount of the allowance to be reversed at that time. The Central Economic Administrative Tribunal in Spain ruled in our favor in January 2013 on claims for 2008 and 2009 of \$6 million and in September 2013 on claims for 2004 through 2007 of \$15 million. The funds were received and an equivalent amount of allowance was reversed to net loss from discontinued operations in our consolidated results of operations for the year ended December 31, 2013. Separately, on June 18, 2013, the Court of Appeal in France ruled against us in respect of outstanding VAT refund claims of \$4 million made for the periods 2007 through 2009. We believe the merits of our VAT claims are valid and have appealed the decision to the Supreme Court. These amounts are included in the allowance for VAT receivables above.

Legal Proceedings—

While certain legal proceedings and related indemnification obligations to which we are a party specify the amounts claimed, such claims may not represent reasonably possible losses. Given the inherent uncertainties of litigation, the ultimate outcome of these matters cannot be predicted at this time, nor can the amount of possible loss or range of loss, if any, be reasonably estimated, except in circumstances where an aggregate litigation accrual has been recorded for probable and reasonably estimable loss contingencies. A determination of the amount of accrual required, if any, for these contingencies is made after careful analysis of each matter. The required accrual may change in the future due to new information or developments in each matter or changes in approach such as a change in settlement strategy in dealing with these matters.

Litigation and Administrative Audit Proceedings Relating to Hotel Occupancy Taxes

Over the past nine years, various state and local governments in the United States have filed approximately 70 lawsuits against us and other OTAs pertaining primarily to whether Travelocity and other OTAs owe sales or occupancy taxes on some or all of the revenues they earn from facilitating hotel reservations using the merchant revenue model. In the merchant revenue model, the customer pays us an amount at the time of booking that includes (i) service fees, which we collect, and (ii) the price of the hotel room and amounts for occupancy or other local taxes, which we pass along to the hotel supplier. The complaints generally allege, among other things, that the defendants failed to pay to the relevant taxing authority hotel accommodations taxes on the service fees. Courts have dismissed approximately 30 of these lawsuits, some for failure to exhaust administrative remedies and some on the basis that we are not subject to the sales or occupancy tax at issue based on the construction of the language in the ordinance. The Fourth, Sixth and Eleventh Circuits of the United States Courts of Appeals each have ruled in our favor on the merits, as have state appellate courts in Missouri, Alabama, Texas, California, Kentucky, Florida and Pennsylvania, and a number of state and federal trial courts. The remaining lawsuits are in various stages of litigation. We have also settled some cases individually for nuisance value and, with respect to such settlements, have reserved our rights to challenge any effort by the applicable tax authority to impose occupancy taxes in the future.

Among the recent favorable decisions, on January 23, 2013, the California Supreme Court declined to hear the appeals of the City of Anaheim and the City of Santa Monica from lower court decisions in favor of

Travelocity and other OTAs on the issue of whether local occupancy taxes apply to the merchant revenue model. We and other OTAs have also prevailed on summary judgment motions in San Francisco and Los Angeles. We believe these decisions should be helpful in resolving any other California cases, which are either currently pending or subsequently brought, in our favor.

Similarly, on January 23, 2013, the Missouri Court of Appeals upheld a lower court decision in favor of Travelocity and other OTAs on the issue of whether local occupancy taxes in the City of Branson apply to the merchant revenue model. On February 28, 2013, the First District Court of Appeals in Florida affirmed a summary judgment ruling in favor of Travelocity and other OTAs on the issue of whether local accommodation taxes levied by Leon County and 18 other counties in Florida apply to the merchant revenue model. The Florida Supreme Court is currently reviewing this decision. Likewise, on March 29, 2013, a federal district court in New Mexico granted summary judgment, ruling that OTAs are not vendors subject to hotel occupancy tax in New Mexico. On December 13, 2013, the Eleventh Circuit Court of Appeals affirmed summary judgment in our favor in a case that had been pending in Rome, Georgia, finding there was no evidence that we collected but failed to remit tax that the counties could not recover on their common law claims, and that there is no basis in Georgia law (statutory or otherwise) for an award of back taxes. On March 5, 2014, the California Court of Appeals affirmed the trial court's grant of summary judgment in our favor in the hotel occupancy tax litigation brought against us by the City of San Diego. On March 7, 2014, the trial court in our lawsuit with the Montana Department of Revenue granted our (and the other OTA defendants') motion for summary judgment.

Although we have prevailed in the majority of these lawsuits and proceedings, there have been several adverse judgments or decisions on the merits some of which are subject to appeal.

Among the recent adverse decisions, on June 21, 2013, a state trial court in Cook County, Illinois granted summary judgment in favor of the City of Chicago and against Travelocity and other OTAs, ruling that the City's hotel tax applies to the fees retained by the OTAs because, according to the trial court, OTAs act as hotel "managers" when facilitating hotel reservations. The court did not address damages. After final judgment is entered, Travelocity intends to appeal the court's decision on the basis that we do not believe that we manage hotels.

On November 21, 2013, the New York State Court of Appeals ruled against Travelocity and other OTAs, holding that New York City's hotel occupancy tax, which was amended in 2009 to capture revenue from fees charged to customers by third-party travel companies, is constitutional because such fees constitute rent as they are a condition of occupancy. We have been collecting and remitting taxes under the statute, so the ruling does not have any impact on our financial results in that regard.

On April 4, 2013, the United States District Court for the Western District of Texas ("W.D.T.") entered a final judgment against Travelocity and other OTAs in a class action lawsuit filed by the City of San Antonio. The final judgment was based on a jury verdict from October 30, 2009 that the OTAs "control" hotels for purposes of city hotel occupancy taxes. Following that jury verdict, on July 1, 2011, the W.D.T. concluded that fees charged by the OTAs are subject to city hotel occupancy taxes and that the OTAs have a duty to assess, collect and remit these taxes. We disagree with the jury's finding that we "control" hotels, and with the W.D.T.'s conclusions based on the jury finding, and intend to appeal the final judgment to the United States Court of Appeals for the Fifth Circuit.

We believe the Fifth Circuit's resolution of the San Antonio appeal may be affected by a separate Texas state appellate court decision in our favor. On October 26, 2011, the Fourteenth Court of Appeals of Texas affirmed a trial court's summary judgment ruling in favor of the OTAs in a case brought by the City of Houston and the Harris County-Houston Sports Authority on a similarly worded tax ordinance as the one at issue in the San Antonio case. The Texas Supreme Court denied the City of Houston's petition to review the case. We believe this decision should provide persuasive authority to the Fifth Circuit in its review of the San Antonio case.

On September 24, 2012, a trial court in Washington D.C. granted summary judgment in favor of the District of Columbia on its claim that the OTAs are subject to hotel occupancy tax. The court has not yet addressed any questions related to damages, but is expected to do so during the first quarter of 2014. After final judgment is entered, Travelocity intends to appeal the court's decision.

In late 2012, the Tax Appeal Court of the State of Hawaii granted summary judgment in favor of Travelocity and other OTAs on the issue of whether Hawaii's hotel occupancy tax applies to the merchant revenue model. However, in January 2013, the same court granted summary judgment in favor of the State of Hawaii and against Travelocity and other OTAs on the issue of whether the state's general excise tax, which is assessed on all business activity in the state, applies to the merchant revenue model for the period from 2002 to 2011.

We expensed \$19 million and \$25 million in cost of revenue for the years ended December 31, 2013 and 2012, respectively, which represents the amount we would owe to the State of Hawaii, prior to appealing the Tax Appeal Court's ruling, in back excise taxes, penalties and interest based on the court's interpretation of the statute. In 2013, we made payments totaling \$35 million and maintained an accrued liability of \$9 million as of December 31, 2013. Payment of such amount is not an admission that we believe we are subject to the taxes in question.

Travelocity has appealed the Tax Appeal Court's determination that we are subject to general excise tax, as we believe the decision is incorrect and inconsistent with the same court's prior rulings. If any such taxes are in fact owed (which we dispute), we believe the correct amount would be under \$10 million. The ultimate resolution of these contingencies may differ from the liabilities recorded. To the extent our appeal is successful in reducing or eliminating the assessed amounts, the State of Hawaii would be required to refund such amounts, plus interest. On May 20, 2013, the State of Hawaii issued an additional general excise tax assessment for the calendar year 2012. Travelocity has appealed this recent assessment to the Tax Appeal Court, and this assessment has been stayed pending a final appellate decision on the original assessment.

On December 9, 2013, the State of Hawaii also issued assessments of general excise tax for merchant rental car bookings facilitated by Travelocity and other OTAs for the period 2001 to 2012 for which we recorded a \$2 million reserve in the fourth quarter of 2013. Travelocity intends to appeal the assessment to the Tax Appeal Court and does not believe the excise tax is applicable.

The aggregate impact to our results of operations for all litigation and administrative proceedings relating to hotel sales, occupancy or excise taxes for the years ended December 31, 2013, 2012 and 2011 was \$27 million, \$25 million, and \$2 million, respectively, which include all amounts expensed related to the State of Hawaii during those periods. As of December 31, 2013, we have a remaining reserve of \$18 million, included in other accrued liabilities in the consolidated balance sheet, for the potential resolution of issues identified related to litigation involving hotel sales, occupancy or excise taxes, which includes the \$9 million liability for the remaining payments to the State of Hawaii. As of December 31, 2012, the reserve for litigation involving hotel sales, occupancy or excise taxes was \$28 million. Our estimated liability is based on our current best estimate but the ultimate resolution of these issues may be greater or less than the amount recorded and, if greater, could adversely affect our results of operations.

In addition to the actions by the tax authorities, four consumer class action lawsuits have been filed against us and other OTAs in which the plaintiffs allege that we made misrepresentations concerning the description of the fees received in relation to facilitating hotel reservations. Generally, the consumer claims relate to whether Travelocity and the other OTAs provided adequate notice to consumers regarding the nature of our fees and the amount of taxes charged or collected. One of these lawsuits was dismissed by the Texas Supreme Court and such dismissal was subsequently affirmed; one was voluntarily dismissed by the plaintiffs; one is pending in Texas state court, where the court is currently considering the plaintiffs' motion to certify a class action; and the last is pending in federal court, but has been stayed pending the outcome of the Texas state court action. We believe the notice we provided was appropriate.

In addition to the lawsuits, a number of state and local governments have initiated inquiries, audits and other administrative proceedings that could result in an assessment of sales or occupancy taxes on fees. If we do not to prevail at the administrative level, those cases could lead to formal litigation proceedings.

Pursuant to our Expedia SMA, we will continue to be liable for fees, charges, costs and settlements relating to litigation arising from hotels booked on the Travelocity platform prior to the Expedia SMA. However, fees, charges, costs and settlements relating to litigation from hotels booked subsequent to the Expedia SMA will be shared with Expedia according to the terms of the Expedia SMA. Under the Expedia SMA, we are also required to guarantee Travelocity's indemnification obligations to Expedia for any liabilities arising out of historical claims with respect to this type of litigation.

Airline Antitrust Litigation, US Airways Antitrust Litigation, and DoJ Investigation

American Airlines Litigation (state and federal court claims)—In October 2012 we settled two outstanding state and federal lawsuits with American Airlines ("American") relating to American's participation in the Sabre GDS. The litigation, primarily involving breach of contract and antitrust claims, arose in January 2011 after American undertook certain marketing activities relating to its "Direct Connect" program (a method of providing its information and booking services directly to travel agents without using a GDS), and we de-preferenced American's flight information on the GDS and modified certain fees for booking American flights in a manner we believe was permitted under the terms of our distribution and services agreement with American.

American alleged that we had taken anticompetitive actions and claimed over \$1 billion in actual damages and injunctive relief against us. We denied American's allegations and aggressively defended against these claims and pursued our own legal rights as warranted.

On October 30, 2012, we agreed to settlement terms in the state and federal lawsuits with American and, as a result of the terms of the settlement, renewed our distribution agreement with American for several years. We also entered into renewal agreements with American for Travelocity. Terms of the settlement and distribution agreements were approved by the court presiding over the restructuring procedures for AMR, American's parent company, pursuant to an order made final on December 20, 2012. The settlement agreement contains mutual releases of all claims by each party and neither party admits any wrong doing on their part. In January 2014, we reached a long-term agreement with American to be the provider of the reservation system for the post-merged American and US Airways.

We determined that the settlement agreement constitutes a multiple-element arrangement and recognized a settlement charge of \$222 million, net of tax, into our results of operations, representing the estimate of the fair value of the settlement components. This included \$64 million on an after tax basis for a \$100 million payment made to AMR on December 21, 2012, and a \$60 million on an after tax basis that represented the fair value of a second \$100 million payment made to AMR in December 2013. The current portion of the settlement liability is reflected in litigation settlement payable and the non-current portion is included in other noncurrent liabilities in the consolidated balance sheets. Fair value of these fixed payment settlement components were estimated using our best estimates of the timing with the resulting values discounted using a discount rate ranging from 6% to 11.5%, depending on the timing of the payment and considering an adjustment for nonperformance risk that represents our own credit risk. The fair value of the settlement amounts associated with the new commercial agreements entered into with American was estimated using the differential cash flow method, by comparing the pricing under the new contracts with American to similar contracts with other customers to determine a differential. This pricing differential was applied to future estimated volumes and discounted using a discount rate of 11.5%. We believe that the timing, discount rates and probabilities used in these estimates reflect appropriate market participant assumptions.

Because the settlement liability is considered a multiple-element arrangement and recorded at fair value, the net charge recorded in 2012 consisted of several elements, including cash and future cash to be paid directly to

American, payment credits to pay for future technology services that we provided as defined in the agreements and an estimate of the fair value of other agreements entered into concurrently with the settlement agreement.

Amounts shown are net of tax utilizing our combined federal and state marginal tax rate of approximately 36%. The associated tax benefits are expected to be realized over the next one to four years and payment credits are expected to be used by American from 2014 through 2017, depending on the level of services we provide.

US Airways Antitrust Litigation

In April 2011, US Airways sued us in federal court in the Southern District of New York, alleging violations of the Sherman Act Section 1(anticompetitive agreements) and Section 2 (monopolization). The complaint was filed two months after we entered into a new distribution agreement with US Airways. In September 2011, the court dismissed all claims relating to Section 2. The claims that were not dismissed are claims brought under Section 1 of the Sherman Act that relate to our contracts with airlines, especially US Airways itself, which US Airways says contain anticompetitive content-related provisions, and an alleged conspiracy with the other GDSs, allegedly to maintain the industry structure and not to implement US Airways' preferred system of distributing its Choice Seats product. We strongly deny all of the allegations made by US Airways. In September 2013, US Airways issued a report in which it purported to quantify its damages at either \$281 million or \$425 million (before trebling), depending on certain assumptions. We believe both estimates are based on faulty assumptions and analysis and therefore are highly overstated. In the event US Airways' proposed damage amounts.

Document discovery and fact witness discovery are complete. We are now in the process of completing expert witness discovery. We expect to complete expert depositions in March 2014. Summary judgment motions are scheduled to be filed in April 2014, with full briefing of those motions expected to be completed in May 2014. All court settings are subject to change. No trial date has been set and we anticipate the most likely trial date would be in September or October 2014, assuming no delays with the court's schedule and that we do not prevail completely with our summary judgment motions.

We have and will incur significant fees, costs and expenses for as long as the litigation is ongoing. In addition, litigation by its nature is highly uncertain and fraught with risk, and it is therefore difficult to predict the outcome of any particular matter. If favorable resolution of the matter is not reached, any monetary damages are subject to trebling under the antitrust laws and US Airways would be eligible to be reimbursed by us for its costs and attorneys' fees. Depending on the amount of any such judgment, if we do not have sufficient cash on hand, we may be required to seek financing through the issuance of additional equity or from private or public financing. Additionally, US Airways can and has sought injunctive relief, though we believe injunctive relief for US Airways is precluded by the settlement agreement we reached with American Airlines in 2012, which covers affiliates, including through merger, of American Airlines. If injunctive relief were granted, depending on its scope, it could affect the manner in which our airline distribution business is operated and potentially force changes to the existing airline distribution business model. Any of these consequences could have a material adverse effect on our business, financial condition and results of operations.

Department of Justice Investigation

On May 19, 2011, we received a civil investigative demand ("CID") from the U.S. Department of Justice ("DOJ") investigating alleged anticompetitive acts related to the airline distribution component of our business. We are fully cooperating with the DOJ investigation and are unable to make any prediction regarding its outcome. The DOJ is also investigating other companies that own GDSs, and has sent CIDs to other companies in the travel industry. Based on its findings in the investigation, the DOJ may (i) close the file, (ii) seek a consent decree to remedy issues it believes violate the antitrust laws, or (iii) file suit against us for violating the antitrust laws, seeking injunctive relief. If injunctive relief were granted, depending on its scope, it could affect the

manner in which our airline distribution business is operated and potentially force changes to the existing airline distribution business model. Any of these consequences would have a material adverse effect on our business, financial condition and results of operations.

Insurance Carriers

We have disputes against two of our insurance carriers for failing to reimburse defense costs incurred in the American Airlines antitrust litigation, which we settled in October 2012. Both carriers admitted there is coverage, but reserved their rights not to pay should we be found liable for certain of American Airlines' allegations. Despite their admission of coverage, the insurers have only reimbursed us for a small portion of our significant defense costs. We filed suit against the entities in New York state court alleging breach of contract and a statutory cause of action for failure to promptly pay claims. If we prevail, we may recover some or all amounts already tendered to the insurance companies for payment within the limits of the policies and would be entitled to 18% interest on such amounts. To date, settlement discussions have been unsuccessful. The court has not scheduled a trial date though we anticipate trial to begin in the latter part of 2014.

Hotel Related Antitrust Proceedings

On August 20, 2012, two individuals alleging to represent a putative class of bookers of online hotel reservations filed a complaint against Sabre Holdings, Travelocity.com LP, and several other online travel companies and hotel chains in the U.S. District Court for the Northern District of California, alleging federal and state antitrust and related claims. The complaint alleges generally that the defendants conspired to enter into illegal agreements relating to the price of hotel rooms. Over 30 copycat suits were filed in various courts in the United States. In December 2012, the Judicial Panel on Multi-District Litigation centralized these cases in the U.S. District Court in the Northern District of Texas, which subsequently consolidated them. The proposed class period is January 1, 2003 through May 1, 2013. On June 15, 2013, the court granted Travelocity's motion to compel arbitration of claims involving Travelocity bookings made on or after February 4, 2010. While all claims from February 4, 2010 through May 1, 2013 are now excluded from the lawsuit and must be arbitrated if pursued at all, the lawsuit still covers claims from January 1, 2003 through February 3, 2010. Together with the other defendants, Travelocity and Sabre filed a motion to dismiss. On February 18, 2014, the court granted the motion and dismissed the plaintiff's claims without prejudice. The court gave the plaintiffs 30 days from the date of its February 18, 2014 order to seek leave to file an amended complaint. We deny any conspiracy or any anti-competitive actions and we intend to aggressively defend against the claims.

Even if we are ultimately successful in defending ourselves in this matter, we are likely to incur significant fees, costs and expenses for as long as it is ongoing. In addition, litigation by its nature is highly uncertain and fraught with risk, and it is difficult to predict the outcome of any particular matter. If favorable resolution of the matter is not reached, we could be subject to monetary damages, including treble damages under the antitrust laws, as well as injunctive relief. If injunctive relief were granted, depending on its scope, it could affect the manner in which our Travelocity business is operated and potentially force changes to the existing business model. Any of these consequences could have a material adverse effect on our business, financial condition and results of operations.

Litigation Relating to Value Added Tax Receivables

In the United Kingdom, the Commissioners for Her Majesty's Revenue & Customs ("HMRC") have asserted that our subsidiary, Secret Hotels2 Limited (formerly Med Hotels Limited), failed to account for United Kingdom Value Added Tax ("VAT") on margins earned from hotels located within the European Union ("EU"). This business was sold in February 2009 to a third-party and we account for it as a discontinued operation. Because the sale was structured as an asset sale and we retained the company (Secret Hotels2 Limited) with all potential tax liabilities in respect of the same. HMRC issued assessments of tax totaling approximately \$11 million for the period October 1, 2004 to September 30, 2007. We appealed the assessments and in March 2010 the VAT and Duties Tribunal ("First Tribunal") denied the appeal. We then appealed to the Upper

Tribunal (Finance and Tax Chamber) and in July 2011 were successful overturning HMRC's original assessment. HMRC appealed this decision to the Court of Appeal who on December 3, 2012 found against Secret Hotels2 Limited upholding the decision of the First Tribunal in favor of HMRC. Based upon this Court of Appeal judgment and the limited ability to obtain leave to appeal, we accrued \$17 million of expense in discontinued operations during the year ended December 31, 2012, included in liabilities of discontinued operations in the consolidated balance sheet as of December 31, 2012. Secret Hotels2 Limited successfully obtained leave to appeal the Court of Appeal decision to the Supreme Court in 2013, which is the final court of appeal in the United Kingdom, and on March 5, 2014 judgment was given in favor of Secret Hotels2 Limited. We therefore reversed our reserve in 2013 in discontinued operations. Any further opportunities to appeal this decision through the European courts are considered remote.

Additionally, HMRC has begun a review of other parts of our lastminute.com business in the United Kingdom. We believe that we have paid the correct amount of VAT on all relevant transactions as now reinforced by the outcome of Secret Hotels 2 case with the Supreme Court and will vigorously defend our position with HMRC or through the courts if necessary.

Litigation Relating to Patent Infringement

In April 2010, CEATS, Inc. ("CEATS") filed a patent infringement lawsuit against several ticketing companies and airlines, including JetBlue, in the Eastern District of Texas. CEATS alleged that the mouse-over seat map that appears on the defendants' websites infringes certain of its patents. JetBlue's website is provided by our Airline Solutions business under the SabreSonic Web service. On June 11, 2010, JetBlue requested that we indemnify and defend it for and against the CEATS lawsuit based on the indemnification provision in our agreement with JetBlue, and we agreed to a conditional indemnification. CEATS claimed damages of \$0.30 per segment sold on JetBlue's website during the relevant time period totaling \$10 million. A jury trial began on March 12, 2012, which resulted in a jury verdict invalidating the plaintiff's patents. Final judgment was entered and the plaintiff appealed. The Federal Circuit affirmed the jury's decision in our favor on April 26, 2013. CEATS did not appeal the Federal Circuit's decision, and its deadline to do so has passed. On June 28, 2013, the Eastern District denied CEATS' previously filed motion to vacate the judgment based on an alleged conflict of interest with a mediator. CEATS has appealed that decision.

Indian Income Tax Litigation

We are currently a defendant in income tax litigation brought by the Indian Director of Income Tax ("DIT") in the Supreme Court of India. The dispute arose in 1999 when the DIT asserted that we have a permanent establishment within the meaning of the Income Tax Treaty between the United States and the Republic of India and accordingly issued tax assessments for assessment years ending March 1998 and March 1999, and later issued further tax assessments for assessment years ending March 2000 through March 2006. We appealed the tax assessments and the Indian Commissioner of Income Tax Appeals returned a mixed verdict. We filed further appeals with the Income Tax Appellate Tribunal, or the ITAT. The ITAT ruled in our favor on June 19, 2009 and July 10, 2009, stating that no income would be chargeable to tax for assessment years ending March 1998 and March 1999, and from March 2000 through March 2006. The DIT appealed those decisions to the Delhi High Court, which found in our favor on July 19, 2010. The DIT has appealed the decision to the Supreme Court of India and no trial date has been set.

We intend to continue to aggressively defend against these claims. Although we do not believe that the outcome of the proceedings will result in a material impact on our business or financial condition, litigation is by its nature uncertain. If the DIT were to fully prevail on every claim, we could be subject to taxes, interest and penalties of approximately \$25 million, which could have a material adverse effect on our business, financial condition and results of operations. We do not believe this outcome is probable and therefore have not made any provisions or recorded any liability for the potential resolution of this matter.

Litigation Relating to Routine Proceedings

We are also engaged from time to time in other routine legal and tax proceedings incidental to our business. We do not believe that any of these routine proceedings will have a material impact on the business or our financial condition.

21. Segment Information

Our reportable segments are based upon: our internal organizational structure; the manner in which our operations are managed; the criteria used by our Chief Executive Officer, who is our Chief Operating Decision Maker ("CODM"), to evaluate segment performance; the availability of separate financial information; and overall materiality considerations.

Our business has three reportable segments: Travel Network, Airline and Hospitality Solutions, and Travelocity. Airline and Hospitality Solutions aggregates the Airline Solutions and Hospitality Solutions operating segments as these operating segments have similar economic characteristics, generate revenues on transaction-based fees, incur the same types of expenses and use our SaaS based and hosted applications and platforms to market to the travel industry.

Our CODM utilizes Adjusted Gross Margin and Adjusted EBITDA as the measures of profitability to evaluate performance of our segments and allocate resources. Segment results do not include unallocated expenses or interest expenses which are centrally managed costs. Benefits expense, including pension expense, postretirement benefits, medical insurance and workers' compensation are allocated to the segments based on headcount. Depreciation expense on the corporate headquarters building and related facilities costs are allocated to the segments through a facility fee based on headcount. Corporate includes certain shared expenses such as accounting, human resources, legal, corporate systems, and other shared technology costs. Corporate also includes all amortization of intangible assets and any related impairments that originate from purchase accounting, as well as stock based compensation expense, restructuring charges, legal reserves, occupancy taxes and other items not identifiable with one of our segments.

We account for significant intersegment transactions as if the transactions were with third parties, that is, at estimated current market prices. The majority of the intersegment revenues and cost of revenues are between Travelocity and Travel Network, consisting mainly of incentive consideration provided, net of data processing fees incurred, by Travel Network to Travelocity for transactions processed through the Sabre GDS, transaction fees paid by Travel Network for transactions facilitated through the Sabre GDS in which the travel supplier pays Travelocity directly, and fees paid by Travel Network to Travelocity for corporate trips booked through the Travelocity online booking technology. In addition, Airline and Hospitality Solutions pay fees to Travelocity for airline trips booked through the Travelocity online booking technology.

Our CODM does not review total assets by segment as operating evaluations and resource allocation decisions are not made on the basis of total assets by segment.

The performance of our segments is evaluated primarily on Adjusted Gross Margin and Adjusted EBITDA which are not recognized terms under GAAP. Our uses of Adjusted Gross Margin and Adjusted EBITDA have limitations as analytical tools, and should not be considered in isolation or as a substitute for analysis of our results as reported under GAAP.

We define Adjusted Gross Margin as operating income (loss) adjusted for selling, general and administrative expenses, impairments, depreciation and amortization, amortization of upfront incentive consideration, restructuring and other costs, litigation and taxes, including penalties, and stock-based compensation. In 2014, we revised the definition of Adjusted Gross Margin to adjust for restructuring and other costs, litigation and taxes, including penalties and stock-based compensation included in cost of revenue which

differs from Adjusted Gross Margin as previously defined and presented in our financial statements for the periods ended December 31, 2013, 2012 and 2011 included in the prospectus filed with the SEC pursuant to Rule 424(b) under the Securities Act on April 17, 2014. Adjusted Gross Margin for all periods presented has been recast to the revised definition:

		Year Ended December 31, 2013		Year Ended December 31, 2012			Year Ended December 31, 2011							
		Previously Reported A				s Revised	Previously Reported		As Revised				A	s Revised
Adjusted Gross Margin						(Amounts i	n thou	isands)						
Travel Network	\$	860,793	\$	860,793	\$	843,863	\$	843,863	\$	772,753	\$	772,753		
Airline and Hospitality Solutions		262,386		262,386		218,421		218,421		185,147		185,147		
Travelocity		353,489		353,489		413,802		413,802		447,790		447,790		
Eliminations		(717)		(717)		(1,010)		(1,010)		(1,083)		(1,083)		
Corporate		(92,142)		(56,904)		(85,214)		(56,787)		(74,093)		(70,853)		
Total	\$ 1	1,383,809	\$	1,419,047	\$	1,389,862	\$	1,418,289	\$	1,330,514	\$	1,333,754		

We define Adjusted EBITDA as income (loss) from continuing operations adjusted for impairment, acquisition related amortization expense, gain (loss) on sale of business and assets, gain (loss) on extinguishment of debt, other, net, restructuring and other costs, litigation and taxes including penalties, stock-based compensation, management fees, depreciation of fixed assets, non-acquisition related amortization, amortization of upfront incentive consideration, interest expense, and income taxes.

Segment information for the year ended December 31, 2013, 2012 and 2011 is as follows:

		Year Ended December 31,	
	2013	(Amounts in thousands)	2011
Revenue		(Amounts in thousands)	
Travel Network	\$1,821,498	\$1,795,127	\$1,740,007
Airline and Hospitality Solutions	711,745	597,649	522,692
Travelocity	585,989	659,472	699,604
Total segments	3,119,232	3,052,248	2,962,303
Eliminations	(69,707)	(77,884)	(106,342)
Total revenue	\$3,049,525	\$2,974,364	\$2,855,961
Adjusted gross margin			
Travel Network	\$ 860,793	\$ 843,863	\$ 772,753
Airline and Hospitality Solutions	262,386	218,421	185,147
Travelocity	353,489	413,802	447,790
Eliminations	(717)	(1,010)	(1,083)
Corporate	(56,904)	(56,787)	(70,853)
Total adjusted gross margin(a)	\$1,419,047	\$1,418,289	\$1,333,754
Adjusted EBITDA(b)			
Travel Network	\$ 772,208	\$ 768,452	\$ 692,571
Airline and Hospitality Solutions	213,075	166,282	135,184
Travelocity	22,852	61,119	76,469
Total segments	1,008,135	995,853	904,224
Corporate	(216,812)	(209,224)	(184,061)
Total	\$ 791,323	\$ 786,629	\$ 720,163
Depreciation and amortization			
Travel Network	\$ 52,507	\$ 36,659	\$ 33,705
Airline and Hospitality Solutions	77,320	52,010	31,930
Travelocity	8,712	39,892	43,498
Total segments	138,539	128,561	109,133
Corporate	169,056	187,172	183,984
Total	\$ 307,595	\$ 315,733	\$ 293,117
Adjusted capital expenditures(c)			
Travel Network	\$ 69,357	\$ 45,262	\$ 54,451
Airline and Hospitality Solutions	170,860	163,754	96,751
Travelocity	16,861	26,085	44,026
Total segments	257,078	235,101	195,228
Corporate	27,762	36,704	28,519
Total	\$ 284,840	\$ 271,805	\$ 223,747

(a) The following table sets forth the reconciliation of Adjusted Gross Margin to operating income (loss) in our statement of operations:

	Year Ended December 31,			
	2013	2012	2011	
		(Amounts in thousands)		
Adjusted Gross Margin	\$1,419,047	\$ 1,418,289	\$ 1,333,754	
Less Adjustments:				
Selling, general and administrative	792,929	1,188,248	806,435	
Impairment	138,435	573,180	185,240	
Restructuring charges	36,551	_	_	
Cost of revenue adjustments:				
Depreciation and amortization(1)	202,485	198,206	172,846	
Amortization of upfront incentive consideration ⁽²⁾	36,649	36,527	37,748	
Restructuring and other costs(5)	12,615	4,525	1,786	
Litigation and taxes, including penalties(6)	20,921	22,187	_	
Stock-based compensation	1,702	1,715	1,454	
Operating income (loss)	\$ 176,760	\$ (606,299)	\$ 128,245	

(b) The following tables set forth the reconciliation of Adjusted EBITDA to loss from continuing operations in our statement of operations:

	Year Ended December 31,		
	2013	2012	2011
		Amounts in thousand	
Adjusted EBITDA	\$791,323	\$ 786,629	\$720,163
Less Adjustments:			
Depreciation and amortization of property and equipment(1a)	131,483	135,561	122,640
Amortization of capitalized implementation costs(1b)	35,551	20,855	11,365
Amortization of upfront incentive consideration(2)	36,649	36,527	37,748
Interest expense, net	274,689	232,450	174,390
Impairment(3)	138,435	596,980	185,240
Acquisition related amortization(1c)	143,765	162,517	162,312
Gain on sale of business and assets	_	(25,850)	_
Loss on extinguishment of debt	12,181	_	_
Other, net(4)	6,724	1,385	(1,156)
Restructuring and other costs ⁽⁵⁾	59,052	6,776	12,986
Litigation and taxes, including penalties(6)	39,431	418,622	21,601
Stock-based compensation	9,086	9,834	7,334
Management fees(7)	8,761	7,769	7,191
(Benefit) provision for income taxes	(14,029)	(195,071)	57,806
Loss from continuing operations	\$ (90,455)	\$(621,726)	\$ (79,294)

⁽¹⁾ Depreciation and amortization expenses (see Note 2, Summary of Significant Accounting Policies for associated asset lives):

a. Depreciation and amortization of property and equipment represents depreciation of property and equipment, including software developed for internal use.

b. Amortization of capitalized implementation costs represents amortization of up-front costs to implement new customer contracts under our SaaS and hosted revenue model.

- c. Acquisition related amortization represents amortization of intangible assets from the take-private transaction in 2007 as well as intangibles associated with acquisitions since that date and amortization of the excess basis in our underlying equity in joint ventures.
- (2) Our Travel Network business at times provides upfront incentive consideration to travel agency subscribers at the inception or modification of a service contract, which are capitalized and amortized to cost of revenue over an average expected life of the service contract, generally over three to five years. Such consideration is made with the objective of increasing the number of clients or to ensure or improve customer loyalty. Such service contract terms are established such that the supplier and other fees generated over the life of the contract will exceed the cost of the incentive consideration provided up front. Such service contracts with travel agency subscribers require that the customer commit to achieving certain economic objectives and generally have terms requiring repayment of the upfront incentive consideration if those objectives are not met.
- (3) Represents impairment charges to assets (see Note 8, Goodwill and Intangible Assets) as well as \$24 million in 2012, representing our share of impairment charges recorded by one of our equity method investments, Abacus.
- (4) Other, net primarily represents foreign exchange gains and losses related to the remeasurement of foreign currency denominated balances included in our consolidated balance sheets into the relevant functional currency.
- (5) Restructuring and other costs represents charges associated with business restructuring and associated changes implemented which resulted in severance benefits related to employee terminations, integration and facility opening or closing costs and other business reorganization costs.
- (6) Litigation and taxes, including penalties represents charges or settlements associated with airline antitrust litigation as well as payments or reserves taken in relation to certain retroactive hotel occupancy and excise tax disputes (see Note 20, Commitments and Contingencies).
- (7) We have been paying an annual management fee to TPG and Silver Lake in an amount equal to the lesser of (i) 1% of our Adjusted EBITDA and (ii) \$7 million. This also includes reimbursement of certain costs incurred by TPG and Silver Lake.
- (c) Includes capital expenditures and capitalized implementation costs as summarized below:

		Year Ended December 31,		
	2013	2012	2011	
	·	(Amounts in thousands	5)	
Additions to property and equipment	\$226,026	\$193,262	\$164,638	
Capitalized implementation costs	58,814	78,543	59,109	
Adjusted capital expenditures	\$284,840	\$271,805	\$223,747	

Transaction-based revenue accounted for approximately 89%, 90% and 93% of our Travel Network revenue for the years ended December 31, 2013, 2012 and 2011, respectively. Transaction-based revenue accounted for approximately 70%, 67% and 66% of our Airline and Hospitality Solutions revenue for the years ended December 31, 2013, 2012 and 2011, respectively. Transaction-based revenue accounted for approximately 87%, 88% and 87% of our Travelocity revenue for the years ended December 31, 2013, 2012 and 2011, respectively.

All joint venture equity income and expenses relate to Travel Network.

We have operations with foreign revenue and long-lived assets in approximately 128 countries. Our revenues and long-lived assets, excluding goodwill and intangible assets, by geographic region are summarized below. Revenues are attributed to countries based on the location of the customer.

		Year Ended December 31,			
	2013	2012	2011		
		(Amounts in thousands)			
Revenue					
United States	\$ 1,765,699	\$ 1,857,771	\$ 1,754,830		
Europe	501,953	470,112	451,734		
All other	781,873	646,481	649,397		
Total	\$ 3,049,525	\$ 2,974,364	\$ 2,855,961		

	As of 1	As of December 31,	
	2013	2012	
	(Amoun	ts in thousands)	
Long-lived assets			
United States	\$472,517	\$394,625	
Europe	10,269	7,909	
All other	15,737	5,862	
Total	\$498,523	\$408,396	

22. Subsequent Events

We have evaluated subsequent events through March 10, 2014, the issuance date of our consolidated financial statements.

Modification to our Amended and Restated Credit Agreement—On February 20, 2014, we entered into an agreement to modify our Amended and Restated Credit Agreement. The modification reduces the Term Loan B's applicable margin for Eurocurrency and Base rate borrowings to 3.25% and 2.25%, respectively, with a step down to 3.00% and 2.00%, respectively, if the Senior Secured Leverage Ratio is less than or equal to 3.25 to 1.00. It also reduces the Eurocurrency rate floor to 1.00% and the Base rate floor to 2.00%. The repriced Term Loan B includes a 1% Repricing Premium if we pay off or refinance all or a portion of the Term Loan B within six months of February 20, 2014.

In addition to repricing Term Loan B, the agreement provides for an incremental revolving commitment due February 19, 2019 of \$53 million, increasing the Revolver from \$352 million to \$405 million. In addition, we extended the maturity date of \$317 million of the Revolver to February 19, 2019. The commitments maturing February 19, 2019 include an accelerated maturity date of November 19, 2018 if, as of that date, borrowings under the Term Loan B (or permitted refinancings) remain outstanding and mature before February 18, 2020.

Disposition of Certain Assets of Travelocity—In February 2014, as a further step in our restructuring plans for Travelocity, we completed a sale of assets associated with TPN, a business-to-business private white label website offering. Under the agreement, certain portions of the sales proceeds received and to be received through earn-out provisions are contingent upon certain events occurring, and therefore will not be recognized in our results of operations until those contingencies have been realized. In addition, Travelocity has entered into a Transition Services Agreement with the acquirer and will be providing services to maintain the websites and certain technical and administrative functions for the acquirer until a complete transition occurs. The proceeds to be received under the sale agreement and the transition services agreement will be allocated across these multiple agreements based on a relative fair value allocation. We currently do not estimate the amount of proceeds to be recognized at the time of sale to be significant. Assets held and no longer used or assets sold to the buyer as a result of the disposition will be written off against the sales proceeds, recognized as a part of operating income, the amounts of which are not expected to be material.

Expedia SMA—On March 6, 2014, we amended and restated the Expedia SMA to reflect changes in certain commercial terms. As part of our negotiations to amend and restate the Expedia SMA, we also agreed to a separate Expedia Put/Call agreement that supersedes the previous put/call arrangement, whereby Expedia may acquire, or we may sell to Expedia, certain assets relating to the Travelocity business. Our put right may be exercised during the first 24 months of the Expedia Put/Call only upon the occurrence of certain triggering events primarily relating to implementation, which are outside of our control. The occurrence of such events is not considered probable. During this period, the amount of the put right is fixed. After the 24 month period, the put right is only exercisable for a limited period of time in 2016 and 2017 at a discount to fair market value. The call right held by Expedia is exercisable at any time during the term of the Expedia Put/Call. If the call right is exercised, although we expect the amount paid will be fair value, the call right provides for a floor for a limited time that may be higher than fair value and a ceiling for the duration of the Expedia Put/Call that may be lower than fair value.

The term of the amended and restated Expedia SMA is nine years and automatically renews under certain conditions.

SABRE CORPORATION SCHEDULE II — VALUATION AND QUALIFYING ACCOUNTS DECEMBER 31, 2013, 2012 AND 2011 (In Millions)

	Balance at Beginning of Period	Charged to Expense or Other Accounts	Write-offs and Other Adjustments	Balance at End of Period
Allowance for Doubtful Accounts	<u> </u>			
Year ended December 31, 2013	\$ 31.4	\$ 7.1	\$ (12.6)	\$ 25.9
Year ended December 31, 2012	\$ 36.5	\$ 4.8	\$ (9.9)	\$ 31.4
Year ended December 31, 2011	\$ 37.1	\$ 8.7	\$ (9.3)	\$ 36.5
Valuation Allowance for Deferred Tax Assets				
Year ended December 31, 2013	\$ 282.1	\$ (32.6)	\$ 3.6	\$ 253.1
Year ended December 31, 2012	\$ 227.4	\$ 65.1	\$ (10.4)	\$ 282.1
Year ended December 31, 2011	\$ 236.4	\$ (6.5)	\$ (2.5)	\$ 227.4
Reserve for Value-Added Tax Receivables				
Year ended December 31, 2013	\$ 36.7	\$ (32.6)	\$ (0.2)	\$ 3.9
Year ended December 31, 2012	\$ 40.4	\$ (3.3)	\$ (0.4)	\$ 36.7
Year ended December 31, 2011	\$ 43.2	\$ (1.3)	\$ (1.5)	\$ 40.4

Independent Auditors' Report

Board of Director and Stockholder/Member PRISM Group, Inc. and Affiliate

We have audited the accompanying combined balance sheets of PRISM Group, Inc. (a Maryland Corporation) and Affiliate (collectively the "Company"), as of December 31, 2011 and 2010, and the related combined statements of income, changes in stockholder's/member's equity, and cash flows for the years then ended. These combined financial statements are the responsibility of the Company's management. Our responsibility is to express an opinion on these combined financial statements based on our audits.

We conducted our audits in accordance with auditing standards generally accepted in the United States of America. Those standards require that we plan and perform the audit to obtain reasonable assurance about whether the combined financial statements are free of material misstatement. An audit includes examining, on a test basis, evidence supporting the amounts and disclosures in the combined financial statements. An audit also includes assessing the accounting principles used and significant estimates made by management, as well as evaluating the overall combined financial statement presentation. We believe that our audits provide a reasonable basis for our opinion.

In our opinion, the combined financial statements referred to above present fairly, in all material respects, the financial position of PRISM Group, Inc. and its Affiliate as of December 31, 2011 and 2010, and the results of their operations and their cash flows for the years then ended in conformity with accounting principles generally accepted in the United States of America.

As discussed in Note 7 to the combined financial statements, certain errors resulting in an overstatement of previously reported revenues, compensation expense and compensation accrual with a corresponding understatement of deferred revenue as of December 31, 2010, were discovered by management of the Company during the current year. Accordingly, the 2010 combined financial statements have been restated to correct the error.

As discussed in Note 2 to the combined financial statements, on August 1, 2012, the Company entered into an equity purchase agreement whereby Sabre, Inc., a Delaware corporation, acquired all of the outstanding stock and ownership interests of the Company.

/s/ REDW LLC

Albuquerque, New Mexico February 28, 2014

PRISM Group, Inc. and Affiliate

Combined Balance Sheets

December 31,

	2011	2010
Assets		
Current assets		
Cash and cash equivalents	\$ 5,392,368	\$ 2,816,908
Trade accounts receivable, net	10,586,246	7,989,552
Prepaid expenses	258,385	337,663
Total current assets	16,236,999	11,144,123
Property and equipment, net	1,831,409	1,715,835
Other assets, net	17,223	17,223
Total assets	\$ 18,085,631	\$12,877,181
Liabilities and Stockholder's/Member's Equity		
Current liabilities		
Trade accounts payable	\$ 31,586	\$ 21,074
Compensation accrual, as restated	615,434	611,275
Sales tax payable	210,800	9,182
Deferred revenue, as restated	1,017,023	1,295,314
Total current liabilities	1,874,843	1,936,845
Stockholder's/Member's Equity		
Common stock, \$1 par value, 1,000 shares authorized, issued and outstanding	1,000	1,000
Affiliated member's equity, as restated	340,888	988,029
Retained earnings, as restated	15,868,900	9,951,307
Total stockholder's/member's equity, as restated	16,210,788	10,940,336
Total liabilities and stockholder's/member's equity, as restated	\$ 18,085,631	\$12,877,181

The accompanying notes are an integral part of these combined financial statements.

PRISM Group, Inc. and Affiliate

Combined Statements of Income

For the Years Ended December 31,

	2011	2010
Revenue		
System software-airlines, as restated	\$26,007,806	\$22,451,033
System software-global corporations	1,495,546	1,355,902
System installation and programming	143,450	63,450
Co-location fees	64,845	57,683
Total revenue, as restated	27,711,647	23,928,068
Operating Expenses		
Compensation, as restated	7,767,961	7,450,364
Depreciation and amortization	825,180	1,305,168
Equipment, repairs and maintenance	503,899	323,995
Operating, other	301,413	312,980
Selling, general and administrative	546,079	233,685
Taxes	88,162	156,757
Legal and professional	236,234	108,699
Total operating expenses, as restated	10,268,928	9,891,648
Operating income, as restated	17,442,719	14,036,420
Other Income (Expense)		
Interest income	_	6,040
Loss on sale of assets, net	(184)	(303,584)
Other income		1,701
Total other expense	(184)	(295,843)
Net Income, as Restated	\$17,442,535	\$13,740,577

The accompanying notes are an integral part of these combined financial statements.

PRISM Group, Inc. and Affiliate

Combined Statements of Changes in Stockholder's/Member's Equity

For the Years Ended December 31,

		Affiliate		Stockholder's/
	Common	Member's	Retained	Member's
	Stock	Equity	Earnings	Equity
Balance at December 31, 2009, as restated	\$ 1,000	\$ 1,823,234	\$ 8,992,706	\$ 10,816,940
Net (loss) income, as restated	_	(2,635,205)	16,375,782	13,740,577
Capital contribution (distributions)	<u> </u>	1,800,000	(15,417,181)	(13,617,181)
Balance at December 31, 2010, as restated	1,000	988,029	9,951,307	10,940,336
Net (loss) income	_	(2,026,708)	19,469,243	17,442,535
Capital contribution (distributions)		1,379,567	(13,551,650)	(12,172,083)
Balance at December 31, 2011	\$ 1,000	\$ 340,888	\$ 15,868,900	\$ 16,210,788

The accompanying notes are an integral part of these combined financial statements.

PRISM Group, Inc. and Affiliate

Combined Statements of Cash Flows

For the Years Ended December 31,

	2011	2010
Cash flows from operating activities		
Net income, as restated	\$ 17,442,535	\$ 13,740,577
Adjustments to reconcile net income to net cash provided by operating activities		
Depreciation and amortization	825,180	1,305,168
Allowance for doubtful accounts	335,003	_
Loss on sale of assets, net	184	303,584
Changes in assets and liabilities		
Trade accounts receivable	(2,931,697)	(1,858,821)
Prepaid expenses	79,278	(337,663)
Trade accounts payable	10,512	6,668
Compensation accrual, as restated	4,159	51,236
Sales tax payable	201,618	(204,580)
Deferred revenue, as restated	(278,291)	922,725
Total adjustments, as restated	(1,754,054)	188,317
Net cash provided by operating activities	15,688,481	13,928,894
Cash flows from investing activities		
Purchases of property and equipment	(948,426)	(1,318,395)
Proceeds from sale of property and equipment	7,488	1,220
Net cash used in investing activities	(940,938)	(1,317,175)
Cash flows from financing activities		
Capital contributions	1,379,567	1,800,000
Capital distributions	(13,551,650)	(15,417,181)
Net cash used in financing activities	(12,172,083)	(13,617,181)
Net increase (decrease) in cash and cash equivalents	2,575,460	(1,005,462)
Cash and cash equivalents, beginning of year	2,816,908	3,822,370
Cash and cash equivalents, end of year	\$ 5,392,368	\$ 2,816,908
Noncash investing activity		
Computers and equipment trade-in value		\$ 150,000

The accompanying notes are an integral part of these combined financial statements.

PRISM Group, Inc. and Affiliate

Notes to Combined Financial Statements

December 31, 2011 and 2010

1. Organization and Nature of Operations

PRISM Group, Inc. and affiliate (collectively the "Company") are located in Albuquerque, New Mexico. PRISM Group, Inc. (PRISM Group), a Maryland close corporation, specializes in the development of travel information systems for airlines and global corporations and provides initial custom configuration, consulting, training and technical support to its customers. PRISM Technologies, LLC (PRISM Technologies), a New Mexico Limited Liability Company (LLC), offers equipment storage space (co-location) to its customers, the largest of which is PRISM Group. PRISM Technologies is solely owned by PRISM Group's sole stockholder. Accordingly, the accompanying combined financial statements have been prepared to reflect the combined financial position, results of operations and cash flows of PRISM Group and PRISM Technologies.

2. Summary of Significant Accounting

Combined Financial Statements

The combined financial statements include the accounts of PRISM Group and PRISM Technologies. All significant intercompany balances and transactions have been eliminated.

Cash and Cash Equivalents

The Company considers all highly liquid investments with original maturities of three months or less to be cash equivalents. Cash and cash equivalents are comprised of deposits with financial institutions, all available on demand, which at times may exceed federally insured limits. The Company has not experienced any losses in such accounts and believes it is not exposed to any significant credit risk on its cash balances.

Use of Estimates

The preparation of financial statements in conformity with accounting principles generally accepted in the United States of America requires management to make estimates and assumptions that affect the reported amounts of assets and liabilities, the disclosure of contingent liabilities at the date of the combined financial statements and the reported amounts of revenues and expenses during the reporting period. Significant estimates include determination of revenue, allowance for doubtful accounts and impairment of long-lived assets. Actual results may differ from those estimates.

Financial Instruments

The carrying amounts of cash, receivables, and payables represent financial instruments whose recorded amounts approximate fair value due to the short maturity periods of these instruments.

Trade Accounts Receivable

Accounts receivable are recorded at the invoiced amount and are non-interest bearing. Management reviews the collectability of its receivables and, when appropriate, records an allowance for its estimate of uncollectible accounts. Accounts receivables are stated at amounts due from customers net of allowance for doubtful accounts based on the Company's review of current status of existing receivables, subsequent collections and ongoing dialog with customers. At December 31, 2011, the allowance for doubtful accounts

Notes to Combined Financial Statements

December 31, 2011 and 2010

was \$335,003. There was no allowance for doubtful accounts at December 31, 2010. Management believes the allowance for doubtful accounts is adequate to cover any uncollectible accounts at December 31, 2011 and 2010; however, the actual collections may ultimately differ from such estimates. Bad debt expense for the years ended December 31, 2011 and 2010 was \$335,003 and \$3,056, respectively.

The Company bills customers on a quarterly basis. Prior to 2011, the Company mailed the invoices on the following fiscal year. As a result, at December 31, 2010, included in trade accounts receivable was \$7,868,438, of unbilled receivables representing revenues recognized in 2010 but not billed until 2011.

Starting in 2011, the Company mailed the quarter invoices on the last day of each quarter. As a result, there were no unbilled receivables at December 31, 2011.

Prepaid Expenses

Prepaid expenses consist of prepaid support and maintenance related to the purchase of equipment and software, which is expensed over the life of the contract using the straight-line method. Amortization expense for the years ended December 31, 2011 and 2010 was \$467,035 and \$270,399, respectively, and is included in equipment, repairs and maintenance in the accompanying combined statements of income.

Property and Equipment

Property and equipment consist of items purchased at a cost of \$1,000 or more. Depreciation is recorded over the estimated useful lives of the assets using the straight-line method. The useful lives of computers and equipment, software, furniture and fixtures and vehicles range from three to seven years. Amortization of leasehold improvements is recorded over the shorter of the term of the lease or estimated useful lives of five years using the straight-line method.

Depreciation and amortization expense for property and equipment in 2011 and 2010 was \$825,180 and \$1,301,771, respectively.

Management reviews property and equipment for impairment whenever events or changes in circumstances have indicated that the carrying amount of assets may not be recoverable. No impairments have occurred in 2011 nor 2010.

Research and Development

Development costs incurred before technological feasibility is established are expensed. Costs incurred after technological feasibility is established are capitalized and amortized at the greater of the amount computed on a straight-line basis over the estimated useful life of the product. Development expenses are primarily included in compensation expense in the accompanying combined statements of income. No amounts were capitalized or amortized in 2011 nor 2010.

Patents and Trademarks

The Company uses intellectual property owned by its stockholder, royalty free. The Company expenses legal and other costs incurred to maintain the intellectual property. Expenses related to intellectual property for 2011 and 2010 were \$68,703 and \$13,008, respectively, and are included in legal and professional expense in the accompanying combined statements of income.

Notes to Combined Financial Statements

December 31, 2011 and 2010

Revenue and Deferred Revenue

The Company licenses software and provides data analysis to airlines and global corporations for a specified period with automatic or optional renewals at specified dollar amounts and provides equipment storage space to other corporations. The total consideration stated in the contract is for the system software license pass-through data and installation and programming costs together with special analyses, maintenance, support, and data updates delivered over the term of the license. Customer acceptance of software and related initial deliverables is deemed to occur upon delivery unless the agreement specifies an acceptance process or requires the passage of a specified period of time before acceptance is deemed to occur. Revenue from data analysis is recognized provided that all of the following conditions are met: an agreement has been signed; services have been performed; collection of the resulting receivable is deemed probable; and no other significant vendor obligations exist.

Revenues from equipment storage space, maintenance, support, and training are recognized as the respective services are performed.

Included in revenue are refunds and credits issued to various customers. During the years ended December 31, 2011 and 2010, the total amount of refunds and credits was \$96,823 and \$68,000, respectively.

The Company also has an agreement with one of its major customers where the billable data will not exceed a set amount in any contract year, which is defined as October 1 through September 30. This agreement results in deferral of revenue on a fiscal year basis. The amount of deferred revenue was \$1,017,023 and \$1,295,314 at December 31, 2011 and 2010, respectively.

Advertising and Marketing

Advertising and marketing costs are expensed as incurred. In 2011 and 2010, advertising and marketing expense, included in selling, general and administrative expenses in the accompanying combined statements of income, was \$15,483 and \$8,882, respectively.

Income Taxes

PRISM Group, with the consent of its stockholder, has elected to be an "S" corporation under the Internal Revenue Code and similar state law. Similarly, PRISM Technologies is a tax pass through entity. Instead of paying income taxes, the stockholder/member reports the impact of the Company's operating results on a personal tax return. Therefore, there is no provision or liability for federal or state income taxes in the accompanying combined financial statements.

The accounting standard on accounting for uncertainty in income taxes addresses the determination of whether tax benefits claimed or expected to be claimed on a tax return should be recorded in the combined financial statements. Under that guidance, the Company may recognize the tax benefit from an uncertain tax position only if it is more likely than not that the tax position will be sustained on examination by taxing authorities based on the technical merits of the position. Tax positions include the tax-exempt status of the Company. The Company believes that it has appropriate support for any tax positions taken, and as such, does not have any uncertain tax positions that are material to the accompanying combined financial statements.

As of December 31, 2011, for federal tax purposes, the Company's 2009 through 2011 tax years remain open for examination by the tax authorities under the normal three-year statute of limitations.

Notes to Combined Financial Statements

December 31, 2011 and 2010

Sales Tax Payable

Taxes, if any, assessed by various governmental authorities on sales or licensing transactions are recorded as a liability, and reported on the accompanying combined balance sheets, until remitted to the applicable authorities. Such taxes are not included in revenues or expenses. As of December 31, 2011 and 2010, sales tax payable was \$210,800 and \$9,182, respectively.

Major Customers

The Company derived approximately 67% of its revenues from five customers in 2011 and 68% from four customers in 2010. As of December 31, 2011 and 2010, three customers constituted approximately 62% and 59% of trade accounts receivables, respectively.

Sale of Company

On August 1, 2012, the Company entered into an equity purchase agreement, whereby Sabre Inc., a Delaware corporation, acquired all of the outstanding stock and ownership interests of the Company. The total purchase price was approximately \$120 million.

Subsequent Events

Subsequent events have been evaluated through February 28, 2014, the date which the combined financial statements were available to be issued. Any subsequent events requiring recognition or disclosure as of December 31, 2011, have been incorporated into the combined financial statements herein.

3. Property and Equipment

Property and equipment consist of the following at December 31:

	2011	2010
Computers and equipment	\$ 3,328,129	\$ 2,997,295
Software	2,495,640	1,879,632
Leasehold improvements	153,550	153,550
Furniture and fixtures	34,451	34,451
Vehicles	_	37,310
	6,011,770	5,102,238
Less accumulated depreciation and amortization	4,180,361	3,386,403
Total property and equipment, net	\$ 1,831,409	\$ 1,715,835

During 2011, the Company sold equipment with an original cost basis of \$38,894 and a net book value of \$7,672 for \$7,488. During 2010, the Company sold fully depreciated equipment for \$1,220. Also, in 2010, computers and equipment with an original cost basis of \$4,093,241 and a net book value of \$454,804 were traded-in for similar equipment. The trade-in value was \$150,000, which resulted in a loss of \$304,804.

Notes to Combined Financial Statements

December 31, 2011 and 2010

4. Commitments and Contingencies

Leases

The Company leases its server facility under an operating lease, amended in December 2010 to expire in November 2015, with monthly minimum rental payments of \$4,664. The Company may extend the lease for an additional five years. Future minimum lease commitments are as follows:

Year ending December 31,	
2012	\$ 55,968
2013	55,968
2014	55,968
2015	51,304
Total minimum payments	\$219,208

Rent expense for the years ended December 31, 2011 and 2010, including common area maintenance and additional rent for space in 2010 no longer leased, was \$55,968 and \$85,056, respectively.

Contingencies

The Company is subject to various claims that arise in the ordinary course of business. Commercial insurance coverage is purchased to mitigate exposure to certain claims arising from such matters. In the opinion of management, the amount of the ultimate uninsured liability with respect to these actions will not materially affect the financial position, results of operations, or liquidity of the Company.

5. Employee Benefit Plan

The Company has a 401(k) defined contribution plan. Full-time employees are eligible to participate and the Company, at their discretion, may match a percentage of the participant's contribution. For the years ended December 31, 2011 and 2010, the Company's matching contribution to the plan was \$155,000 and \$156,611, respectively.

6. Member's Equity

PRISM Technologies is a single member LLC. Under the terms of the Operating Agreement, the term of PRISM Technologies is indefinite. Member's equity includes the sole member's original investment and contributions, distributions to the sole member, and as well as PRISM Technologies' accumulated loss.

Notes to Combined Financial Statements

December 31, 2011 and 2010

7. Restatements

The accompanying combined financial statements as of and for the years ended December 31, 2010 and 2009 have been restated to reflect adjustments made to the Company's previously issued 2010 combined financial statements. The following tables summarize the impact of the restatements on balances previously reported:

As of and for year ended December 31, 2010:

As of and for year ended December 31, 2010.		_	
	As Reported	Increase (Decrease)	As Restated
Balance sheet	713 Reported	(Decrease)	713 Restated
Current liabilities:			
Deferred revenue(a)	\$ —	\$ 1,295,314	\$ 1,295,314
Compensation accrual(b)	954,873	(343,598)	611,275
Total current liabilities	985,129	951,716	1,936,845
Stockholder's/member's equity:			
Affiliated member's equity	924,995	63,034	988,029
Retained earnings	10,966,057	(1,014,750)	9,951,307
Total stockholder's/member's equity	11,892,052	(951,716)	10,940,336
Statement of income			
Revenue:			
System software-airlines(a)	23,373,758	(922,725)	22,451,033
Expenses:			
Compensation(b)	7,493,786	(43,422)	7,450,364
Net income	14,619,880	(879,303)	13,740,577
Statement of cash flows			
Cash flows from operating activities:			
Net income	14,619,880	(879,303)	13,740,577
Adjustments to reconcile net income to net cash provided by operating activities			
Changes in assets and liabilities:			
Deferred revenue(a)	_	922,725	922,725
Compensation accrual(b)	94,658	(43,422)	51,236

An explanation of the adjustments is as follows:

- (a) Adjustment to reduce previously reported revenue
- (b) Adjustment to adjust over accrual of compensation and related compensation expense

As of and for year ended December 31, 2009:

	As Reported	Increase (Decrease)	As Restated
Balance sheet			
Stockholder's/member's equity:			
Affiliated member's equity	1,792,703	30,531	1,823,234
Retained earnings	9,095,650	(102,944)	8,992,706
Total stockholder's/member's equity	10,889,353	(72,413)	10,816,940



PART II INFORMATION NOT REQUIRED IN PROSPECTUS

Item 13. Other Expenses of Issuance and Distribution.

Estimated expenses (except for the SEC registration fee and FINRA filing fee) payable in connection with the sale of the common stock in this offering are as follows:

SEC registration fee	\$	52,811
FINRA filing fee		68,672
Printing and engraving expenses		300,000
Legal fees and expenses		350,000
Accounting fees and expenses		200,000
Transfer agent and registrar fees and expenses		8,600
Blue Sky fees and expenses		10,000
Miscellaneous		25,000
Total	\$1	,015,083

We will bear all of the expenses shown above.

Item 14. Indemnification of Directors and Officers.

Section 102 of the Delaware General Corporation Law, as amended ("DGCL") allows a corporation to eliminate or limit the personal liability of directors to a corporation or its stockholders for monetary damages for breach of fiduciary duty as a director, except where the director breached his duty of loyalty, failed to act in good faith, engaged in intentional misconduct or knowingly violated a law, authorized the payment of a dividend or approved a stock repurchase or redemption in violation of Delaware corporate law or engaged in a transaction from which the director obtained an improper personal benefit.

Section 145 of the DGCL provides, among other things, that a corporation may indemnify any person who was or is a party or is threatened to be made a party to any threatened, pending or completed action, suit or proceeding (other than an action by or in the right of the corporation) by reason of the fact that the person is or was a director, officer, employee or agent of the corporation, or is or was serving at the corporation's request as a director, officer, employee or agent of another corporation, partnership, joint venture, trust or other enterprise, against expenses (including attorneys' fees), judgments, fines and amounts paid in settlement actually and reasonably incurred by the person in connection with the action, suit or proceeding. The power to indemnify applies if (i) such person acted in good faith and in a manner he or she reasonably believed to be in or not opposed to the best interests of the corporation, and with respect to any criminal action or proceeding, had no reasonable cause to believe his conduct was unlawful or, (ii) to the extent that such person is a present or former director or officer of a corporation, such person is successful on the merits or otherwise in defense of any action, suit or proceeding. The power to indemnify applies to actions brought by or in the right of the corporation as well, but only to the extent of defense expenses (including attorneys' fees but excluding amounts paid in settlement) actually and reasonably incurred and not to any satisfaction of judgment or settlement of the claim itself, and with the further limitation that in such actions no indemnification shall be made in the event such person is adjusted to be liable to the corporation, unless a court determines that in light of all the circumstances indemnification should apply.

Section 174 of the DGCL provides, among other things, that a director who willfully and negligently approves of an unlawful payment of dividends or an unlawful stock purchase or redemption may be held liable for such actions to the full amount of the dividend unlawfully paid or the purchase or redemption of the corporation's stock, with interest from the time such liability accrued. A director who was either absent when the

unlawful actions were approved or dissented at the time may avoid liability by causing his or her dissent to such actions to be entered on the books containing the minutes of the meetings of the board of directors at the time the action occurred or immediately after the absent director receives notice of the unlawful acts.

Our Certificate of Incorporation provides that no director shall be personally liable to us or any of our stockholders for monetary damages for breach of fiduciary duty as a director, except to the extent such exemption from liability or limitation thereof is not permitted under the DGCL.

Our Bylaws provide that we will indemnify, to the fullest extent permitted by the DGCL, any person made or threatened to be made a party to any action or is involved in a proceeding by reason of the fact that the person is or was our director or officer, or our director or officer who, while a director or officer, is or was serving at the request of the company as a director, officer, employee, agent or manager of another corporation, partnership, limited liability company, joint venture, trust or other enterprise or non-profit entity, including service with respect to an employee benefit plan. Expenses incurred by a director or officer in defending against such legal proceedings are payable before the final disposition of the action, provided that the director or officer undertakes to repay us if it is later determined that he or she is not entitled to indemnification. Our Bylaws also provide that, subject to applicable law, the company may, by action of its board of directors, grant rights to indemnification and advancement of expenses to persons other than its directors and officers with such scope and effect as the board of directors may then determine.

We have entered into customary indemnification agreements with each of our directors that provide them, in general, with customary indemnification in connection with their service to us or on our behalf.

Insofar as indemnification for liabilities arising under the Securities Act may be permitted to directors, officers or persons controlling us pursuant to the foregoing provisions, we have been informed that, in the opinion of the SEC, such indemnification is against public policy as expressed in the Securities Act and is therefore unenforceable.

We maintain standard policies of insurance under which coverage is provided (a) to our directors and officers against loss rising from claims made by reason of breach of duty or other wrongful act, and (b) to us with respect to payments which we may make to such officers and directors pursuant to the above indemnification provision or otherwise as a matter of law for a privately held company.

The underwriting agreement, filed as Exhibit 1.1 to this registration statement, will provide for indemnification, under certain circumstances, by the underwriters of us and our officers and directors for certain liabilities arising under the Securities Act or otherwise.

Item 15. Recent Sales of Unregistered Securities.

Since January 1, 2011, the company has issued and sold the following securities without registration under the Securities Act.

2019 Notes Issuance

On May 9, 2012, Sabre GLBL issued \$400 million aggregate principal amount of the Initial 2019 Notes, bearing interest at a rate of 8.5% per annum to Morgan Stanley & Co. LLC, Goldman, Sachs & Co., Merrill, Lynch, Pierce, Fenner & Smith Incorporated, Deutsche Bank Securities Inc., Barclays Capital Inc., Natixis Securities Americas LLC and Mizuho Securities USA Inc. (collectively, the "Initial Purchasers") for aggregate consideration of \$393 million representing an aggregate underwriting discount of \$7 million from the aggregate offering price of \$400 million at which the Initial Purchasers subsequently resold the Initial 2019 Notes to investors.

On September 27, 2012, Sabre GLBL issued an additional \$400 million aggregate principal amount of senior secured notes due 2019, bearing interest at a rate of 8.5% per annum to the Initial Purchasers at an issue price of

103.5%, plus accrued and unpaid interest from May 9, 2012 (the "Add-On 2019 Notes"), for aggregate consideration of \$408.5 million with respect to such \$400 million of senior secured notes due 2019 representing an aggregate underwriting discount of \$5.5 million from the aggregate offering price of \$414 million at which the Initial Purchasers subsequently resold the Add-On 2019 Notes to investors.

For each of the offerings, the sale to the Initial Purchasers was made in reliance on the exemption from registration set forth in Section 4(a)(2) of the Securities Act. The Initial Purchasers resold the notes (i) to qualified institutional buyers in compliance with Rule 144A under the Securities Act and (ii) outside the United States to non-U.S. persons in offshore transactions in compliance with Regulation S under the Securities Act.

Option, Restricted Stock and RSU Issuances

Since January 1, 2011, we granted options to purchase an aggregate of 6,500,846 shares of our common stock under our equity compensation plans at exercise prices ranging from approximately \$8.18 to \$14.01 per share.

Since January 1, 2011, we granted 354,191 shares of restricted stock and 1,520,938 restricted stock units to be settled in shares of our common stock under our equity compensation plans. In addition, during the year ended December 31, 2013 and 2012, we issued 67,543 and 40,120 restricted stock units, respectively, pursuant to a restricted stock unit agreement.

During the year ended December 31, 2011, we issued 255,686 shares of our common stock upon exercise of vested options for aggregate consideration of \$1,200,620 under our equity compensation plans.

During the year ended December 31, 2012, we issued 718,006 shares of our common stock upon exercise of vested options for aggregate consideration of \$2,696,019 under our equity compensation plans.

During the year ended December 31, 2013, we issued 596,285 shares of our common stock upon exercise of vested options for aggregate consideration of \$2,933,089 under our equity compensation plans.

During the year ended December 31, 2014, we issued 3,453,509 shares of our common stock upon exercise of vested options for aggregate consideration of \$16,658,901.90 under our equity compensation plans.

We deemed the grants of stock options, restricted stock and RSUs prior to our initial public offering and the issuances of shares of common stock upon the exercise of stock options prior to our initial public offering described above as exempt from registration pursuant to Section 4(a)(2) of the Securities Act or in reliance on Rule 701 of the Securities Act as offers and sales of securities under compensatory benefit plans and contracts relating to compensation in compliance with Rule 701. Each of the recipients of securities in any transaction exempt from registration either received or had adequate access, through employment, business or other relationships, to information about us. For each of the transactions listed above, stock certificates were not issued, but appropriate legends were included at each issuance under the Management Stockholders' Agreement. There were no underwriters employed in connection with any of the transactions set forth above. We filed a registration statement on Form S-8 under the Securities Act covering all shares of common stock subject to outstanding awards or issuable pursuant to our equity compensation plans on May 16, 2014.

Redemption of Series A Preferred Stock

Prior to the closing of our initial public offering, we amended our Certificate of Incorporation and exercised our right to redeem all of our Series A Cumulative Preferred Stock. The amendment to our Certificate of Incorporation modified the redemption feature of the Series A Cumulative Preferred Stock to allow for settlement using cash, shares of our common stock or a mix of cash and shares of our common stock. On April 23, 2014, we redeemed all of our outstanding shares of Series A Cumulative Preferred Stock in exchange for 40,343,529 shares of our common stock, which were delivered pro rata to the holders thereof concurrently with the closing of our initial public offering.

Item 16. Exhibits and Financial Statement Schedules.

- (a) Exhibits: The list of exhibits is set forth beginning on page II-6 of this Registration Statement and is incorporated herein by reference.
- (b) Financial Statement Schedules: The following Financial Statement Schedule is included herein: Schedule II—Valuation and Qualifying Accounts, beginning on page F-105.

Item 17. Undertakings.

- * (f) The undersigned registrant hereby undertakes to provide to the underwriters at the closing specified in the underwriting agreement, certificates in such denominations and registered in such names as required by the underwriters to permit prompt delivery to each purchaser.
- * (h) Insofar as indemnification for liabilities arising under the Securities Act of 1933 may be permitted to directors, officers, and controlling persons of the registrant pursuant to the foregoing provisions, or otherwise, the registrant has been advised that in the opinion of the Securities and Exchange Commission such indemnification is against public policy as expressed in the Securities Act and is, therefore, unenforceable. In the event that a claim for indemnification against such liabilities (other than the payment by the registrant of expenses incurred or paid by a director, officer, or controlling person of the registrant in the successful defense of any action, suit or proceeding) is asserted by such director, officer, or controlling person in connection with the securities being registered, the registrant will, unless in the opinion of its counsel the matter has been settled by controlling precedent, submit to a court of appropriate jurisdiction the question whether such indemnification by it is against public policy as expressed in the Act and will be governed by the final adjudication of such issue.
 - * (i) The undersigned registrant hereby undertakes that:
- (1) For purposes of determining any liability under the Securities Act of 1933, the information omitted from the form of prospectus filed as part of this registration statement in reliance upon Rule 430A and contained in a form of prospectus filed by the registrant pursuant to Rule 424(b) (1) or (4) or 497(h) under the Securities Act shall be deemed to be part of this registration statement as of the time it was declared effective.
- (2) For the purpose of determining any liability under the Securities Act of 1933, each post-effective amendment that contains a form of prospectus shall be deemed to be a new registration statement relating to the securities offered therein, and the offering of such securities at that time shall be deemed to be the initial bona fide offering thereof.

^{*} Paragraph references correspond to those of Regulation S-K, Item 512.

SIGNATURES

Pursuant to the requirements of the Securities Act of 1933, the registrant has duly caused this registration statement to be signed on its behalf by the undersigned, thereunto duly authorized, in the city of Southlake, State of Texas on February 2, 2015.

SABRE CORPORATION

/s/ Thomas Klein

By: Thomas Klein

Title: President and Chief Executive Officer

Pursuant to the requirements of the Securities Act of 1933, as amended, this registration statement has been signed below by the following persons in the capacities and on the dates indicated.

Name	<u>Title</u>	<u>Date</u>
/s/ Thomas Klein Thomas Klein	President, Chief Executive Officer and Director (principal executive officer)	February 2, 2015
/s/ Richard A. Simonson Richard A. Simonson	Executive Vice President and Chief Financial Officer (principal financial officer)	February 2, 2015
* Jami Kindle	Vice President of Global Accounting (principal accounting officer)	February 2, 2015
* Lawrence W. Kellner	Chairman and Director	February 2, 2015
* George R. Bravante, Jr.	Director	February 2, 2015
* Gary Kusin	_ Director	February 2, 2015
* Greg Mondre	Director	February 2, 2015
*	Director	February 2, 2015
Judy Odom * Joseph Osnoss	Director	February 2, 2015
* Karl Peterson	Director	February 2, 2015
*By: /s/ Richard A. Simonson Name: Richard A. Simonson Title: Attorney-in-Fact	<u>-</u>	

EXHIBIT INDEX

Exhibit Number	Description of Exhibits
1.1*	Form of Underwriting Agreement
2.1†	Put-Call Acquisition Agreement, dated as of March 6, 2014 by and among Expedia, Inc., and Travelocity.com LP and Sabre GLBL Inc. (incorporated by reference to Exhibit 2.1 of Sabre Corporation's Amendment No. 1 to the Registration Statement on Form S-1 filed with the Securities and Exchange Commission on March 10, 2014).
2.2	Asset Purchase Agreement, dated as of January 23, 2015 by and among Expedia Inc., Sabre GLBL Inc., Travelocity.com LP and certain affiliates of Sabre GLBL Inc. and Travelocity.com LP (incorporated by reference to Exhibit 2.1 of Sabre Corporation's Current Report on Form 8-K filed with the Securities and Exchange Commission on January 26, 2015).
3.1	Third Amended and Restated Certificate of Incorporation of Sabre Corporation (incorporated by reference to Exhibit 3.1 of Sabre's Corporation Current Report on Form 8-K filed with the Securities and Exchange Commission on April 22, 2014).
3.2	Second Amended and Restated Bylaws of Sabre Corporation (incorporated by reference to Exhibit 3.2 of Sabre's Corporation Current Report on Form 8-K filed with the Securities and Exchange Commission on April 22, 2014).
4.1	Amended and Restated Registration Rights Agreement, dated as of April 23, 2014 by and among Sabre Corporation and the stockholders party thereto (incorporated by reference to Exhibit 4.1 of Sabre's Corporation Current Report on Form 8-K filed with the Securities and Exchange Commission on April 23, 2014).
4.2	Indenture, dated as of August 7, 2001, between Sabre Holdings Corporation and SunTrust Bank, as Trustee (incorporated by reference to Exhibit 4.2 of Sabre Corporation's Amendment No. 1 to the Registration Statement on Form S-1 filed with the Securities and Exchange Commission on March 10, 2014).
4.3	Second Supplemental Indenture, dated as of March 13, 2006, between Sabre Holdings Corporation and SunTrust Bank, as Trustee (incorporated by reference to Exhibit 4.3 of Sabre Corporation's Registration Statement on Form S-1 filed with the Securities and Exchange Commission on January 21, 2014).
4.4	Form of Senior Note due 2016 of Sabre Holdings Corporation (included in Exhibit 4.3).
4.5	Indenture, dated as of May 9, 2012, among Sabre Inc., Sabre Holdings Corporation, the subsidiary guarantors party thereto and Wells Fargo Bank, National Association, as trustee and collateral agent with respect to the 8.500% Senior Secured Notes due 2019 (incorporated by reference to Exhibit 4.5 of Sabre Corporation's Registration Statement on Form S-1 filed with the Securities and Exchange Commission on January 21, 2014).
4.6	Form of 8.500% Senior Secured Note due 2019 of Sabre Inc. (included in Exhibit 4.5).
4.7	First Supplemental Indenture, dated as of December 31, 2012, among Sabre Inc., TVL Common, Inc., as subsidiary guarantor, the subsidiary guarantors party thereto and Wells Fargo Bank, National Association, as trustee (incorporated by reference to Exhibit 4.7 of Sabre Corporation's Registration Statement on Form S-1 filed with the Securities and Exchange Commission on January 21, 2014).
4.8	Form of Amended and Restated Registration Rights Agreement by and among Sabre Corporation and certain stockholders (incorporated by reference to Exhibit 4.8 of Sabre Corporation's Amendment No. 4 to the Registration Statement on Form S-1 filed with the Securities and Exchange Commission on March 31, 2014).

Exhibit Number	Description of Exhibits
5.1**	Opinion of Young Conaway Stargatt & Taylor, LLP.
10.1	Loan Agreement, dated March 29, 2007, between Sabre Headquarters, LLC, as borrower, and JPMorgan Chase Bank, N.A., as lender (incorporated by reference to Exhibit 10.1 of Sabre Corporation's Registration Statement on Form S-1 filed with the Securities and Exchange Commission on January 21, 2014).
10.2	Amendment and Restatement Agreement, dated as of February 19, 2013, among Sabre Inc., Sabre Holdings Corporation, the subsidiary guarantors party thereto, the lenders party thereto, Deutsche Bank AG New York Branch, as administrative agent and Bank of America, N.A. as successor administrative agent (incorporated by reference to Exhibit 10.2 of Sabre Corporation's Amendment No. 1 to the Registration Statement on Form S-1 filed with the Securities and Exchange Commission on March 10, 2014).
10.3	Amended and Restated Guaranty, dated as of February 19, 2013, among Sabre Holdings Corporation, certain subsidiaries of Sabre Inc. from time to time party thereto and Bank of America, N.A., as administrative agent (incorporated by reference to Exhibit 10.3 of Sabre Corporation's Registration Statement on Form S-1 filed with the Securities and Exchange Commission on January 21, 2014).
10.4	Amended and Restated Pledge and Security Agreement, dated as of February 19, 2013, among Sabre Holdings Corporation, Sabre Inc., certain subsidiaries of Sabre Inc. from time to time party thereto and Bank of America, N.A., as administrative agent for the secured parties (incorporated by reference to Exhibit 10.4 of Sabre Corporation's Registration Statement on Form S-1 filed with the Securities and Exchange Commission on January 21, 2014).
10.5	First-Lien Intercreditor Agreement, dated as of May 9, 2012, among Sabre Inc., Sabre Holdings Corporation, the other grantors party thereto, Deutsche Bank AG New York Branch, as administrative agent and authorized representative for the Credit Agreement secured parties, Wells Fargo Bank, National Association, as the Initial First-Lien Collateral Agent and initial additional authorized representative, each Additional First-Lien Collateral Agent and each additional Authorized Representative (incorporated by reference to Exhibit 10.5 of Sabre Corporation's Registration Statement on Form S-1 filed with the Securities and Exchange Commission on January 21, 2014).
10.6	Pledge and Security Agreement, dated as of May 9, 2012, among Sabre Inc., Sabre Holdings Corporation, the subsidiary guarantors party thereto, and Wells Fargo Bank, National Association, as collateral agent (incorporated by reference to Exhibit 10.6 of Sabre Corporation's Registration Statement on Form S-1 filed with the Securities and Exchange Commission on January 21, 2014).
10.7	First Incremental Term Facility Amendment to Amended and Restated Credit Agreement, dated as of September 30, 2013, among Sabre Inc., Sabre Holdings Corporation, the subsidiary guarantors party thereto, and Bank of America, N.A., as incremental term lender and administrative agent (incorporated by reference to Exhibit 10.7 of Sabre Corporation's Registration Statement on Form S-1 filed with the Securities and Exchange Commission on January 21, 2014).
10.8+	Sovereign Holdings, Inc. Management Equity Incentive Plan adopted June 11, 2007, as amended April 22, 2010 (incorporated by reference to Exhibit 10.8 of Sabre Corporation's Registration Statement on Form S-1 filed with the Securities and Exchange Commission on January 21, 2014).
10.9+	Form of Non-Qualified Stock Option Grant Agreement under Sovereign Holdings, Inc. Management Equity Incentive Plan adopted June 11, 2007, as amended April 22, 2010 (incorporated by reference to Exhibit 10.9 of Sabre Corporation's Registration Statement on Form S-1 filed with the Securities and Exchange Commission on January 21, 2014).

Exhibit Number	Description of Exhibits
10.10+	Form of Travelocity.com LLC Stock Option Grant Agreement (incorporated by reference to Exhibit 10.10 of Sabre Corporation's Registration Statement on Form S-1 filed with the Securities and Exchange Commission on January 21, 2014).
10.11+	Restricted Stock Grant Agreement, dated April 25, 2011, between Sovereign Holdings, Inc. and Carl Sparks (incorporated by reference to Exhibit 10.11 of Sabre Corporation's Registration Statement on Form S-1 filed with the Securities and Exchange Commission on January 21, 2014).
10.12+	Sovereign Holdings, Inc. Stock Incentive Plan Stock-Settled SARs with Respect to Travelocity Equity, adopted April 5, 2012 (incorporated by reference to Exhibit 10.12 of Sabre Corporation's Registration Statement on Form S-1 filed with the Securities and Exchange Commission on January 21, 2014).
10.13+	Form of Stock Appreciation Rights Grant Agreement under the Sovereign Holdings, Inc. Stock Incentive Plan Stock-Settled SARs with Respect to Travelocity Equity (incorporated by reference to Exhibit 10.13 of Sabre Corporation's Registration Statement on Form S-1 filed with the Securities and Exchange Commission on January 21, 2014).
10.14+	Amended and Restated Sovereign Holdings, Inc. Stock Incentive Plan for Travelocity's CEO Stock-Settled SARs with Respect to Travelocity Equity, adopted March 15, 2011, as amended and restated May 3, 2012 (incorporated by reference to Exhibit 10.14 of Sabre Corporation's Registration Statement on Form S-1 filed with the Securities and Exchange Commission on January 21, 2014).
10.15+	Amended and Restated Stock Appreciation Rights Grant Agreement, dated May 15, 2012 between Sovereign Holdings, Inc. and Carl Sparks under the Amended and Restated Sovereign Holdings, Inc. Stock Incentive Plan for Travelocity's CEO Stock-Settled SARs with Respect to Travelocity Equity (incorporated by reference to Exhibit 10.15 of Sabre Corporation's Registration Statement on Form S-1 filed with the Securities and Exchange Commission on January 21, 2014).
10.16+	Sovereign Holdings, Inc. 2012 Management Equity Incentive Plan adopted September 14, 2012 (incorporated by reference to Exhibit 10.16 of Sabre Corporation's Registration Statement on Form S-1 filed with the Securities and Exchange Commission on January 21, 2014).
10.17+	Form of Non-Qualified Stock Option Grant Agreement under the Sovereign Holdings, Inc. 2012 Management Equity Incentive Plan (incorporated by reference to Exhibit 10.17 of Sabre Corporation's Registration Statement on Form S-1 filed with the Securities and Exchange Commission on January 21, 2014).
10.18+	Form of Restricted Stock Unit Grant Agreement under the Sovereign Holdings, Inc. 2012 Management Equity Incentive Plan (incorporated by reference to Exhibit 10.18 of Sabre Corporation's Registration Statement on Form S-1 filed with the Securities and Exchange Commission on January 21, 2014).
10.19+	Restricted Stock Unit Grant Agreement, dated November 1, 2012, between Sovereign Holdings, Inc. and Carl Sparks (incorporated by reference to Exhibit 10.19 of Sabre Corporation's Registration Statement on Form S-1 filed with the Securities and Exchange Commission on January 21, 2014).
10.20+	Form of Restricted Stock Unit Grant Agreement for Non-Employee Directors under the Sovereign Holdings, Inc. 2012 Management Equity Incentive Plan (incorporated by reference to Exhibit 10.20 of Sabre Corporation's Registration Statement on Form S-1 filed with the Securities and Exchange Commission on January 21, 2014).
10.21+	Form of Non-Qualified Stock Option Grant Agreement for Non-Employee Directors under the Sovereign Holdings, Inc. 2012 Management Equity Incentive Plan (incorporated by reference to Exhibit 10.21 of Sabre Corporation's Registration Statement on Form S. 1 filed with the Securities and Exchange Commission on January 21, 2014).

Exhibit Number	Description of Exhibits
10.22+	Employment Agreement by and among Sabre Holdings Corporation, Sabre Inc., Sovereign Holdings, Inc. and Thomas Klein, dated August 14, 2013(incorporated by reference to Exhibit 10.22 of Sabre Corporation's Registration Statement on Form S-1 filed with the Securities and Exchange Commission on January 21, 2014).
10.23+	Employment Agreement by and among Sovereign Holdings, Inc., Travelocity.com, L.P. and Carl Sparks, dated March 22, 2011 (incorporated by reference to Exhibit 10.23 of Sabre Corporation's Registration Statement on Form S-1 filed with the Securities and Exchange Commission on January 21, 2014).
10.24+	Employment Agreement by and between Sovereign Holdings, Inc. and William Robinson, dated December 5, 2013 (incorporated by reference to Exhibit 10.24 of Sabre Corporation's Registration Statement on Form S-1 filed with the Securities and Exchange Commission on January 21, 2014).
10.25+	Employment Agreement by and between Sovereign Holdings, Inc. and Michael S. Gilliland, dated June 11, 2007 (incorporated by reference to Exhibit 10.24 of Sabre Corporation's Registration Statement on Form S-1 filed with the Securities and Exchange Commission on January 21, 2014).
10.26+	Amendment No. 1 to Employment Agreement by and between Sovereign Holdings, Inc. and Michael S. Gilliland, dated December 31, 2008 (incorporated by reference to Exhibit 10.26 of Sabre Corporation's Registration Statement on Form S-1 filed with the Securities and Exchange Commission on January 21, 2014).
10.27+	Amendment No. 2 to Employment Agreement by and between Sovereign Holdings, Inc. and Michael S. Gilliland, dated June 26, 2009 (incorporated by reference to Exhibit 10.27 of Sabre Corporation's Registration Statement on Form S-1 filed with the Securities and Exchange Commission on January 21, 2014).
10.28+	Amendment No. 3 to Employment Agreement by and between Sovereign Holdings, Inc. and Michael S. Gilliland, dated June 30, 2012 (incorporated by reference to Exhibit 10.28 of Sabre Corporation's Registration Statement on Form S-1 filed with the Securities and Exchange Commission on January 21, 2014).
10.29+	Revision to Amendment No. 3 to Employment Agreement by and between Sovereign Holdings, Inc. and Michael S. Gilliland, dated January 9, 2013 (incorporated by reference to Exhibit 10.29 of Sabre Corporation's Registration Statement on Form S-1 filed with the Securities and Exchange Commission on January 21, 2014).
10.30+	Employment Agreement by and between Sovereign Holdings, Inc. and Mark Miller, dated July 31, 2009 (incorporated by reference to Exhibit 10.30 of Sabre Corporation's Registration Statement on Form S-1 filed with the Securities and Exchange Commission on January 21, 2014).
10.31+	Letter Agreement by and among Sovereign Holdings, Inc., TVL Common, Inc. and Mark Miller, dated April 12, 2013 (incorporated by reference to Exhibit 10.31 of Sabre Corporation's Registration Statement on Form S-1 filed with the Securities and Exchange Commission on January 21, 2014).
10.32+	Employment Agreement by and between Sovereign Holdings, Inc. and Deborah Kerr, dated March 7, 2013 (incorporated by reference to Exhibit 10.32 of Sabre Corporation's Registration Statement on Form S-1 filed with the Securities and Exchange Commission on January 21, 2014).
10.33+	Employment Agreement by and between Sovereign Holdings, Inc. and Rick Simonson, dated March 5, 2013 (incorporated by reference to Exhibit 10.33 of Sabre Corporation's Registration Statement on Form S-1 filed with the Securities and Exchange Commission on January 21, 2014).
10.34+	Letter Agreement by and between Sovereign Holdings, Inc., and Michael Gilliland, dated September 18, 2013 (incorporated by reference to Exhibit 10.34 of Sabre Corporation's Registration Statement on Form S-1 filed with the Securities and Exchange Commission on January 21, 2014).

Exhibit Number	Description of Exhibits
10.35+	Employment Agreement by and between Sovereign Holdings, Inc. and Sterling Miller, dated July 31, 2009 (incorporated by reference to Exhibit 10.35 of Sabre Corporation's Registration Statement on Form S-1 filed with the Securities and Exchange Commission on January 21, 2014).
10.36+	Employment Agreement by and between Sovereign Holdings, Inc. and Hugh Jones, dated July 29, 2009 (incorporated by reference to Exhibit 10.36 of Sabre Corporation's Registration Statement on Form S-1 filed with the Securities and Exchange Commission on January 21, 2014).
10.37+	Employment Agreement by and between Sovereign Holdings, Inc. and Greg Webb, dated February 2, 2011 (incorporated by reference to Exhibit 10.37 of Sabre Corporation's Registration Statement on Form S-1 filed with the Securities and Exchange Commission on January 21, 2014).
10.38	Amendment No. 1 to Amended and Restated Credit Agreement, dated as of February 20, 2014, among Sabre GLBL Inc., Sabre Holdings Corporation, each of the other Loan Parties, Bank of America, N.A., as administrative agent and the Lenders thereto (incorporated by reference to Exhibit 10.38 of Sabre Corporation's Amendment No. 1 to the Registration Statement on Form S-1 filed with the Securities and Exchange Commission on March 10, 2014).
10.39	First Revolver Extension Amendment to Amended and Restated Credit Agreement, dated as of February 20, 2014, among Sabre GLBL Inc., Sabre Holdings Corporation, each of the other Loan Parties, Bank of America, N.A., as administrative agent and the Revolving Credit Lenders thereto (incorporated by reference to Exhibit 10.39 of Sabre Corporation's Amendment No. 1 to the Registration Statement on Form S-1 filed with the Securities and Exchange Commission on March 10, 2014).
10.40	First Incremental Revolving Credit Facility Amendment to Amended and Restated Credit Agreement, dated as of February 20, 2014, among Sabre GLBL Inc., Sabre Holdings Corporation, each of the other Loan Parties, Bank of America, N.A., as administrative agent and the Revolving Credit Lenders thereto (incorporated by reference to Exhibit 10.40 of Sabre Corporation's Amendment No. 1 to the Registration Statement on Form S-1 filed with the Securities and Exchange Commission on March 10, 2014).
10.41†	Second Amended and Restated Information Technology Services Agreement, dated as of January 31, 2012, between HP Enterprise Services, LLC, as provider, and Sabre Inc. (incorporated by reference to Exhibit 10.41 of Sabre Corporation's Amendment No. 1 to the Registration Statement on Form S-1 filed with the Securities and Exchange Commission on March 10, 2014).
10.42†	Amendment Number One to Second Amended and Restated Information Technology Services Agreement, dated as of September 14, 2012, between HP Enterprise Services, LLC, as provider, and Sabre Inc. (incorporated by reference to Exhibit 10.42 of Sabre Corporation's Amendment No. 1 to the Registration Statement on Form S-1 filed with the Securities and Exchange Commission on March 10, 2014).
10.43†	Amendment Number Two to Second Amended and Restated Information Technology Services Agreement, dated as of July 15, 2013, between HP Enterprise Services, LLC, as provider, and Sabre Inc. (incorporated by reference to Exhibit 10.43 of Sabre Corporation's Amendment No. 1 to the Registration Statement on Form S-1 filed with the Securities and Exchange Commission on March 10, 2014).
10.44	Income Tax Receivable Agreement dated as of April 23, 2014 between Sabre Corporation and Sovereign Manager Co-Invest, LLC (incorporated by reference to Exhibit 10.1 of Sabre's Corporation Current Report on Form 8-K filed with the Securities and Exchange Commission on April 23, 2014).

Exhibit Number	Description of Exhibits
10.45	Amended and Restated Stockholders' Agreement dated as of April 23, 2014 by and among Sabre Corporation and the stockholders party thereto (incorporated by reference to Exhibit 10.2 of Sabre's Corporation Current Report on Form 8-K filed with the Securities and Exchange Commission on April 23, 2014).
10.46+	Form of Director and Officer Indemnification Agreement (incorporated by reference to Exhibit 10.46 of Sabre Corporation's Amendment No. 6 to the Registration Statement on Form S-1 filed with the Securities and Exchange Commission on April 4, 2014).
10.47+	Letter by and between Sovereign Holdings, Inc., Sabre Holdings Corporation and Sabre Inc. and Lawrence W. Kellner, dated August 30, 2013 (incorporated by reference to Exhibit 10.47 of Sabre Corporation's Amendment No. 3 to the Registration Statement on Form S-1 filed with the Securities and Exchange Commission on March 26, 2014).
10.48+	Sabre Corporation 2014 Omnibus Incentive Compensation Plan (incorporated by reference to Exhibit 10.48 of Sabre Corporation's Amendment No. 3 to the Registration Statement on Form S-1 filed with the Securities and Exchange Commission on March 26, 2014).
10.49+	Form of Restricted Stock Unit Grant Agreement under the Sabre Corporation 2014 Omnibus Incentive Compensation Plan (incorporated by reference to Exhibit 10.49 of Sabre Corporation's Amendment No. 3 to the Registration Statement on Form S-1 filed with the Securities and Exchange Commission on March 26, 2014).
10.50+	Form of Non-Qualified Stock Option Grant Agreement under the Sabre Corporation 2014 Omnibus Incentive Compensation Plan (incorporated by reference to Exhibit 10.50 of Sabre Corporation's Amendment No. 3 to the Registration Statement on Form S-1 filed with the Securities and Exchange Commission on March 26, 2014).
10.51+	Form of Restricted Stock Unit Annual Grant Agreement for Non-Employee Directors under the Sabre Corporation 2014 Omnibus Incentive Compensation Plan (incorporated by reference to Exhibit 10.51 of Sabre Corporation's Amendment No. 3 to the Registration Statement on Form S-1 filed with the Securities and Exchange Commission on March 26, 2014).
10.52+	Form of Restricted Stock Unit Initial Grant Agreement for Non-Employee Directors under the Sabre Corporation 2014 Omnibus Incentive Compensation Plan (incorporated by reference to Exhibit 10.52 of Sabre Corporation's Amendment No. 3 to the Registration Statement on Form S-1 filed with the Securities and Exchange Commission on March 26, 2014).
10.53	Supplement No. 1, dated as of December 31, 2012, to the Pledge and Security Agreement dated as of May 9, 2012, among Sabre Holdings Corporation, Sabre Inc., the subsidiary guarantors and Wells Fargo Bank, National Association, as collateral agent for the secured parties (incorporated by reference to Exhibit 10.53 of Sabre Corporation's Amendment No. 4 to the Registration Statement on Form S-1 filed with the Securities and Exchange Commission on March 31, 2014).
10.54+	Letter Agreement by and between Sabre and Carl Sparks dated April 21, 2014 (incorporated by reference to Exhibit 10.54+ of Sabre Corporation's Current Report on Form 10-Q filed with the Securities and Exchange Commission on November 12, 2014).
10.55+	Employment Agreement by and between Sabre Corporation and Rachel Gonzalez dated September 2, 2014 (incorporated by reference to Exhibit 10.55+ of Sabre's Corporation Current Report on Form 10-Q filed with the Securities and Exchange Commission on November 12, 2014).
10.56+**	Letter Agreement by and between Sabre Corporation and Sterling Miller dated October 20, 2014.
10.57+**	Sabre Corporation Non-Employee Directors Compensation Deferral Plan dated October 29, 2014.
10.58*	Form of Second Amended and Restated Stockholders' Agreement by and among Sabre Corporation and the stockholders party thereto.

Exhibit <u>Number</u>	Description of Exhibits
21.1	List of Subsidiaries (incorporated by reference to Exhibit 21.1 of Sabre Corporation's Amendment No. 6 to the Registration Statement on Form S-1 filed with the Securities and Exchange Commission on April 4, 2014).
23.1**	Consent of Young Conaway Stargatt & Taylor, LLP (included in Exhibit 5.1).
23.2*	Consent of Ernst & Young LLP.
23.3*	Consent of REDW LLC.
24.1**	Powers of Attorney (included on signature page).
101.INS**	XBRL Instance Document
101.SCH**	XBRL Taxonomy Extension Schema
101.CAL**	XBRL Taxonomy Extension Calculation Linkbase
101.DEF**	XBRL Taxonomy Extension Definition Linkbase
101.LAB**	XBRL Taxonomy Extension Label Linkbase
101.PRE**	XBRL Taxonomy Extension Presentation Linkbase

Indicates management contract or compensatory plan or arrangement.

Confidential treatment has been granted to portions of this exhibit by the Securities and Exchange Commission.

Filed herewith. Previously filed.

Sabre Corporation

Common Stock, Par Value \$0.01 per Share

Underwriting Agreement

], 2015

Goldman, Sachs & Co.
Merrill, Lynch, Pierce, Fenner & Smith
Incorporated
As representatives of the several Underwriters
named in Schedule I hereto

c/o Goldman, Sachs & Co. 200 West Street New York, New York 10282

c/o Merrill, Lynch, Pierce, Fenner & Smith Incorporated 222 Broadway New York, New York 10038

Ladies and Gentlemen:

Certain stockholders of Sabre Corporation, a Delaware corporation (the "Company"), named in Schedule II hereto (the "Selling Stockholders"), propose, subject to the terms and conditions stated herein, to sell to the Underwriters named in Schedule I hereto (the "Underwriters") for whom Goldman, Sachs & Co. and Merrill, Lynch, Pierce, Fenner & Smith Incorporated are acting as representatives (in such capacity, the "Representatives") an aggregate of [] shares of common stock, par value \$0.01 per share ("Stock") of the Company and, at the election of the Underwriters, up to [] additional shares of Stock. The aggregate of [] shares of Stock to be sold by the Selling Stockholders is herein called the "Firm Shares" and the aggregate of [] additional shares of Stock to be sold by the Selling Stockholders at the election of the Underwriters is herein called the "Optional Shares"). The Firm Shares and the Optional Shares that the Underwriters elect to purchase pursuant to Section 2 hereof being collectively called the "Shares".

- 1. (A) The Company represents and warrants to, and agrees with, each of the Underwriters and each of the Selling Stockholders that:
- (a) A registration statement on Form S–1 (File No. 333-201682) (the "Initial Registration Statement") in respect of the Shares has been filed with the Securities and Exchange Commission (the "Commission"); the Initial Registration Statement and any post-effective amendment thereto, each in the form heretofore delivered to you and, excluding exhibits thereto, to you for each of the other Underwriters, have been declared effective by the

Commission in such form; other than a registration statement, if any, increasing the size of the offering (a "Rule 462(b) Registration Statement"), filed pursuant to Rule 462(b) under the Securities Act of 1933, as amended (the "Act"), which became effective upon filing, no other document with respect to the Initial Registration Statement has heretofore been filed with the Commission; and no stop order suspending the effectiveness of the Initial Registration Statement, any post-effective amendment thereto or the Rule 462(b) Registration Statement, if any, has been issued and no proceeding for that purpose has been initiated or, to the Company's knowledge, threatened by the Commission (any preliminary prospectus included in the Initial Registration Statement or filed with the Commission pursuant to Rule 424(a) under the Act is hereinafter called a "Preliminary Prospectus"; the various parts of the Initial Registration Statement and the Rule 462(b) Registration Statement, if any, including all exhibits thereto and including the information contained in the form of final prospectus filed with the Commission pursuant to Rule 424(b) under the Act in accordance with Section 5(a) hereof and deemed by virtue of Rule 430A under the Act to be part of the Initial Registration Statement at the time it was declared effective, each as amended at the time such part of the Initial Registration Statement became effective or such part of the Rule 462(b) Registration Statement, if any, became or hereafter becomes effective, are hereinafter collectively called the "Registration Statement"; the Preliminary Prospectus relating to the Shares that was included in the Registration Statement immediately prior to the Applicable Time (as defined in Section 1(A)(c) hereof) is hereinafter called the "Prospectus"; such final prospectus" as defined in Rule 433 under the Act relating to the Shares is hereinafter called the "Prospectus"; and any "issuer free writing prospectus" as defined in Rule 433 under the Act relating to the Shares is here

- (b) No order preventing or suspending the use of any Preliminary Prospectus or any Issuer Free Writing Prospectus has been issued by the Commission, and each Preliminary Prospectus, at the time of filing thereof, conformed in all material respects to the requirements of the Act and the rules and regulations of the Commission thereunder, and did not contain an untrue statement of a material fact or omit to state a material fact required to be stated therein or necessary to make the statements therein, in the light of the circumstances under which they were made, not misleading; provided, however, that this representation and warranty shall not apply to any statements or omissions made in reliance upon and in conformity with information furnished in writing to the Company by an Underwriter through a Representative expressly for use therein;
- (c) For the purposes of this Underwriting Agreement (the "Agreement"), the "Applicable Time" is [] [a][p].m. (Eastern time) on the date of this Agreement; the Pricing Prospectus, as supplemented by the information listed on Schedule III(b) hereto, taken together (collectively, the "Pricing Disclosure Package"), as of the Applicable Time, did not include any untrue statement of a material fact or omit to state any material fact necessary in order to make the statements therein, in the light of the circumstances under which they were made, not misleading; and each Issuer Free Writing Prospectus or the Prospectus and each such Issuer Free Writing Prospectus, as supplemented by and taken together with the Pricing Disclosure Package, as of the Applicable Time, did not include any untrue statement of a material fact or omit to state any material fact necessary in order to make the statements therein, in the light of the circumstances under which they were made, not misleading; provided, however, that this representation and warranty shall not apply to statements or omissions made in reliance upon and in conformity with information furnished in writing to the Company by an Underwriter through the Representatives expressly for use therein;

- (d) The Registration Statement conforms, and the Prospectus and any further amendments or supplements to the Registration Statement and the Prospectus will conform, in all material respects to the applicable requirements of the Act and the rules and regulations of the Commission thereunder and do not and will not, as of the applicable effective date as to each part of the Registration Statement and as of the applicable filing date as to the Prospectus and any amendment or supplement thereto, contain an untrue statement of a material fact or omit to state a material fact required to be stated therein or necessary to make the statements therein not misleading and any materials or information provided to investors in connection with the marketing of the Offering of the Shares, including any road show or investor presentations (whether in person or electronically), when considered with the Pricing Prospectus, does not contain any untrue statement of a material fact or omit to state a material fact necessary to make the statements therein not misleading; provided, however, that this representation and warranty shall not apply to any statements or omissions made in reliance upon and in conformity with information furnished in writing to the Company by an Underwriter through a Representative expressly for use therein;
- (e) Except as would not, individually or in the aggregate, reasonably be expected to have a material adverse effect on the business, properties, assets, financial position, equity or results of operations or prospects of the Company and its subsidiaries taken as a whole (a "Material Adverse Effect"), neither the Company nor any of its subsidiaries has sustained since the date of the latest audited financial statements included in the Pricing Prospectus any loss or interference with its business from fire, explosion, flood or other calamity, whether or not covered by insurance, or from any labor dispute or court or governmental action, order or decree, otherwise than as set forth or contemplated in the Pricing Prospectus; and, since the respective dates as of which information is given in the Registration Statement and the Pricing Prospectus, there has not been any change in the capital stock (other than as a result of the exercise of stock options, exercise of stock appreciation rights, the vesting of restricted stock units or the granting or forfeiture of stock options, restricted stock units or other equity awards in the ordinary course of business pursuant to the Company's equity incentive plans that are described in the Registration Statement) or long-term debt (other than borrowings, if any, under the Credit Facility (as defined in the Registration Statement)) of the Company or any of its subsidiaries or any material adverse change, or any development involving a prospective material adverse change, in or affecting the general affairs, management, financial position, stockholders' equity or results of operations of the Company and its subsidiaries, taken as a whole, otherwise than as set forth or contemplated in the Pricing Prospectus;
- (f) The Company and its subsidiaries have good and marketable title in fee simple to all real property and good and marketable title to all personal property owned by them, in each case free and clear of all liens, encumbrances and defects except such as are described in the Pricing Prospectus or such as do not materially affect the value of such property and do not materially interfere with the use made and proposed to be made of such property by the Company and its subsidiaries; and any real property and buildings held under lease by the Company and its subsidiaries are held by them under valid, subsisting and enforceable leases with such exceptions as are not material and do not materially interfere with the use made and proposed to be made of such property and buildings by the Company and its subsidiaries;

- (g) The Company and its subsidiaries have been duly incorporated, formed or organized, as applicable, and each is validly existing as a corporation or other entity in good standing (or the local equivalent) under the laws of the jurisdiction in which it was incorporated, formed or organized, as applicable, with power and authority (corporate or other) to own its properties and conduct its business as described in the Pricing Prospectus, and has been duly qualified as a foreign corporation for the transaction of business and is in good standing (or the local equivalent) under the laws of each other jurisdiction in which it owns or leases properties or conducts any business so as to require such qualification, except where the failure to be so qualified or be in good standing (or the local equivalent) would not, individually or the in the aggregate, reasonably be expected to have a Material Adverse Effect;
- (h) The Company has an authorized and outstanding capitalization as set forth in the Pricing Prospectus and all of the issued shares of capital stock of the Company (including the Shares to be sold by the Selling Stockholders) have been duly and validly authorized and issued and are fully paid and non-assessable and conform in all material respects to the description of the Stock contained in the Pricing Disclosure Package and the Prospectus; and all of the issued shares of capital stock of each subsidiary of the Company that are owned directly or indirectly by the Company have been duly and validly authorized and issued, are fully paid and non-assessable and (except for directors' qualifying shares and except as otherwise set forth in the Pricing Prospectus) are owned directly or indirectly by the Company, free and clear of all liens, encumbrances, equities or claims, except as described in the Pricing Prospectus;
 - (i) [Reserved];
 - (j) This Agreement has been duly authorized, executed and delivered by the Company;
- (k) Prior to the date hereof, none of the Company, its subsidiaries or any of their respective affiliates has taken any action which is designed to or which has constituted or which would reasonably have been expected to cause or result in stabilization or manipulation of the price of any security of the Company in connection with the offering of the Shares;
- (1) The sale of the Shares to be sold by the Selling Stockholders and the compliance by the Company with this Agreement and the consummation of the transactions herein contemplated will not (A) conflict with or result in a breach or violation of any of the terms or provisions of, or constitute a default under any indenture, mortgage, deed of trust, loan agreement, lease or other agreement or instrument to which the Company or any of its subsidiaries is a party or by which the Company or any of its subsidiaries is bound or to which any of the property or assets of the Company or any of its subsidiaries is subject, (B) conflict with or result in any violations of any provision of the certificate of incorporation or by-laws of the Company or any of its subsidiaries, or (C) conflict with or result in any violations of any statute or any order, rule or regulation of any court or governmental agency or body having jurisdiction over the Company or any of its subsidiaries or any of their properties, except, in the case of clauses (A) and (C), for such conflicts, breaches, violations or defaults as would not, individually or in the aggregate, reasonably be expected to have a Material Adverse Effect or have a material adverse effect on the ability of the Company and its subsidiaries to consummate the transactions; and no consent, approval, authorization, order, registration or qualification of or with any such court or governmental agency or body is required for the sale of the Shares, except for the registration under the Act of the Shares, such consents,

approvals, authorizations, orders, registrations or qualifications as may be required under state securities or Blue Sky laws in connection with the purchase and distribution of the Shares by the Underwriters, the approval for listing of the Shares on the Exchange (as defined herein), the approval of the underwriting terms and arrangements by the Financial Industry Regulatory Authority, Inc. ("FINRA") and except where the failure to obtain any such consent, approval, authorization, order, registration or qualification would not reasonably be expected, individually or in the aggregate, to have a Material Adverse Effect;

- (m) Neither the Company nor any of its subsidiaries is (i) in violation of its certificate of incorporation or by-laws or similar organizational documents or (ii) in default in the performance or observance of any obligation, agreement, covenant or condition contained in any indenture, mortgage, deed of trust, loan agreement, lease or other agreement or instrument to which it is a party or by which it or any of its properties may be bound, except in the case of clauses (i) (if such entity is a subsidiary) and (ii), for such violation or default, as applicable, as would not, individually or in the aggregate, result in a Material Adverse Effect;
- (n) The statements set forth in the Pricing Prospectus and the Prospectus under the caption "Description of Capital Stock", insofar as they purport to constitute a summary of the terms of the Stock, under the captions "Material U.S. Federal Income and Estate Tax Considerations to Non-U.S. Holders," "Underwriting (Conflicts of Interest)" and "Shares Eligible for Future Sale", insofar as they purport to describe the provisions of the laws and documents referred to therein, are accurate and complete summaries in all material respects;
- (o) Other than as set forth in the Pricing Prospectus, there are no legal or governmental proceedings pending to which the Company or any of its subsidiaries is a party or of which any property or assets of the Company or any of its subsidiaries is the subject which, if determined adversely to the Company or any of its subsidiaries, would individually or in the aggregate have a Material Adverse Effect; and, to the Company's knowledge, no such proceedings are threatened or contemplated by governmental authorities or threatened by others;
- (p) The Company is not and, after giving effect to the offering and sale of the Shares, will not be required to register as an "investment company", as such term is defined in the Investment Company Act of 1940, as amended (the "Investment Company Act");
- (q) At the time of filing the Initial Registration Statement the Company was not and is not an "ineligible issuer," as defined in Rule 405 under the Act;
- (r) The Company maintains a system of internal accounting controls that are sufficient to provide reasonable assurance regarding the reliability of financial reporting and the preparation of financial statements for external purposes in accordance with generally accepted accounting principles (it being understood that this subsection shall not require the Company to comply with Section 404 of the Sarbanes Oxley Act of 2002 as of an earlier date than it would otherwise be required to so comply under applicable law), including, but not limited to, internal accounting controls sufficient to provide reasonable assurance that (i) transactions are executed in accordance with management's general or specific authorizations, (ii) transactions are recorded as necessary to permit preparation of financial statements in conformity with generally accepted accounting principles and to maintain asset accountability, (iii) access to assets is permitted only in accordance with management's general or specific authorization, (iv) the recorded accountability for assets is compared with the existing assets at reasonable intervals and appropriate action is taken with respect to any

differences and (v) the interactive data in eXtensible Business Reporting Language, if any, included or incorporated by reference in the Registration Statement is accurate to the extent required. Except as disclosed in the Pricing Prospectus, the Company's internal control over financial reporting is effective and the Company is not aware of any material weaknesses in its internal control over financial reporting;

- (s) Since the date of the latest audited financial statements included in the Pricing Prospectus, there has been no change in the Company's internal control over financial reporting that has materially adversely affected, or is reasonably likely to materially adversely affect, the Company's internal control over financial reporting;
- (t) The Company maintains disclosure controls and procedures designed to ensure that material information relating to the Company and its subsidiaries is made known to the Company's principal executive officer and principal financial officer by others within those entities; and such disclosure controls and procedures are effective;
- (u) Ernst & Young LLP, which has audited certain financial statements of the Company and its subsidiaries, is an independent registered public accounting firm as required by the Act and the rules and regulations of the Commission thereunder;
- (v) No labor dispute with the employees of the Company or any of its subsidiaries exists or, to the Company's knowledge, is threatened or imminent except for such disputes as would not, individually or in the aggregate, reasonably be expected to have a Material Adverse Effect;
- (w) Except as set forth in the Pricing Prospectus or would not result in a Material Adverse Effect, (i) the Company and each of its subsidiaries own, possess or otherwise have the right to use sufficient intellectual property rights, including, without limitation, trademarks, service marks, trade names, patent rights, copyrights, trade secrets and all other similar rights (collectively, the "Intellectual Property Rights") reasonably necessary to conduct their business as now conducted and (ii) neither the Company nor any of its subsidiaries has received any written notice of infringements or conflict with asserted Intellectual Property Rights of others in the past two years;
- (x) The Company and each of its subsidiaries possess such valid and current certificates, authorizations or permits issued by the appropriate U.S. federal, state or foreign regulatory agencies or bodies necessary to conduct their respective businesses in the manner described in the Pricing Prospectus, except where failure to have such certificates, authorizations or permits would not, individually or in the aggregate, result in a Material Adverse Effect. Neither the Company nor any of its subsidiaries has received any written notice of proceedings relating to the revocation or modification of, or noncompliance with, any such certificate, authorization or permit which, singly or in the aggregate, if the subject of an unfavorable decision, ruling or finding, would result in a Material Adverse Effect;
- (y) Except as set forth or contemplated in the Pricing Prospectus, (i) the Company and each of its subsidiaries have filed all U.S. federal, state and foreign income and franchise tax returns that are required to be filed through the date of this Agreement or have properly requested extensions thereof, and have paid or reserved for all taxes required to be paid by any of them and, if due and payable, any related or similar assessment, fine or penalty levied against any of them except as may be being contested in good faith and by appropriate proceedings, except where the failure to file such tax returns or pay or reserve for such taxes,

assessments, fines and penalties individually or in the aggregate would not result in a Material Adverse Effect and (ii) the Company has made adequate charges, accruals and reserves in its consolidated financial statements contained in the Pricing Prospectus in respect of all U.S. federal, state and foreign income and franchise taxes for all periods as to which the tax liabilities of the Company or any of its subsidiaries has not been finally determined, except where the failure to make such charges, accruals and reserves, individually or in the aggregate, would not result in a Material Adverse Effect;

- (z) The Company and each of its subsidiaries are insured by recognized and financially sound institutions with policies in such amounts and with such deductibles and covering such risks as are generally deemed reasonably adequate for the conduct of their respective businesses, including, without limitation, policies covering real and personal property owned, leased or operated by them against theft, damage, destruction, acts of vandalism and earthquakes, except where the failure to be so insured, individually or in the aggregate, would not result in a Material Adverse Effect. Neither the Company nor any of its subsidiaries has any reason to believe that it will not be able to (i) renew its existing insurance coverage as and when such policies expire or (ii) to obtain comparable coverage from similar institutions as may be reasonably necessary or appropriate to conduct its business as now conducted and at a cost that would not reasonably be expected to result in a Material Adverse Effect:
- (aa) Except as would not, individually or in the aggregate, result in a Material Adverse Effect: (i) neither the Company nor any of its subsidiaries is in violation of any applicable U.S. federal, state, local or foreign law (including common law), regulation, rule, requirement, decision or order relating to pollution or protection of human health, the environment (including, without limitation, ambient air, surface water, groundwater, land surface or subsurface strata), natural resources, or wildlife, including, without limitation, laws and regulations relating to emissions, discharges, releases or threatened releases of chemicals, pollutants, contaminants, wastes, toxic substances, hazardous substances, petroleum and petroleum products (collectively, "Materials of Environmental Concern"), or otherwise relating to the manufacture, processing, distribution, use, treatment, storage, disposal, transport handling, or exposure to, of Materials of Environmental Concern (collectively, "Environmental Laws"), which violation includes, without limitations, noncompliance with any permits or other governmental authorizations required for the operation of the business of the Company or its subsidiaries as such business is currently conducted under applicable Environmental Laws, or noncompliance with the terms and conditions thereof, nor has the Company or any of its subsidiaries received any written communication, whether from a governmental authority, citizens group, employee or otherwise, that alleges that the Company or any of its subsidiaries is in violation of any Environmental Law; (ii) there is no claim, action or cause of action against the Company or any of its subsidiaries filed with a court or governmental authority, no investigation with respect to which the Company or any of its subsidiaries has received written notice, and no written notice received by the Company or any of its subsidiaries from any person or entity alleging potential liability for investigatory costs, cleanup costs, governmental response costs, natural resources damages, property damages, personal injuries, attorneys' fees or penalties arising out of, based on or resulting from the presence, or release into the environment, of any Material of Environmental Concern at any location owned, leased or operated by the Company or any of its subsidiaries, now or in the past (collectively, "Environmental Claims") pending or, to the knowledge of the Company, threatened against the Company or any of its subsidiaries or any person or entity whose liability for any

Environmental Claim the Company or any of its subsidiaries has retained or assumed either contractually or by operation of law; and (iii) to the knowledge of the Company, there are no past or present actions, activities, circumstances, conditions, events or incidents, including, without limitation, the release, emission, discharge, presence or disposal of any Material of Environmental Concern, that would reasonably be expected to result in a violation of any Environmental Law that could give rise to liability of the Company or any of its subsidiaries, or form the basis of a potential Environmental Claim against the Company or any of its subsidiaries or any person or entity whose liability for any Environmental Claim the Company or any of its subsidiaries has retained or assumed either contractually or by operation of law;

(bb) The Company and each of its subsidiaries and any "employee benefit plan" (as defined under Section 3(3) of the Employee Retirement Security Act of 1974, as amended, and the regulations and published interpretations thereunder (collectively, "ERISA")) established or maintained by the Company or its ERISA Affiliates (as defined below) are in compliance in all material respects with ERISA. "ERISA Affiliates" means, with respect to the Company, any member of any group of organizations described in Section 414 of the Internal Revenue Code of 1986, as amended, and the regulations and published interpretations thereunder (the "Code") of which the Company is a member. No "reportable event" (as defined under ERISA), other than a reportable event for which notice has been waived, has occurred or is reasonably expected to occur with respect to any "employee benefit plan" established or maintained by the Company or any of its ERISA Affiliates, Except as would not, individually or in the aggregate, reasonably be expected to have a Material Adverse Effect, neither the Company nor any of its ERISA Affiliates has incurred or reasonably expects to incur any liability under (i) Title IV of ERISA with respect to termination of, or withdrawal from, any "employee benefit plan"; or (ii) Sections 412, 4971, 4975 or 4980B of the Code. With respect to each "employee benefit plan" subject to Title IV of ERISA, there has been no failure to satisfy the minimum funding standard of Sections 302 and 303 of ERISA or Sections 412 and 430 of the Code (whether or not waived in accordance with Section 412(c) of the Code or Section 302(c) of ERISA) and no failure to make by its due date a required installment under Section 430(j) of the Code with respect to any "employee benefit plan" or the failure to make any required contribution to a "multiemployer plan" within the meaning of Section 4001(c)(3) of ERISA ("Multiemployer Plan"). The aggregate amount of the underfunding under all "employee benefit plans," as disclosed in the actuarial valuation report as of December 31, 2014, was approximately \$90.1 million. Each "employee benefit plan" established or maintained by the Company or any of its ERISA Affiliates that is intended to be qualified under Section 401 of the Code has received a determination letter from the Internal Revenue Service stating that it is so qualified, and nothing has occurred, whether by action or failure to act, which would cause the loss of such qualification;

(cc) Except as provided pursuant to any indebtedness of the Company described under the caption "Description of Certain Indebtedness" in the Pricing Prospectus and the Prospectus and except as described in the Pricing Prospectus, as of the Time of Delivery, no subsidiary of the Company will be prohibited, directly or indirectly, from paying any dividends to the Company, from making any other distribution on such subsidiary's capital stock, from repaying to the Company any loans or advances to such subsidiary from the Company or from transferring any of such subsidiary's property or assets to the Company or any other subsidiary of the Company, except as would not, individually or in the aggregate, reasonably be expected to result in a Material Adverse Effect;

- (dd) Neither the Company nor any of its subsidiaries is a party to any contract, agreement or understanding with any person (other than this Agreement) that would give rise to a valid claim against any of them or the Underwriters for a brokerage commission, finder's fee or like payment in connection with the offering and sale of the Shares;
- (ee) Since the date of the most recent balance sheet of the Company included in the Pricing Prospectus, (i) the Company has not been advised of or become aware of (A) any material weaknesses or significant deficiencies (both within the meaning of Rule 1-02 of Regulation S-X under the Act) in the design or operation of internal controls, that could adversely affect the ability of the Company or any of its subsidiaries to record, process, summarize and report financial data or any other material weaknesses or significant deficiencies in internal controls, or (B) any fraud, whether or not material, that involves management or other employees who have a significant role in the internal controls of the Company and each of its subsidiaries and (ii) there have been no changes in internal controls or in other factors that could materially affect internal controls, including any corrective actions with regard to material weaknesses and significant deficiencies;
- (ff) The historical financial statements included in the Pricing Prospectus present fairly in all material respects the consolidated financial position of the Company and its consolidated subsidiaries as of and at the dates indicated and the results of their operations and cash flows for the periods specified. Such historical financial statements have been prepared in conformity with generally accepted accounting principles as applied in the United States, applied on a consistent basis throughout the periods involved;
- (gg) Neither the Company, nor any of its subsidiaries or controlled affiliates, nor, to the knowledge of the Company, any of the directors, officers, employees, non-controlled affiliates or agents of the Company or representatives of the Company, its subsidiaries or its affiliates or other person associated with or acting on behalf of the Company or any of their subsidiaries has (i) taken any unlawful action in furtherance of an offer, payment, promise to pay, or authorization or approval of the payment or giving of money, property, gifts or anything else of value, directly or indirectly, to any "government official" (including any officer or employee of a government or government-owned or controlled entity or of a public international organization, or any person acting in an official capacity for or on behalf of any of the foregoing, or any political party or party official or candidate for political office); (ii) used any corporate funds for any unlawful contribution, gift, entertainment or other unlawful expense relating to political activity; (iii) made any direct or indirect unlawful payment to any foreign or domestic government official or employee from corporate funds; (iv) violated or is in violation of any provision of the Foreign Corrupt Practices Act of 1977; (v) violated or is in violation of any provision of the Bribery Act 2010 of the United Kingdom; or (vi) made any bribe, rebate, payoff, influence payment, kickback or other unlawful payment; and the Company and its subsidiaries have instituted and maintain and will continue to maintain policies and procedures reasonably designed to promote and achieve compliance with applicable anti-corruption laws and with the representation and warranty contained herein;
- (hh) The operations of the Company and its subsidiaries are and have been conducted at all times in compliance with applicable financial recordkeeping and reporting requirements of the Currency and Foreign Transactions Reporting Act of 1970, as amended, and the applicable money laundering statutes of all jurisdictions where the Company and its subsidiaries conduct business, the applicable rules and regulations thereunder and any related or similar rules, regulations or guidelines, issued, administered or enforced by any

governmental agency having jurisdiction over the Company or any of their subsidiaries (collectively, the "Money Laundering Laws"), and no action, suit or proceeding by or before any court or governmental agency, authority or body or any arbitrator involving the Company or any of its subsidiaries with respect to the Money Laundering Laws is pending or, to the knowledge of the Company, threatened; and

- (ii) None of the Company, nor any of its subsidiaries or affiliates, nor any of their respective directors or officers, nor to the knowledge of the Company, any of the employees of the Company is, or is controlled by an entity that is, (i) a person or entity with whom dealings are currently prohibited under any sanctions administered or enforced by the U.S. Government, including, without limitation, the Office of Foreign Assets Control of the U.S. Department of the Treasury ("OFAC"), the United Nations Security Council, the European Union, Her Majesty's Treasury, or other relevant sanctions authority (collectively, "Sanctions"), nor (ii) located, organized or resident in a country or territory that is the subject of Sanctions that broadly prohibit dealing with that country or territory (currently Cuba, Iran, North Korea, Sudan and Syria). To the best knowledge and belief of the Company, the Company and its subsidiaries are in compliance with all applicable Sanctions, except such failure to comply as would not reasonably be expected to have a Material Adverse Effect on the Company, and no action, suit, proceeding or investigation by or before any court or governmental agency, authority or body involving the Company or any of its subsidiaries with respect Sanctions is pending or, to the best knowledge and belief of the Company, threatened.
- (jj) The interactive data in eXtensible Business Reporting Language, if any, included or incorporated by reference in the Registration Statement fairly presents the information called for in all material respects and has been prepared in accordance with the Commission's rules and guidelines applicable thereto to the extent required.
- (B) Each of the Selling Stockholders severally and not jointly represents and warrants to, and agrees with, each of the Underwriters and the Company that:
 - (a) All consents, approvals, authorizations and orders necessary for the execution and delivery by such Selling Stockholder of this Agreement and, if applicable, the Power of Attorney and the Custody Agreement hereinafter referred to, and for the sale and delivery of the Shares to be sold by such Selling Stockholder hereunder, have been obtained, except for such consents, approvals, authorizations and orders as may be required under state securities or Blue Sky laws in connection with the purchase and distribution of the Shares by the Underwriters, the approval for listing of the Shares on the Exchange and the approval of the underwriting terms and arrangements by FINRA and except where the failure to obtain any such consent, approval, authorization or order would not reasonably be expected, individually or in the aggregate, to have a material adverse effect on the ability of such Selling Stockholder to consummate the transactions contemplated by this Agreement; and such Selling Stockholder has full right, power and authority to enter into this Agreement and the Power of Attorney and the Custody Agreement, if applicable, and to sell, assign, transfer and deliver the Shares to be sold by such Selling Stockholder hereunder;
 - (b) The sale of the Shares to be sold by such Selling Stockholder hereunder and the compliance by such Selling Stockholder with this Agreement and the Power of Attorney and the Custody Agreement, if applicable, and the consummation of the transactions herein and therein contemplated will not (i) conflict with or result in a breach or violation of any of the terms or provisions of, or constitute a default under, any statute, indenture, mortgage, deed of

trust, loan agreement, lease or other agreement or instrument to which such Selling Stockholder is a party or by which such Selling Stockholder is bound or to which any of the property or assets of such Selling Stockholder is subject, (ii) nor will such action result, to the extent applicable, in any violation of the provisions of the limited liability company agreement, limited partnership agreement, certificate of incorporation or by-laws or other organizational documents of such Selling Stockholder, or (iii) result in any violation of any statute or any order, rule or regulation of any court or governmental agency or body having jurisdiction over such Selling Stockholder or any of its subsidiaries or any property or assets of such Selling Stockholder, except in the cases of clauses (i) and (iii) above, for any breach, violation or default that would not reasonably be expected, individually or in the aggregate, to have a material adverse effect on the ability of such Selling Stockholder to consummate the transactions contemplated by this Agreement, the Power of Attorney and the Custody Agreement;

- (c) Such Selling Stockholder has, and immediately prior to each Time of Delivery (as defined in Section 4(a) hereof) such Selling Stockholder will have, good and valid title to the Shares to be sold by such Selling Stockholder hereunder, free and clear of all liens, encumbrances, equities or claims; and, such Selling Stockholder has a security entitlement (within the meaning of Section 8-102(a)(17) of the New York Uniform Commercial Code ("UCC")) to the Shares free and clear of any action that may be asserted based on an adverse claim with respect to such security entitlement, and assuming that each Underwriter acquires its interest in the Shares it has purchased without notice of any adverse claim (within the meaning of Section 8-105 of the UCC), upon the crediting of such Shares to the securities account of such Underwriter maintained with the Depository Trust Company ("DTC") and payment therefor by such Underwriter, as provided herein, such Underwriter will have acquired a security entitlement to such securities, and no action based on any adverse claim may be asserted against such Underwriter with respect to such security entitlement;
- (d) On or prior to the date of the Pricing Prospectus, such Selling Stockholder has executed and delivered to the Underwriters an agreement substantially in the form of Annex II hereto.
- (e) Such Selling Stockholder has not taken and will not take, directly or indirectly, any action that is designed to or that has constituted or would reasonably be expected to cause or result in stabilization or manipulation of the price of any security of the Company to facilitate the sale or resale of the Shares;
- (f) To the extent that any statements or omissions made in the Registration Statement, any Preliminary Prospectus, the Prospectus or any amendment or supplement thereto are made in reliance upon and in conformity with written information furnished to the Company by such Selling Stockholder pursuant to Items 7 and 11(m) of Form S–1 expressly for use therein (the "Selling Stockholder Information"), such Registration Statement and Preliminary Prospectus did, and the Prospectus and any further amendments or supplements to the Registration Statement and the Prospectus will, when they become effective or are filed with the Commission, not contain any untrue statement of a material fact or omit to state any material fact required to be stated therein or necessary to make the statements therein not misleading;
- (g) In order to document the Underwriters' compliance with the reporting and withholding provisions of the Tax Equity and Fiscal Responsibility Act of 1982 with respect to

the transactions herein contemplated, such Selling Stockholder will deliver to you prior to or at the First Time of Delivery a properly completed and executed United States Treasury Department Form W-9 (or other applicable form or statement specified by Treasury Department regulations in lieu thereof);

- (h) Except as disclosed in the Pricing Prospectus or the Prospectus, neither such Selling Stockholder nor any of its affiliates directly, or indirectly through one or more intermediaries, controls or is controlled by, or is under common control with any member firm of FINRA or is a person associated with a member (within the meaning of the FINRA by-laws) of FINRA; and
 - (i) [Reserved]
- (iii) Each of the Selling Stockholders that is a natural person severally and not jointly represents and warrants to, and agrees with, each of the Underwriters and the Company that:
 - (a) Such Selling Stockholder has placed all of the Stock to be sold hereunder by such Selling Stockholder in custody under a Custody Agreement, in the form heretofore furnished to you (the "Custody Agreement") and such Selling Stockholder has duly executed and delivered a Power of Attorney, in the form heretofore furnished to you (the "Power of Attorney"), and both the Custody Agreement and Power of Attorney have been duly authorized, executed and delivered by such Selling Stockholder and are valid and binding agreements of such Selling Stockholder.

For the avoidance of doubt, the Selling Stockholders that are not natural persons make no representations or warranties with respect to the matter contained in this Section 1(iii).

2. Subject to the terms and conditions herein set forth, (a) each Selling Stockholder agrees, severally and not jointly, to sell to each of the Underwriters, and each of the Underwriters agrees, severally and not jointly, to purchase from each Selling Stockholder, at a purchase price per share of \$[], the number of Firm Shares (to be adjusted by you so as to eliminate fractional shares) determined by multiplying the aggregate number of Firm Shares to be sold by each Selling Stockholder as set forth opposite their respective names in Schedule II hereto by a fraction, the numerator of which is the aggregate number of Firm Shares to be purchased by such Underwriter as set forth opposite the name of such Underwriter in Schedule I hereto and the denominator of which is the aggregate number of Firm Shares to be purchased by all of the Underwriters from the Selling Stockholders hereunder and (b) in the event and to the extent that the Underwriters shall exercise the election to purchase Optional Shares as provided below, each Selling Stockholder agrees, severally and not jointly, to sell to each of the Underwriters, and each of the Underwriters agrees, severally and not jointly, to purchase from the Selling Stockholders as and to the extent indicated in Schedule II hereto, at the purchase price per share set forth in clause (a) of this Section 2, that portion of the number of Optional Shares as to which such election shall have been exercised (to be adjusted by you so as to eliminate fractional shares) determined by multiplying such number of Optional Shares by a fraction, the numerator of which is the maximum number of Optional Shares which such Underwriter is entitled to purchase as set forth opposite the name of such Underwriter in Schedule I hereto and the denominator of which is the maximum number of Optional Shares that all of the Underwriters are entitled to purchase hereunder.

Each Selling Stockholder as and to the extent indicated in Schedule II hereto, hereby grants, severally and not jointly, to the Underwriters the right to purchase at their election up to [] Optional Shares, at the purchase price per share set forth in the paragraph above, for the sole purpose of

covering sales of shares in excess of the number of Firm Shares, provided that the purchase price per Optional Share shall be reduced by an amount per share equal to any dividends or distributions declared by the Company and payable on the Firm Shares but not payable on the Optional Shares. Any such election to purchase Optional Shares shall be made in proportion to the maximum number of Optional Shares to be sold by all Selling Stockholders as set forth in Schedule II hereto. Any such election to purchase Optional Shares may be exercised only by written notice from you to the Company and the Selling Stockholders, given within a period of 30 calendar days after the date of this Agreement and setting forth the aggregate number of Optional Shares to be purchased and the date on which such Optional Shares are to be delivered, as determined by you but in no event earlier than the First Time of Delivery (as defined in Section 4(a) hereof) or, unless you and the Company and the Selling Stockholders, otherwise agree in writing, earlier than two or later than ten business days after the date of such notice.

- 3. Upon the authorization by you of the release of the Firm Shares, the several Underwriters propose to offer the Firm Shares for sale upon the terms and conditions set forth in the Prospectus.
- 4. (a) The Shares to be purchased by each Underwriter hereunder, in definitive form, and in such authorized denominations and registered in such names as the Representatives may request upon at least forty-eight hours' prior notice to the Company and the Selling Stockholders, including through the Attorneys-in-Fact, as applicable, shall be delivered by or on behalf of the Selling Stockholders to the Representatives, through the facilities of DTC, for the account of such Underwriter, against payment by or on behalf of such Underwriter of the purchase price therefor by wire transfer of Federal (same-day) funds to the accounts specified by the Selling Stockholders to the Representatives at least forty-eight hours in advance. The time and date of such delivery and payment shall be, with respect to the Firm Shares, [] [a][p].m., New York time, on [], 2015 or such other time and date as the Representatives and the Company may agree upon in writing, and, with respect to the Optional Shares, [] [a][p].m., New York time, on the date specified by the Representatives in each written notice given by the Representatives of the Underwriters' election to purchase such Optional Shares, or such other time and date as the Representatives and the Company may agree upon in writing. Such time and date for delivery of the Firm Shares is herein called the "First Time of Delivery", each such time and date for delivery of the Optional Shares, if not the First Time of Delivery, is herein called the "Second Time of Delivery", and each such time and date for delivery is herein called a "Time of Delivery".
- (b) The documents to be delivered at each Time of Delivery by or on behalf of the parties hereto pursuant to Section 8 hereof, including the cross receipt for the Shares and any additional documents requested by the Underwriters pursuant to Section 8(l) hereof will be delivered at the offices of Ropes & Gray LLP, Prudential Tower, 800 Boylston Street, Boston, Massachusetts 02199-3600 (the "Closing Location"). A meeting will be held at the Closing Location at [] [a][p].m., New York City time, on the New York Business Day next preceding such Time of Delivery, at which meeting the final drafts of the documents to be delivered pursuant to the preceding sentence will be available for review by the parties hereto. For the purposes of this Section 4, "New York Business Day" shall mean each Monday, Tuesday, Wednesday, Thursday and Friday which is not a day on which banking institutions in New York are generally authorized or obligated by law or executive order to close.

- 5. The Company agrees with each of the Underwriters:
- (a) To prepare the Prospectus in a form reasonably approved by you and to file such Prospectus pursuant to Rule 424(b) under the Act not later than the Commission's close of business on the second business day following the execution and delivery of this Agreement, or, if applicable, such earlier time as may be required by Rule 430A(a)(3) under the Act; to make no further amendment or any supplement to the Registration Statement or the Prospectus prior to the last Time of Delivery which shall be disapproved by you promptly after reasonable notice thereof; to advise you, promptly after it receives notice thereof, of the time when any amendment to the Registration Statement has been filed or becomes effective or any amendment or supplement to the Prospectus has been filed and to furnish you with copies thereof; to file promptly all material required to be filed by the Company with the Commission pursuant to Rule 433(d) under the Act; to advise you, promptly after it receives notice thereof, of the issuance by the Commission of any stop order preventing or suspending the use of any Preliminary Prospectus or other prospectus in respect of the Shares, of the suspension of the qualification of the Shares for offering or sale in any jurisdiction, of the initiation or threatening of any proceeding for any such purpose, or of any request by the Commission for the amending or supplementing of the Registration Statement or the Prospectus or other prospectus relating to the Shares or suspending any such qualification, to promptly use its reasonable best efforts to obtain the withdrawal of such order;
- (b) Promptly from time to time to take such action as you may reasonably request to qualify the Shares for offering and sale under the securities laws of such jurisdictions as you may reasonably request and to comply with such laws so as to permit the continuance of sales and dealings therein in such jurisdictions for as long as may be necessary to complete the distribution of the Shares, provided that in connection therewith the Company shall not be required to qualify as a foreign corporation or to file a general consent to service of process in any jurisdiction or subject itself to taxation in any jurisdiction in which it is not otherwise subject to taxation on the date hereof;
- (c) Prior to 10:00 a.m., New York City time, on the second New York Business Day succeeding the date of this Agreement and from time to time, to furnish the Underwriters with written and electronic copies of the Prospectus in New York City in such quantities as you may reasonably request, and, if the delivery of a prospectus (or in lieu thereof, the notice referred to in Rule 173(a) under the Act) is required at any time prior to the expiration of nine months after the time of issue of the Prospectus in connection with the offering or sale of the Shares and if at such time any event shall have occurred as a result of which the Prospectus as then amended or supplemented would include an untrue statement of a material fact or omit to state any material fact necessary in order to make the statements therein, in the light of the circumstances under which they were made when such Prospectus (or in lieu thereof, the notice referred to in Rule 173(a) under the Act) is delivered, not misleading, or, if for any other reason it shall be necessary during such same period to amend or supplement the Prospectus in order to comply with the Act, to notify you and upon your request to prepare and furnish without charge to each Underwriter and to any dealer in securities (whose name and address the Underwriters shall furnish to the Company) as many written and electronic copies as you may from time to time reasonably request of an amended Prospectus or a supplement to the Prospectus which will correct such statement or omission or effect such compliance; and in case any Underwriter is required to deliver a prospectus (or in lieu thereof, the notice referred to in Rule 173(a) under the Act) in connection with sales of any of the Shares at any time nine months or more after the time of issue of the Prospectus, upon your request but at the expense of such Underwriter, to prepare and deliver to such Underwriter as many written and electronic copies as you may reasonably request of an amended or supplemented Prospectus complying with

(d) To make generally available to its securityholders as soon as practicable (which may be satisfied by filing with the Commission's Electronic Data Gathering, Analysis and Retrieval System ("EDGAR")), but in any event not later than sixteen months after the effective date of the Registration Statement (as defined in Rule 158(c) under the Act), an earnings statement of the Company and its subsidiaries (which need not be audited) complying with Section 11(a) of the Act and the rules and regulations of the Commission thereunder (including, at the option of the Company, Rule 158);

(e) During the period beginning from the date hereof and continuing to and including the date 90 days after the date of the Prospectus (the "Lock-Up Period"), not to (i) offer, sell, contract to sell, pledge, grant any option to purchase, make any short sale or otherwise transfer or dispose of, directly or indirectly, or file with the Commission a registration statement under the Act relating to, any securities of the Company that are substantially similar to the Shares, including but not limited to any options or warrants to purchase shares of Stock or any securities that are convertible into or exchangeable for, or that represent the right to receive, Stock or any such substantially similar securities, or publicly disclose the intention to make any offer, sale, pledge, disposition or filing or (ii) enter into any swap or other agreement that transfers, in whole or in part, any of the economic consequences of ownership of the Stock or any such other securities, whether any such transaction described in clause (i) or (ii) above is to be settled by delivery of Stock or such other securities, in cash or otherwise without the prior written consent of Goldman, Sachs & Co.; provided, however, that the foregoing restrictions shall not apply to (A) the Shares to be sold hereunder, (B) any shares of Stock or securities convertible or exercisable into, exchangeable for or that represent the right to receive shares of Stock, issued by the Company, in each case pursuant to the Company's equity plans described in the Registration Statement under the terms described therein, (C) the filing of a registration statement on Form S-8 (or equivalent form) with the Commission in connection with an employee stock compensation plan or agreement of the Company, which plan or agreement is disclosed in the Registration Statement, (D) the issuance of shares of Stock or other securities (including securities convertible into shares of Stock) in connection with the acquisition by the Company or any of its subsidiaries of the securities, businesses, properties or other assets of another person or entity or pursuant to any employee benefit plan assumed by the Company in connection with any such acquisition or (E) the issuance of shares of Stock or other securities (including securities convertible into shares of Stock) in connection with joint ventures, commercial relationships or other strategic transactions; provided that, in the case of clauses (D) and (E), the aggregate number of shares of Stock issued in all such acquisitions and transactions does not exceed 10% of the issued and outstanding Stock of the Company issued and outstanding immediately following the completion of the transactions contemplated by this Agreement and any recipients of such Shares shall deliver a "lock-up" agreement to the Representatives substantially in the form of Annex II hereto; provided, further, however, that if (1) during the last 17 days of the Lock-Up Period, the Company releases earnings results or announces material news or a material event or (2) prior to the expiration of the Lock-Up Period, the Company announces that it will release earnings results during the 15-day period following the last day of the Lock-Up Period, then in each case the Lock-Up Period will be automatically extended until the expiration of the 18-day period beginning on the date of release of the earnings results or the announcement of the material news or material event, as applicable, unless Goldman, Sachs & Co. waives, in writing, such extension; in the event of any announcement that gives rise to an extension of the Lock-Up Period, the Company will provide the Representatives and, in the case of any announcement that gives rise to an extension of the Lock-Up Period for a Selling Stockholder, the Selling Stockholders with prior notice of such announcement;

(g) During a period of three years from the effective date of the Registration Statement, so long as the Company is subject to the reporting requirements of either Section 13 or 15(d) of the

Exchange Act, to furnish to you copies of all reports or other communications (financial or other) furnished to stockholders, and to deliver to you (i) as soon as they are available, copies of any reports and financial statements furnished to or filed with the Commission or any national securities exchange on which any class of securities of the Company is listed; and (ii) such additional information concerning the business and financial condition of the Company as you may from time to time reasonably request (such financial statements to be on a consolidated basis to the extent the accounts of the Company and its subsidiaries are consolidated in reports furnished to its stockholders generally or to the Commission); provided that the Company may satisfy the requirements of this subsection (g) by electronically filing such reports, financial statements or information through EDGAR;

- (h) [Reserved];
- (i) To use its reasonable best efforts to list for trading, subject to official notice of issuance, the Shares on The NASDAQ Stock Market LLC (the "Exchange");
 - (j) To file with the Commission such information on Form 10-Q or Form 10-K as may be required by Rule 463 under the Act;
- (k) If the Company elects to rely upon Rule 462(b), the Company shall file a Rule 462(b) Registration Statement with the Commission in compliance with Rule 462(b) by 10:00 p.m., Washington, D.C. time, on the date of this Agreement, and the Company shall at the time of filing either pay to the Commission the filing fee for the Rule 462(b) Registration Statement or give irrevocable instructions for the payment of such fee pursuant to Rule 3a(c) of the Commission's Informal and Other Procedures (16 CFR 202.3a); and
- (l) Upon the reasonable request of any Underwriter, to furnish, or cause to be furnished, to such Underwriter an electronic version of the Company's corporate logo for use on the website, if any, operated by such Underwriter for the purpose of facilitating the on-line offering of the Shares pursuant to this Agreement (the "License"); provided, however, that the License shall be used solely for the purpose described above, is granted without any fee and may not be assigned or transferred.
- 6. (a) The Company represents and agrees that, without the prior consent of the Representatives, it has not made and will not make any offer relating to the Shares that would constitute a "free writing prospectus" as defined in Rule 405 under the Act; each Selling Stockholder represents and agrees that, without the prior consent of the Company and the Representatives, it has not made and will not make any offer relating to the Shares that would constitute a free writing prospectus; and each Underwriter represents and agrees that, without the prior consent of the Company and the Representatives, it has not made and will not make any offer relating to the Shares that would constitute a free writing prospectus; any such free writing prospectus the use of which has been consented to by the Company and the Representatives is listed on Schedule III(a) hereto;
- (b) The Company has complied and will comply with the requirements of Rule 433 under the Act applicable to any Issuer Free Writing Prospectus, including timely filing with the Commission or retention where required and legending; and the Company represents that it has satisfied and agrees that it will satisfy the applicable conditions under Rule 433 under the Act to avoid a requirement to file with the Commission any electronic road show; and
- (c) The Company agrees that if at any time following issuance of an Issuer Free Writing Prospectus any event occurred or occurs as a result of which such Issuer Free Writing Prospectus would conflict with the information in the Registration Statement, the Pricing Prospectus or the Prospectus or would include an untrue statement of a material fact or omit to state any material fact

necessary in order to make the statements therein, in the light of the circumstances then prevailing, not misleading, the Company will give prompt notice thereof to the Representatives and, if requested by the Representatives, will prepare and furnish without charge to each Underwriter an Issuer Free Writing Prospectus or other document which will correct such conflict, untrue statement or omission; provided, however, that this representation and warranty shall not apply to any statements or omissions in an Issuer Free Writing Prospectus made in reliance upon and in conformity with information furnished in writing to the Company by an Underwriter through the Representatives expressly for use therein.

7. The Company covenants and agrees with the several Underwriters that (a) the Company will pay or cause to be paid the following: (i) the fees, disbursements and expenses of the Company's counsel and accountants in connection with the registration of the Shares under the Act and all other expenses in connection with the preparation, printing, reproduction and filing of the Registration Statement, any Preliminary Prospectus, any Issuer Free Writing Prospectus and the Prospectus and amendments and supplements thereto and the mailing and delivering of copies thereof to the Underwriters and dealers; (ii) the cost of printing or producing any agreement among Underwriters, this Agreement, the Blue Sky Memorandum, closing documents (including any compilations thereof) and any other documents in connection with the offering, purchase, sale and delivery of the Shares; (iii) all expenses in connection with the qualification of the Shares for offering and sale under state securities laws as provided in Section 5(b) hereof, including the reasonable fees and disbursements of counsel for the Underwriters in connection with such qualification and in connection with the Blue Sky survey; (iv) all fees and expenses in connection with listing the Shares on the Exchange; (v) the filing fees incident to, and the reasonable fees and disbursements of one counsel for the Underwriters in connection with, any required review by FINRA of the terms of the Sale of the Shares (provided, however, that such fees and disbursement of the counsel for the Underwriters pursuant to clauses (iii) and (v) shall not exceed \$60,000); (vi) all expenses incurred by the Company in connection with any "road show" presentation to potential investors, other than the cost associated with any (A) charter aircraft used, (B) hotel accommodations and (C) ground transportation, in each case in connection with any "road show" presentation; (vii) the cost of preparing stock certificates; if applicable; (viii) the cost and charges of any transfer agent or registrar; (ix) any fees and expense of counsel for Selling Stockholders, (x) fees and expenses related to the deliver and distribution of the Custody Agreement and the Power of Attorney; and (xi) all other costs and expenses incident to the performance of its obligations hereunder which are not otherwise specifically provided for in this Section 7; and (b) such Selling Stockholder will pay or cause to be paid all taxes incident to the sale and delivery of Shares to be sold by such Selling Stockholder to the Underwriters hereunder. In connection with clause (b) of the preceding sentence, the Underwriters agree to pay New York State stock transfer tax, and the Selling Stockholder agrees to reimburse the Underwriters for any portion of such tax payment not rebated. It is understood, however, that the Company shall bear, and the Selling Stockholders shall not be required to pay or to reimburse the Company for, the cost of any other matters not directly relating to the sale and purchase of the Shares pursuant to this Agreement, and that, except as provided in this Section, and Sections 9 and 12 hereof, the Underwriters will pay all of their own costs and expenses, including the fees of their counsel, stock transfer taxes on resale of any of the Shares by them, and any advertising expenses connected with any offers they may make.

- 8. The obligations of the Underwriters hereunder, as to the Shares to be delivered at each Time of Delivery, shall be subject, in their discretion, to the condition that all representations and warranties and other statements of the Company and the Selling Stockholders herein are, at and as of such Time of Delivery, true and correct, the condition that the Company and the Selling Stockholders shall have performed all of its and their obligations hereunder theretofore to be performed in all material respects, and the following additional conditions:
- (a) The Prospectus shall have been filed with the Commission pursuant to Rule 424(b) under the Act within the applicable time period prescribed for such filing by the rules and regulations under the Act and in accordance with Section 5(a) hereof; all material required to be filed by the Company pursuant to Rule 433(d) under the Act shall have been filed with the Commission within the applicable time period prescribed for such filing by Rule 433; if the Company has elected to rely upon Rule 462(b) under the Act, the Rule 462(b) Registration Statement shall have become effective by 10:00 p.m., Washington, D.C. time, on the date of this Agreement; no stop order suspending the effectiveness of the Registration Statement or any part thereof shall have been issued and no proceeding for that purpose shall have been initiated or threatened by the Commission; no stop order suspending or preventing the use of the Prospectus or any Issuer Free Writing Prospectus shall have been initiated or threatened by the Commission; and all requests for additional information on the part of the Commission shall have been complied with to your reasonable satisfaction;
- (b) Ropes & Gray LLP, counsel for the Underwriters, shall have furnished to you such written opinion or opinions, dated such Time of Delivery, in form and substance satisfactory to you and such counsel shall have received such papers and information as they may reasonably request to enable them to pass upon such matters;
- (c)(i) Cleary Gottlieb Steen & Hamilton LLP, counsel for the Company, shall have furnished to you their written opinion, dated such Time of Delivery, in form and substance satisfactory to you;
- (c)(ii) Young Conaway Stargatt & Taylor, LLP, Delaware counsel for the Company, shall have furnished to you their written opinion, dated such Time of Delivery, in form and substance satisfactory to you;
- (d) The respective counsel for each of the Selling Stockholders, as indicated in Schedule II hereto, each shall have furnished to you their written opinion with respect to each of the Selling Stockholders for whom they are acting as counsel, each dated such Time of Delivery, in form and substance satisfactory to you.
- (e) On the date of the Prospectus at a time prior to the execution of this Agreement, at 9:30 a.m., New York City time, on the effective date of any post-effective amendment to the Registration Statement filed subsequent to the date of this Agreement and also at each Time of Delivery, Ernst & Young LLP shall have furnished to you a letter or letters, dated the respective dates of delivery thereof, in form and substance satisfactory to you, in substantially the form set forth in Annex I(a) or Annex I(b) hereto, as applicable (the executed copy of the letter delivered prior to the execution of this Agreement is attached as Annex I(a) hereto and a form of the letter to be delivered on the effective date of any post-effective amendment to the Registration Statement and as of each Time of Delivery is attached as Annex I(b) hereto);
- (f) (i) Neither the Company nor any of its subsidiaries shall have sustained since the date of the latest audited financial statements included in the Pricing Prospectus any loss or interference with its business from fire, explosion, flood or other calamity, whether or not covered by insurance, or from any labor dispute or court or governmental action, order or decree that would reasonably be expected to result in a Material Adverse Effect, otherwise than as set forth or contemplated in the Pricing Prospectus and (ii) since the respective dates as of which information is given in the Pricing Prospectus there shall not have been any change in the capital stock (other than as a result of the exercise of stock options, exercise of stock appreciation rights, the vesting of restricted stock units or

the granting or forfeiture of stock options, restricted stock units or other equity awards in the ordinary course of business pursuant to the Company's equity incentive plans, in each case that are described in the Registration Statement) or long-term debt (other than borrowings, if any, under the Credit Facility (as defined in the Registration Statement)) of the Company or any of its subsidiaries or any change or development, that would reasonably be expected to result in a Material Adverse Effect, otherwise than as set forth or contemplated in the Pricing Prospectus, the effect of which, in any such case described in clause (i) or (ii), is in your judgment so material and adverse as to make it impracticable or inadvisable to proceed with the public offering or the delivery of the Shares being delivered at such Time of Delivery on the terms and in the manner contemplated in the Pricing Prospectus;

- (g) On or after the Applicable Time (i) no downgrading shall have occurred in the rating accorded the Company's debt securities by any "nationally recognized statistical rating organization", as defined in Section 3(a)(62) of the Exchange Act, and (ii) no such organization shall have publicly announced that it has under surveillance or review, with possible negative implications, its rating of any of the Company's debt securities;
- (h) On or after the Applicable Time there shall not have occurred any of the following: (i) a suspension or material limitation in trading in securities generally on the Exchange or the New York Stock Exchange; (ii) a suspension or material limitation in trading in the Company's securities on the Exchange; (iii) a general moratorium on commercial banking activities declared by either Federal or New York State authorities or a material disruption in commercial banking or securities settlement or clearance services in the United States; (iv) the outbreak or escalation of hostilities involving the United States or the declaration by the United States of a national emergency or war or (v) the occurrence of any other calamity or crisis or any change in financial, political or economic conditions in the United States or elsewhere, if the effect of any such event specified in clause (iv) or (v) in your judgment makes it impracticable or inadvisable to proceed with the public offering or the delivery of the Shares being delivered at such Time of Delivery on the terms and in the manner contemplated in the Prospectus;
 - (i) The Shares to be sold at such Time of Delivery shall have been duly listed, subject to official notice of issuance, on the Exchange;
- (j) Each Selling Stockholder and each officer, director or stockholder listed on Schedule IV hereto shall have delivered to the Underwriters executed copies of an agreement, substantially to the effect set forth in Annex II hereto, in form and substance satisfactory to you;
- (k) The Company shall have complied with the provisions of Section 5(c) hereof with respect to the furnishing of prospectuses on the second New York Business Day succeeding the date of this Agreement;
- (l) The Company and the Selling Stockholders shall have furnished or caused to be furnished to you at such Time of Delivery certificates of officers of the Company and of the Selling Stockholders, respectively, reasonably satisfactory to you as to the accuracy of the representations and warranties of the Company and of the Selling Stockholders, respectively, herein at and as of such Time of Delivery, as to the performance in all material respects by the Company and the Selling Stockholders of all of their respective obligations hereunder to be performed at or prior to such Time of Delivery, as to such other matters as you may reasonably request, and the Company shall have furnished or caused to be furnished certificates as to the matters set forth in subsections (a) and (f) of this Section 8; and
- (m) At each Time of Delivery, the Representatives shall have received a written certificate executed by the Chief Financial Officer of the Company in a form and substance satisfactory to you.

9. (a) The Company will indemnify and hold harmless each Underwriter from and against any losses, claims, damages or liabilities, joint or several, to which such Underwriter may become subject, under the Act or otherwise, insofar as such losses, claims, damages or liabilities (or actions in respect thereof) arise out of or are based upon an untrue statement or alleged untrue statement of a material fact contained in the Registration Statement, any Preliminary Prospectus, the Pricing Prospectus or the Prospectus, or any amendment or supplement thereto, any materials or information provided to investors by, or with the approval of, the Company in connection with the marketing of the offering of the Shares, including any road show or investor presentations made to investors by the Company Issuer Free Writing Prospectus or any "issuer information" filed or required to be filed pursuant to Rule 433(d) under the Act or arise out of or are based upon the omission or alleged omission to state therein a material fact required to be stated therein or necessary to make the statements therein not misleading, and will reimburse each Underwriter for any legal or other expenses reasonably incurred by such Underwriter in connection with investigating or defending any such action or claim as such expenses are incurred; provided, however, that the Company shall not be liable in any such case to the extent that any such loss, claim, damage or liability arises out of or is based upon an untrue statement or alleged untrue statement or omission or alleged omission made in the Registration Statement, any Preliminary Prospectus, the Pricing Prospectus or the Prospectus, or any amendment or supplement thereto, or any Issuer Free Writing Prospectus in reliance upon and in conformity with written information furnished to the Company by any Underwriter through the Representatives expressly for use therein.

(b) Each of the Selling Stockholders, severally and not jointly, will indemnify and hold harmless each Underwriter from and against any losses, claims, damages or liabilities, joint or several, to which such Underwriter may become subject, under the Act or otherwise, insofar as such losses, claims, damages or liabilities (or actions in respect thereof) arise out of or are based upon an untrue statement or alleged untrue statement of a material fact contained in the Registration Statement, any Preliminary Prospectus, the Pricing Prospectus or the Prospectus, or any amendment or supplement thereto, any materials or information provided to investors by, or with the approval of, the Company in connection with the marketing of the offering of the Shares, including any road show or investor presentations made to investors by the Company (whether in person or electronically), any Issuer Free Writing Prospectus filed or arise out of or are based upon the omission or alleged omission to state therein a material fact required to be stated therein or necessary to make the statements therein not misleading, in each case to the extent, but only to the extent, that such untrue statement or alleged untrue statement or omission or alleged omission was made in the Registration Statement, any Preliminary Prospectus, the Pricing Prospectus or the Prospectus, or any amendment or supplement thereto, any Issuer Free Writing Prospectus in reliance upon and in conformity with the Selling Stockholder Information furnished by such Selling Stockholder expressly for use therein; and will reimburse each Underwriter for any legal or other expenses reasonably incurred by such Underwriter in connection with investigating or defending any such action or claim as such expenses are incurred; provided, however, that such Selling Stockholder shall not be liable in any such case to the extent that any such loss, claim, damage or liability arises out of or is based upon an untrue statement or alleged untrue statement or omission or alleged omission made in the Registration Statement, any Preliminary Prospectus, the Pricing Prospectus or the Prospectus or any amendment or supplement thereto or any Issuer Free Writing Prospectus in reliance upon and in conformity with written information furnished to the Company by any Underwriter through the Representatives

expressly for use therein; provided, further, however, that the aggregate liability of a Selling Stockholder under this Section 9(b) shall not exceed the aggregate gross proceeds after underwriting commissions and discounts but before deducting expenses received by such Selling Stockholder from the Underwriters for the sale of its Shares hereunder.

- (c) Each Underwriter will indemnify and hold harmless the Company and each Selling Stockholder against any losses, claims, damages or liabilities to which the Company or such Selling Stockholder may become subject, under the Act or otherwise, insofar as such losses, claims, damages or liabilities (or actions in respect thereof) arise out of or are based upon an untrue statement or alleged untrue statement of a material fact contained in the Registration Statement, any Preliminary Prospectus, the Pricing Prospectus or the Prospectus, or any amendment or supplement thereto or any Issuer Free Writing Prospectus, or arise out of or are based upon the omission or alleged omission to state therein a material fact required to be stated therein or necessary to make the statements therein not misleading, in each case to the extent, but only to the extent, that such untrue statement or alleged untrue statement or omission or alleged omission was made in the Registration Statement, any Preliminary Prospectus, the Pricing Prospectus or the Prospectus, or any amendment or supplement thereto, or any Issuer Free Writing Prospectus, in reliance upon and in conformity with written information furnished to the Company by such Underwriter through the Representatives expressly for use therein; and will reimburse the Company and each Selling Stockholder for any legal or other expenses reasonably incurred by the Company or such Selling Stockholder in connection with investigating or defending any such action or claim as such expenses are incurred.
- (d) Promptly after receipt by an indemnified party under subsection (a), (b) or (c) of this Section 9 of notice of the commencement of any action, such indemnified party shall, if a claim in respect thereof is to be made against the indemnifying party under such subsection, notify the indemnifying party in writing of the commencement thereof; but the omission so to notify the indemnifying party shall not relieve it from any liability which it may have to any indemnified party otherwise than under such subsection unless the indemnifying party has been materially prejudiced thereby. In case any such action shall be brought against any indemnified party and it shall notify the indemnifying party of the commencement thereof, the indemnifying party shall be entitled to participate therein and, to the extent that it shall wish, jointly with any other indemnifying party similarly notified, to assume the defense thereof, with counsel satisfactory to such indemnified party (who shall not, except with the consent of the indemnified party, be counsel to the indemnifying party), and, after notice from the indemnifying party to such indemnified party of its election so to assume the defense thereof, the indemnifying party shall not be liable to such indemnified party under such subsection for any legal expenses of other counsel or any other expenses, in each case subsequently incurred by such indemnified party, in connection with the defense thereof other than reasonable costs of investigation. No indemnifying party shall, without the written consent of the indemnified party, effect the settlement or compromise of, or consent to the entry of any judgment with respect to, any pending or threatened action or claim in respect of which indemnification or contribution may be sought hereunder (whether or not the indemnified party is an actual or potential party to such action or claim) unless such settlement, compromise or judgment (i) includes an unconditional release of the indemnified party from all liability arising out of su

(e) If the indemnification provided for in this Section 9 is unavailable to or insufficient to hold harmless an indemnified party under subsection (a), (b) or (c) above in respect of any losses, claims,

damages or liabilities (or actions in respect thereof) referred to therein, then each indemnifying party shall contribute to the amount paid or payable by such indemnified party as a result of such losses, claims, damages or liabilities (or actions in respect thereof) in such proportion as is appropriate to reflect the relative benefits received by the Company and the Selling Stockholders, as the case may be, on the one hand, and the Underwriters, on the other hand, from the offering of the Shares. If, however, the allocation provided by the immediately preceding sentence is not permitted by applicable law or if the indemnified party failed to give the notice required under subsection (d) above, then each indemnifying party shall contribute to such amount paid or payable by such indemnified party in such proportion as is appropriate to reflect not only such relative benefits but also the relative fault of the Company and the Selling Stockholders, as the case may be, on the one hand, and the Underwriters, on the other hand, in connection with the statements or omissions which resulted in such losses, claims, damages or liabilities (or actions in respect thereof), as well as any other relevant equitable considerations. The relative benefits received by the Company and the Selling Stockholders, as the case may be, on the one hand, and the Underwriters, on the other hand, shall be deemed to be in the same proportion as the total net proceeds from the offering (before deducting expenses) received by the Company and the Selling Stockholders, as the case may be, bear to the total underwriting discounts and commissions received by the Underwriters, in each case as set forth in the table on the cover page of the Prospectus. The relative fault shall be determined by reference to, among other things, whether the untrue or alleged untrue statement of a material fact or the omission or alleged omission to state a material fact relates to information supplied by the Company or the Selling Stockholders, as the case may be, on the one hand or the Underwriters, on the other hand, and the parties' relative intent, knowledge, access to information and opportunity to correct or prevent such statement or omission. The Company, each of the Selling Stockholders and the Underwriters agree that it would not be just and equitable if contribution pursuant to this subsection (e) were determined by pro rata allocation (even if the Underwriters were treated as one entity for such purpose) or by any other method of allocation which does not take account of the equitable considerations referred to above in this subsection (e). The amount paid or payable by an indemnified party as a result of the losses, claims, damages or liabilities (or actions in respect thereof) referred to above in this subsection (e) shall be deemed to include any legal or other expenses reasonably incurred and documented by such indemnified party in connection with investigating or defending any such action or claim. Notwithstanding the provisions of this subsection (d), no Underwriter shall be required to contribute any amount in excess of the amount by which the total price at which the Shares underwritten by it and distributed to the public were offered to the public exceeds the amount of any damages which such Underwriter has otherwise been required to pay by reason of such untrue or alleged untrue statement or omission or alleged omission. In no event shall the aggregate liability of a Selling Stockholder under Section 9(b) and Section 9(e) exceed the limit set forth in Section 9(b). No person guilty of fraudulent misrepresentation (within the meaning of Section 11(f) of the Act) shall be entitled to contribution from any person who was not guilty of such fraudulent misrepresentation. The Underwriters' obligations in this subsection (e) to contribute are several in proportion to their respective underwriting obligations and not joint.

(f) The obligations of the Company and the Selling Stockholders under this Section 9 shall be in addition to any liability which the Company and the Selling Stockholders may otherwise have and shall extend, upon the same terms and conditions, to each officer and director of each Underwriter and each person, if any, who controls any Underwriter within the meaning of the Act and each affiliate of any Underwriter; and the obligations of the Underwriters under this Section 9 shall be in addition to any liability which the respective Underwriters may otherwise have and shall extend, upon the same terms and conditions, to each officer and director of the Company (including any

person who, with his or her consent, is named in the Registration Statement as about to become a director of the Company) and to each person, if any, who controls the Company or any Selling Stockholder within the meaning of the Act. The provisions of this Section 9 shall not affect any agreement among the Company and the Selling Stockholders with respect to indemnification and contribution.

- 10. (a) If any Underwriter shall default in its obligation to purchase the Shares that it has agreed to purchase hereunder at a Time of Delivery, you may in your discretion arrange for you or another party or other parties to purchase such Shares on the terms contained herein. If within thirty-six hours after such default by any Underwriter you do not arrange for the purchase of such Shares, then the Selling Stockholders shall be entitled to a further period of thirty-six hours within which to procure another party or other parties reasonably satisfactory to you to purchase such Shares on such terms. In the event that, within the respective prescribed periods, you notify the Selling Stockholders that you have so arranged for the purchase of such Shares, or a Selling Stockholder notifies you that it has so arranged for the purchase of such Shares, you or the Selling Stockholders shall have the right to postpone such Time of Delivery for a period of not more than seven days, in order to effect whatever changes may thereby be made necessary in the Registration Statement or the Prospectus, or in any other documents or arrangements, and the Company agrees to file promptly any amendments or supplements to the Registration Statement or the Prospectus which in your opinion may thereby be made necessary. The term "Underwriter" as used in this Agreement shall include any person substituted under this Section 10 with like effect as if such person had originally been a party to this Agreement with respect to such Shares.
- (b) If, after giving effect to any arrangements for the purchase of the Shares of a defaulting Underwriter or Underwriters by you and the Selling Stockholders as provided in subsection (a) above, the aggregate number of such Shares which remains unpurchased does not exceed one-eleventh of the aggregate number of all the Shares to be purchased at such Time of Delivery, then the Selling Stockholders shall have the right to require each non-defaulting Underwriter to purchase the number of Shares which such Underwriter agreed to purchase hereunder at such Time of Delivery and, in addition, to require each non-defaulting Underwriter to purchase its pro rata share (based on the number of Shares which such Underwriter agreed to purchase hereunder) of the Shares of such defaulting Underwriter or Underwriters for which such arrangements have not been made; but nothing herein shall relieve a defaulting Underwriter from liability for its default.
- (c) If, after giving effect to any arrangements for the purchase of the Shares of a defaulting Underwriter or Underwriters by you and the Selling Stockholders as provided in subsection (a) above, the aggregate number of such Shares which remains unpurchased exceeds one-eleventh of the aggregate number of all of the Shares to be purchased at such Time of Delivery, or if the Selling Stockholders shall not exercise the right described in subsection (b) above to require non-defaulting Underwriters to purchase Shares of a defaulting Underwriter or Underwriters, then this Agreement (or, with respect to a Second Time of Delivery, the obligations of the Underwriters to purchase and of the Selling Stockholders to sell the Optional Shares) shall thereupon terminate, without liability on the part of any non-defaulting Underwriter, the Company or the Selling Stockholders, except for the expenses to be borne by the Company, the Selling Stockholders and the Underwriters as provided in Section 12 hereof and the indemnity and contribution agreements in Section 9 hereof; but nothing herein shall relieve a defaulting Underwriter from liability for its default.
- 11. The respective indemnities, agreements, representations, warranties and other statements of the Company, the Selling Stockholders and the several Underwriters, as set forth in this Agreement or made by or on behalf of them, respectively, pursuant to this Agreement, shall remain in

full force and effect, regardless of any investigation (or any statement as to the results thereof) made by or on behalf of any Underwriter or any controlling person of any Underwriter, or the Company, or of any Selling Stockholder, or any officer or director or controlling person of the Company, or any controlling person of any Selling Stockholder, and shall survive delivery of and payment for the Shares.

12. If this Agreement shall be terminated pursuant to Section 10 hereof, neither the Company nor the Selling Stockholders shall then be under any liability to any Underwriter except as provided in Sections 7 and 9 hereof; but, if for any other reason (other than by operation of Section 8(h)(i), (iii), (iv) or (v) or, solely in the case of a defaulting Underwriter, the default by such defaulting Underwriter of its obligations hereunder) any Shares are not delivered by or on behalf of the Selling Stockholders as provided herein, the Company will reimburse the Underwriters through you for all out-of-pocket expenses approved in writing by you, including reasonably incurred and documented fees and disbursements of counsel for the Underwriters in making preparations for the purchase, sale and delivery of the Shares not so delivered, but the Company and the Selling Stockholders shall then be under no further liability to any Underwriter except as provided in Sections 7 and 9 hereof.

13. In all dealings hereunder, you shall act on behalf of each of the Underwriters, and the parties hereto shall be entitled to act and rely upon any statement, request, notice or agreement on behalf of any Underwriter made or given by you or by Goldman, Sachs & Co. and Merrill, Lynch, Pierce, Fenner & Smith Incorporated on behalf of you as the Representatives; and in all dealings with any Selling Stockholder hereunder, you and the Company shall be entitled to act and rely upon any statement, request, notice or agreement on behalf of such Selling Stockholder made or given by any or all of the Attorneys-in-Fact for such Selling Stockholder.

All statements, requests, notices and agreements hereunder shall be in writing, and if to the Underwriters shall be delivered or sent by mail, telex or facsimile transmission to (i) Goldman, Sachs & Co., 200 West Street, New York, New York 10282, Attention: Registration Department and (ii) Merrill, Lynch, Pierce, Fenner & Smith Incorporated, One Bryant Park, New York, NY 10036, Attention: Syndicate Department, facsimile (646) 855-3073 with a copy to ECM Legal, facsimile (212) 230-8730; if to any Selling Stockholder shall be delivered or sent by mail, telex or facsimile transmission to counsel for such Selling Stockholder at its address set forth in Schedule II hereto; if to the Company shall be delivered or sent by mail, telex or facsimile transmission to the address of the Company set forth on the cover of the Registration Statement, Attention: General Counsel and Corporate Secretary; and if to any stockholder that has delivered a lock-up letter described in Section 8(j) hereof shall be delivered or sent by mail to his or her respective address provided in Schedule IV hereto or such other address as such stockholder provides in writing to the Company; provided, however, that any notice to an Underwriter pursuant to Section 9(d) hereof shall be delivered or sent by mail, telex or facsimile transmission to such Underwriter at its address set forth in its Underwriters' Questionnaire or telex constituting such Questionnaire, which address will be supplied to the Company or the Selling Stockholders by you on request; provided further that notices under subsection 5(e) shall be in writing, and if to the Underwriters shall be delivered or sent by mail, telex or facsimile transmission to you as you at (w) Goldman, Sachs & Co., 200 West Street, New York, New York 10282, Attention: Registration Department and (x) Merrill, Lynch, Pierce, Fenner & Smith Incorporated, One Bryant Park, New York, NY 10036, Attention: Syndicate Department, facsimile (646) 855-3073 with a copy to ECM Legal, facsimile (212) 230-8730. Any such s

In accordance with the requirements of the USA Patriot Act (Title III of Pub. L. 107-56 (signed into law October 26, 2001)), the Underwriters are required to obtain, verify and record information that

identifies their respective clients, including the Company and the Selling Stockholders, which information may include the name and address of their respective clients, as well as other information that will allow the Underwriters to properly identify their respective clients.

- 14. This Agreement shall be binding upon, and inure solely to the benefit of, the Underwriters, the Company and the Selling Stockholders and, to the extent provided in Sections 9 and 11 hereof, the officers and directors of the Company and each person who controls the Company, any Selling Stockholder or any Underwriter, and their respective heirs, executors, administrators, successors and assigns, and no other person shall acquire or have any right under or by virtue of this Agreement. No purchaser of any of the Shares from any Underwriter shall be deemed a successor or assign by reason merely of such purchase.
- 15. Time shall be of the essence of this Agreement. As used herein, the term "business day" shall mean any day when the Commission's office in Washington, D.C. is open for business.
- 16. The Company and the Selling Stockholders acknowledge and agree that (i) the purchase and sale of the Shares pursuant to this Agreement is an arm's-length commercial transaction between the Selling Stockholders, on the one hand, and the several Underwriters, on the other, (ii) in connection therewith and with the process leading to such transaction each Underwriter is acting solely as a principal and not the agent or fiduciary of the Company or any Selling Stockholder, (iii) no Underwriter has assumed an advisory or fiduciary responsibility in favor of the Company or any Selling Stockholder with respect to the offering contemplated hereby or the process leading thereto (irrespective of whether such Underwriter has advised or is currently advising the Company or any Selling Stockholder on other matters) or any other obligation to the Company or any Selling Stockholder except the obligations expressly set forth in this Agreement and (iv) the Company and each Selling Stockholder has consulted its own legal and financial advisors to the extent it deemed appropriate. The Company and each Selling Stockholder agrees that it will not claim that the Underwriters, or any of them, has rendered advisory services of any nature or respect, or owes a fiduciary or similar duty to the Company or any Selling Stockholder, in connection with such transaction or the process leading thereto.
- 17. This Agreement supersedes all prior agreements and understandings (whether written or oral) between the Company, the Selling Stockholders and the Underwriters, or any of them, with respect to the subject matter hereof.
- 18. The parties hereto acknowledge and agree that the only information provided by any Underwriter to the Company through the Representatives specifically for use in the Registration Statement, Pricing Disclosure Package or Prospectus shall be the statements contained in the (i) second to last sentence of the text on the cover page of the Prospectus concerning the expected delivery date of the Shares, (ii) the names set forth on the cover page of the Prospectus, (iii) the names set forth in and their respective participation of the sale of the Shares in the table of Underwriters after the first paragraph of text under "Underwriting (Conflicts of Interest)" in the Prospectus and (iv) the third, seventh, thirteenth, fourteenth and twenty-second paragraphs under the heading "Underwriting (Conflicts of Interest)."

19. THIS AGREEMENT AND ANY MATTERS RELATED TO THIS TRANSACTION SHALL BE GOVERNED BY AND CONSTRUED IN ACCORDANCE WITH THE LAWS OF THE STATE OF NEW YORK WITHOUT REGARD TO PRINCIPLES OF CONFLICT OF LAWS THAT WOULD RESULT IN THE APPLICATION OF ANY LAW OTHER THAN THE LAWS OF THE STATE OF NEW YORK. The Company and each Selling Stockholder agrees that any suit or proceeding arising in respect of this Agreement or our engagement will be tried exclusively in the U.S.

District Court for the Southern District of New York or, if that court does not have subject matter jurisdiction, in any state court located in The City and County of New York and the Company agrees to submit to the jurisdiction of, and to venue in, such courts.

- 20. The Company, each Selling Stockholder and each of the Underwriters hereby irrevocably waives, to the fullest extent permitted by applicable law, any and all right to trial by jury in any legal proceeding arising out of or relating to this Agreement or the transactions contemplated hereby.
- 21. This Agreement may be executed by any one or more of the parties hereto in any number of counterparts, each of which shall be deemed to be an original, but all such respective counterparts shall together constitute one and the same instrument.
- 22. Notwithstanding anything herein to the contrary, the Company and the Selling Stockholders are authorized to disclose to any and all persons the tax treatment and tax structure of the potential transaction and all materials of any kind (including tax opinions and other tax analyses) provided to the Company and the Selling Stockholders relating to that treatment and structure, without the Underwriters imposing any limitation of any kind. However, any information relating to the tax treatment and tax structure shall remain confidential (and the foregoing sentence shall not apply) to the extent necessary to enable any person to comply with securities laws. For this purpose, "tax treatment" means U.S. federal and state income tax treatment, and "tax structure" is limited to any facts that may be relevant to that treatment.

If the foregoing is in accordance with your understanding, please sign and return to us counterparts hereof, and upon the acceptance hereof by you, on behalf of each of the Underwriters, this letter and such acceptance hereof shall constitute a binding agreement among each of the Underwriters, the Company and each of the Selling Stockholders. It is understood that your acceptance of this letter on behalf of each of the Underwriters is pursuant to the authority set forth in a form of Agreement among Underwriters, the form of which shall be submitted to the Company and the Selling Stockholders for examination, upon request, but without warranty on your part as to the authority of the signers thereof.

Any person executing and delivering this Agreement as Attorney-in-Fact for a Selling Stockholder represents by so doing that he has been duly appointed as Attorney-in-Fact by such Selling Stockholder pursuant to a validly existing and binding Power of Attorney that authorizes such Attorney-in-Fact to take such action.

[Signature Pages Follow]

Very truly yours,
Sabre Corporation
Ву:
Name: Title:
Gregory Webb Hugh W. Jones
By: Name:
Title: Attorney-in-Fact

TPG Par	rtners IV, L.P.
Bv: TPC	G GenPar IV, L.P.,
	general partner
	G GenPar IV Advisors, LLC,
	general partner
By:	
Nan	me:
Title	
	OF V-A, L.P.
	G GenPar V, L.P.,
	general partner
	G GenPar V Advisors, LLC,
its g	general partner
Ву:	
Nan	
Title	e:
	OF V-B, L.P.
	G GenPar V, L.P.,
	general partner
	G GenPar V Advisors, LLC,
its g	general partner
By:	
Nan	me:
Title	e:
TPG Par	rtners V, L.P.
	G GenPar V, L.P.,
its g	general partner
	G GenPar V Advisors, LLC,
its g	general partner
Ву:	
Nan	
Title	e:
Sovereig	gn Co-Invest, LLC
Bv:	
	me:
ivan	

SILVER LAKE PARTNERS II, L.P.	
By: Silver Lake Technology Associates II, L.L.C., its General Partner	
Ву:	
Name:	
Title:	
SILVER LAKE TECHNOLOGY INVESTORS II, L.P.	
By: Silver Lake Technology Associates II, L.L.C.,	
its General Partner	
By:	
Name:	
Title:	

Accepted as of the date nereof
Goldman, Sachs & Co.
By:
Name:
Title:
Merrill, Lynch, Pierce, Fenner & Smith Incorporated
Ву:
Name:
Title:

On behalf of each of the Underwriters named in Schedule I hereto

SCHEDULE I

<u>Underwriter</u>	Total Number of Firm Shares to be Purchased	Number of Optional Shares to be Purchased if Maximum Option Exercised
Goldman, Sachs & Co.	[]	[]
Merrill, Lynch, Pierce, Fenner & Smith		
Incorporated	[]	[]
Morgan Stanley & Co. LLC	[]	[]
Deutsche Bank Securities Inc.	[]	[]
Evercore Group L.L.C.	[]	[]
Jefferies LLC	[]	[]
Foros Securities LLC	[]	[]
TPG Capital BD, LLC	[]	[]
Cowen and Company, LLC	[]	[]
Sanford C. Bernstein & Co., LLC	[]	[]
William Blair & Company, L.L.C.	[]	[]
Mizuho Securities USA Inc.	[]	[]
Natixis Securities Americas LLC	[]	[]
The Williams Capital Group, L.P.	[_]	[]
Total	[]	[]

SCHEDULE II

	Total Number of Firm Shares to be Sold	Number of Optional Shares to be Sold if Maximum Option Exercised
TPG Partners IV, L.P.	[]	[]
TPG FOF V-A, L.P.	[]	[]
TPG FOF V-B, L.P.	[]	[]
TPG Partners V, L.P.	[]	[]
Silver Lake Partners II, L.P.	[]	[]
Silver Lake Technology Investors II, L.P.	[]	[]
Sovereign Co-Invest, LLC	[]	[]
Gregory Webb(a)	[]	[]
Hugh W. Jones(b)	[]	[]

⁽a) This Selling Stockholder has appointed **Richard A. Simonson, Chris Nester, Steve Milton and Brett Thorstad**, and each of them, as the Attorneys-in-Fact for such Selling Stockholder

⁽b) This Selling Stockholder has appointed **Richard A. Simonson, Chris Nester, Steve Milton and Brett Thorstad**, and each of them, as the Attorneys-in-Fact for such Selling Stockholder

SCHEDULE III

(a)	Iccupr Eron Writ	ing Prospectuses n	ot included in the	Driging Diceles	uro Doelzago
ldl	ISSUEL FIEE WILL	IIIR LIOSDECIUSES II	ioi miciadea m aie	BUICHIE DISCIOS	ure Package.

(b) Information other than the Pricing Prospectus that comprise the Pricing Disclosure Package:

The public offering price per share for the Shares is [].

The number of Shares purchased by the Underwriters is [].

SCHEDULE IV

Name Address

COMFORT LETTER DELIVERED PRIOR TO EXECUTION OF THIS AGREEMENT

FORM OF COMFORT LETTER TO BE DELIVERED AT EACH TIME OF DELIVERY

FORM OF LOCK-UP AGREEMENT

Sabre Corporation

Lock-Up Agreement

, 2015

Goldman, Sachs & Co.

Merrill, Lynch, Pierce, Fenner & Smith
Incorporated
As representatives of the several Underwriters
named in Schedule I of the Underwriting Agreement

c/o Goldman, Sachs & Co. 200 West Street New York, NY 10282-2198

Re: <u>Sabre Corporation - Lock-Up Agreement</u>

Ladies and Gentlemen:

The undersigned understands that Goldman, Sachs & Co. and Merrill, Lynch, Pierce, Fenner & Smith Incorporated, as representatives (the "<u>Representatives</u>"), propose to enter into an underwriting agreement (the "<u>Underwriting Agreement</u>") on behalf of the several Underwriters named in Schedule I to such agreement (collectively, the "<u>Underwriters</u>"), with Sabre Corporation, a Delaware corporation (the "<u>Company</u>"), and certain selling stockholders of the Company providing for a public offering (the "<u>Public Offering</u>") of common stock of the Company (the "<u>Shares</u>") pursuant to a Registration Statement on Form S-1 filed with the Securities and Exchange Commission (the "<u>SEC</u>").

In consideration of the agreement by the Underwriters to offer and sell the Shares, and of other good and valuable consideration the receipt and sufficiency of which is hereby acknowledged, the undersigned agrees that, during the period specified in the following paragraph (the "Lock-Up Period"), the undersigned will not offer, sell, contract to sell, pledge, grant any option to purchase, make any short sale or otherwise dispose of any shares of common stock of the Company, or any options or warrants to purchase any shares of common stock of the Company, or any securities convertible into, exchangeable for or that represent the right to receive shares of common stock of the Company, whether now owned or hereinafter acquired, owned directly by the undersigned (including holding as a custodian) or with respect to which the undersigned has beneficial ownership within the rules and regulations of the SEC (collectively, the "Undersigned's Shares"). The foregoing restriction is expressly agreed to preclude the undersigned from engaging in any hedging or other transaction which is designed to or which reasonably could be expected to lead to or result in a sale or disposition of the Undersigned's Shares, even if such Shares would be disposed of by someone other than the

undersigned. Such prohibited hedging or other transactions would include without limitation any short sale or any purchase, sale or grant of any right (including without limitation any put or call option) with respect to any of the Undersigned's Shares or with respect to any security that includes, relates to, or derives any significant part of its value from such Shares. If the undersigned is an officer or director of the Company, the undersigned further agrees that the foregoing provisions shall be equally applicable to any issuer-directed Shares the undersigned may purchase in the Public Offering.

The initial Lock-Up Period will commence on the date of this letter agreement (this "Lock-Up Agreement") and continue for 90 days after the Public Offering date set forth on the final prospectus used to sell the Shares (the "Public Offering Date") pursuant to the Underwriting Agreement; provided, however, that (except as described in the immediately following sentence) if (1) during the last 17 days of the initial Lock-Up Period, the Company releases earnings results or announces material news or a material event or (2) prior to the expiration of the initial Lock-Up Period, the Company announces that it will release earnings results during the 15-day period following the last day of the initial Lock-Up Period, then in each case the Lock-Up Period will be automatically extended until the expiration of the 18-day period beginning on the date of release of the earnings results or the announcement of the material news or material event, as applicable, unless Goldman, Sachs & Co. waives, in writing, such extension. The extension described in the proviso to the immediately preceding sentence shall not apply beyond the time that the Representatives can publish issuer-specific research reports regarding the Company pursuant to NASD Rule 2711(f)(4) as a result of the exemption pursuant to Rule 139 of the Securities Exchange Act of 1933, as amended, (except that, for purposes of this sentence, the condition specified in Rule 139(a)(1)(iii) shall be deemed to be satisfied) so long as the Company's securities are then "actively-traded securities" as defined in Regulation M.

The undersigned hereby agrees that, prior to engaging in any transaction or taking any other action that is subject to the terms of this Lock-Up Agreement during the period from the date of this Lock-Up Agreement to and including the 34th day following the expiration of the initial Lock-Up Period, it will give notice thereof to the Company and will not consummate such transaction or take any such action unless it has received written confirmation from the Company that the Lock-Up Period (as such may have been extended pursuant to the previous paragraph) has expired.

Notwithstanding the foregoing, the undersigned may transfer the Undersigned's Shares:

- (i) as a bona fide gift or gifts;
- (ii) to any trust for the direct or indirect benefit of the undersigned or the immediate family of the undersigned (for purposes of this Lock-Up Agreement, "immediate family" shall mean any relationship by blood, marriage or adoption, not more remote than first cousin);
- (iii) by way of testate or intestate succession or by operation of law;
- (iv) to any members of the immediate family of the undersigned;
- (v) to a corporation, partnership, or limited liability company or other entity that controls or is controlled by, or is under common control with, the undersigned and/or by members of the immediate family of the undersigned, or to any investment fund or other entity controlled or managed by the undersigned;

- (vi) if the Shares are held by a corporation, partnership, limited liability company or other entity, to any of its stockholders, partners, members or affiliates (as such term is defined in Rule 501(b) under the Securities Act of 1933, as amended) or any of its affiliates' directors, officers and employees;
- (vii) to the Company in connection with the "net" or "cashless" exercise of any options outstanding as of the date of this Lock-Up Agreement and having an expiration date during the Lock-Up Period to acquire Shares pursuant to the employee benefit plans described in the prospectus; *provided* that the Shares received upon such exercise shall be subject to the terms of this Lock-Up Agreement;
- (viii) to the Company for the primary purposes of satisfying any tax or other governmental withholding obligation with respect to Shares issued upon the exercise of an option or warrant (or upon the exchange of another security or securities) pursuant to a plan described in the prospectus, or issued under an employee equity or benefit plan described in the prospectus;
- (ix) with the prior written consent of Goldman, Sachs & Co. on behalf of the Underwriters; or
- (x) pursuant to the Underwriting Agreement.

The aforementioned restrictions shall not apply to the establishment of any contract, instruction or plan (a "Plan") that satisfies all of the requirements of Rule 10b5-1 under the Securities Exchange Act of 1934, as amended (the "Exchange Act"); provided that no sales of the Undersigned's Shares shall be made pursuant to such a Plan prior to the expiration of this Lock-Up Period and no filing with the SEC or other regulatory authority in respect thereof or transactions thereunder or contemplated thereby, by the undersigned, the Company or any other person, shall be required, and no such announcement or filing is made voluntarily, by the undersigned, the Company or any other person, prior to the expiration of the Lock-Up Period. In addition, the aforementioned restrictions shall not apply to any conversion or exercise of any securities convertible into, or exercisable or exchangeable for, Shares pursuant to employee benefit plans described in the prospectus; provided that the Shares received upon such exercise or conversion shall be subject to the terms of this Lock-Up Agreement.

In the case of clauses (i) through (vi) above, it shall be a condition to the transfer that the transferee execute an agreement stating that the transferee is receiving and holding such capital stock subject to the provisions of this Lock-Up Agreement and there shall be no further transfer of such capital stock except in accordance with this Lock-Up Agreement; provided, that no such agreement shall be required nor shall such limitations on transfer apply in connection with a distribution by Silver Lake Partners II, L.P. and/or Silver Lake Technology Investors II, L.P. of no more than an aggregate of 57,418 Shares after the date hereof for purposes of facilitating bona fide gifts of such Shares to be made by certain direct or indirect partners of the general partners of such entities for charitable purposes. In the case of clauses (i) through (vi), it shall be a condition to the transfer or distribution that any such transfer shall not involve a disposition for value, and in

the case of clauses (i) through (viii), it shall be a condition to the transfer or distribution that any such transfer shall not require a filing, nor shall any filing be voluntarily made, during the Lock-Up Period by any party (transferor or transferee) under the Exchange Act in connection with such transfer (other than (i) any filing made on Form 4 in accordance with Section 16 of the Exchange Act solely in connection with any transfer described in clauses (vii) or (viii) above during the Lock-Up Period or a distribution by Silver Lake Partners II, L.P. and/or Silver Lake Technology Investors II, L.P. of no more than an aggregate of 57,418 Shares after the date hereof for purposes of facilitating bona fide gifts of such Shares to be made by certain direct or indirect partners of the general partners of such entities for charitable purposes and (ii) any filing made on Form 5 in accordance with Section 16 of the Exchange Act made after the expiration of the Lock-Up Period). The undersigned now has, and, except as contemplated by clauses (i) through (xii) above, for the duration of this Lock-Up Agreement will have, good and marketable title to the Undersigned's Shares, free and clear of all liens, encumbrances, and claims whatsoever. The undersigned also agrees and consents to the entry of stop transfer instructions with the Company's transfer agent and registrar against the transfer of the Undersigned's Shares except in compliance with the foregoing restrictions.

The undersigned understands that the Company and the Underwriters are relying upon this Lock-Up Agreement in proceeding toward consummation of the Public Offering. The undersigned further understands that this Lock-Up Agreement is irrevocable and shall be binding upon the undersigned's heirs, legal representatives, successors, and assigns.

This Lock-Up Agreement shall terminate automatically upon the earliest to occur, if applicable, of (a) the date the Company has determined not to proceed with the Public Offering and the Company has provided written notice, prior to the execution of the Underwriting Agreement, of such decision to the Representatives, (b) the termination of the Underwriting Agreement (other than the provisions thereof which survive termination) prior to payment for and delivery of the common stock to be sold thereunder or (c) March 31, 2015 if, and only if, the Underwriting Agreement has not been executed by such date.

[Remainder of page intentionally left blank]

Very truly yours,
Exact Name of Shareholder
Authorized Signature
Title

SECOND AMENDED AND RESTATED STOCKHOLDERS' AGREEMENT

BY AND AMONG

TPG PARTNERS IV, L.P.,

TPG PARTNERS V, L.P.,

TPG FOF V-A, L.P.,

TPG FOF V-B, L.P.,

SILVER LAKE PARTNERS II, L.P.,

SILVER LAKE TECHNOLOGY INVESTORS II, L.P.,

SOVEREIGN CO-INVEST, LLC

AND

SABRE CORPORATION

DATED AS OF

TABLE OF CONTENTS

		Page
	ARTICLE I	
	DEFINITIONS	
Section 1.01.	Certain Definitions	2
Section 1.02.	Other Interpretive Provisions	6
	ARTICLE II REPRESENTATIONS; WARRANTIES AND COVENANTS	
Section 2.01.	Representations and Warranties of the Stockholders	7
Section 2.02.	Representations and Warranties of the Company	8
Section 2.03.	Entitlement of the Company and the Stockholders to Rely on Representations and Warranties	9
	ARTICLE III GOVERNANCE	
Section 3.01.	Board of Directors	9
Section 3.02.	Additional Management Provisions	14
Section 3.03.	Tax Covenants	14
	ARTICLE IV TRANSFERS OF SHARES; PREEMPTIVE RIGHTS	
Section 4.01.	Limitations on Transfer	14
Section 4.02.	Transfer to Permitted Transferees	16
Section 4.03.	Right of First Offer	16
Section 4.04.	Tag-Along Rights	17
Section 4.05.	Drag-Along Rights	18
Section 4.06.	Rights and Obligations of Transferees	20
Section 4.07.	Rule 144 Sales	20
	ARTICLE V	
	GENERAL PROVISIONS	
Section 5.01.	Sovereign Co-Invest Shareholders Agreement	21
Section 5.02.	Indemnification Priority	21
Section 5.03.	Merger with Sabre	22
Section 5.04.	Waivers	22
Section 5.05.	Other Businesses; Waiver of Certain Duties	23

24

Section 5.06.

Confidentiality

Section 5.07.	Assignment; Benefit	25
Section 5.08.	Termination	25
Section 5.09.	Severability	25
Section 5.10.	Entire Agreement; Amendment	26
Section 5.11.	Counterparts	26
Section 5.12.	Notices	26
Section 5.13.	Governing Law; Jurisdiction	27
Section 5.14.	Waiver of Jury Trial	28
Section 5.15.	Specific Performance	28
Section 5.16.	No Third Party Liability	28

SABRE CORPORATION SECOND AMENDED AND RESTATED STOCKHOLDERS AGREEMENT

THIS SECOND AMENDED AND RESTATED STOCKHOLDERS' AGREEMENT (as it may be amended from time to time in accordance with the terms hereof, the "Agreement"), dated as of ______, is made by and among TPG, Silver Lake and Sovereign Co-Invest (each as defined below and collectively, the "Principal Stockholders") and such other Persons (as defined below) who may become party to this agreement from time to time in accordance with the provisions herein (collectively, with TPG, Silver Lake and Sovereign Co-Invest, the "Stockholders"), and Sabre Corporation (f/k/a Sovereign Holdings, Inc.), a Delaware corporation (the "Company"). This Agreement amends and restates in its entirety the Amended and Restated Stockholders' Agreement by and among TPG, Silver Lake, Sovereign Co-Invest and Sabre Corporation dated as of April 23, 2014 (the "Existing Stockholders' Agreement"), which amended and restated in its entirety the Stockholders' Agreement by and among TPG, Silver Lake, Sovereign Co-Invest and Sabre Corporation dated as of March 30, 2007 (the "Prior Stockholders' Agreement").

RECITALS

WHEREAS, the Stockholders own certain of the issued and outstanding equity securities of the Company; and

WHEREAS, the Company holds 100% of the issued and outstanding equity securities of Sabre; and

WHEREAS, in connection with the acquisition by the Company of Sabre, the Stockholders and the Company entered into the Prior Stockholders' Agreement, which provided for certain agreements with respect to the management of the Company and Sabre and the respective rights and obligations of the Stockholders generally; and

WHEREAS, on April 16, 2014, the Company executed an underwriting agreement dated April 16, 2014 related to its IPO (as defined herein);

WHEREAS, in connection with the IPO, the parties entered into the Existing Stockholders' Agreement to provide for certain governance rights and other matters, and to set forth the rights and obligations of the Stockholders following the IPO; and

WHEREAS, the parties hereto desire to amend and restate in their entirety the terms of the Existing Stockholders' Agreement to effectuate changes agreed upon by the parties; and

NOW, THEREFORE, in consideration of the foregoing and the mutual promises, covenants and agreements of the parties hereto, and for other good and valuable consideration, the receipt and sufficiency of which is hereby acknowledged, the parties hereto, intending to be legally bound, agree that the Existing Stockholders' Agreement is hereby amended and restated in its entirety to read as follows:

ARTICLE I

DEFINITIONS

Section 1.01. Certain Definitions. As used in this Agreement, the following terms have the following meanings:

"Affiliate" means, with respect to any Person, any other Person that directly or indirectly controls, is controlled by, or is under common control with, such Person. For these purposes, "control" means the possession, direct or indirect, of the power to direct or cause the direction of the management and policies of such Person, whether through the ownership of voting securities, by contract or otherwise; provided, that, for purposes of this agreement, (i) no Stockholder shall be deemed an Affiliate of the Company or any of its subsidiaries, (ii) that Sovereign Co-Invest shall not be deemed an Affiliate of the Sponsors and (iii) except for Section Section 5.05 and Section 5.16, portfolio companies of the Sponsors and their respective investment fund affiliates shall not be deemed to be Affiliates of the Sponsors.

"Affiliated Persons" has the meaning set forth in Section 5.06(a).

"Agreement" has the meaning set forth in the preamble.

"beneficially own" has the meaning set forth in Rule 13d-3 promulgated under the Exchange Act.

"Board of Directors" has the meaning set forth in Section 3.01(a).

"Breaching Drag-Along Stockholder" has the meaning set forth in Section 4.05(d).

"Business Day" means any day other than a Saturday, a Sunday or a day on which banks in New York, New York and Fort Worth, Texas are authorized or obligated by law or executive order to close.

"Certificate" has the meaning set forth in Section 4.07(a).

"Code" means the U.S. Internal Revenue Code of 1986, as amended. Any reference to a section of the Code shall include a reference to any successor provision thereto.

"Common Shares" means the shares of common stock, par value \$0.01 per share and any shares of capital stock of the Company issued or issuable with respect to such common stock by way of a stock dividend or distribution payable thereon or stock split, reverse stock split, recapitalization, reclassification, reorganization, exchange, subdivision or combination thereof.

"Company" has the meaning set forth in the preamble.

"Drag-Along Buyer" has the meaning set forth in Section 4.05(a).

- "Drag-Along Notice" has the meaning set forth in Section 4.05(a).
- "Drag-Along Proxy Holder" has the meaning set forth in Section 4.05(d).
- "Drag-Along Stockholder" has the meaning set forth in Section 4.05(a).
- "Escrow Agent" has the meaning set forth in Section 4.05(e).
- "Exchange Act" means the Securities Exchange Act of 1934, as amended, and any successor thereto, and any rules and regulations promulgated thereunder, all as the same shall be in effect from time to time.
 - "Existing Stockholders' Agreement" has the meaning set forth in the preamble.
 - "Fund Indemnitors" has the meaning set forth in Section 5.02.
 - "Indemnification Agreements" has the meaning set forth in Section 5.02.
 - "Indemnitee" has the meaning set forth in Section 5.02.
- "Independent Director" means a director that satisfies both (a) the requirements to qualify as an "independent director" under the stock exchange rules of the stock exchange on which the Common Shares are then-currently listed and (b) the independence criteria set forth in Rule 10A-3 under the Exchange Act, as amended from time to time.
 - " $\underline{\text{IPO}}$ " means the Company's initial public offering of Common Shares.
 - "IPO Closing" means the closing of the IPO.
 - "Joint Designee" has the meaning set forth in Section 3.01(c).
 - "Joint Sponsor Independent Director" has the meaning set forth in Section 3.01(b).
- "Management" means those members of the management of the Company and Sabre who are party to the Management Stockholders' Agreement with the Company and Sabre from time to time, until such time as the Management Stockholders' Agreement is terminated.
- "Necessary Action" means, with respect to a specified result, all actions, to the fullest extent permitted by applicable law, necessary to cause such result, including, without limitation, (i) voting or providing a written consent or proxy with respect to the Common Shares, (ii) causing the adoption of Stockholders' resolutions and amendments to the Organizational Documents, (iii) executing agreements and instruments and (iv) making, or causing to be made, with governmental, administrative or regulatory authorities, all filings, registrations or similar actions that are required to achieve such result.
 - "Offer Notice" has the meaning set forth in Section 4.03(a)(i).

"Organizational Documents" means with respect to the Company or Sabre the Certificate of Incorporation and By-Laws of such entities, each as amended from time to time.

"Permitted Transferee" means (i) an Affiliate of a Stockholder and (ii) in the case of any Stockholder that is a partnership, limited liability company, or any foreign equivalent thereof, any partner, member or foreign equivalent thereof of such Stockholder; provided, however, that a partner, member or foreign equivalent thereof of a Stockholder shall not be a Permitted Transferee under clause (ii) unless the Transfer to such Person is made in an in-kind distribution in accordance with the applicable partnership agreement, limited liability company agreement or foreign equivalent thereof, as the case may be.

"Person" means an individual, corporation, association, limited liability company, limited liability partnership, partnership, estate, trust, joint venture, unincorporated organization or a government or any agency or political subdivision thereof.

"<u>Post-IPO Shares</u>" means, with respect to a Sponsor, the number of Common Shares owned or held of record, directly or indirectly, by such Sponsor as of the IPO Closing, which, for the avoidance of doubt, includes any Common Shares issued to such Sponsor on the date of the IPO Closing in respect of redeemed Series A Cumulative Preferred Stock of the Company.

"Principal Stockholders" has the meaning set forth in the preamble.

"Prior Stockholders' Agreement" has the meaning set forth in the preamble.

"Proposed Transferee" has the meaning set forth in Section 4.04(a).

"Pro Rata Portion" means:

- (a) for purposes of Section 4.04 (with respect to each class of Common Shares to be transferred pursuant to the tag-along rights), a number of such class of Common Shares determined by multiplying (i) the total number of such class of Common Shares proposed to be Transferred by the Transferring Stockholder to the proposed Transferee, by (ii) a fraction, the numerator of which is the number of such class of Common Shares owned or held of record by the Tagging Stockholder and the denominator of which is the aggregate number of such class of Common Shares held by all Stockholders and Management.
- (b) for purposes of Section 4.05 (with respect to each class of Common Shares to be Transferred pursuant to the drag-along rights), a number of such class of Common Shares determined by multiplying (i) the aggregate number of such class of Common Shares held by the Drag-Along Stockholder by (ii) a fraction, the numerator of which is the aggregate number of such class of Common Shares proposed to be Transferred by the Selling Stockholders to the Drag-Along Buyer and the denominator of which is the aggregate number of such class of Common Shares owned or held of record by the Sponsors.
- (c) for purposes of Section 4.07 (with respect to sales under Rule 144), a number of Common Shares determined by multiplying (i) the number of Common Shares proposed to be Transferred in the Sponsor Rule 144 Sales by (ii) a fraction, the numerator of

which is the total number of Common Shares held by the Stockholder wishing to participate in the Sponsor Rule 144 Sales and the denominator of which is the aggregate number of Common Shares owned or held of record by the Stockholders and Management.

"Qualified Public Offering" or "QPO" means the first public offering and sale, in combination with any previous public offering or sale, of at least thirty-five percent (35%) of the common stock of the Company, Sabre, or their successors held or owned of record by the Sponsors and Sovereign Co-Invest immediately prior to the IPO for cash pursuant to an effective registration statement (other than on Form S-4, S-8 or a comparable form) under the Securities Act.

- "Rule 144" means Rule 144 under the Securities Act.
- "Rule 144 Selling Sponsor" has the meaning set forth in Section 4.07(a).
- "Sabre" means Sabre Holdings Corporation, a Delaware corporation.
- "Sabre GLBL" means Sabre GLBL Inc. (f/k/a Sabre Inc.), a Delaware corporation.
- "Securities Act" means the U.S. Securities Act of 1933, as amended from time to time.
- "Selling Stockholder" has the meaning set forth in Section 4.05(a).
- "Silver Lake" means, collectively, Silver Lake Partners II, L.P., Silver Lake Technology Investors II, L.P. and their respective Affiliates that are Stockholders hereunder.
- "Silver Lake Affiliated Person" means, each of Silver Lake and all of its respective partners, principals, directors, officers, members, managers, managing directors, advisors, consultants and employees, Silver Lake's Affiliates, the Silver Lake Directors, or any officer of the Company that is an Affiliate of Silver Lake.
 - "Silver Lake Designee" has the meaning set forth in Section 3.01(c)
 - "Silver Lake Director" has the meaning set forth in Section 3.01(a).
 - "Sovereign Co-Invest" means Sovereign Co-Invest, LLC, and any parallel investment entity of the same.
- "Sovereign Co-Invest Release Date" means the date on which Sovereign Manager Co-Invest, LLC, as managing member of the Sovereign Co-Invest, no longer has the authority, pursuant to the provisions of the Amended and Restated Limited Liability Company Operating Agreement of the Sovereign Co-Invest or any subsequent shareholders' agreement to be entered into among the members of the Sovereign Co-Invest upon dissolution of the Sovereign Co-Invest, to vote any of the Common Shares on behalf of the Sovereign Co-Invest or the members of the Sovereign Co-Invest, as applicable.

- "Sponsor Confidential Information" has the meaning set forth in Section 5.06(a).
- "Sponsor Designees" has the meaning set forth in Section 3.01(c).
- "Sponsor Directors" has the meaning set forth in Section 3.01(a).
- "Sponsor Rule 144 Broker" has the meaning set forth in Section 4.07(a).
- "Sponsor Rule 144 Sales" has the meaning set forth in Section 4.07(a).
- "Sponsor Rule 144 Notice" has the meaning set forth in Section 4.07(a).
- "Sponsors" means each of TPG and Silver Lake.
- "Stockholder" has the meaning set forth in the preamble.
- "Tag-Along Notice" has the meaning set forth in Section 4.04(b).
- "Tagging Stockholder" has the meaning set forth in Section 4.04(a).
- "TPG" means, collectively, TPG Partners IV, L.P., TPG Partners V, L.P., TPG FOF V-A, L.P., TPG FOF V-B, L.P. and their respective Affiliates that are Stockholders hereunder.
- "TPG Affiliated Person" means, each of TPG and all of its respective partners, principals, directors, officers, members, managers, managing directors, advisors, consultants and employees, TPG's Affiliates, the TPG Directors, or any officer of the Company that is an Affiliate of TPG.
 - "TPG Designee" has the meaning set forth in Section 3.01(c)
 - "TPG Director" has the meaning set forth in Section 3.01(a).
- "Transfer" means, with respect to any Common Shares, a direct or indirect transfer, sale, exchange, assignment, pledge, hypothecation or other encumbrance or other disposition of such Common Shares, including the grant of an option or other right, whether directly or indirectly, whether voluntarily, involuntarily or by operation of law; and "Transferred", "Transferee" and "Transferability" shall each have a correlative meaning. For the avoidance of doubt, a transfer, sale, exchange, assignment, pledge, hypothecation or other encumbrance or other disposition of an interest in any Stockholder all or substantially all of whose assets are Common Shares shall constitute a "Transfer" for purposes of this Agreement, as if such interest was a direct interest in the Company.
 - "Transferring Stockholder" has the meaning set forth in Section 4.04(a).
 - "Unaffiliated Independent Director" has the meaning set forth in Section 3.01(a).
- Section 1.02. Other Interpretive Provisions. (a) The meanings of defined terms are equally applicable to the singular and plural forms of the defined terms.

- (b) The words "hereof", "herein", "hereunder" and similar words refer to this Agreement as a whole and not to any particular provision of this Agreement; and subsection, Section, Exhibit, Schedule and Annex references are to this Agreement unless otherwise specified.
 - (c) The term "including" is not limiting and means "including without limitation."
 - (d) The captions and headings of this Agreement are for convenience of reference only and shall not affect the interpretation of this Agreement.
 - (e) Whenever the context requires, any pronouns used herein shall include the corresponding masculine, feminine or neuter forms.
- (f) For purposes of calculating any percentage of Post-IPO Shares of a Sponsor, (i) the numerator shall be the number of Common Shares owned or held of record, directly or indirectly, in the aggregate by such Sponsor as of the date on which the calculation shall be performed and (ii) the denominator shall be the number of Post-IPO Shares owned or held of record by such Sponsor as of the IPO Closing. Both the numerator and the denominator described in clause (i) and (ii), respectively, of the immediately preceding sentence shall automatically be proportionately adjusted effective upon the consummation of any transaction or series of related transactions (including, without limitation, any stock dividend, distribution, pro-rata redemption or stock repurchase, recapitalization, stock split or comparable transaction but not including any transfer or sale of shares by a Sponsor) that effects a change in the number of Common Shares then-currently owned or held of record by a Sponsor or were owned or held of record by such Sponsor as of the IPO Closing, as applicable; provided, that no such adjustment will restore or increase the number of Sponsor Designees to which such Sponsor is entitled.

ARTICLE II

REPRESENTATIONS; WARRANTIES AND COVENANTS

Section 2.01. <u>Representations and Warranties of the Stockholders</u>. Each Stockholder hereby represents and warrants, severally and not jointly, and solely on its own behalf, to each other Stockholder and to the Company that on the date hereof:

(a) Existence; Authority; Enforceability. Such Stockholder has the necessary power and authority to enter into this Agreement and to carry out its obligations hereunder. Such Stockholder is duly organized and validly existing under the laws of its jurisdiction of organization, and the execution of this Agreement, and the consummation of the transactions contemplated herein, have been authorized by all necessary corporate or other action, and no other act or proceeding, corporate or otherwise, on its part is necessary to authorize the execution of this Agreement or the consummation of any of the transactions contemplated hereby. This Agreement has been duly executed by such Stockholder and constitutes its legal, valid and binding obligation, enforceable against it in accordance with its terms, subject to the effects of bankruptcy, insolvency, fraudulent conveyance, reorganization, moratorium and other similar laws relating to or affecting creditors' rights generally, general equitable principles (whether considered in a proceeding in equity or at law) and any implied covenant of good faith and fair dealing.

- (b) Absence of Conflicts. The execution and delivery by such Stockholder of this Agreement and the performance of its obligations hereunder do not and will not (i) conflict with, or result in the breach of any provision of the constitutive documents of such Stockholder; (ii) result in any violation, breach, conflict, default or event of default (or an event which with notice, lapse of time, or both, would constitute a default or event of default), or give rise to any right of acceleration or termination or any additional payment obligation, under the terms of any material contract, agreement or permit to which such Stockholder is a party or by which such Stockholder's assets or operations are bound or affected; or (iii) violate, in any material respect, any law applicable to such Stockholder.
- (c) <u>Consents</u>. Other than any consents that have already been obtained, no governmental consent, waiver, approval, authorization, exemption, registration, license or declaration is required to be made or obtained by such Stockholder in connection with (i) the execution, delivery or performance of this Agreement or (ii) the consummation of any of the transactions contemplated herein.
- Section 2.02. <u>Representations and Warranties of the Company</u>. The Company hereby represents and warrants to each Stockholder that on the date hereof:
- (a) Existence; Authority; Enforceability. The Company has the necessary power and authority to enter into this Agreement and to carry out its obligations hereunder. The Company is duly organized and validly existing under the laws of its jurisdiction of organization, and the execution of this Agreement, and the consummation of the transactions contemplated herein, have been authorized by all necessary limited liability company action, and no other act or proceeding on its part is necessary to authorize the execution of this Agreement or the consummation of any of the transactions contemplated hereby. This Agreement has been duly executed by the Company and constitutes its legal, valid and binding obligation, enforceable against it in accordance with its terms, subject to the effects of bankruptcy, insolvency, fraudulent conveyance, reorganization, moratorium and other similar laws relating to or affecting creditors' rights generally, general equitable principles (whether considered in a proceeding in equity or at law) and any implied covenant of good faith and fair dealing.
- (b) <u>Absence of Conflicts</u>. The execution and delivery by the Company of this Agreement and the performance of its obligations hereunder do not and will not (i) conflict with, or result in the breach of any provision of the organizational documents of the Company or any of its subsidiaries; (ii) result in any violation, breach, conflict, default or event of default (or an event which with notice, lapse of time, or both, would constitute a default or event of default), or give rise to any right of acceleration or termination or any additional payment obligation, under the terms of any material contract, agreement or permit to which the Company or any of its subsidiaries is a party or by which the Company's or any of its subsidiaries' assets or operations are bound or affected; or (iii) violate, in any material respect, any law applicable to the Company or any of its subsidiaries.

(c) <u>Consents</u>. Other than any consents that have already been obtained, no governmental consent, waiver, approval, authorization, exemption, registration, license or declaration is required to be made or obtained by the Company or any of its subsidiaries in connection with (i) the execution, delivery or performance of this Agreement or (ii) the consummation of any of the transactions contemplated herein.

Section 2.03. Entitlement of the Company and the Stockholders to Rely on Representations and Warranties. The foregoing representations and warranties may be relied upon by the Company, and by the Stockholders, in connection with the entering into of this Agreement.

ARTICLE III

GOVERNANCE

Section 3.01. Board of Directors.

- (a) Prior to the IPO Closing, the Principal Stockholders and the Company shall take all Necessary Action to cause the board of directors of the Company (the "Board of Directors") to be comprised of at least eight (8) directors as of the IPO Closing, (i) three (3) of whom shall be designated by TPG (each, a "TPG Director"), (ii) two (2) of whom shall be designated by Silver Lake (each, a "Silver Lake Director" and, together with the TPG Directors, the "Sponsor Directors"), (iii) two (2) of whom shall each satisfy the requirements to qualify as an Independent Director (each, an "Unaffiliated Independent Director") and (iv) one (1) of whom shall be the Chief Executive Officer (or equivalent) of the Company. At the IPO Closing, the TPG Directors shall be Karl Peterson, Gary Kusin and Timothy Dunn; the Silver Lake Directors shall be Greg Mondre and Joe Osnoss; and the Unaffiliated Independent Directors shall be Lawrence Kellner and Judy Odom. The foregoing directors shall be divided into three classes of directors, each of whose members shall serve for staggered three-year terms as follows:
 - (1) the class I directors shall include Karl Peterson, Lawrence Kellner and Judy Odom;
 - (2) the class II directors shall include Joe Osnoss, Thomas Klein and Timothy Dunn; and
 - (3) the class III directors shall include Greg Mondre and Gary Kusin.

The initial term of the class I directors shall expire at the Company's 2015 annual meeting of stockholders at which directors are elected. The initial term of the class II directors shall expire at the Company's 2016 annual meeting of stockholders at which directors are elected. The initial term of the class III directors shall expire at the Company's 2017 annual meeting at which directors are elected.

For the avoidance of doubt, this Section 3.01(a) is applicable solely to the initial composition of the Board of Directors.

(b) On or before the first (1st) anniversary of the effectiveness of the Company's registration statement on Form S-1 for the IPO, the Company, the Principal

Stockholders and the Board of Directors shall take all Necessary Action to cause an increase in the size of the Board of Directors by one (1) director to a total of nine (9) directors and to fill such vacancy with an individual who qualifies as an Independent Director, and who shall be jointly designated (except as otherwise provided by Section 3.01(c)(iii)) for nomination by the Sponsors (the "Joint Sponsor Independent Director").

- (c) Following the increase in the size of the Board of Directors as prescribed in Section 3.01(b), at each annual meeting, or special meeting of stockholders at which directors are to be elected, the Company shall take the actions described in Section 3.01(d) to include in the slate of nominees for election as directors that number of individuals designated by Silver Lake (each, a "Silver Lake Designee"), TPG (each, a "TPG Designee") and jointly by Silver Lake and TPG with respect to the Joint Sponsor Independent Director (the "Joint Designee" and, together with the Silver Lake Designees and the TPG Designees, the "Sponsor Designees") that, if elected, will result in Silver Lake and TPG having the number of directors serving on the Board of Directors as follows:
 - (i) three (3) TPG Designees; <u>provided</u>, <u>however</u>, that (A) if TPG owns or holds of record, directly or indirectly, as of the date that is 120 days before the date of such annual or special meeting of stockholders, in the aggregate less than 44,000,000 Common Shares, then with respect to such meeting and subsequent meetings, the number of TPG Designees shall be reduced to two (2) TPG Designees; (B) if TPG owns or holds of record, directly or indirectly, as of the date that is 120 days before the date of such annual or special meeting of stockholders, in the aggregate less than 22,000,000 Common Shares, then with respect to such meeting and subsequent meetings, the number of TPG Designees shall be reduced to one (1) TPG Designees and (C) if TPG owns or holds of record, directly or indirectly, as of the date that is 120 days before the date of such annual or special meeting of stockholders, in the aggregate less than 7,000,000 Common Shares, then with respect to such meeting and subsequent meetings, TPG shall have no right to designate a TPG Designee;
 - (ii) two (2) Silver Lake Designees; provided, however, that (A) if Silver Lake owns or holds of record, directly or indirectly, as of the date that is 120 days before the date of such annual or special meeting of stockholders, in the aggregate less than 22,000,000 Common Shares, then with respect to such meeting and subsequent meetings, the number of Silver Lake Designees shall be reduced to one (1) Silver Lake Designees and (B) if Silver Lake owns or holds of record, directly or indirectly, as of the date that is 120 days before the date of such annual or special meeting of stockholders, in the aggregate less than 7,000,000 Common Shares, then with respect to such meeting and subsequent meetings, Silver Lake shall have no right to designate a Silver Lake Designee; and
 - (iii) one (1) Joint Designee; <u>provided</u>, <u>however</u>, that if (a) the Sponsors collectively own or hold of record, directly or indirectly, as of the date that is 120 days before the date of the annual or special meeting, in the aggregate, less than ten percent (10%) of their collective Post-IPO Shares (calculated as described in Section 1.02(f) hereof), then with respect to such meeting and subsequent

meetings, the Sponsors shall have no right to jointly designate a Joint Designee or (b) the Sponsors collectively own or hold of record, directly or indirectly, as of the date that is 120 days before the date of the annual or special meeting of stockholders, in the aggregate, ten percent (10%) or more of their collective Post-IPO Shares and either Sponsor owns or holds of record, directly or indirectly, less than five percent (5%) of its Post-IPO Shares, then with respect to such meeting and subsequent meetings, the Joint Designee shall be designated solely by the Sponsor owning or holding of record five percent (5%) or more of its Post-IPO Shares.

For purposes of determining thresholds listed in clauses (i) and (ii) above, the number of Common Shares shall be automatically proportionately adjusted effective upon the consummation of any transaction or series of related transactions (including, without limitation, any stock dividend, distribution, pro-rata redemption or stock repurchase, recapitalization, stock split or comparable transaction but not including any transfer or sale of shares by a Sponsor) that effects a change in the number of Common Shares then-currently owned or held of record by a Sponsor; provided, that no such adjustment will restore or increase the number of Sponsor Designees to which such Sponsor is entitled.

(d) With respect to any Sponsor Designee, the Company and the Principal Stockholders shall take all Necessary Action to cause the Board of Directors and Governance and Nominating Committee to, as applicable, (i) include such Sponsor Designee in the slate of nominees recommended by the Board of Directors for the applicable class of directors for election by the stockholders of the Company, recommend such individual's election as a Director and solicit proxies or consents in favor thereof or (ii) appoint such Sponsor Designee to fill a vacancy on the Board of Directors created by the departure of a Silver Lake Director, a TPG Director or Joint Sponsor Independent Director, as applicable. The Company agrees to take all Necessary Action to include such Sponsor Designee in the applicable proxy statement for such stockholder meeting.

(e) To the extent not inconsistent with Section 141(k) of the General Corporation Law of the State of Delaware and the Company's certificate of incorporation and bylaws, each as may be amended from time to time, (i) each Sponsor shall have the exclusive right to remove its Sponsor Directors from the Board of Directors, and the Board of Directors and each Principal Stockholder shall take all Necessary Action to cause the removal of any Sponsor Director at the request of such designating Sponsor and (ii) such Sponsor shall have the exclusive right to designate for election to the Board of Directors directors to fill vacancies created by reason of death, removal or resignation of its Sponsor Directors, and the Board of Directors and each Principal Stockholder shall take all Necessary Action to cause any such vacancies to be filled by replacement directors designated by such Sponsor as promptly as reasonably practicable; provided, that, for the avoidance of doubt and notwithstanding anything to the contrary in this paragraph, such Sponsor shall not have the right to designate a replacement director, and the Board of Directors and each Principal Stockholder shall not be required to take any action to cause any vacancy to be filled with any such Sponsor Designee, to the extent that election or appointment of such Sponsor Designee to the Board of Directors would result in a number of directors designated by such Sponsor in excess of the number of directors that such Sponsor is then entitled to designate for membership on the Board of Directors pursuant to Section 3.01(c).

- (f) The Principal Stockholders each hereby agree to vote all Common Shares owned or held of record by such Principal Stockholder at each annual or special meeting of the Company at which directors of the Company are to be elected, in favor of, or to take all actions by written consent in lieu of any such meeting as are necessary, or other Necessary Action and the Company agrees to take all Necessary Action to cause the election as members of the Board of Directors of those individuals described in Section 3.01(c) in accordance with, and otherwise to achieve the composition of the Board of Directors and effect the intent of, the provisions of this Section 3.01; provided, however, the requirements of this Section 3.01(f) shall cease (i) with respect to both of the Sponsors, upon the earlier to occur of the date on which (A) either Sponsor ceases to have the right, in accordance with this Section 3.01, to designate a director for nomination to the Board of Directors and (B) the Sponsors mutually agree to terminate the requirement to effect the requirements set forth in this Section 3.01(f) and (ii) with respect to the Sovereign Co-Invest, on the Sovereign Co-Invest Release Date.
- (g) For so long as Silver Lake and TPG collectively own or hold of record, directly or indirectly, in the aggregate at least 40% of their collective Post-IPO Shares, the following actions by the Company and its subsidiaries shall require approval by the Board of Directors, including the affirmative vote of at least one Silver Lake Director and one TPG Director:
 - (i) any merger, consolidation or sale of all or substantially all of the assets of the Company or any of its subsidiaries;
 - (ii) any voluntary liquidation, winding up or dissolution of the Company or any of its subsidiaries or the initiation of any action relating to a voluntary bankruptcy, reorganization or recapitalization with respect to the Company or any of its subsidiaries;
 - (iii) the acquisition or disposition, or a related series of acquisitions or dispositions, of assets with a value in excess of \$50,000,000 or the entering into of a joint venture requiring a capital contribution in excess of \$50,000,000 by either the Company or any of its subsidiaries;
 - (iv) any fundamental change in the Company's or its subsidiaries' existing lines of business or the entry by the Company or its subsidiaries into a new significant line of business;
 - (v) any amendment to the Organizational Documents of the Company or Sabre;
 - (vi) the incurrence or guarantee by the Company or any of its subsidiaries of, or the granting of an encumbrance over the Company, any of its subsidiaries or any of their respective assets in connection with, indebtedness or derivatives liability, or any related series of indebtedness or derivative liabilities, in excess of \$150,000,000 or amending in any material respect the terms of existing or future indebtedness or derivatives liability in excess of \$150,000,000; and
 - (vii) the appointment or termination of the Chief Executive Officer of the Company.

- (h) For so long as a Sponsor has at least one Silver Lake Director or TPG Director, as applicable, on the Board of Directors, such Sponsor shall have the right to have one of its Sponsor Directors appointed (at such Sponsor's election) as its representative to serve on, or act as an observer of, each committee of the Board of Directors, but only to the extent permitted by applicable laws, regulations and stock exchange listing rules and regulations. For so long a Sponsor has a Sponsor Director appointed as a representative to a committee, such committee of the Board of Directors shall not approve any of the actions specified in Section 3.01(g)(i)-(vii) without the approval of such Sponsor Director.
- (i) Within one (1) year (or any shorter period that may be required by applicable laws, regulations or stock exchange listing rules and regulations) after the Company ceases to qualify as a "controlled company" as defined by the applicable stock exchange listing rules and regulations on which the common stock is then-currently listed, Silver Lake and TPG shall take all Necessary Action to ensure that a sufficient number of the Sponsor Directors qualify as "independent directors" as defined by the applicable stock exchange listing rules and regulations to ensure that the Company and its Board of Directors complies with applicable stock exchange independence rules and regulations.
- (j) The Company and the Principal Stockholders agree that the Company (in its capacity as the sole stockholder of Sabre) shall be entitled to select and appoint the members of the board of directors of Sabre and Sabre GLBL (for which Sabre is the sole stockholder); provided, however, that the Principal Stockholders may elect to cause the persons constituting the Board of Directors to be appointed as the sole members of the board of directors of Sabre and Sabre GLBL beginning promptly, but in any event within two business days of the receipt of written notice of such election from each of the Principal Stockholders to the Company, and continuously thereafter. In the event of such election, the Company and the Principal Stockholders shall take all Necessary Action to cause the persons constituting the Board of Directors to be appointed as the sole members of the board of directors of Sabre and Sabre GLBL.
- (k) The Company shall reimburse the members of the Board of Directors for reasonable expenses that are incurred as a result of serving as a director, including all reasonable out-of-pocket expenses incurred in connection with their attendance at meetings of the Board of Directors and any committees thereof and the boards of directors of Sabre and Sabre GLBL, including without limitation travel, lodging and meal expenses. The Company shall also reimburse new members of the Board of Directors for travel expenses relating to orientation, and each member of the Board of Directors for the reasonable expenses of attendance at one external training program per year.
- (l) The Company shall obtain and maintain customary director and officer indemnity insurance for itself, Sabre and Sabre GLBL on commercially reasonable terms and the Sponsor Directors shall also be provided the benefit of customary director indemnity provisions or agreements.

Section 3.02. Additional Management Provisions. (a) The Company hereby agrees and acknowledges that the directors designated by each Sponsor may receive confidential non-public information about the Company and its subsidiaries and may share such information about the Company and its subsidiaries with such Sponsor; provided, that, such Sponsor shall keep such information confidential and shall not disclose any such information with respect to the Company or any of its subsidiaries to any third party without the prior approval of the Company, except to the extent that (i) disclosure is made in compliance with the proviso set forth in Section 5.06(a) (reversing references to the Company on the one hand with references to the Affiliated Persons or the Sponsor, as applicable, on the other hand) or (ii) the recipient is generally subject to customary confidentiality obligations.

(b) Except to the extent resulting from the rights granted under this Article III and as required by applicable law, no individual Stockholder shall have the authority to manage the business and affairs of the Company or contract for or incur on behalf of the Company any debts, liabilities or other obligations, and no such action of a Stockholder will be binding on the Company.

Section 3.03. <u>Tax Covenants</u>. The Company shall use its reasonable best efforts to conduct its affairs in a manner that does not cause any Stockholder (or any direct or indirect partner or member thereof) (i) that is exempt from taxation pursuant to Section 501 of the Code, to be allocated "unrelated business taxable income" (within the meaning of Section 512 of the Code) from the Company, or (ii) that is not a United States person for U.S. federal income tax purposes to be deemed engaged in a "trade or business" by virtue of the activities of the Company.

ARTICLE IV

TRANSFERS OF SHARES; PREEMPTIVE RIGHTS

Section 4.01. <u>Limitations on Transfer</u>. (a) The Stockholders shall not be permitted to Transfer all or any portion of their Common Shares other

- (i) to any Permitted Transferee in accordance with the terms of Section 4.02, provided, that in the case of any Stockholder that is a partnership, limited liability company, or any foreign equivalent thereof, any Transfer to a partner, member or foreign equivalent thereof of such Stockholder, may only be made after a QPO and as an in-kind distribution in accordance with such Stockholder's governing documents;
 - (ii) [reserved];

than:

- (iii) subject to the tag-along rights, drag-along rights and rights of first offer provisions of this Article IV; and
- (iv) in a registered public offering or in a transaction pursuant to Rule 144, subject to Section 4.07.

- (b) (i) Notwithstanding the foregoing, in no event shall any Stockholder be entitled to Transfer its Common Shares to any Person considered by any of TPG or Silver Lake to be a potential competitor of, or otherwise adverse to, the Company without the approval of each Sponsor, such approval being required only for so long as such Sponsor holds greater than 5% of the outstanding Common Shares, except, as may occur in any bona fide underwritten public offering or in any Rule 144 sale. In addition, no Stockholder shall be entitled to Transfer its Common Shares at any time if such Transfer would:
 - (ii) violate the Securities Act, or any state (or other jurisdiction) securities or "Blue Sky" laws applicable to the Company or the Common Shares;
 - (iii) cause the Company to become subject to the registration requirements of the U.S. Investment Company Act of 1940, as amended from time to time; or
 - (iv) be a non-exempt "prohibited transaction" under ERISA or the Code or cause all or any portion of the assets of the Company to constitute "plan assets" under ERISA or Section 4975 of the Code.

In the event of a purported Transfer by a Stockholder of any Common Shares in violation of the provisions of this Agreement, such purported Transfer will be void and of no effect, and the Company will not give effect to such Transfer.

(c) Each certificate or securities evidenced on the books and records of the transfer agent, as applicable, evidencing the Common Shares shall bear the following restrictive legend, either as an endorsement or on the face thereof:

THE SALE, ASSIGNMENT, TRANSFER OR OTHER DISPOSITION OF THE SECURITIES EVIDENCED HEREBY IS RESTRICTED BY THE TERMS OF A STOCKHOLDERS AGREEMENT, AS AMENDED FROM TIME TO TIME, COPIES OF WHICH ARE ON FILE WITH THE ISSUER OF THIS CERTIFICATE. NO SALE, ASSIGNMENT, TRANSFER OR OTHER DISPOSITION SHALL BE EFFECTIVE UNLESS AND UNTIL THE TERMS AND CONDITIONS OF SUCH STOCKHOLDERS' AGREEMENT HAVE BEEN COMPLIED WITH IN FULL.

THE SECURITIES REPRESENTED HEREBY HAVE NOT BEEN REGISTERED UNDER THE UNITED STATES SECURITIES ACT OF 1933, AS AMENDED, OR UNDER THE SECURITIES LAWS OF ANY OTHER JURISDICTION AND MAY NOT BE SOLD OR TRANSFERRED OTHER THAN IN ACCORDANCE WITH THE REGISTRATION REQUIREMENTS OF THE SECURITIES ACT OF 1933, AS AMENDED (OR OTHER APPLICABLE LAW), OR AN EXEMPTION THEREFROM.

(d) In the event that the restrictive legend set forth in Section 4.01(c) has ceased to be applicable, the Company shall provide or shall cause its transfer agent to provide any Stockholder, or their respective transferees, at their request, without any expense to such persons (other than applicable transfer taxes and similar governmental charges, if any), with, in

the case of securities evidenced by certificates, new certificates for such securities of like tenor not bearing the legend with respect to which the restriction has ceased and terminated (it being understood that the restriction referred to in the first paragraph of the legend in Section 4.01(c) shall cease and terminate upon the termination of this Article IV) or, in the case of securities evidenced on the books and records of the transfer agent, with a securities entry that is free of any restrictive notations corresponding to such legend.

Section 4.02. <u>Transfer to Permitted Transferees</u>. A Stockholder may Transfer its Common Shares to a Permitted Transferee of such Stockholder; <u>provided</u> that each Permitted Transferee of any Stockholder to which Common Shares are Transferred shall, and such Stockholder shall cause such Permitted Transferee to, Transfer back to such Stockholder (or to another Permitted Transferee of such Stockholder) any Common Shares it owns if such Permitted Transferee ceases to be a Permitted Transferee of such Stockholder. Notwithstanding the foregoing, the foregoing proviso shall not apply to those Persons described in clause (ii) of the definition of "<u>Permitted Transferee</u>".

Section 4.03. <u>Right of First Offer</u>. (a) Each Sponsor shall have a right of first offer over any Common Shares proposed to be Transferred by the other Sponsor, which shall be exercised in the following manner:

- (i) Any such Sponsor shall provide the other Sponsor with written notice (an "Offer Notice") of its desire to Transfer such Common Shares. The Offer Notice shall specify the number and class of Common Shares such Sponsor wishes to Transfer, the proposed purchase price for such Common Shares and any other terms and conditions material to the sale proposed by such Sponsor;
- (ii) The Sponsor receiving the Offer Notice shall have a period of up to three (3) Business Days following receipt of the Offer Notice to elect to purchase (or to cause one or more of its Affiliates to purchase) all of such Common Shares on the terms and conditions set forth in the Offer Notice by delivering to the transferring Sponsor a written notice thereof.
- (iii) If the Sponsor receiving the Offer Notice elects to purchase (or to cause one or more of its Affiliates to purchase) all of the Common Shares which are the subject of the proposed Transfer within the applicable response period, such purchase shall be consummated within the later of (A) ten (10) Business Days after the date on which the Sponsor(s) notifies the transferring Sponsor of such election or (B) three (3) Business Days after all required governmental approvals have been obtained (or all required governmental waiting periods have elapsed). If the Sponsor receiving the Offer Notice fails to elect to purchase all of the Common Shares within the three (3) Business Day period described above, the transferring Stockholder may Transfer such Common Shares at any time within ninety (90) days following such period at a price which is not less than the purchase price specified in the Offer Notice and on other terms and conditions no more favorable, in any material respect, to the purchaser than those specified in the Offer Notice.

- (b) In connection with the Transfer of all or any portion of a Sponsor's Common Shares pursuant to this Section 4.03, the transferring Sponsor shall only be required to represent and warrant as to its authority to sell, the enforceability of agreements against such Sponsor, the Common Shares to be transferred shall be free and clear of any liens, claims or encumbrances (other than restrictions imposed by this Agreement and pursuant to applicable federal, state and foreign securities laws), that it is the record and beneficial owner of such Common Shares and that it has obtained or made all necessary consents, approvals, filings and notices from governmental authorities or third parties to consummate the Transfer.
- (c) The provisions of this Section 4.03 shall not apply to Transfers of Common Shares (i) to Permitted Transferees in accordance with Section 4.02, (ii) made pursuant to, or consequent upon, the exercise of the tag-along or drag-along rights set forth in Sections 4.04 and 4.05, respectively, (iii) made pursuant to a registered public offering or (iv) made pursuant to Rule 144.
- Section 4.04. <u>Tag-Along Rights</u>. (a) After compliance with Section 4.03 (if applicable and if the right specified therein is not exercised), if a Stockholder (the "<u>Transferring Stockholder</u>") proposes to Transfer all or any portion of its Common Shares (a "<u>Proposed Transfer</u>") (other than (i) to a Permitted Transferee, (ii) pursuant to or consequent upon the exercise of the drag-along rights set forth in Section 4.05, (iii) pursuant to Rule 144, (iv) pursuant to a registered offering or (v) any Transfers made by such Sponsor after an IPO if such Transferring Stockholder, together with its Affiliates, owns or holds of record less than 5% of the outstanding Common Shares), each other Stockholder shall have the right to participate in the Transferring Stockholder's Transfer by Transferring up to its Pro Rata Portion to the proposed transferee (the "<u>Proposed Transferee</u>") (each Stockholder who exercises its rights under this Section 4.04(a), a "<u>Tagging Stockholder</u>").
- (b) The Transferring Stockholder shall give written notice (a "<u>Tag-Along Notice</u>") to each other Stockholder of a Proposed Transfer, setting forth the number and class(es) of Common Shares proposed to be so Transferred, the name and address of the Proposed Transferee, the proposed amount and form of consideration and other terms and conditions of payment offered by the Proposed Transferee. The Transferring Stockholder shall deliver or cause to be delivered to each other Stockholder copies of all transaction documents relating to the Proposed Transfer as the same become available. The tag-along rights provided by this Section 4.04 must be exercised by a Stockholder within a period of three (3) Business Days from the date of the Tag-Along Notice, by delivery of a written notice to the Transferring Stockholder indicating its desire to exercise its rights and specifying the number and class(es) of Common Shares it desires to Transfer. With respect to each class of Common Shares proposed to be Transferred, if the Transferring Stockholder is unable to cause the Proposed Transferee to purchase all the Common Shares of such class proposed to be Transferred by the Transferring Stockholder and the Tagging Stockholders, then the number of Common Shares of such class that each such Stockholder is permitted to sell in such Proposed Transfer shall be reduced pro rata based on the number of Common Shares of such class proposed to be Transferred by such Stockholder relative to the aggregate number of Common Shares of such class proposed to be Transferred by such Proposed Transfer. The Transferring Stockholder shall have a period of sixty (60) days following the expiration of the three (3) Business Day period mentioned above to enter into a definitive agreement to sell all the

Common Shares agreed to be purchased by the Proposed Transferee on the terms specified in the notice required by the first sentence of this Section 4.04(b). With respect to each class of Common Shares proposed to be Transferred, if the Proposed Transferee agrees to purchase more Common Shares of such class than specified in the Tag-Along Notice in the Proposed Transfer, the Stockholders shall also have the same right to participate in the Transfer of such Common Shares of such class that are in excess of the amount set forth on the Tag-Along Notice in accordance with this Section 4.04.

(c) Any Transfer of Common Shares by a Tagging Stockholder to a Proposed Transferee pursuant to this Section 4.04 shall be on the same terms and conditions (including, without limitation, price, time of payment and form of consideration) as to be paid to the Transferring Stockholder; provided that in order to be entitled to exercise its tag-along right pursuant to this Section 4.04, each Tagging Stockholder must agree to make to the Proposed Transferee representations, warranties, covenants, indemnities and agreements the same *mutatis mutandis* as those made by the Transferring Stockholder in connection with the Proposed Transfer (other than any non-competition, non-solicitation or similar agreements or covenants that would bind the Tagging Stockholder, its Affiliates or any of their respective portfolio companies), and agree to the same conditions to the Proposed Transfer as the Transferring Stockholder agrees, it being understood that all such representations, warranties, covenants, indemnities and agreements shall be made by the Transferring Stockholder and each Tagging Stockholder severally and not jointly and that the aggregate amount of the liability of the Tagging Stockholder shall not exceed, except with respect to individual representations, warranties, covenants, indemnities and other agreements of the Tagging Stockholder as to the unencumbered title to its Common Shares and the power, authority and legal right to Transfer such Common Shares, such Tagging Stockholder's <u>pro rata</u> share of any such liability to be determined in accordance with such Tagging Stockholder's portion of the total number of Common Shares included in such Transfer; <u>provided</u> that, in any event the amount of liability of any Tagging Stockholder shall not exceed the proceeds such Tagging Stockholder received in connection with such Transfer. Each Tagging Stockholder shall be responsible for its proportionate share of the costs of the Proposed Transfer to the extent not paid or reimbursed by the Proposed Transferee or the Compa

(d) The provisions of this Section 4.04 shall terminate upon the occurrence of a QPO.

Section 4.05. <u>Drag-Along Rights</u>. (a) For so long as the Stockholders and Management hold, in the aggregate, greater than fifty percent (50%) of the outstanding Common Shares and one or more Sponsors agree to enter into a transaction which would result in the Transfer of greater than 50% of the Common Shares to a non-Affiliate third party (a "<u>Drag-Along Buyer</u>"), such Sponsor(s) (the "<u>Selling Stockholders</u>") may compel each other Stockholder and Management (together, the "<u>Drag-Along Stockholders</u>") to sell its Common Shares by delivering written notice (a "<u>Drag-Along Notice</u>") to the Drag-Along Stockholders stating that such Selling Stockholders wish to exercise their rights under this Section 4.05 with respect to such Transfer, and setting forth the name and address of the Drag-Along Buyer, the number and class(es) of Common Shares proposed to be Transferred, the proposed amount and form of the consideration, and all other material terms and conditions offered by the Drag-Along Buyer; provided however, that one or more Sponsors may exercise its drag-along rights

hereunder with respect to Sovereign Co-Invest regardless of the amount of Common Shares to be Transferred by such Sponsor or Sponsors and <u>provided further</u>, that in order for one Sponsor to exercise its drag-along rights under this Section 4.05, it must receive the consent of the other Sponsor, such consent being required for so long as such other Sponsor, together with its Affiliates, beneficially owns at least 5% of the outstanding Common Shares.

- (b) Upon delivery of a Drag-Along Notice, each Drag-Along Stockholder shall be required to Transfer its Pro Rata Portion, on the same terms and conditions (including, without limitation, as to price, time of payment and form of consideration) as agreed by the Selling Stockholders and the Drag-Along Buyer, and shall make to the Drag-Along Buyer representations, warranties, covenants, indemnities and agreements comparable to those made by the Selling Stockholders in connection with the Transfer (other than any non-competition, non-solicitation or similar agreements or covenants that would bind the Drag-Along Stockholder, its Affiliates or any of their respective portfolio companies), and shall agree to the same conditions to the Transfer as the Selling Stockholders agree, it being understood that all such representations, warranties, covenants, indemnities and agreements shall be made by each Selling Stockholder and each Drag-Along Stockholder severally and not jointly and that, the aggregate amount of the liability of the Drag-Along Stockholder shall not exceed, except with respect to individual representations, warranties, covenants, indemnities and other agreements of the Drag-Along Stockholder as to the unencumbered title to its Common Shares and the power, authority and legal right to Transfer such Common Shares, such Drag-Along Stockholder's provided in such Transfer; provided that, in any event the amount of liability of any Drag-Along Stockholder shall not exceed the proceeds such Drag-Along Stockholder received in connection with such Transfer.
- (c) In the event that any such Transfer is structured as a merger, consolidation, or similar business combination, each Drag-Along Stockholder agrees to (i) vote in favor of the transaction, (ii) take such other action as may be required to effect such transaction (subject to Section 4.05(b)) and (iii) take all action to waive any dissenters, appraisal or other similar rights with respect thereto.
- (d) Solely for purposes of Section 4.05(c)(i) and in order to secure the performance of each Stockholder's obligations under Section 4.05(c)(i), each Stockholder hereby irrevocably appoints each other Stockholder that qualifies as a Drag-Along Proxy Holder (as defined below) the attorney-in-fact and proxy of such first Stockholder (with full power of substitution) to vote or provide a written consent with respect to its Common Shares as described in this paragraph if, and only in the event that, such Stockholder fails to vote or provide a written consent with respect to its Common Shares in accordance with the terms of Section 4.05(c)(i) (each such Stockholder, a "Breaching Drag-Along Stockholder") within three (3) days of a request for such vote or written consent. Upon such failure, the Selling Stockholders shall have and are hereby irrevocably granted a proxy to vote or provide a written consent with respect to each such Breaching Drag-Along Stockholder's Common Shares for the purposes of taking the actions required by Section 4.05(c)(i) (such Selling Stockholders each and collectively, a "Drag-Along Proxy Holder"). Each Stockholder intends this proxy to be, and it shall be, irrevocable and coupled with an interest, and each Stockholder will take such further action and execute such other instruments as may be necessary to effectuate the intent of this proxy and hereby revoke

any proxy previously granted by it with respect to the matters set forth in Section 4.05(c)(i) with respect to the Common Shares owned by such Stockholder. Notwithstanding the foregoing, the conditional proxy granted by this Section 4.05(d) shall be deemed to be revoked upon the termination of this Article IV in accordance with its terms.

(e) If any Drag-Along Stockholder fails to deliver to the Drag-Along Buyer the certificate or certificates evidencing Common Shares to be sold pursuant to this Section 4.05, the Selling Stockholders may, at their option, in addition to all other remedies they may have, deposit the purchase price (including any promissory note constituting all or any portion thereof) for such Common Shares with any national bank or trust company having combined capital, surplus and undivided profits in excess of \$100 million (the "Escrow Agent"), and the Company shall cancel on its books the certificate or certificates representing such Common Shares and thereupon all of such Drag-Along Stockholder's rights in and to such Common Shares shall terminate. Thereafter, upon delivery to the Company by such Drag-Along Stockholder of the certificate or certificates evidencing such Common Shares (duly endorsed, or with stock powers duly endorsed, for transfer, with signature guaranteed, free and clear of any liens or encumbrances, and with any stock transfer tax stamps affixed), the Selling Stockholders shall instruct the Escrow Agent to deliver the purchase price (without any interest from the date of the closing to the date of such delivery, any such interest to accrue to the Company) to such Drag-Along Stockholder.

Section 4.06. <u>Rights and Obligations of Transferees</u>. (a) Any Transfer of Common Shares to any Permitted Transferee (other than a Stockholder), which Transfer is otherwise in compliance herewith, shall be permitted hereunder only if the Transferee of such Common Shares agrees in writing that it shall, upon such Transfer, assume with respect to such Common Shares the Transferor's obligations under this Agreement and become a party to this Agreement for such purpose, and any other agreement or instrument executed and delivered by such transferor in respect of the Common Shares.

- (b) Upon any Transfer of Common Shares to any Permitted Transferee (other than a Stockholder), which Transfer is otherwise in compliance herewith, the transferee shall, upon such Transfer, assume all rights held by the Transferor at the time of the Transfer with respect to such Common Shares, provided that no Transferee (other than any Affiliate of a Sponsor) shall acquire any of the rights provided in Article III hereof by reason of such Transfer.
- (c) The provisions of this Section 4.06 shall not apply to Transfers to those Permitted Transferees described in clause (ii) of the definition of "Permitted Transferee."

Section 4.07. Rule 144 Sales. (a) If one or more Sponsors in good faith expects to transfer Common Shares pursuant to Rule 144 ("Sponsor Rule 144 Sales"), the proposing Sponsor(s) (the "Rule 144 Selling Sponsor") shall provide written notice (a "Sponsor Rule 144 Notice") of such Sponsor Rule 144 Sale to the other Stockholders (including Sovereign Co-Invest (and each of its members)) as far in advance of such Sponsor Rule 144 Sale as shall be reasonably practicable in light of the circumstances applicable to such Sponsor Rule 144 Sale. The other Stockholders shall have the right, upon the terms and subject to the conditions set forth in this Section 4.07, to elect to sell up to its Pro Rata Portion with respect to such Sponsor Rule 144 Sale. The Sponsor Rule 144 Notice shall set forth (i) the number of Common Shares the

Rule 144 Selling Sponsor anticipates selling pursuant to such Sponsor Rule 144 Sale and (ii) the name, address and other appropriate contact information for the broker(s) (if any) selected by the Rule 144 Selling Sponsor (the "Sponsor Rule 144 Broker"). The Sponsor Rule 144 Notice shall also specify the action or actions required (including the timing thereof) in connection with such Sponsor Rule 144 Sale if such other Stockholders elect to exercise such right (including the delivery to the Sponsor Rule 144 Broker of one or more stock certificates representing the Common Shares of the other Stockholder to be sold in such Sponsor Rule 144 Sale (the "Certificates") and the delivery of such other certificates, instruments and documents as may be reasonably requested by the Sponsor Rule 144 Broker).

- (b) Upon receipt of a Sponsor Rule 144 Notice, each Stockholder (other than the Rule 144 Selling Sponsor) may elect to sell up to its Pro Rata Portion with respect to such Sponsor Rule 144 Sale, by taking such action or actions referred to in clause (a) above in a timely manner. Notwithstanding the delivery of any Sponsor Rule 144 Notice, all determinations as to whether to complete any Sponsor Rule 144 Sale and as to the timing, manner, price and other terms of any such Sponsor Rule 144 Sale shall be at the sole discretion of the Rule 144 Selling Sponsor.
- (c) In the event that the Rule 144 Selling Sponsor elects not to complete an anticipated Sponsor Rule 144 Sale with respect to which a Stockholder has exercised its right to sell Common Shares pursuant to this Section 4.07, the Rule 144 Selling Sponsor shall cause any Certificates previously delivered to the Sponsor Rule 144 Broker to be returned to such Stockholder (except to the extent such Stockholder elects to participate in any subsequent anticipated Rule 144 Sponsor Sale pursuant to a subsequent Sponsor Rule 144 Notice and, in connection with such election, instruct that the Certificates of such Stockholder be retained by the Sponsor Rule 144 Broker for purposes of such subsequent anticipated Rule 144 Sponsor Sale).
 - (d) This Section 4.07 shall terminate upon a QPO.

ARTICLE V

GENERAL PROVISIONS

Section 5.01. <u>Sovereign Co-Invest Shareholders Agreement</u>. Pursuant to Section 5.01(c) of the Amended and Restated Sovereign Co-Invest Limited Liability Company Operating Agreement, if shares of common stock are distributed to a member or a former member, as the case may be, including upon a dissolution of the Sovereign Co-Invest pursuant to Section 11.01 of the Sovereign Co-Invest Operating Agreement, a new shareholders agreement shall be entered into as provided for in Section 5.01(c) of the Amended and Restated Sovereign Co-Invest Limited Liability Company Operating Agreement, and the Company agrees that it shall use its reasonable best efforts to facilitate the preparation of, entry into and execution of such shareholders agreement.

Section 5.02. <u>Indemnification Priority</u>. The Company hereby acknowledges that, in addition to the rights provided to each Silver Lake Director, TPG Director or other indemnified person covered by any such indemnity insurance policy (any such Person, an

"Indemnitee") or any indemnification agreement that such Indemnitee may enter into with the Company from time to time (the "Indemnification Agreements"), the Indemnitees, may have certain rights to indemnification, advancement of expenses and/or insurance provided by Silver Lake or TPG, as the case may be, or one or more of its respective Affiliates (excluding the Company and its subsidiaries) now or hereafter (with respect to Silver Lake or TPG, as applicable, the "Fund Indemnitors"). Notwithstanding anything to the contrary in any of the Indemnification Agreements or this Agreement, the Company hereby agrees that, to the fullest extent permitted by law, with respect to its indemnification and advancement obligations to the Indemnitees under the Indemnification Agreements, this Agreement or otherwise, the Company (i) is the indemnitor of first resort (i.e., its and its insurers' obligations to advance expenses and to indemnify the Indemnitees are primary and any obligation of the Fund Indemnitors or their insurers to advance expenses or to provide indemnification for the same expenses or liabilities incurred by any of the Indemnitees is secondary and excess), (ii) shall be required to advance the full amount of expenses incurred by each Indemnitee and shall be liable for the full amount of all losses, liabilities, damages, deficiencies, fines and assessments, claims, judgments, awards, settlements, demands, offsets, costs or expenses (including without limitation, interest, penalties, court costs, arbitration costs and fees, costs of investigation, witness fees, fees and expenses of outside attorneys, investigators, expert witnesses, accountants and other professionals, and any federal, state, local or foreign tax imposed as a result of actual or deemed receipt of any payments by the Indemnitee pursuant to this Agreement) of each Indemnitee or on his, her or its behalf to the extent legally permitted and as required by this Agreement and the Indemnification Agreements, without regard to any rights such Indemnitees may have against the Fund Indemnitors or their insurers, and (iii) irrevocably waives and relinquishes, and releases the Fund Indemnitors and such insurers from, any and all claims against the Fund Indemnitors or such insurers for contribution, subrogation or any other recovery of any kind in respect thereof. In furtherance and not in limitation of the foregoing, the Company agrees that in the event that any Fund Indemnitor or its insurer should advance any expenses or make any payment to any Indemnitee for matters subject to advancement or indemnification by the Company pursuant to this Agreement or otherwise, the Company shall promptly reimburse such Fund Indemnitor or insurer and that such Fund Indemnitor or insurer shall be subrogated to all of the claims or rights of such Indemnitee under the Indemnification Agreements, this Agreement or otherwise, including to the payment of expenses in an action to collect. The Company agrees that any Fund Indemnitor or insurer thereof not a party hereto shall be an express third party beneficiary of this Section 5.02, able to enforce such clause according to its terms as if it were a party hereto. Nothing contained in the Indemnification Agreements is intended to limit the scope of this Section 5.02 or the other terms set forth in this Agreement or the rights of the Fund Indemnitors or their insurers hereunder.

Section 5.03. Merger with Sabre. In the event of any merger, statutory share exchange or other business combination of the Company with Sabre or any of its subsidiaries in which the Company is not the surviving entity, (i) each of the Stockholders' shall, to the extent necessary, as they determine, execute a stockholders' agreement with terms that are substantially equivalent to this Agreement; provided that such stockholders' agreement shall terminate upon the same terms and conditions as provided herein.

Section 5.04. <u>Waivers</u>. No waiver of any breach of any of the terms of this Agreement shall be effective unless such waiver is made expressly in writing and executed and

delivered by the party against whom such waiver is claimed. No waiver of any breach shall be deemed to be a further or continuing waiver of such breach or a waiver of any other or subsequent breach. Except as otherwise expressly provided herein, no failure on the part of any party to exercise, and no delay in exercising, any right, power or remedy hereunder, or otherwise available in respect hereof at law or in equity, shall operate as a waiver thereof, nor shall any single or partial exercise of such right, power or remedy by such party preclude any other or further exercise thereof, or the exercise of any other right, power or remedy.

Section 5.05. Other Businesses; Waiver of Certain Duties. (a) Each Sponsor and their respective Affiliates may engage in or possess an interest in any other business venture of any nature or description (including any business venture that is the same or similar to that of the Company), on its own account, or in partnership with, or as an employee, officer, director or stockholder of any other Person. None of the Company, Sabre any of its subsidiaries or any Stockholder shall have any rights in and to such other business ventures or the income or profits derived therefrom, and the pursuit of any such venture. Each such person may (i) engage in, and shall have no duty to refrain from engaging in, separate businesses or activities from the Company or any of its subsidiaries, including businesses or activities that are the same or similar to, or compete directly or indirectly with, those of the Company, Sabre or any of its subsidiaries, (ii) do business with any potential or actual customer or supplier of the Company or any of its subsidiaries and (iii) employ or otherwise engage any officer or employee of the Company, Sabre or any of its subsidiaries.

- (b) None of the Sponsor Directors nor any of their respective Affiliates shall have any obligation to present any business opportunity to the Company or any of its subsidiaries, even if the opportunity is one that the Company or any of its subsidiaries might reasonably be deemed to have pursued or had the ability or desire to pursue if granted the opportunity to do so and no such person shall be liable to the Company, Sabre or any of its subsidiaries or any Stockholder for breach of any fiduciary or other duty, as a Stockholder, director or otherwise, by reason of the fact that such person pursues or acquires such business opportunity, directs such business opportunity, directs such business opportunity, to the Company, Sabre or any of its subsidiaries.
 - (c) Each Stockholder (for itself and on behalf of the Company) hereby, to the fullest extent permitted by applicable law:
 - (i) confirms that none of the Sponsors has any duty to any other Stockholder or to the Company, Sabre or any of its subsidiaries other than the specific covenants and agreements set forth in this Agreement;
 - (ii) acknowledges and agrees that, (A) in the event of any conflict of interest between the Company, Sabre or any of its subsidiaries, on the one hand, and any Sponsor, on the other hand, such Sponsor (or its respective Sponsor Directors acting in his or her capacity as a director) may act in its best interest and (B) no Sponsor (or its respective Sponsor Directors acting in his or her capacity as a director), shall be obligated (1) to reveal to the Company, Sabre or its subsidiaries confidential information belonging to or relating to the business of

such person or (2) to recommend or take any action in its capacity as such Stockholder or director, as the case may be, that prefers the interest of the Company, Sabre or its subsidiaries over the interest of such person; and

- (iii) waives any claim or cause of action against any Sponsor, any Sponsor Director and any officer, employee, agent or Affiliate of any such person that may from time to time arise in respect of a breach by any such person of any duty or obligation disclaimed under Section 5.05(c) (i) through (ii).
- (d) Each Stockholder agrees that the waivers, limitations, acknowledgments and agreements set forth in this Section 5.05 shall not apply to any alleged claim or cause of action against a Sponsor Director, Sponsor, any of a Sponsor's Affiliates or any of their respective employees, officers, directors, agents or authorized representatives based upon the breach or nonperformance by such person of this Agreement or other agreement to which such person is a party.
- (e) The provisions of this Section 5.05, to the extent that they restrict the duties and liabilities of a Sponsor or Sponsor Director otherwise existing at law or in equity, are agreed by the Stockholders to replace such other duties and liabilities of such Sponsors or Sponsor Director to the fullest extent permitted by applicable law.

Section 5.06. Confidentiality.

(a) The Company hereby agrees that it and its subsidiaries, and it and its subsidiaries' respective employees, directors, officers and agents, with the exception of the Silver Lake Affiliated Persons and the TPG Affiliated Persons (each, an "Affiliated Person"), shall keep confidential, and shall not disclose to any third Person or use for its own benefit, without prior approval of Silver Lake or TPG, as applicable, any non-public information with respect to such Sponsor, or any of its subsidiaries or Affiliates (including any Person in which such Sponsor holds, or contemplates acquiring, an investment, but excluding the Company and its subsidiaries) (collectively "Sponsor Confidential Information") that is in the Company's or such Affiliated Persons' possession on the date hereof or disclosed after the date of this Agreement to the Company or such Affiliated Persons by or on behalf of such Sponsor, or its subsidiaries or Affiliates, provided, that the Company and the Affiliated Persons may disclose any such Sponsor Confidential Information (i) as has become generally available to the public, was or has come into the Company's or the Affiliated Persons' possession on a non-confidential basis, without a breach of any confidentiality obligations by the Person disclosing such Sponsor Confidential Information, or has been independently developed by the Company or the Affiliated Persons, without use of Sponsor Confidential Information, (ii) to the Company's Affiliates, and its and their respective directors, officers, representatives, agents and employees and professional advisers who need to know such Sponsor Confidential Information and agree to keep it confidential on terms consistent with this Section 5.06(a), (iii) to the extent necessary in order to comply with any law, order, regulation or ruling applicable to the Company or its Affiliates, or to a regulatory agency with applicable jurisdiction, and (iv) as may be required in response to any summons or subpoena or in connection with any litigation or arbitrat

discovery request in connection with a litigation, then (x) the Company shall give Silver Lake or TPG, as applicable, notice of such request and shall cooperate with such Sponsor so that such Sponsor may, in its discretion, seek a protective order or other appropriate remedy, if available, and (y) in the event that such protective order is not obtained (or sought by such Sponsor after notice), the Company (a) shall furnish only that portion of the Sponsor Confidential Information which, in the written opinion of counsel, is legally required to be furnished and (b) will exercise its reasonable efforts to obtain adequate assurances that confidential treatment will be accorded such Sponsor Confidential Information by its recipients.

- (b) The Company grants permission to Silver Lake and TPG to use the name and logo of the Company, in marketing materials used by Silver Lake, TPG and their respective Affiliates shall include a trademark attribution notice giving notice of the Company's ownership of its trademarks in any marketing materials in which the Company's name and logo appear.
- (c) Notwithstanding anything to the contrary contained in this Agreement, the provisions of this Section 5.06 shall survive termination of this Agreement with respect to matters arising before or after such termination, and shall remain in full force and effect until such time as such provisions are explicitly waived and revoked by Silver Lake or TPG, as applicable or the Company. Such waiver and revocation shall be made in writing to the Company or such Sponsor and shall take effect at the time specified therein or, if no time is specified therein, at the time of receipt thereof by the Company or such Sponsor.

Section 5.07. <u>Assignment; Benefit</u>. (a) The rights and obligations hereunder shall not be assignable without the prior written consent of the other parties hereto except as provided under Article IV. Any assignment of rights or obligations in violation of this Section 5.07 shall be null and void.

- (b) This Agreement shall be binding upon and shall inure to the benefit of the parties hereto, and their respective successors and permitted assigns, and there shall be no third-party beneficiaries to this Agreement.
- (c) Any Person that acquires Common Shares pursuant to the terms of the Amended and Restated Limited Liability Company Operating Agreement of the Sovereign Co-Invest shall, at the election of the managing member of the Sovereign Co-Invest, execute (i) a counterpart to this Agreement, become party hereto and such Person and its Common Shares shall be subject to the terms of this Agreement or (ii) enter into a new shareholders agreement as described in Section 5.01 hereof, which shall also include the then-applicable terms and conditions set forth in Article IV hereof and become a party thereto.

Section 5.08. <u>Termination</u>. The provisions of Article IV shall terminate as specified therein. The remainder of this Agreement shall terminate automatically (without any action by any party hereto) as to each Stockholder when such Stockholder ceases to hold any Common Shares.

Section 5.09. <u>Severability</u>. If any provision of this Agreement shall be held to be invalid, illegal or unenforceable, the validity, legality and enforceability of the remaining provisions shall not in any way be affected or impaired thereby.

Section 5.10. Entire Agreement; Amendment. This Agreement sets forth the entire understanding and agreement between the parties with respect to the transactions contemplated herein and supersedes and replaces any prior understanding, agreement or statement of intent, in each case written or oral, of any kind and every nature with respect hereto. No provision of this Agreement may be amended, modified or waived in whole or in part at any time without an agreement in writing executed by the Sponsors; provided that (a) any amendment that would have a material adverse effect on a Stockholder shall require the written consent of that Stockholder and (b) this Section 5.10 may not be amended without the prior written consent of all Stockholders.

Section 5.11. <u>Counterparts</u>. This Agreement may be executed in any number of counterparts, each of which shall be deemed an original, but all of which shall constitute one and the same instrument.

Section 5.12. Notices. Unless otherwise specified herein, all notices, consents, approvals, reports, designations, requests, waivers, elections and other communications authorized or required to be given pursuant to this Agreement shall be in writing and shall be given or made (and shall be deemed to have been duly given or made upon receipt) by personal hand-delivery, by facsimile transmission, by electronic mail, by mailing the same in a sealed envelope, registered first-class mail, postage prepaid, return receipt requested, or by air courier guaranteeing overnight delivery, sent to the Stockholders at the following addresses (or such other address as such Stockholders may specify by notice to the Company:

If to the Company:

Sabre Corporation 3150 Sabre Drive Southlake, Texas 76092 Attention: General Counsel Telephone: 682.605.1000 Fax: 682.605.7523

with a copy (which shall not constitute notice) to:

Cleary Gottlieb Steen & Hamilton LLP One Liberty Plaza New York, NY 10006

Attention: David Lopez, Esq. and

Pamela L. Marcogliese, Esq.

Telephone: 212.225.2000 Fax: 212.225.3999

If to TPG, to:

TPG Capital, L.P. 301 Commerce Street, Suite 3300 Fort Worth, Texas 76102 Attention: Ronald Cami

Telephone: 415.743.1532 Fax: 415.438.1349

with a copy (which shall not constitute notice) to:

Cleary Gottlieb Steen & Hamilton LLP One Liberty Plaza New York, NY 10006

Attention: David Lopez, Esq. and

Pamela L. Marcogliese, Esq.

Telephone: 212.225.2000 Fax: 212.225.3999

if to Silver Lake, to:

Silver Lake Partners II, L.P. 9 West 57th Street 32nd Floor New York, NY, 10019 Attention: Andrew J. Schader Telephone: 212.981.3564

Fax: 212.981.3535

with a copy (which shall not constitute notice) to:

Cleary Gottlieb Steen & Hamilton LLP One Liberty Plaza New York, NY 10006

Attention: David Lopez, Esq. and

Pamela L. Marcogliese, Esq.

Telephone: 212.225.2000 Fax: 212.225.3999

If to Sovereign Co-Invest, to each of the Sponsors.

Section 5.13. <u>Governing Law; Jurisdiction</u>. THIS AGREEMENT SHALL BE GOVERNED AND CONSTRUED IN ACCORDANCE WITH THE LAWS OF THE STATE OF DELAWARE, WITHOUT REGARD TO THE CONFLICTS OF LAW PRINCIPLES THEREOF. ANY ACTION OR PROCEEDING AGAINST THE PARTIES RELATING IN ANY WAY TO THIS AGREEMENT MAY BE BROUGHT AND ENFORCED

EXCLUSIVELY IN THE COURTS OF THE STATE OF DELAWARE OR (TO THE EXTENT SUBJECT MATTER JURISDICTION EXISTS THEREFOR) THE U.S. DISTRICT COURT FOR THE DISTRICT OF DELAWARE, AND THE PARTIES IRREVOCABLY SUBMIT TO THE JURISDICTION OF BOTH SUCH COURTS IN RESPECT OF ANY SUCH ACTION OR PROCEEDING.

Section 5.14. Waiver of Jury Trial. TO THE EXTENT NOT PROHIBITED BY APPLICABLE LAW THAT CANNOT BE WAIVED, EACH STOCKHOLDER WAIVES, AND COVENANTS THAT SUCH PARTY WILL NOT ASSERT (WHETHER AS PLAINTIFF, DEFENDANT OR OTHERWISE), ANY RIGHT TO TRIAL BY JURY IN ANY FORUM IN RESPECT OF ANY ISSUE, CLAIM OR PROCEEDING ARISING OUT OF THIS AGREEMENT OR THE SUBJECT MATTER HEREOF OR IN ANY WAY CONNECTED WITH THE DEALINGS OF ANY STOCKHOLDER OR THE COMPANY IN CONNECTION WITH ANY OF THE ABOVE, IN EACH CASE WHETHER NOW EXISTING OR HEREAFTER ARISING AND WHETHER IN CONTRACT, TORT OR OTHERWISE. The Company or any Stockholder may file an original counterpart or a copy of this Section 5.14 with any court as written evidence of the consent of the Stockholders to the waiver of their rights to trial by jury.

Section 5.15. Specific Performance. It is hereby agreed and acknowledged that it will be impossible to measure in money the damages that would be suffered if the parties fail to comply with any of the obligations herein imposed on them and that, in the event of any such failure, an aggrieved Person will be irreparably damaged and will not have an adequate remedy at law. Any such party shall, therefore, be entitled (in addition to any other remedy to which such party may be entitled at law or in equity) to injunctive relief, including specific performance, to enforce such obligations, without the posting of any bond and if any action should be brought in equity to enforce any of the provisions of this Agreement, none of the parties hereto shall raise the defense that there is an adequate remedy at law.

Section 5.16. No Third Party Liability. This Agreement may only be enforced against the named parties hereto. All claims or causes of action (whether in contract or tort) that may be based upon, arise out of or relate to this Agreement, or the negotiation, execution or performance of this Agreement (including any representation or warranty made in or in connection with this Agreement or as an inducement to enter into this Agreement), may be made only against the entities that are expressly identified as parties hereto; and no past, present or future director, officer, employee, incorporator, member, partner, stockholder, Affiliate, agent, attorney or representative of any party hereto (including any Person negotiating or executing this Agreement on behalf of a party hereto), unless party to this Agreement, shall have any liability or obligation with respect to this Agreement or with respect any claim or cause of action (whether in contract or tort) that may arise out of or relate to this Agreement, or the negotiation, execution or performance of this Agreement (including a representation or warranty made in or in connection with this Agreement or as an inducement to enter into this Agreement).

IN WITNESS HEREOF, the parties hereto have duly executed this Agreement as of the date first above written.

STOCKHOLDERS

TPG PARTNERS IV, L.P.

By: TPG GenPar IV, L.P., its general partner

By: TPG GenPar IV Advisors, LLC,

its general partner

By:

Name: Ronald Cami Title: Vice President

TPG FOF V-A, L.P.

By: TPG GenPar V, L.P., its general partner

By: TPG GenPar V Advisors, LLC,

its general partner

By:

Name: Ronald Cami Title: Vice President

TPG FOF V-B, L.P.

By: TPG GenPar V, L.P., its general partner

By: TPG GenPar V Advisors V, LLC,

its general partner

By:

Name: Ronald Cami Title: Vice President

[Signature Page to Stockholders' Agreement]

By:	TPG GenPar V, L.P.,
	its general partner
By:	TPG GenPar V Advisors, LLC,
	its general partner
By:	
	Name: Ronald Cami
	Title: Vice President
SIL	VER LAKE PARTNERS II, L.P.
	Silver Lake Technology Associates II, L.L.C., General Partner
Ву:	Name:
	Title:
SIL	VER LAKE TECHNOLOGY INVESTORS II, L.P.
	Silver Lake Technology Associates II, L.L.C., General Partner
By:	
By.	Name:
	Title:
so	VEREIGN CO-INVEST, LLC
Ву:	
· ·	Name: Ronald Cami
	Title: Vice President
[Cignothyra Daga to Ctool holdow? Agreement]	

TPG PARTNERS V, L.P.

[Signature Page to Stockholders' Agreement]

By:	
	Name: Title:

SABRE CORPORATION

[Signature Page to Stockholders' Agreement]

Consent of Independent Registered Public Accounting Firm

Sabre Corporation Dallas, Texas

We consent to the reference to our firm under the caption "Experts" and to the use of our report dated March 10, 2014 included in Amendment No. 1 to the Registration Statement (Form S-1 No. 333-201682) and related Prospectus of Sabre Corporation dated February 2, 2015.

/s/ ERNST & YOUNG LLP

Dallas, Texas February 2, 2015

Consent of Independent Auditors

Sabre Corporation Dallas, Texas

We consent to the reference to our firm under the caption "Experts" and to the use of our report dated February 28, 2014 with respect to the combined financial statements and schedules of PRISM Group, Inc. and Affiliate included in Amendment No. 1 to the Registration Statement (Form S-1 No. 333-201682) and related Prospectus of Sabre Corporation dated February 2, 2015.

/s/ REDW LLC

Albuquerque, New Mexico February 2, 2015